



N.C. Department of Health and Human Services Office of Rural Health 311 Ashe Avenue Raleigh, NC 27606 Phone: 919.527.6440 • Fax: 919.733.8300 https://www.ncdhhs.gov/divisions/orh

#### North Carolina Medication Assistance Program

2021 Profile (Data from State Fiscal Year 2021 and current as of 6/30/2021)

# **Grant Facts**

**\$2.1M** Grant funding appropriated from the General Assembly

**43** Full-time equivalent health care professionals supported through grant funds

> 25,407 Patients served

94% Percentage of patients served that were uninsured

## 108,118

Prescription drugs received through The Pharmacy Connection (TPC)

# \$178M\*

Value of medications leveraged \*Based on average wholesale prices from TPC Asthma/Pulmonary 20,047 (16%)

#### 11%

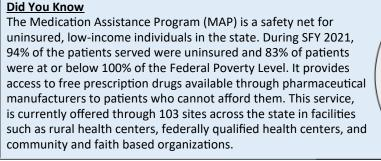
Of prescriptions were anti-psychotic, anti-depressant, and other mental health drugs

#### 103

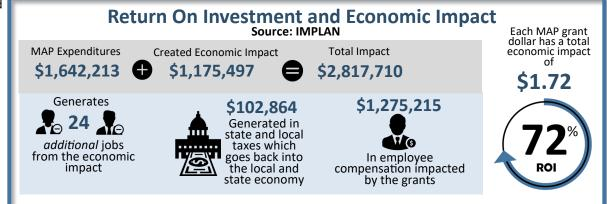
Active MAP sites using TPC software licenses

## \$64.64

Average ORH contribution per patient (each patient averages about 5 prescription drugs each month)

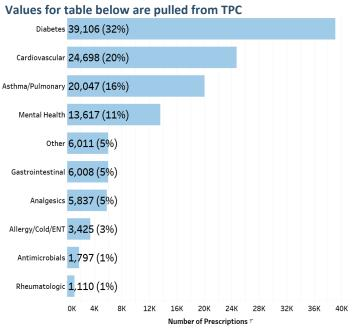


Importance and Improvements Since the creation of the program in 2003, it has accessed \$2,434,552,416 in free medications for patients who could not afford them. For SFY 2021 the value of medications leveraged for the program total \$178 million for over 25,000 patients.



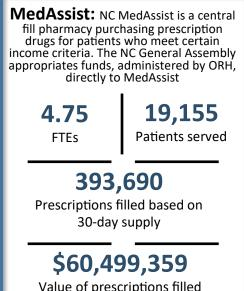
\*Economic impact is estimated to be much greater because improved health outcomes can lead to fewer missed work days, reduced health care costs, and reduced premature morbidity and mortality. Some expenses such as out of state purchases, overhead, and rollover payments are not captured for ROI and economic impact.

#### Medication Distribution



NC DEPARTMENT OF

HEALTH AND HUMAN SERVICES



Value of prescriptions filled (AWP)

\*NC MedAssist values are self reported and separate from TPC values

