NC Early Intervention Program

Annual Performance Report

What is an Annual Performance Report (APR)?

The federal Office of Special Education Programs (OSEP) monitors states to ensure that early intervention services are provided according to the Individuals with Disabilities Education Act (IDEA) Part C. As part of this monitoring

process, states must submit a six-year State Performance Plan (SPP). Annually, states report on their progress toward meeting the 14 indicator targets previously described in their SPPs.

What is the significance of the indicators?

OSEP has identified four monitoring priorities and 14 indicators by which states can measure the effectiveness of their Part C services.

The 14 indicators are the cornerstones for ensuring that:

- early intervention services are being provided according to federal and state regulations.
- infants and toddlers and their families are receiving high quality early intervention supports and services.

Some of these improvements include increasing access to community-based providers and creating an initiative that will look at the Part C early intervention system to address statewide policies and procedures which can enhance performance.

*Indicator 12 is not applicable to NC, as Part C due processes are used.

The APR Process

Children's Developmental Services Agencies (CDSAs) submit APR data to Early Intervention Branch, who compiles the data into a statewide APR for OSEP



OSEP reviews state APRs, compiles results and submits a comprehensive report to Congress

How will the APR be used?

This information is used largely for quality improvement purposes and to determine compliance with federal and state regulations. Through analyzing data, setting annual targets and tracking progress, the Early Intervention Branch identifies areas that need improvement and develops concrete plans to address those concerns.

How can I use the APR?

The findings included here are statewide. Gaps between target and actual performance not only show where improvement is needed, but also represents areas of opportunity for collaborative efforts with families, other stakeholders, providers, and various partners.

Community-wide efforts that span a range of services and agencies will ultimately support strong and healthy families throughout North Carolina.

How did NC perform on the APR?

NC exceeds the target for three of the indicators* and meets the target for four.

The full APR describes the progress and slippage on the indicators, as well as additional quality improvements and revisions that will be undertaken to improve the Infant-Toddler Program.

Where can I get a full copy of the

APR? After the APR is approved by OSEP, the Early Intervention Branch will disseminate it to stakeholders and post on the Branch's website at www.ncei.org.



Percent of infants and toddlers with IFSPs who receive the early intervention services on their **Individualized Family Services Plan** (IFSPs) in a timely manner.

Child development research has shown that the rate of learning and development is most rapid in a child's first three years of life. Just as we try to identify infants and toddlers in need of intervention early, we try to get services started as soon after identification as possible. Because of this special period of readiness for learning, timing of intervention becomes

particularly important.

Target: 100%

Actual: 95.98%



Percent of infants and toddlers with IFSPs who primarily receive early intervention services in the home or community-based settings.

Early intervention activities are provided in settings where the child typically lives, learns and plays in order to ensure that the activities become a part of the child's and family's typical routines, such as mealtime, bath time, play time, etc. In this way the learning opportunities for the child are maximized.

Target: 97.5%

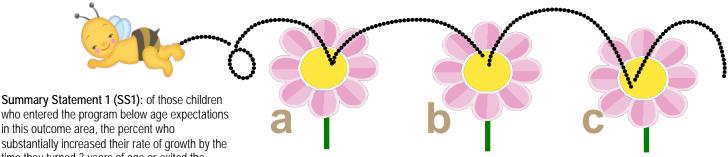
Actual: 99.0%





Percent of infants and toddlers with IFSPs who demonstrate improved: (a) positive social-emotional skills (including social relationships); (b) acquisition and use of knowledge and skills (including early language communication); and, (c) use of appropriate behaviors to meet their needs.

Measurement of these functional outcomes provides quantitative data on the benefits of early intervention for infants/toddlers.



who entered the program below age expectations in this outcome area, the percent who substantially increased their rate of growth by the time they turned 3 years of age or exited the program.

Summary Statement 2 (SS2): the percent of children who are functioning within the age expectations in this outcome area by the time they SS2: 57.9% / 60.5%turned 3 or exited the program.

Target / Actual SS1: 71.2% /72.3%

Target / Actual

SS1: 76.4% /77.7%

SS2: 49.6% /51.1%

Target / Actual

SS1: 75.2%/ 77.7%

SS2: 56.0%/58.2%



Percent of families participating in Part C who report that early intervention services have helped the family: (a) know their rights; (b) effectively communicate their children's needs; and, (c) **help** their children develop and learn.

Early intervention benefits not just the child enrolled in our services, but also the entire family. The data from this indicator, collected via an anonymous survey, demonstrates how families benefit from early intervention supports and services.

Target: 90%

Actual: 75%



Target: 86%

Actual: 72%



Target: 91%

Actual: 84%





Percent of infants and toddlers **birth to 1** with IFSPs compared to national data.

The first year of life is an important period for a child's growth and development. This indicator

Actual: 1.04%

looks at how early we are able to identify children eligible for early intervention services before their first birthday.

Target: 1.10%



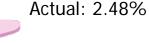
Indicator

Percent of infants and toddlers **birth to 3** with IFSPs compared to national data.

Early detection of developmental delays is critical. This indicator looks at children that are

referred and determined eligible for early intervention before their third birthday.

Target: 1.98%








Percent of eligible infants and toddlers with IFSPs for whom an evaluation and assessment and an initial IFSP meeting were conducted within Part C's **45-day timeline**.

Because the development of infants and toddlers changes rapidly, it is important to start intervention as quickly as possible. Therefore, CDSAs have 45 days to evaluate the child, determine eligibility and develop a service plan that meets the needs of the child and family.





Percent of all children exiting Part C who received timely transition planning to support the child's transition to preschool and other appropriate community services by their third birthday, including:

- (a) IFSPs with **transition steps** and services;
- (b) Notification to LEA, if child potentially eligible for Part B; and
- (c) Transition **conference**, if child potentially eligible for Part B.

As the time comes for the child to exit the NC Early Intervention Program at the child's third birthday, early intervention service coordinators help prepare the family to transition to other age-appropriate supports and services, such as preschool, Head Start or child care. Transition planning helps ensure a smooth process for the child and family as they move out of the NC EI Program.

Target: 100%

Actual: 99.82%





Target: 100%
Actual: 99.47%

Target: 100%

C Actual: 97.24%





Percent of **non-compliance corrected** within one year of identification.



Target: 100% Actual: 88%



Percent of signed written complaints with reports that were resolved within the 60-day timeline or a timeline extended for exceptional circumstances.



Target: 100% Actual: 100%



Percent of fully adjudicated **due process hearing** requests that were fully adjudicated within the applicable timeline.


Target: 100%

Actual: 100% No hearings

requested



State reported **data** (618, State Performance Plan, Annual Performance Report) are **timely and accurate**.



Target: 100% Actual: 100%



Percent of **mediations** held that resulted in mediation agreements.

Target: 100%

Actual: 100% One

request that resulted in a mediation agreement





