NORTH CAROLINA



PROGRAM MANUAL

State of North Carolina
Department of Health and Human Services
Division of Child and Family Well-Being
Community Nutrition Services Section

(Blank Page)

Table of Contents

Glossary And Abbreviations

1	TRODUCTION TO WIC			
Section 1.	Overview of WIC	.1		
Section 2.				
Section 3.	No Smoking Policy in Local Agency Facilities			
Section 4.	Staff Conflict of Interest			
Section 5.	1 &			
Section 6.	Program Materials Available from the Community Nutrition Services Section1	5		
Attachment 1.	Log of WIC Program Numbered Memos (sample)			
Attachment 2.	Separation of Duties Log			
Attachment 3.	Affidavit Attesting to WIC Food Benefit Loss			
Attachment 4.	J			
Attachment 5.	NC WIC Program: Business Continuity Plan			
Chapter 2: S	TATE AGENCY ORGANIZATION			
Section 1.	Community Nutrition Services Section Overview	.1		
Section 2.	State Agency WIC Program Staff	.3		
Chapter 3: L	OCAL AGENCY AGREEMENTS/CONTRACTS			
Section 1.	Annual Process	.1		
Section 2.	Sub-Contracts	.3		
Attachment 1.	WIC Model Sub-Contract			
Chapter 4: C	IVIL RIGHTS			
Section 1.	Nondiscrimination Policy	.1		
Section 2.	Public Notification			
Section 3.	Complaints of Discrimination	11		
Section 4.	Ethnicity and Race Data Collection			
Section 5.	Staff Training	17		
Attachment 1.	USDA Program Discrimination Complaint Form			
Chapter 5: N	UTRITION EDUCATION			
Section 1.	Required Nutrition Education Topics	.1		
Section 2.	Frequency of Nutrition Education			
Section 3.	Making Nutrition Education Available			
Section 4.	Documentation of Nutrition Education	.9		
Section 5.	Nutrition Education Resources	l 1		
Attachment 1.	Breastfeeding Anticipatory Guidance Topic Checklist			

Table of Contents

Chapter 6: Cl	ERTIFICATION/PARTICIPATION (comprised of six sub-chapters)
Section 1.	The American Rescue Plan Act Temporary Waivers
Attachment 1.	NC WIC Program Remote Services Toolkit
Chapter 6A:	APPLICATION PROCESS
Section 1.	Eligibility Criteria1
Section 2.	Application Process
Section 3.	Physical Presence
Section 4.	Proof Of Identity9
Section 5.	Proof Of Residence
Section 6.	Representatives for Infants/Children at Certification
Section 7.	National Voter Registration Act (NVRA)15
Section 8.	Certification Periods
Attachment 1.	Allowable Proofs for Identity and Residence
_	INCOME ELIGIBILITY
Section 1.	Determining Income Eligibility
Section 2.	Determining Adjunctive Income Eligibility
Section 3.	Determining Gross Income by Family Size (Economic Unit)7
Section 4.	Military Families – Economic Unit and Income
Section 5.	Proof of Income
Section 6.	Changes in Income during a Certification Period
Attachment 1.	\mathcal{E}
Attachment 2.	Federal Poverty Income Guidelines
Attachment 3.	What Counts Toward Gross Income for WIC Program Eligibility
_	NUTRITION ASSESSMENT
Section 1.	Nutrition Assessment and Care Plan
Section 2.	Anthropometric Data Collection
Section 3.	Bloodwork Requirements9
Section 4.	Staff Who May Determine Nutritional Eligibility for WIC
Section 5.	Temporary Eligibility for Pregnant Women
Section 6.	Immunization Screening and Referral
Section 7.	WIC's Role in Lead Testing and Referral
Attachment 1.	6 ()
Attachment 2.	WIC Nutrition Risk Criteria
Attachment 3.	Procedures for Measuring and Weighing
-	PARTICIPANT NOTIFICATIONS
Section 1.	Participant Rights and Responsibilities
Section 2.	Participant Notices

Table of Contents

Attachment 1.	Summary of Required Participant Notices	
Attachment 2.	NC WIC Program Notice Reference Table	
Attachment 3.	Sample North Carolina WIC Program Notice	
Attachment 4.	NC WIC Multilingual Tagline Notice	
Chapter 6E: (CERTIFICATION IN SPECIAL SITUATIONS	
Section 1.	Transfer of Certification	
Section 2.	Residents of Institutions and Homeless Facilities	
Section 3.	Waiting Lists	7
Attachment 1.	Institutions and Homeless Facilities Letter of Compliance for the WIC Program (example letter)	
Chapter 6F: I	PROGRAM ABUSE BY PARTICIPANTS	
Section 1.	Participant Violations and Sanctions	
Section 2.	Dual Participation	
Section 3.	Recovering Funds	11
-	OOD PACKAGE	
Section 1.	Maximum Monthly Allowances of Supplemental Foods	
Section 2.	WIC Supplemental Foods	5
Section 3.	WIC Formulas	11
Section 4.	Prescribing Food Packages	15
Section 5.	Medical Documentation Requirements	21
Section 6.	Ordering Formula and Other Products from the Community Nutrition Serv Section	ices
Section 7.	Inventory and Issuance of Formula and Other Products	
Section 8.	Inventory and Issuance of Metabolic Formulas	
Attachment 1.	Infant Formulas, Exempt Infant Formulas and WIC-Eligible Nutritionals Allowed through WIC	
Attachment 2.	WIC Program Medical Documentation	
Attachment 3.	Ordering WIC Infant Formulas and WIC-Eligible Nutritionals	
Attachment 4.	Examples of Metabolic Product Inventory and Issuance Logs	
Attachment 5.	Maximum Monthly Allowances of Supplemental Foods for the Food Packages I – VII	
Attachment 6.	Formula Disposal Log	
Chapter 8: FO	OOD BENEFIT ISSUANCE	
Section 1.	Electronic Benefit Transfer and North Carolina eWIC	1
Section 2.	Food Benefit Issuance	5
Section 3.	Food Benefit Issuance Variances	7
Section 4.	eWIC Card Orders, Storage and Security	
Chapter 9: Bl	REASTFEEDING PROGRAM MANAGEMENT	
Section 1.	Breastfeeding Promotion and Support	1

Table of Contents

Section 2.	Staff Training			
Section 3.	Breastfeeding Coordinator			
Section 4.	WIC-Designated Breastfeeding Expert.			
Section 5.	Breastfeeding Supplies			
Section 6.	Issuance, Inventory, and Maintenance of Breastfeeding Supplies			
Section 7.	Breastfeeding Peer Counseling Program			
Attachment 1.	Local Agency Breastfeeding Consultation and Referral Policy			
Attachment 2.	Pump Issuance/Reservation Reasons			
Attachment 3.	Indications for Use			
Attachment 4.	Staff Competency Checklist for Breastfeeding Supplies Issuance			
Attachment 5.	Multi-User Pump Cleaning Log Template			
Attachment 6.	Overdue Multi-User Pump Notification Sample Letter			
Attachment 7.	Peer Counselor Scope of Practice			
Attachment 8.	Peer Counselor When to Yield			
Attachment 9.	North Carolina WIC Program Breastfeeding Peer Counseling Program			
	Welcome Letter			
Attachment 10	J 1			
Attachment 11	. Breastfeeding Peer Counseling Program Client Satisfaction Survey			
Chanter 10: (CASELOAD MANAGEMENT			
Section 1.	Caseload Management	1		
Section 7.	Participant Retention			
Section 3.	Outreach			
Section 4	Annual Media Release			
Section 5.	Local Agency Retention and Outreach Plan			
Section 5.	Local rigoro y recommon una o unionan rian			
Attachment 1.	Sample Memorandum of Understanding Template			
Attachment 2.	Outreach Activity Guide for Local Agencies			
Attachment 3.	Social Media			
Attachment 4.	WIC Outreach: Guidelines for Building Media Relations			
Attachment 5.	_			
Attachment 6.	WIC Program Outreach Activity Log			
Chanton 11. V	VENDOR MANAGEMENT			
Section 1.		1		
Section 1. Section 2.	Authorizing WIC Vendors			
Section 3.	Maintaining Vendor Status			
Section 4.	Store Changes			
	Transacting WIC Benefits			
Section 5.	Vendor Routine Monitoring			
Section 6.	Vendor Sanction System			
Section 7.	Appeals	31		
Attachment 1.	Customer Services Issue Form			
Attachment 2.	Local Agency Vendor Triage Form			
Attachment 3.	Minimum Lane Coverage Criteria			

North Carolina WIC Program Manual Table of Contents

Attachment 4.	Vendor Discounts				
Attachment 5.	Vendor Sanction System				
Attachment 6.	Participant Access Form				
Attachment 7.	Participant Hardship Form				
Chapter 12: 1	FISCAL MANAGEMENT				
Section 1.	WIC Program Budget	1			
Section 2.	Personnel Costs				
Section 3.	Non-Personnel and Shared Program Costs				
Section 4.	Program Incentive Items				
Section 5.	Equipment				
Section 6.	Purchase, Rental, or Renovation of Property	17			
Section 7.	Foreign Language Translators and Interpreters for the Hard of Hearing				
Section 8.	Audits and Legal Expenses				
Attachment 1.	Equipment Disposal Form				
Attachment 2.	WIC Budget Page				
Attachment 3.	Allowable Costs for Breastfeeding Peer Counseling Programs				
Chapter 13: I	RETENTION				
Section 1.	Records Retention and Disposition Schedule	1			
Chapter 14: A	ADMINISTRATIVE APPEALS				
Section 1.		1			
1					
Chapter 15: I	MONITORING/AUDITING				
Section 1.	State Agency Monitoring of Local Agencies	1			
Section 2.	Local Agency Self-Assessment				
Section 3.	Audits	9			
Attachment 1.	WIC Program Monitoring Tool				
Chapter 16: 0	CONFIDENTIALITY				
Section 1.	Confidentiality of Applicant and Participant Information	1			
Section 2.	Confidentiality of Vendor Information				
Section 3. Subpoenas and Search Warrants					
Chapter 17: 1	Information Services				
Section 1.					
Section 2.	Crossroads User Access	7			
Section 1. Basic PC Setup and Crossroads Connectivity Guide					
Section 4. System Security1					
Section 5.	Connecting Remotely to Crossroads	13			

Table of Contents

(Blank Page)

Glossary And Abbreviations

The purpose of this glossary is to serve as a quick reference for terms, topics, or abbreviations and acronyms found within the North Carolina WIC Program Manual.

applicant	pregnant women, breastfeeding women, postpartum women, infants, and children who are applying to receive WIC benefits; applicants include individuals who are currently participating in the program but are reapplying because their certification period is about to expire
authorized product list	the list of universal product codes (UPCs) and product look-up (PLU) codes for WIC supplemental foods, fruits and vegetables that are authorized for purchase by WIC customers; often abbreviated as APL
breastfeeding	the practice of feeding a mother's breastmilk to her infant(s) on the average of at least once a day
breastfeeding woman	(WIC category) a woman up to one year postpartum who is breastfeeding her infant(s)
breastfeeding peer counseling program	an adjunct program to WIC program services that provides peer to peer breastfeeding education and support.
cardholder	the individual whose information is linked to the eWIC card; the Participant/ Parent/Guardian/Caretaker, or foster child can be designated as the cardholder
cash-value benefits	a fixed-dollar amount or electronic benefit transfer card or other document which is used by a participant to obtain authorized fruits and vegetables; often abbreviated as CVB
categorical eligibility	an individual who meet the definitions of pregnant women, breastfeeding women, postpartum women, or infants or children
certification	the process in which implementation of criteria and procedures is used to assess and document each applicant's eligibility for the Program
certification period	a period of WIC enrollment lasting up to one year from the date of certification dependent on WIC category
child	(WIC category) an individual one year of age up to their fifth birthday
competent professional authority	an individual on the staff of the local agency authorized to determine nutritional risk of and prescribe supplemental foods to a WIC participant; often abbreviated as CPA

contact direct communication between WIC staff and participant, parent/guardian,

or caretaker; methods may include phone calls, home visits, hospital visits,

group classes; excludes automated communications e.g. text messages

contract brand infant formula approved infant formulas produced by the manufacturer awarded the

infant formula cost containment contract

Crossroads proprietary, web-based management information system (MIS) designed

and used for WIC operations including client services and vendor

management

day calendar day as opposed to operational business day

documentation the presentation of proof which may be used for verification of statements

made by an applicant or participant or a person applying on behalf of an

applicant

dual participation simultaneous participation in the WIC program in one or more than

one WIC clinic(s), or participation in the WIC Program and in the Commodity Supplemental Food Program during the same period of time

electronic benefit

transfer

a method that permits electronic access to WIC food benefits using a plastic card with a magnetic strip, abbreviated as EBT; in North Carolina

this system is called eWIC

exempt infant

formula

an infant formula not included in the infant formula cost containment

contract which requires medical documentation for issuance

family /

economic unit

a group of related or unrelated persons sharing financial and other resources living in the same household; except residents at a homeless

shelter or institution

federal fiscal

year

a period of twelve consecutive calendar months beginning October 1 of any calendar year and ending September 30 of the following year

food benefits the supplemental foods issued to a WIC participant from the WIC program

for a selected month

food benefit balance unspent food benefits for the current month that are available to purchase

by the cardholder

redeemed food benefits the benefits that have been exchanged by the WIC customer after the First

Date to Spend and before the Last Date to Spend

food instrument a check or electronic benefits transfer card used by a participant to

obtain supplemental foods

food package a standardized grouping of supplemental foods designated by a

participant's category that is prescribed and modified as warranted by the

CPA

fully

breastfeeding

status of a breastfeeding woman and infant whose infant receives no formula from WIC; this designation drives the WIC food packages for the

breastfeeding dyad

health care provider

a licensed/certified practitioner with prescriptive authority within the state of North Carolina (physician, physician extender such as physician

assistant or nurse practitioner, or certified nurse midwife)

health services

ongoing, routine pediatric and/or obstetric care (such as infant and child care and prenatal and postpartum examinations) or referral for treatment

homeless individual

a woman, infant or child who lacks a fixed and regular nighttime residence or whose residence is limited to a temporary living accommodation

human milk milk sourced directly from the breast

infant (WIC category) an individual under one year of age

local agency a public or private, nonprofit health or human service agency which

provides health services

maximum monthly allowance the maximum quantities of supplemental foods allowed each month; maximum quantities differ per food item depending on the participant's

age and food package; often abbreviated as MMA

mid-certification assessment

the follow-up nutrition assessment and plan of nutrition care conducted five to seven months following the initial or subsequent certification

migrant farmworker an individual whose principal employment is in agriculture on a seasonal basis, who has been so employed within the last twenty-four months, and who establishes, for the purposes of such employment, a temporary abode

mobile site see *satellite operation*

non-contract brand infant formula milk-based or soy-based formula not covered by an infant formula cost containment contract awarded by that State agency and therefore is unable

to be issued to participants

nutrition education

individual and group sessions and the provision of information and materials that are designed to improve health status and achieve positive change in dietary and physical activity habits, and that-emphasize the relationship between nutrition, physical activity, and health, all in keeping

with the personal and cultural preferences of the individual

nutritional risk nutritionally related medical condition, diet deficiency, environmental

situation, or other condition that directly affects the nutritional health of an

individual

nutrition risk criteria / code

a sequenced list of nutritional risks, published by the USDA and adopted by the NC WIC Program, used to adequately assign nutrition risk eligibility for the WIC Program based on findings during the nutrition assessment; nutrition risk codes may be added at any time as they arise and are not limited to the certification nutrition assessment

nutrition services and administration direct and indirect costs, except of food costs, which state and local agencies determine to be necessary to support program operations; often abbreviated as NSA

partially breastfeeding

costs

status of a breastfeeding woman and infant whose infant receives some WIC infant formula, but less than the maximum monthly allowance (MMA); this designation drives the WIC food packages for the breastfeeding dyad

participant

pregnant women, breastfeeding women, postpartum women, infants and children who receive food benefits; infants who do not receive food benefits but whose breastfeeding mother receives food benefits; breastfeeding women who do not receive food benefits but whose infant receives food benefits

participant violation

any deliberate action of a participant, parent or caretaker of an infant or child participant, or proxy that violates federal or state statutes, regulations, policies, or procedures governing the WIC program

participation

the sum of WIC participants (see above) during a reporting period

peer counselor

mothers who have personal experience with breastfeeding and are trained to provide counseling and assistance to other mothers with whom they share various characteristics, such as language, race/ethnicity, and socioeconomic status.

postpartum woman

(WIC category) an individual up to six months after the end of a

pregnancy who is not breastfeeding

pregnant woman

(WIC category) an individual determined to have one or more fetuses in

utero

priority levels

participant categories arranged by assumed level of nutritional risk

proxy

any person designated by a participant, parent/guardian or caretaker of an infant or child participant, who is authorized to obtain and redeem food

NC Program Manual

October 2023

benefits on behalf of the participant

referrals the process of identifying a participant's needs and directing the

participant to corresponding services or programs

telehealth the use of two-way real-time interactive audio and video to provide and

support health care services when participants are in different physical

locations

satellite operation

a local agency facility which routinely operates in the same location two

days per week or fewer

signature a handwritten (wet) signature on paper or an electronic signature

state fiscal year a period of twelve consecutive calendar months beginning July 1 of any

calendar year and ending June 30 of the following year

subsequent certification

the process for assessing the eligibility of an applicant who is currently or

has previously participated in the WIC Program

vendor a business entity operating one or more stores authorized by the State

agency to provide authorized supplemental foods to participants under a

retail food delivery system

vendor violation any intentional or unintentional action of a vendor's current owners,

officers, managers, agents, or employees (with or without the knowledge of management) that violates the vendor agreement or Federal or State statutes, regulations, policies, or procedures governing the Program

verification a process whereby the validity of the documents presented is checked

through another source; e.g. employer verification of wages, or local DSS

office verification

WIC customer participant, parent/guardian or caretaker of an infant or child participant,

proxy for the eligible participant, or a compliance investigator who

transacts food benefits at a vendor in exchange for WIC supplemental food

WIC staff employees whose time worked is allocated to the WIC budget; staff may

include WIC directors, nutritionists, breastfeeding coordinators,

administrative staff, lab technicians, translators, etc.

WIC-eligible nutritionals

products specifically formulated to provide nutritional support for

individuals with a medical condition when the use of conventional foods is

precluded, restricted, or inadequate; these products require medical

documentation for issuance

AAP American Academy of Pediatrics

APL Approved Product List

BFPC Breastfeeding Peer Counseling

CACFP Child and Adult Care Food Program

CNSS Community Nutrition Services Section

CPA Competent Professional Authority

CSD Customer Service Desk

CVB Cash-Value Benefits

DBE WIC Designated Breastfeeding Expert

DCFW Division of Child and Family Well-Being

DHHS United States Department of Health and Human Services

EBT Electronic Benefit Transfer

FMNP Farmer's Market Nutrition Program

FNS Food and Nutrition Service

GAO General Accounting Office

HIPAA Health Insurance Portability and Accountability Act

IBCLC International Board Certified Lactation Consultant

IHS Indian Health Service (of the US Department of Health and Human Services)

LA Local Agency

LATCH WIC Lactation Area Training Center for Health

LEP Limited English Proficiency

MIS Management Information Systems (Crossroads in North Carolina)

MMA Maximum Monthly Allowance

NCAC North Carolina Administrative Code

NSA Nutrition Services and Administration

NC Program Manual

NVRA National Voter Registration Act (of 1993)

OIG Office of the Inspector General (of the USDA)

PC Peer Counselor

PCPM Peer Counselor Program Manager

PLU Product Look Up (code)

RLT Regional Lactation Trainer

RNC Regional Nutrition Consultant

SFPD Supplemental Food Programs Division (of FNS of the USDA)

SNAP Supplemental Nutrition Assistance Program; formerly known as the Food

Stamp Program

UPC Universal Product Code

USDA United States Department of Agriculture

WCHS Women's and Children's Health Section

WEN WIC-Eligible Nutritionals

WHO World Health Organization

WIC Special Supplemental Nutrition Program for Women, Infants, and Children

WPM WIC Program Manual

NC Program Manual

(Blank Page)

Chapter 1 Introduction to WIC

Table of Contents

This chapter introduces the WIC Program and information on the required local agency policies, staff conflict of interest, management of program policies and procedures, and resources available from the Community Nutrition Services Section to support program activities.

Section 1.	Overview of WIC
Section 2.	Program Policies and Procedures
Section 3.	No Smoking Policy in Local Agency Facilities
Section 4.	Staff Conflict of Interest
Section 5.	Plan of Alternate Operating Procedures
Section 6.	Program Materials Available from the Community Nutrition Services Section15 Ordering Materials Receiving Materials
Attachments: Attachment 1. Attachment 2. Attachment 3. Attachment 4. Attachment 5.	Log of WIC Program Numbered Memos (sample) Separation of Duties Log Affidavit Attesting to WIC Food Benefit Loss

Required Local Agency Written Policies and Procedures

- Local Agencies must have a written policy to ensure separation of duties that address strategies implemented when separation of duties is not possible due to limited staff (Section 4, page 9)
- Local agencies must develop, revise, and maintain a written plan of alternate operating procedures consistent with local and State operations by September 30, 2025; previously called the Local Agency Disaster Policy (Section 5, page 13).

Overview of WIC

The Special Supplemental Nutrition Program for Women, Infants, and Children (WIC) is a federal program administered by the United States Department of Agriculture (USDA). The WIC Program is designed to provide supplemental foods, health care referrals, and nutrition education to low-income pregnant, breastfeeding, and non-breastfeeding postpartum women, and to infants and children up to age five who are found to be at nutritional risk. Additional information on WIC can be found at http://www.fns.usda.gov/wic/.

■ Introduction

The purpose of the WIC Program is spelled out in Section 17 (a) of Public Law 95-627 (Child Nutrition Amendments of 1978).

The Congress finds that substantial numbers of pregnant women, infants, and young children are at special risk in respect to their physical and mental health by reason of poor or inadequate nutrition or health care, or both. It is, therefore, the purpose of the program authorized by this section to provide supplemental nutritious foods and nutrition education as an adjunct to good health care during critical times of growth and development in order to prevent the occurrence of health problems and improve the health status of these persons.

To fulfill the legislated purpose of the Program in North Carolina, the following must be present at the level of implementation:

- Integration of WIC with established health services,
- WIC food packages that are tailored as a prescription for individual participants, and
- Tailored nutrition education services for participants.

■ WIC Program Benefits

- **WIC Food Prescription.** The food categories available through WIC contain nutrients determined to be beneficial for pregnant, breastfeeding, and postpartum women, infants and children. Refer to Chapter 7 for information on the food categories and quantities of supplemental foods included as part of a WIC food prescription.
- Nutrition Education. Nutrition and physical activity education is an integral part of the WIC Program and is designed to improve health status, achieve positive change in dietary habits, and emphasize relationships between nutrition and health, all in keeping with the individual's socioeconomic situation as well as personal and cultural preferences. Refer to Chapter 5 for information on the nutrition education benefit of the WIC Program.
- **Breastfeeding Promotion and Support.** Pregnant and postpartum women who participate in WIC receive comprehensive breastfeeding education and support. Refer to Chapter 9 for information on the breastfeeding associated benefit of the WIC Program.

- Health Screenings. Health screenings such as growth check, anemia screenings, lead screenings, and more contribute to health assessments and support the identification of participant nutrition risk. Participant tailored nutrition intervention and counseling are a unique and integral WIC Program benefit for participants.
- Referrals to Health Care and Public Assistance Programs. WIC Program applicants and participants receive referrals and information about other relevant health care services (e.g., immunization services, prenatal care, well child health care), appropriate public assistance programs (e.g., Food and Nutrition Services, Medicaid), and potential sources for food assistance.

■ Eligibility For WIC

To qualify for the North Carolina WIC Program, an applicant must meet four eligibility criteria. Refer to Chapter 6 for additional information about each of these criteria.

- Categorical eligibility. A participant must be a pregnant woman, a non-breastfeeding postpartum woman up to six months after the birth of the infant or the end of the pregnancy, a breastfeeding woman up to one year postpartum, an infant up to the first birthday, or a child up to the fifth birthday.
- Residential eligibility. A participant must live in the State of North Carolina and in the health services delivery area of the local agency.
- Income eligibility. A participant must have a gross annual income at or below 185% of the federal poverty line. All Medicaid, TANF (Work First), and Food and Nutrition Services recipients are automatically income-eligible for WIC (i.e., adjunctively eligible).
- Nutrition risk eligibility. A participant must have at least one identified nutrition risk as related to medical or dietary-based conditions and as assessed by a competent professional authority (CPA). Nutrition risks include but are not limited to anemia, poor growth, poor outcome in previous pregnancy, inadequate diet, and other nutrition-related problems.

■ Participation In WIC

Over 250,000 North Carolina women, infants, and children receive WIC Program services each month. Monthly participation in WIC is defined as the sum of pregnant women, breastfeeding women, postpartum women, infants and children who receive food benefits or cash-value benefits during the reporting period. WIC program participation for individuals in a breastfeeding dyad include:

- The number of breastfeeding infants who did not receive food benefits, but whose breastfeeding mother received food benefits or cash-value benefits during the reporting period; and
- The number of breastfeeding women six months or more postpartum who did not

receive food benefits or cash-value benefits, but whose breastfed infant(s) received food benefits during the reporting period.

Refer to Chapter 7 for more information on the supplemental food benefits of WIC and to Chapter 8 for information on the issuance of food benefits.

■ Impact Of WIC On Health Status

Over the years, USDA has conducted extensive evaluations of the WIC Program as have a variety of other groups, including the federal General Accounting Office. WIC provides quality, cost-effective care to thousands of families across North Carolina. Evidence demonstrates that women who participate in WIC have improved pregnancy and birth outcomes, resulting in healthier babies. There are numerous benefits to women, infants and children who participate in WIC. Studies have shown that:

- **WIC reduces infant mortality.** WIC provides pregnant women with effective nutrition invention that positively impacts the success of a pregnancy. WIC participation is associated with lower preterm birth and infant mortality for low-income women (Journal of the American Medical Association (JAMA), 2019).
- WIC connects pregnant women to prenatal care, provides nutritious foods and encourages health-promoting behaviors. These factors are linked to positive birth outcomes (USDA, 2012).
- **WIC saves healthcare dollars.** Women who participate in WIC are less likely to have pre-term or low-birth weight babies, contributing to healthier babies and reduced medical costs (Institute of Medicine, 2006). WIC participation resulted in healthcare cost savings by preventing preterm births and healthier birth outcomes. WIC's efforts to reduce income-based disparities in childhood obesity and promote higher dietary quality and variety for children are effective strategies to mitigate early onset of chronic dietrelated conditions set the trajectory to reduce healthcare costs of the next generation (Journal of Preventive Medicine, 2019).
- WIC improves children's health. WIC health screenings lead to referrals for immunizations, prenatal or pediatric care, dental care and social services. Children who participate in WIC are more likely to receive regular preventive health services and have higher rates of childhood immunization than non-participating low-income children (Journal of Preventive Medicine, 2019).
- WIC improves infant feeding practices and diet quality. WIC promotes and supports breastfeeding as the standard method of infant feeding. In addition, revisions to the WIC food package have resulted in increased intake of fruits, vegetables, whole grains and low-fat dairy among WIC participants (USDA, 2012; Center on Budget and Policy Priorities, 2015).
- **WIC provides individualized nutrition services**. A full nutrition assessment of WIC participants including the assignment of WIC nutrition risk code correlates with

increased referrals to other services, tailored food packages, nutrition education and referrals. (USDA, 2024).

WIC supports cognitive development. Research shows that WIC services can mitigate the harmful effects of poor nutrition during critical periods of growth and development, leading to lifelong cognitive gains (USDA, 2012). The WIC Program provides children with nutrients from food groups that are essential for physical and cognitive development, resulting in greater academic success as children enter school (American Journal of Preventive Medicine, 2014).

■ WIC In North Carolina

WIC is administered at the state level by the NC Department of Health and Human Services, Division of Child and Family Well-Being, Community Nutrition Services Section. Locally, the WIC Program is administered by public health agencies (e.g., county health departments and community and rural health centers) serving all 100 counties. Additional information about the North Carolina WIC Program can be found at https://www.ncdhhs.gov/ncwic.

In addition to the WIC Program federal regulations (http://www.fns.usda.gov/wic/wic-laws-and-regulations) program activities are governed by rules outlined in the North Carolina Administrative Code (NCAC), Title 10A Health and Human Services, Chapter 43, Subchapter D. The NCAC can be accessed online at http://www.oah.state.nc.us/rules/. Under the Rules Division dropdown, select NC Administrative Code to access the NCAC Table of Contents. At the NCAC Table of Contents, complete the fields at the top of the web page as noted below and click "Look Up":



Program Policies and Procedures

The North Carolina policies and procedures are described in writing in the WIC Program manual. All staff working with the WIC Program must have ready access to the WIC Program manual.

■ Distribution Of the WIC Program Manual

The complete NC WIC Program manual is available on the website: www.ncdhhs.gov/ncwic. The Local WIC Director is responsible for:

- Making staff aware of the WIC Program manual's contents and annual updates;
- Ensuring all copies of the WIC Program manual in the local agency are updated as program manual revisions are received; and
- Ensuring that all staff members have ready access to the WIC Program manual.

■ Updating Program Policy

The Community Nutrition Services Section periodically issues numbered memorandum to local agencies to communicate changes in federal and state regulations, rules, and/or policies and procedures. Numbered memos contain policy changes which may be short-term solutions to temporary challenges or permanent policy changes such as a WIC Program manual revision. Staff should maintain a file and a log of all numbered policy memos, so they can be easily referenced. A sample numbered memos log is provided in Attachment 1.

Additionally, WIC Program manual revisions may be issued throughout the year. When staff receive revisions, they should follow the guidance specified in the correspondence for reviewing, distributing, and implementing changes in policies and procedures.

■ Local Agency Policies And Procedures

Local agencies must develop some written policies and procedures specific to their agency. Sections within the WIC Program which require a local agency written policy and procedure are listed in the bottom section of each chapter's "Table of Contents".

When developing agency specific written policies and procedures, staff should use a consistent format, ensure each policy and procedure is signed and dated by the WIC Director (and any other staff per agency protocol), and review and update the policies and procedures at least every two years.

Chapter 1: INTRODUCTION TO WIC Section 2: PROGRAM POLICIES AND PROCEDURES

(Blank Page)

No Smoking Policy in Local Agency Facilities

To receive WIC administrative funds, local agencies and WIC clinics must have an announced public policy that prohibits smoking. Each local agency shall ensure that the local agency prohibits smoking in the space used to carry out the WIC Program during the time any aspect of WIC services are performed; including satellite operations.

(Blank Page)

Staff Conflict of Interest

To preserve the integrity of the certification and food benefit issuance processes, and to minimize the potential for staff fraud and program abuse, federal regulations require the implementation of policies and procedures that prevent conflict of interest or the appearance of conflict of interest by local agency staff. Refer to Chapter 8 for information on food benefits issuance.

■ Certifying And Issuing Food Benefits To Self, Relatives Or Close Friends

To prevent the appearance of conflict of interest, local agency staff must not participate in any component of the certification process or food benefits issuance to herself/himself, relatives, or close friends.

- **Relatives** include spouse, parents, children, grandchildren, grandparents, brothers, sisters, aunts, uncles, nieces, nephews, first cousins, stepparents, stepchildren, stepbrothers, and stepsisters by blood or marriage.
- Close friends cannot be defined in a way that fits every situation; therefore, local agencies have authority to determine if a WIC applicant or participant is a close friend of a local agency WIC staff.

WIC staff who are scheduled or who have a relative or close friend scheduled for a certification or appointment that includes food benefit issuance shall notify the WIC Director or clinic supervisor, so that arrangements can be made for other staff to certify and issue the food benefits.

■ Separation Of Duties During Eligibility Determination

- Separation of duties. There must be a separation of duties among local agency staff so that the same person does not complete both income eligibility determination and medical or nutritional risk eligibility determination for the same participant. It is acceptable however, for one staff member to conduct part of the certification (i.e., determine nutrition eligibility) and a different staff member determine income eligibility; either of the staff members may issue food benefits in this situation.
- Local Agency Separation of Duties Policy. Each local agency must have a written policy that describes how the local agency ensures when separation of duties is not possible due to limited staff. The local agency policy must address that the guidelines below are followed:
 - Staff completing the certification when separation of duties is not achieved must complete the first five columns of the Separation of Duties Log (Attachment 2), recording each certification in consecutive order by date.
 - The local agency will designate staff other than the certifier (e.g., local agency WIC Director, Health Director, or designee) to review a sample of certification records (see below) for which separation of duties was not achieved.

- Designated staff will conduct a review of all non-breastfeeding infant certification records and at least 20 percent of the remaining certification records for which separation of duties was not achieved within 14 calendar days of the certification. The staff member conducting the review shall validate certification was accurately assessed and complete the last five columns of the Separation of Duties Log.
- The completed Separation of Duties Log must be filed at the local agency in a secure and retrievable manner and shall be made available for review during state agency monitoring events and local agency self-assessments.
- The local agency WIC Director or designee must contact the agency's Regional Nutrition Consultant immediately if the local agency review of the Separation of Duties Log suggests irregularities in WIC certification activity.

■ WIC Staff And WIC Vendors

To ensure there is no appearance of conflict of interest regarding the relationship of local agency staff and WIC vendors, the policies below must be followed.

- Local agency staff whose salary is paid in whole or any part by WIC Program funds are prohibited from having financial ownership in any authorized WIC vendor.
- Local agency staff whose salary is paid in whole or any part by WIC Program funds shall not be employed by and handle or transact WIC food benefits or cash-value benefits for a WIC vendor in the same county served by the local WIC Program. Likewise, local agency WIC staff must not have a spouse, child, or parent who is employed by and processes or transacts WIC food benefits or cash-value benefits for a WIC vendor in the same county served by the local WIC Program.

Plan of Alternate Operating Procedures

The WIC Program is a supplemental food and nutrition program that serves specific categorically eligible persons with special nutritional needs; it is not designed to be a disaster assistance program, nor is it considered a first response option for disaster survivors. A plan of alternate operating procedures is intended to support continuity of operations in the event of a disruption of WIC services, including but not limited to disasters, emergencies, public health emergencies, supplemental food recalls, and other supply chain disruptions.

The NC WIC Program guidance for emergency and disaster situations outlined in this section are for an event that threatens to or has already interrupted the provision of WIC services. Examples of these types of events include floods, wildfires, and hurricanes. WIC's role in responding to disasters is minimal; however, there are ways the Program can contribute to relief efforts. In the event of a disaster, the State Director of the Special Supplemental Nutrition Program for Women, Infants and Children (WIC) or designee plans, coordinates, and activates the NC WIC Program disaster response.

■ Eligibility Criteria for Evacuees and Others Impacted by Disasters

New applicants/participants who are impacted by a disaster may be considered at special nutritional risk and, as such, must receive expedited certification processing ahead of others receiving WIC benefits.

- The LA must make every effort to certify these individuals immediately or within 10 days of their request for WIC benefits.
- If an applicant/participant impacted by a disaster moves in with another household, the displaced individual(s) will be considered homeless and treated as a separate economic unit.
- An applicant/participant impacted by a disaster may not have access to proofs of identity, residence, or income and requirement of documentation for determination of eligibility would present an unreasonable barrier to participation. As such, it is appropriate to utilize a signed affidavit for proof of identity, residency, and/or income (with self-declared income) for WIC Program certification.
 - During times of an officially declared "State of Emergency", the State Director of the Special Supplemental Nutrition Program for Women, Infants and Children (WIC) or designee will provide additional guidance for the verification and documentation of required proofs during modified Program Services.
- Each applicant/participant impacted by a disaster must be provided Verification of Certification (VOC) information should the individual relocate to another state to assure continuation of benefits. For further guidance on the provision of a VOC, see *Chapter 6E, Section 1: Transfer of Certification*.

Displaced participants impacted by disaster are at nutritional risk since they are considered homeless. Individuals who are homeless due to a disaster can be assigned the nutritional risk of homelessness.

■ Flexibility In Operations

WIC Program regulations provide flexibility with physical presence, certification periods and issuing eWIC benefits. Approved flexibilities should be exercised to the fullest extent allowed and reasonable to meet the needs of individuals affected by the disaster and minimize disruption to services.

- For the affected individual
 - Persons with a serious illness that may be exacerbated by coming into the WIC clinic may be exempt from the physical presence requirement.
 - Local agencies may extend the certification period for infants and children up to 30 days to accommodate difficulty in scheduling appointments.
 - Local agencies may issue electronic food benefits to participants when not physically present per remote food benefit issuance (Chapter 8).
 - The State Director of the Special Supplemental Nutrition Program for Women, Infants and Children (WIC) or designee has the authority to determine if an emergency or disaster situation necessitates State-Assisted Issuance of food benefits to eligible participants.
 - During State-Assisted Issuance, the Community Nutrition Services Section (CNSS) will communicate to the local agencies the time frame for this process in addition to communicate participants to whom food benefits were issued.
- For the local agency
 - Address possible operation of alternative certification and benefit issuance sites and the provision of remote services.

■ Food Benefits

The full maximum monthly allowance of all prescribed supplemental foods, in all food packages, must be made available to participants if medically or nutritionally warranted.

- If a participant impacted by a disaster is unable to provide medical documentation for WIC-eligible infant formula/nutritional and local agency staff are unable to externally verify a medical condition that indicates need, one-month issuance of the WIC-eligible infant formula/nutritional may be issued following assessment and documentation.
- Adjustments should be made to food prescriptions to accommodate participants that are homeless or lack food storage or preparation areas.
- Redeemed food benefits for the current benefit period that were destroyed in the disaster may be eligible to be replaced.
 - Only the food benefits damaged or destroyed as a result of a disaster may be replaced.
 - Replacement does not result in the replacement of prior month benefits.

- Quantity of replacement food benefits reflects the portion of food benefits for which the participant would still be eligible.
- North Carolina WIC requires participants to sign a statement attesting that their food benefits have been damaged or destroyed as a result of a disaster. The participant/parent/guardian/caretaker signs the 'Affidavit Attesting to WIC Food Benefit Loss' (Attachment 3).
- The local agency notifies the CNSS Customer Service Desk to assist with replacement.
- Vendors will not have the option to accept out-of-state WIC benefits.

■ Local Agency Plan of Alternate Operating Procedures (PAOP)

In conjunction with the Business Continuity Plan (Attachment 5), advanced planning for disaster situations promote a more organized and constructive relief response. Previously called the Local Agency Disaster Policy, local agencies are required to develop, revise, and maintain a written plan of alternate operating procedures consistent with local and State operations by September 30, 2025. The procedure should contain, at a minimum, the following components:

Coordination and Communication

The local agency must have a written plan for communicating with participants and the public when a disaster has occurred and impacted local operations.

- Communication to participants variances in normal program operations such as:
 - Send text messages notifying of closures;
 - Contact to reschedule appointments;
 - Post signage clinic on at entries indicating closure or operating hours;
 - Notification of site closures, changes in operating hours on website and social media;
 - Update clinic voicemail message to include site closures and changes in operating hours.
- Designation of a disaster contact within the local agency.
- In situations that result in an interruption of services to participants, Local Agency WIC Directors must immediately notify their assigned Regional Nutrition Consultant of impacts to their clinic.
- Alternate contact information for the community partners and programs, local authorized vendors, and the local agency Regional Nutrition Consultant.

Benefit Issuance and Redemption

The local agency must have a written plan for addressing food benefit issuance and redemption through consideration of:

Remote certification and benefit issuance

- Process for requesting replacement EBT cards through any local agency or through contacting the eWIC vendor.
- Management and process for participants to request from the local agency replacement of supplemental foods that were damaged or destroyed during a disaster.

Vendor Management

- Plan to determine impacts to WIC vendors and appropriate response.
 - Emergency contact list for vendors and plan of communication of store closures and changes in operating hours
- Alternate contact information for the community partners and programs, local authorized vendors, and the local agency Regional Nutrition Consultant.

Nutrition Services

- Alternate clinic locations, service hours and availability.
- Alternate procedures including a plan for providing services when computer systems are down, alternate locations for services, and use of mobile equipment to provide services (Attachment 5),
 - Include the consideration for extending the certification period for infants and children up to 30 days to accommodate difficulty in scheduling appointments
- Identify processes for providing Issuance of Verification of Certification (VOC),
- Plan for the provision of breastfeeding promotion and support activities in addition to the issuance and replacement of breast pumps or breastfeeding supplies during disaster response.

Program Materials Available From The Community Nutrition Services Section

The Community Nutrition Services Section (CNSS) stocks a wide variety of materials used by local agency staff for WIC Program activities including breastfeeding education and support, program outreach, nutrition education, and vendor management.

A complete list of available materials can be found on the Community Nutrition Services Section Requisition Form (DHHS 2507). The requisition form can be downloaded from the CNSS website at: https://www.ncdhhs.gov/ncwic under 'For Local Agency Staff', 'within the local agency forms and tool under 'WIC Local Agency Resources'. For additional information refer to Chapter 12: Fiscal Management.

■ Ordering Materials

To order materials from the CNSS, Local Agencies should use the most up to date CNSS Requisition Form (DHHS 2507) as available on the website. Staff should complete the form and email the request to NSBmaterialsreq@dhhs.nc.gov.

When ordering materials, local agencies are requested to:

- coordinate orders with other staff in the agency who use CNSS materials;
- submit no more than one order a month to help with CNSS efficiency in serving all agencies submitting orders; and
- do not order more than a 3-month supply.

■ Receiving Materials

The Community Nutrition Services Section will fill an order in its entirety and ship requested materials within two to three (2-3) weeks of receiving a requisition form with the following exceptions.

- Materials in Limited Supply. When an item(s) is in limited supply, CNSS will ship only a portion of the quantity ordered. A note regarding limited quantity will be in the comments section of the packing list. The remaining quantity will not be shipped and the local agency will need to reorder once the item is back in stock.
- Out of Stock Materials. When an item(s) is temporarily out-of-stock, CNSS will provide notification in the comments section of the packing list that the item is out of stock. The item(s) will need to be reordered by the local agency once the item is back in stock.

Chapter 1: INTRODUCTION TO WIC

Section 6: PROGRAM MATERIALS AVAILABLE FROM THE COMMUNITY NUTRITION

SERVICES SECTION

(Blank Page)

$Log\ of\ WIC\ Program\ Numbered\ Memos$

(sample)

Memo #	Date of Memo	Date Received	Recipient (initials)	Subject of Memo and/or Comments

NC WIC Program October 2009

(Blank Page)

NC WIC Program October 2009

Separation of Duties Log

1. Date of Certification	2. Participant ID	3. Participant Category (P,B,N,I,C)	4. Non- BF Infant (Y/N)	5. Staff Name		Rev	iewer Only ((6 – 10)	
		P-Pregnant B-Breastfeeding N-Non-breastfeeding woman I-Infant C-Child	Y-Yes N-No		6. Income Eligibility Determined Appropriately (Y/N)	7. Medical or Nutritional Risk Code(s) valid (Y/N)	8. Correct Food Package Prescribed/ Issued (Y/N)	9. Reviewer Name	10. Date of Review

NC WIC Program Manual December 2016

Instructions for Completing Separation of Duties Log

For the certifier:

- 1. When separation of duties is not possible, complete the first five columns (1 through 5) on the date that the certification occurs.
- 2. Enter the date of certification, Crossroads participant ID number, and participant category.
- 3. Answer the question regarding whether the participant is a non-breastfeeding infant (The policy memorandum does not define non-breastfed infant. For the post record review requirement, all food packages containing infant formula must be reviewed).
- 4. Sign in the staff name column.

For the reviewer:

- 1. Within 14 days of the certification date, the designated reviewer will conduct a post review of all non-breastfeeding infants' certification records and at least 20 percent of the remaining certification records by completing the remaining five columns (6 through 10).
- 2. Log into Crossroads and navigate to Income Information under Certification quick links. Expand Income History and review Selected Row Details for the date of the certification being reviewed. Determine if income eligibility was determined appropriately by checking for verification details of adjunctive eligibility; identifying the source, proof, frequency, amount, and duration if not adjunctively eligible; viewing the scanned affidavit if no proof of income exists; or viewing the reason for zero income if zero income was documented. Assess for unexpected or irregular patterns among the certification records reviewed, such as frequent use of zero income or frequent round or repeated numbers in income amounts. Indicate yes or no based on whether income appears to be determined appropriately. (See the WIC Program Manual, Chapter 6B and Attachment 1 for more information.)
- 3. Navigate to the Care Plan Summary under Care Plan quick links. Expand the care plan for the participant's record being reviewed. View the assigned risk codes for the certification being reviewed and determine if they are valid. Document findings on the log.
- 4. Navigate to the Care Plan Detail under Care Plan quick links. Expand the care plan for the participant's record being reviewed and determine if the correct food package was prescribed by examining the current food prescription. Determine if the prescription consistent with participant category and documentation in the nutrition assessment. Document findings on the log.
- 5. Sign in the reviewer name column, and enter the date the record was reviewed in the date column.
- 6. If the reviewer answered no to any questions, notify the agency's Regional Nutrition Consultant immediately or no later than within one business day of identification.

NC WIC Program Manual December 2016

Chapter 1: INTRODUCTION TO WIC

Attachment 3

North Carolina WIC Program

AFFIDAVIT ATTESTI	NG TO WIC FOOD BENEFI'	ΓLOSS				
			Disaster/ Personal Misfortune)			
Family ID		Family Issue Date				
The North Carolina W	VIC Program may replace cu	errent food benefits for the	month of (
			_). WIC benefits are current if the			
Last Date to Spend (L	DTS) is equal to the current	day or is in the future. If the	ne LDTS is in the past, the benefits			
are expired and canno	t be replaced.					
Attestation Signatur	e					
I understand that by s	igning and dating this form,	I am certifying that the inf	ormation I am providing is correct			
Entiendo que al comp	leter, firmar y fechar en esto	a forma, certifico que la inf	ormación que proveo es correcta.			
(Participant/Parent/Guardian/Car	retaker Signature /Firma)		Date/Fecha)			
(Staff Signature)			Date)			
Lost Benefits:						
Food Category	Food Subcategory	Container Size	Quantity			
<u> </u>						
114- F-1111	shta larry and II C. Danautmant of A aniquity	ma (LICDA) aixil mialita magulatiana and m	aliaiaa thia inatitutian ia muahihitad fuam diaanimin			

In accordance with federal civil rights law and U.S. Department of Agriculture (USDA) civil rights regulations and policies, this institution is prohibited from discriminating on the basis of race, color, national origin, sex (including gender identity and sexual orientation), disability, age, or reprisal or retaliation for prior civil rights activity.

Program information may be made available in languages other than English. Persons with disabilities who require alternative means of communication to obtain program information (e.g., Braille, large print, audiotape, American Sign Language), should contact the responsible state or local agency that administers the program or USDA's TARGET Center at (202) 720-2600 (voice and TTY) or contact USDA through the Federal Relay Service at (800) 877-8339.

To file a program discrimination complaint, a Complainant should complete a Form AD-3027, USDA Program Discrimination Complaint Form which can be obtained online at: https://www.usda.gov/sites/default/files/documents/ad-3027.pdf, from any USDA office, by calling (866) 632-9992, or by writing a letter addressed to USDA. The letter must contain the complainant's name, address, telephone number, and a written description of the alleged discriminatory action in sufficient detail to inform the Assistant Secretary for Civil Rights (ASCR) about the nature and date of an alleged civil rights violation. The completed AD-3027 form or letter must be submitted to USDA by:

1. mail:

U.S. Department of Agriculture Office of the Assistant Secretary for Civil Rights

Chapter 1: INTRODUCTION TO WIC

1400 Independence Avenue, SW Washington, D.C. 20250-9410; or

2. **fax**

(833) 256-1665 or (202) 690-7442; or

3. email:

Program.Intake@usda.gov

This institution is an equal opportunity provider.

De acuerdo con la ley federal de derechos civiles y las normas y políticas de derechos civiles del Departamento de Agricultura de los Estados Unidos (USDA), esta entidad está prohibida de discriminar por motivos de raza, color, origen nacional, sexo (incluyendo identidad de género y orientación sexual), discapacidad, edad, o represalia o retorsión por actividades previas de derechos civiles.

Attachment 3

La información sobre el programa puede estar disponible en otros idiomas que no sean el inglés. Las personas con discapacidades que requieren medios alternos de comunicación para obtener la información del programa (por ejemplo, Braille, letra grande, cinta de audio, lenguaje de señas americano (ASL), etc.) deben comunicarse con la agencia local o estatal responsable de administrar el programa o con el Centro TARGET del USDA al (202) 720-2600 (voz y TTY) o comuníquese con el USDA a través del Servicio Federal de Retransmisión al (800) 877-8339.

Para presentar una queja por discriminación en el programa, el reclamante debe llenar un formulario AD-3027, formulario de queja por discriminación en el programa del USDA, el cual puede obtenerse en línea en: https://www.usda.gov/sites/default/files/documents/ad-3027s.pdf, de cualquier oficina de USDA, llamando al (866) 632-9992, o escribiendo una carta dirigida a USDA. La carta debe contener el nombre del demandante, la dirección, el número de teléfono y una descripción escrita de la acción discriminatoria alegada con suficiente detalle para informar al Subsecretario de Derechos Civiles (ASCR) sobre la naturaleza y fecha de una presunta violación de derechos civiles. El formulario AD-3027 completado o la carta debe presentarse a USDA por:

(1) correo

U.S. Department of Agriculture Office of the Assistant Secretary for Civil Rights 1400 Independence Avenue, SW Washington, D.C. 20250-9410; or

(2) fax

(833) 256-1665 o (202) 690-7442; o

(3) correo electrónico:

program.intake@usda.gov

Esta institución es un proveedor que ofrece igualdad de oportunidades.

eWl		Services Form	
App	olication Date: WIC: BREASTFEEDING		☐ Mid-Certification Assessment (Breastfeeding)
	Applicant Client Present Not Present Justification		- (Breastreeding)
			1:
	Name:		□Home □Work □Cellular
S	DOB:		
Demographics	Proof of identification		contact:
ap	Ethnicity: □Declared □Observed □Hispanic/Latino □Not Hispanic/Lat	ino Language: Read:	Spoken:
gr	Race: □American Indian or Alaskan Native □Asian □Black or African Americ	Voter Registration:	
B			ovided □Ineligible □Registered
Sel	Address:Street	Family Assessment:	side the home? □Yes □No
_	City Zip Code	—	iside the fields. Eller Eller
	Proof of residence_		
	□ Foster care □ Homeless □ Migrant		
	El octol caro Ellomoloco Ellingram	•	
	Adjunct program participation: □SNAP □Medicaid □TANF Fam	nily size: Number of expecte	ed infants: TOTAL family size:
	Self-declared income or range: \$	□Zero-Income Declai	ration
	Source	Amount	Frequency
		\$. ,
ne			
Income		\$	
2		\$	
	Verification Document: ————————————————————————————————————		
	Income Eligible Yes No		
	Income Verification completed		
	Staff Signature/Title		Date
	Certification Signature I understand that by signing and dating this form, I am certifying that	the information I am providing is	correct that Lundaratand my
	rights and responsibilities as related to the WIC program, and that I u		
	Entiendo que al completer, firmar y fechar en esta forma, certifico que		
	derechos y responsabilidades en relación con el programa WIC; y qu	e entiendo mi derecho a una au	diencia justa.
	Applicant/Parent/Guardian/Caretaker Signature	Date	
ap	Height: Weight: Date:	Collected by / source:	
Anthro/Lab	BMI:		
hro			D .4
'n	□Hgb / □Hct: Deferred/Exempt Reason:		Date:
⋖	Collected by / source:		
	Pre-pregnancy weight:Pre-pregnancy BMI:	Delivery date:	Weight at delivery:
_	□Multiple gestation: # of fetuses this pregnancy:		
<u>.</u>	Outcome: Delivery type:	- □Vaginal □Cosaroan	Gravida: Para:
at	Health Conditions	Medications and Suppleme	
E	Tiodicit Collaboration	Incarcations and Suppleme	
g			
	Pregnancy-induced Health Conditions	l	
Health Information			
ea	Cigarettes per day: three months prior to pregnancy Drin	ks per week: three months pr	for to pregnancy
I	last trimester	por moon unoo mondio pr	last trimester
	NC DHHS Revised 5/19 NSB #3305 postpartum		postpartum

am	ne:	Date of Birth:
Health Into	If no, h	ave you ever breastfed? No Yes Age infant stopped breastfeeding Reason infant stopped breastfeeding give your baby any formula? No Yes Amount in 24-hr period:
E		
Dietary & Health		
Die		
WI	C Nutriti	on Risk Criteria Codes (Identify all that apply)
	Nutriti	on Education: ☐ Immunizations ☐ Tobacco, alcohol and illegal drugs ☐ Folic acid ☐ Breastfeeding basics/anticipatory guidance ☐ Other
<u>=</u>	Referr	als:
Care Plan		
Care	Food	Prescription Standard Modified
	Follow	v-up / Next Appointment:
The nari	m on appli	AFIDAVIT FOR PROOF OF IDENTITY, RESIDENCY, and / or INCOME is to be completed for certifications when proof of identity, residency, and/or income does not exist, obtaining proof places undue burden to or cant, or an individual declares that their economic unit has no income. Indicate that by completing, signing and dating this form, I am certifying that the information I am providing is correct. I understand that intentional
m E ir	nisrepresei ntiendo qu	ntation may result in paying the state agency, in cash, the value of the food benefits improperly received. Le al completer, firmar y fechar en esta forma, certifico que la información que proveo es correcta. Entiendo que proveer información ntencionalmente puede resultar en tener que devolver a la agencia estatal, en efectivo, el valor de los beneficios de comida recibidos
		Reason for lack of proof OR zero income declaration
ID		
	sidence	
Inc	come	



Department of Health and Human Services • Division of Public Health • Nutrition Services Branch www.ncdhhs.gov • www.nutritionnc.com
This institution is an equal opportunity provider.
20,000 copies of this public document were printed at a cost of \$847.72 or \$0.0424 per copy. 07/19

Date/Fecha

Staff Signature

Date

eWI	C card # Continuity	of Services Form	
App	olication Date: WI	C: CHILD	☐Mid-Certification Assessmen
Demographics	Applicant	Parent/Guardian Name: DOB: Relationship to ap Proof of identifica Telephone #: (Preferred method Language: Read: Voter Registration Declined □Form Family Assessmel	Caretaker First MI Pplicant: Spoken: Spoken: Spoken: Spoken Provided Ineligible Registered Registe
	Adjunct program participation: □SNAP □Medicaid □TANF Fa	amily size: Number of e	xpected infants: TOTAL family size:
	Self-declared income or range: \$	□Zero-Income D	eclaration
	Source	Amount	Frequency
()		\$	
Ĕ		\$	
Income		\$	
		Ψ	
	Verification Document:		
	Income Eligible Yes No		
	Income Verification completed		Date
	Certification Signature I understand that by signing and dating this form, I am certifying tha rights and responsibilities as related to the WIC program, and that I Entiendo que al completer, firmar y fechar en esta forma, certifico que derechos y responsabilidades en relación con el programa WIC; y que de la completer.	understand my right to a fair ue la información que provec	hearing. es correcta; que entiendo mis
	Applicant/Parent/Guardian/Caretaker Signature	Date	
q	□Length / □Height:Weight:Date:_	Collected	d by / source:
Anthro/Lab	BMI (≥ age 2) % BMI / Age: OR %V		
thr	□Hgb / □Hct:Deferred/Exempt reason:		
An	Collected by / source:		
	Birth weight: Birth length:		□ Multiple gestation
_	Hospital discharge weight:Date:	-	🗆 multiple gestation
<u>io</u>	Medical Conditions	Medications and Sup	nlamanta
nat	Medical Conditions	Wedications and Sup	piements
L C			
nfe			
ڃ			
Health Information	Immunizations: □Up-to-date □Not up-to-date	□Unknown □Referre	ed
He	Feeding complications:		

lan	ne:	Date of Birth:							
		u breastfeeding? No Yes Breastfeeding Frequency:							
Health Info	If no, h	nave you ever breastfed? No Yes Age infant stopped breastfeeding							
ealt		Reason infant stopped breastfeeding							
I									
_									
& Health									
Ĭ ø									
Dietary									
Die									
WIC	L C Nutriti	ion Risk Criteria Codes (Identify all that apply)							
		tion Education: Tobacco, alcohol and illegal drugs Other							
		rals:							
Plan	Goals:								
ē P		ood Prescription Standard Modified							
Care		w-up / Next Appointment:							
Cer	tifier/Cl	PA							
		Signature/Title AFFIDAVIT FOR PROOF OF IDENTITY, RESIDENCY, and / or INCOME							
		is to be completed for certifications when proof of identity, residency, and/or income does not exist, obtaining proof places undue burde	en to or						
		icant, or an individual declares that their economic unit has no income. Ind that by completing, signing and dating this form, I am certifying that the information I am providing is correct. I understand that intent	ional						
m	isrepreser	ntation may result in paying the state agency, in cash, the value of the food benefits improperly received.							
		ue al completer, firmar y fechar en esta forma, certifico que la información que proveo es correcta. Entiendo que proveer información ntencionalmente puede resultar en tener que devolver a la agencia estatal, en efectivo, el valor de los beneficios de comida recibidos							
in	debidame	ente.							
		Reason for lack of proof OR zero income declaration							
ID									
Res	idence								
Inc	ome								
Appli	icant/Participa	nt/Caretaker Signature/Firma Date/Fecha Staff Signature Date							



Department of Health and Human Services • Division of Public Health • Nutrition Services Branch www.ncdhhs.gov • www.nutritionnc.com This institution is an equal opportunity provider. 20,000 copies of this public document were printed at a cost of \$725.35 or \$0.0363 per copy. 07/19

VIC card # C	Continuity of Services Form	□ Certification
pplication Date:	WIC: INFANT	☐ Mid-Certification Assessmen
☐ Client Present		1 □2 □Caretaker
Applicant Not Present Justification		
Name:	Name:	First MI
DOB: Sex: Male	□Female DOB:	
Proof of identification		cant:
	Proof of identification	1:
Ethnicity: □Declared □Observed □Hispanic/Latino □Not	t Hispanic/Latino Telephone #: ()	□Home □Work □Cellular
Race: □American Indian or Alaskan Native □Asian □Black or A		Contact:
Address		Spoken:
Address:Street	Voter Registration:	орокоп
City Zip Code	———— □Doolingd □Form pre	ovided □Ineligible □Registered
	Family Assessments	
Proof of residence	Doog anyone amaka ir	nside the home? □Yes □No
□Foster care □Homele	ss ⊟Migrant	
Adjunct program participation: □SNAP □Medicaid □	☐TANF Family size: Number of expe	cted infants: TOTAL family size:
Self-declared income or range: \$	□Zero-Income Decl	aration
Source	Amount	Frequency
	\$	
	\$	
	7	
	\$	
	ļ.	
Certification Signature I understand that by signing and dating this form, I am ce rights and responsibilities as related to the WIC program, Entiendo que al completer, firmar y fechar en esta forma, derechos y responsabilidades en relación con el program.	, and that I understand my right to a fair he , certifico que la información que proveo es	aring. s correcta; que entiendo mis
Applicant/Parent/Guardian/Caretaker Signature	Date	
Length: Date	:	
Collected by / source:		
□Hgb / □Hct:——— Deferred/Exempt reason	:	Date:
Collected by / source:		
Birth weight: Birth length:		
Hospital discharge weight:Date:	_	
Medical Conditions	Medications and Supple	ements
modical conditions	medications and ouppie	
Medical Conditions	data Disknown Deferred	
Feeding complications:		
□< 6 wet diapers per day □Inadequate stooling (as dete	, , ,	
□Difficulty latching on to mother's breast □Jaundice	□Weak or ineffective suck	NC DHHS Revised 5/19 NSB #3302

Nan	Date of Birth:	
	re you breastfeeding? No Yes Breastfeeding Frequency:	
Health Info	no, have you ever breastfed? ☐ No ☐ Yes Age infant stopped breastfeeding	
alth	Reason infant stopped breastfeeding	
He	o you give your baby any formula? No Yes Amount in 24-hr period:	
ŧ		
eal		
ᇮ		
Dietary & Health		
ă		
WIC	utrition Risk Criteria Codes (Identify all that apply)	_
	utrition Education: Tobacco, alcohol and illegal drugs Other	_
	eferrals:	
Plan	oals:	_
ē P	odd Prescription Standard Modified	_
Care	ollow-up / Next Appointment:	
Cer	er/CPA	
	Signature/Title Date	
	AFFIDAVIT FOR PROOF OF IDENTITY, RESIDENCY, and / or INCOME	
	owing is to be completed for certifications when proof of identity, residency, and/or income does not exist, obtaining proof places undue burden to or a applicant, or an individual declares that their economic unit has no income.	
I	lerstand that by completing, signing and dating this form, I am certifying that the information I am providing is correct. I understand that intentional	
	representation may result in paying the state agency, in cash, the value of the food benefits improperly received.	
	ndo que al completer, firmar y fechar en esta forma, certifico que la información que proveo es correcta. Entiendo que proveer información recta intencionalmente puede resultar en tener que devolver a la agencia estatal, en efectivo, el valor de los beneficios de comida recibidos	
in	oidamente.	
	Reason for lack of proof OR zero income declaration	
ID		_
Res	nce	_
Inc	е	



Department of Health and Human Services • Division of Public Health • Nutrition Services Branch www.ncdhhs.gov • www.nutritionnc.com
This institution is an equal opportunity provider.
20,000 copies of this public document were printed at a cost of \$821.48 or \$0.0411 per copy. 07/19

Date/Fecha

Staff Signature

Date

WIC card #	Continuity of S		□Certifi	cation
Application Date:	WIC: PREGNA			
Applicant ☐ Client Present ☐ Not Present Justification		Proof of identificati	on:	
Name:				□Home □Work □Cellular
	MI			□Home □Work □Cellular
Proof of identification Ethnicity: Declared Observed Hispanic/La Race: American Indian or Alaskan Native Asian Address: Street				
Proof of identification		Language: Read:	Spc	ken:
Ethnicity: □Declared □Observed □Hispanic/La	tino □Not Hispanic/Latino	Voter Registration: □Declined □Form p	orovided □Ineli	aible □Reaistered
Race: □American Indian or Alaskan Native □Asian □	Black or African American	Family Assessment		g.s.s = 1.15g.s.s.s.
Address:		Does anyone smoke		e? □Yes □No
City	Zip Code			
Proof of residence				
□ Foster care	☐ Homeless ☐ Migrant	l		
Adjunct program participation: □SNAP □Me	edicaid □TANF Family	size: Number of expe	ected infants:	TOTAL family size:
Self-declared income or range: \$		□Zero-Income Ded	claration	
Source		Amount	Frequency	
		\$		
		\$		
<u> </u>		\$		
		Ψ		
Certification Signature I understand that by signing and dating this form rights and responsibilities as related to the WIC Entiendo que al completer, firmar y fechar en es derechos y responsabilidades en relación con el	n, I am certifying that the program, and that I unde sta forma, certifico que la	information I am providing rstand my right to a fair he información que proveo e	earing. s correcta; que	entiendo mis
Applicant/Parent/Guardian/Caretaker Signature	Date:	Calloated by / source:		
Weeks gestation: Expected weight: Deferred/Exe				
Weeks gestation: Expected we				Data
□Hgb / □Hct: Deferred/Exe	mpt Reason:			_Date:
Collected by / source:				
Pre-pregnancy weight:Pre-pregr				
Fyrnacted Daliyamy date: First F	-	-	ne:	
☐ ☐ Multiple Gestation: # of fetuses this pregnanc			Para:	
Health Conditions		Medications and Supple	ments	
Expected Delivery date:First F ☐ Multiple Gestation: # of fetuses this pregnanc Health Conditions Pregnancy-induced Health Conditions Cigarettes per day: 3 months prior to pregnance				
Pregnancy-induced Health Conditions				
Cigarettes per day: 3 months prior to pregnate	ncv Dri	nks per week: 3 months	prior to prean	ancv

Today: __

ne:_							Date of	Birth:			
F	regnancy Histor	у									
	Date (mm/yy)	Date (mm/yy)									
	Outcome										
	Weeks gestation					1					
	Birth weight/length										
	utrition Risk Crit utrition Educatio										
				_	_						
R	eferrals:										
G	oals:										
	ood Prescription										
F	ollow-up / Next A	ppointme	ent:								
∎	er/CPA						Date				
		AFFIC	DAVIT FOI	R PROOF	OF IDENT	TY, RESII	DENCY, an	d / or INC	ОМЕ		
rm or I und misre Entier ncorr	owing is to be comple applicant, or an indiverstand that by comp presentation may resendo que al completer, ecta intencionalment idamente.	vidual declar leting, signin ult in paying firmar y fech	es that their ng and dating the state age har en esta fo	economic ur this form, I a ency, in cash, orma, certific	it has no income certifying the value of one of the certifying of the certification in the ce	ome. that the info the food ben mación que	rmation I am efits imprope proveo es co	providing is erly received. rrecta. Entier	correct. I und ndo que prov	lerstand that	intentional ión
	Reason for lac	k of proof OF	R zero income	e declaration							
eside	nce										

Staff Signature

Date



Department of Health and Human Services • Division of Public Health • Nutrition Services Branch www.ncdhhs.gov • www.nutritionnc.com
This institution is an equal opportunity provider.
20,000 copies of this public document were printed at a cost of \$896.72 or \$0.0448 per copy. 07/19

Date/Fecha

NC WIC Program: Business Continuity Plan

Under the plan of alternate operating procedures, the NC WIC Program Business Continuity Plan guides local agency preparations and actions for the continuation of WIC services in the event that local agency Crossroads system access is a disrupted for an uncertain duration.

Note: In the event of a statewide outage, business operations will cease until such a time that Crossroads is restored.

Planning

It is critical to plan ahead for potential disruptions to local agency (LA) access to Crossroads by:

- Maintaining an updated Local Agency Disaster Policy (WPM, Chapter 1, Section 5),
- Establishing working partnerships with neighboring local WIC agencies that may be able to assist in providing participant services during disruption,
- Considering the purchase and maintenance of technology that may serve as back-up during an outage including a work-assigned cell phone or laptop for critical WIC Program staff,
- Ensuring that the local agency has on-hand the following resources as ordered from CNSS or as linked on the Community Nutrition Services Section (CNSS) website under NC WIC Program: Business Continuity Plan:
 - 'Continuity of Services Form' (DHHS 3302, 3303, 3304, 3305)
 - 'NC WIC Program Guidance: Emergency and Disaster Situations'
 - Growth charts and prenatal weight gain charts
 - Required NC WIC Program Notice Template

Provision of WIC Services by the LA

If Crossroads is NOT available in the local WIC agency, immediately:

- Check with local IT support to determine if the interruption is a local problem
- Notify the Regional Nutrition Consultant (RNC)
- Notify the CNSS Customer Service Desk (CSD)

If phone and fax service are available in the LA:

- The CSD faxes the Detail Clinic Daily Appointment Schedule to the LA.
- The LA faxes completed 'Continuity of Services Form' to the CSD who shares with CNSS staff.
- CNSS staff enter information from the completed 'Continuity of Services Form' into Crossroads within two (2) business days. WIC services include:
 - Certification of applicant / participant;
 - Update to demographic or personal information of the applicant / participant;
 - Revision to the:
 - o WIC food prescription of the applicant / participant
 - o number of months of food benefits to be issued;
 - Activate and/or replace an eWIC card; and/or
 - Apply the "Extend Certification" feature as appropriate.
- The CSD will then Issue the participant food benefits or modify issued food benefits then print and fax to the LA the participant/family 'Shopping List Remaining Benefits'.
- The LA provides the Shopping List and all required NC WIC Program Notices to the participant.

CNSS, 10.2024

If phone and fax service NOT available in the LA:

Note: At this level of service interruption, it is likely that food benefits issuance will be delayed.

- LA notifies the RNC and CSD of this status and provides alternative LA contact information.
 - It is recommended that the LA share a list of all employees (name and position/role) and Crossroads User ID's.
- LA provides services as able, documenting information on the 'Continuity of Services Form'.
- Dependent on alternative communication methods available, the LA and CNSS staff may communicate such that CNSS staff can enter pertinent applicant / participant data in Crossroads.
- If local outages extend beyond five days, local agencies follow their written disaster policy (WPM Chapter 1, Section 5) which should include alternate procedures for providing services.
 - As applicable: For LA's receiving nutrition product orders during this time, the requirement for the LA to notify CNSS of order receipt remains time-sensitive. It is recommended that the LA retain a copy and mail original packing slips to CNSS.

Crossroads Service is Restored

When the service to the Crossroads system is restored, the LA must:

- Enter remaining data from the Continuity of Services Forms into the Crossroads participant record.
- Scan the Continuity of Services Form into the Crossroads participant record, and
- Schedule future appointments in communication with participant/family.

CNSS, 10.2024 2

Chapter 2 State Agency Organization

Table of Contents

The North Carolina WIC Program operates within the Community Nutrition Services Section and under the auspices of the Division of Child and Family Well-Being, North Carolina Department of Health and Human Services (NC DHHS). This chapter provides an overview of the Community Nutrition Services Section and the staff that work with the WIC Program.

Section 1.	Community Nutrition Services Section Overview
Section 2.	State Agency WIC Program Staff3

Community Nutrition Services Section-Overview

The Community Nutrition Services Section (CNSS) is housed within the Division of Child and Family Well-Being (DCFW), North Carolina Department of Health and Human Services. Activities of the Community Nutrition Services Section promote sound nutrition habits among infants and children and women in their childbearing years. Section staff work with county, state and private agencies to improve health status by reducing the incidence of nutritional risk factors including food insecurity, improving pregnancy outcomes, and by hastening recovery from illness and injury through the provision of technical assistance, education and supplemental foods.

■ Programs Administered by the Section

- Child and Adult Care Food Program (CACFP)
- WIC Farmers' Market Nutrition Program (FMNP)
- NC Nutrition and Epidemiology Surveillance Systems (NC-NESS) containing demographic and geographical characteristics and Nutrition Risk profile of WIC participants.
- Special Supplemental Nutrition Program for Women, Infants, and Children (WIC)

■ Units Within the Section

- Administrative Services Unit. The Administrative Unit provides overall administration and management of all programs operated through the Community Nutrition Services Section.
- Information Systems Unit. The Information Systems Unit administers, develops and operates the WIC, CACFP, and FMNP information systems (Crossroads and NC CACFP CONNECTS) and the Customer Service Desk.
- WIC Nutrition Services Nutrition Unit. The WIC Nutrition Services Nutrition Unit is responsible for developing program policy, procedures, and implementation guidance related to participant and clinical services of the WIC; developing program leading efforts to promote, protect and support breastfeeding; supporting quality assurance of nutrition programs through policy, monitoring, evaluation and data analysis; coordinating programmatic and nutrition training for local agency staff, and staff of public and private entities; developing nutrition education tools that promote breastfeeding, healthful eating and physical activity in women, children, youth and families; providing consultation and technical assistance to local health agencies, managing the NC NESS, supporting other surveillance and evaluation efforts, developing and maintaining the WIC computer system, and providing related training.

- Special Nutrition Programs Unit. The Special Nutrition Programs Unit administers the CACFP. As the administering agency, this unit provides training, technical assistance, monitoring, interpretation of federal regulations, audits, and nutrition education. This assistance helps local sponsors of these programs operate effectively.
- **Vendor Unit.** The Vendor Unit administers all aspects of the Vendor component of the WIC Program including program policy and vendor contracting, education, surveillance, inventory audits, and compliance buys.

State Agency WIC Program Staff

The following tables provide a brief overview of staff within the Community Nutrition Services Section (CNSS) with one or more areas of responsibility with the WIC Program. Staff with WIC Program responsibilities but who are housed outside of CNSS are also listed.

Position	Name of Individual	Primary Area(s) of WIC Program Responsibility
COMMUNITY NUTRI	ITION SERVICES SECTION A	DMINISTRATION
Assistant Director Division of Child and Family Well-Being	Mary Anne Burghardt, MS, RD, LDN	State WIC Director. Overall responsibility for WIC Program including supervision and recruitment of staff; financial management; administrative aspects & caseload management.
Program Manager II	Kim Lovenduski, MPA	Serves as the Deputy Director. Responsible for IT systems, and all section operations. Supervises the Financial, Vendor, MIS, Purchasing, and Information Services Units.
Business Manager I	Holly Jackson	Coordinates local agency budgets and expenditure reports; contracts; financial reporting; oversees warehouse.
Application Systems Analyst II	Jim Finley, BA, PMP	Provides release management coordination for NC for the WIC Crossroads MIS System.
Administrative Officer I	Torrey Vest	Coordinates purchasing activities for the section.
Administrative Officer I	Sarah Gabriel	Fiscal management, federal reporting, rebate reporting.
Inventory Associate II	John Noonan	Section Warehouse Coordinator responsible for mailing and inventory of administrative and nutrition education materials to stakeholders.
Administrative Officer I	Mary Jo Harris	Contracts, Agreement Addendum, budget revision of local WIC Agencies.
Program Coordinator II	Lydia Jackson	Management support.
Business Service Coordinator I	VACANT	Accounts payable and fixed assets.
WIC NUTRITION SER	VICES UNIT	
Program Manager I	Sherry Ebner, MBA, RD, LDN	State Nutrition Coordinator; leadership and coordination of policy & procedures development related to participant and clinical services; coordination of local agency program reviews; program evaluation; training and development of nutrition education materials and resources.
Administrative Specialist I	Crystal Cain	Management support.
Administrative Specialist II	Cassandra Rogers	Management support.

Position	Name of Individual	Primary Area(s) of WIC Program Responsibility
Program Manager I	Ashley Pugh, MS, RD, LDN, IBCLC	WIC Policy and Quality Assurance Team Leader. Develop program policy, procedures, and implementation guidance related to participant and clinical services of the WIC Program and to support quality assurance of nutrition programs through program monitoring and evaluation.
Program Manager I	Sara Moss, MPH, RD	Nutrition Education and Training Team Leader. Coordinate programmatic and nutrition training for local health agency staff and staff of public and private entities; to develop nutrition education tools that promote breastfeeding, healthful eating and physical activity in women, children and families; to conduct social marketing and health education campaigns; and to support quality assurance of nutrition programs through program monitoring and evaluation.
Public Health Epidemiologist	Najmul Chowdhury, MBBS, MPH	Pregnancy and Pediatric Nutrition Epidemiology Surveillance System (PedNESS) program evaluation.
Program Manager I	Chiara Phillips, MS, RD, LDN, IBCLC	State Breastfeeding Coordinator, Responsible for supervising the Breastfeeding Promotion and Support Team. This includes leading efforts to promote, protect and support breastfeeding within WIC and DCFW and to support quality assurance of nutrition programs through program monitoring and evaluation.
Nutrition Program Consultant (Breastfeeding Promotion and Support Team)	Charlotte Zuber Patton, MPH, RD, LDN, IBCLC	State Peer Counselor Coordinator; policy, procedures, and program development for peer counseling programs and to support quality assurance of nutrition programs through program monitoring and evaluation.
Nutrition Program Consultants (Policy and Quality Assurance Team)	Bernadette Edge, MSM, RD, LDN Bhuvana Parmar, MS, RD, LDN Kimberly Wright, MS, RD, LDN Mallory Smith, MS RD LDN	Develop program policy, procedures, and implementation guidance related to participant and clinical services and to support quality assurance of nutrition programs through program monitoring and evaluation.
Nutrition Program Consultants (Nutrition Education and Training Team)	Katharine Clarke, MS, RD, LDN Laura Tanase, MS, RD, LDN Angela Harpell MS, RD, LDN Meredith Ebersohl, MS, MPH, RD, LDN	Coordinate programmatic and nutrition training for local health agency staff and staff of public and private entities; to develop nutrition education tools that promote breastfeeding, healthful eating and physical activity in women, children and families; to conduct social marketing and health education campaigns; and to support quality assurance of nutrition programs through program monitoring and evaluation.

Position	Name of Individual	Primary Area(s) of
		WIC Program Responsibility
Nutrition Program Consultant	Nan Pardington, MS, RD	Translates program policy into the WIC MIS; develops tools to support data integrity and training of local agency staff on MIS; supports data analysis and reporting of WIC MIS data.
Program Manager I	Kathy Griffin, MS, RD	Supervising the Regional Nutrition Consultants. This includes supervising consultation and technical assistance on program policy to local health agencies and to support quality assurance of nutrition programs through program monitoring and evaluation.
Nutrition Program Consultants (Regional Nutrition Consultants)	Cara Perdue, PhD, RD, LDN Donna Clark, MS, RD Ashton Cooper MS, RD, LDN Leigh Ellen Dudley, MS, RDN, LDN Tonya Nicholson, MS, RD Vivian Hansen, MA, RD	Provides consultation and technical assistance on program policy to local health agencies and to support quality assurance of nutrition programs through program monitoring and evaluation.
INFORMATION SYSTI	EMS UNIT	
Application Systems Analyst I	Sharon McDougal	Information System Manager, provides leadership, supervision & management of WIC Information System.
User Support Analysts— CNSS Customer Service Desk	Dovella Black Janice Freeman Troy Hirt VACANT	WIC Information System support activities.
VENDOR UNIT		
Program Manager I	Wyatt Jordan	Provides leadership, supervision & direction for food delivery system and vendor surveillance.
Program Coordinator IV	Jasmine Martin	Coordinates local agency vendor activities, completes local WIC agency reviews/monitoring analysis, and provides technical assistance to vendor staff locally and vendors statewide. Prepares and analyzes vendor data and coordinates eWIC vendor-related activities.
Program Coordinator IV	Heather Dingess, MPA	Coordinates local agency vendor activities, completes local WIC agency reviews/monitoring analysis and provides technical assistance to vendor staff locally and vendors statewide. Assists with coordination of the WIC Farmers' Market Nutrition Program.
Program Coordinator IV	VACANT	Coordinates local agency vendor activities, including all training events, completes local WIC agency reviews/monitoring analysis and

	I	Primary Area(s) of
Position	Name of Individual	WIC Program Responsibility
		provides technical assistance to vendor staff locally and vendors statewide.
Program Coordinator IV	Lakia Jones, MS	Coordinates local agency vendor activities, completes local WIC agency reviews/monitoring analysis and provides technical assistance to vendor staff locally and vendors statewide. Prepares and analyzes vendor data including Federally required reports. Submits vendor-related Federal reports annually.
Human Service Planner/Evaluator II	VACANT	Coordinates compliance activities related to WIC vendors. Manages the WIC Farmers' Market Nutrition Program (FMNP).
Program Coordinator IV	VACANT	Conducts compliance buy investigations on WIC vendors.
Finance and Business Compliance Analyst II	Sam Cabrera	Conducts inventory audits. Investigates potential fraud cases. Represents the Vendor Unit as needed in litigation.
Administrative Specialist I	VACANT	Provides administrative support for the Vendor Unit and the Information Services Unit.
Administrative Specialist I	Adrienna Singletary	Completes compliance-related activities for the Vendor Unit to include claims tracking/resolution, dissemination of vendor correspondence regarding program compliance in addition to recording, organizing, and summarizing compliance data for authorized vendors.

There are staff also who work directly with the WIC Program but who are housed outside of CNSS.

Position	Name of Individual	Primary Area(s) of WIC Program Responsibility
LEGAL STAFF (Attorne	ey General's Office)	
Special Deputy Attorney General	Emily Urch	Legal Consultant to the WIC Program. Represents the program in administrative appeals and court actions.

Chapter 3 Local Agency Agreements/Contracts

Table of Contents

Attachment

Attachment 1. WIC Model Sub-Contract

Section 1: ANNUAL PROCESS

Annual Process

Annually, each local WIC Program must enter into an agreement/contract with the State of North Carolina to receive WIC Program funds. The agreements/contracts are updated annually and sent to each agency director.

■ Consolidated Agreements and Agreement Addendum

WIC Programs that operate within local public health departments are subject to the terms of the annual Consolidated Agreement. The Consolidated Agreement is between the State of North Carolina (as represented by the State Health Director) and "The Health Department" for the purpose of maintaining and promoting the advancement of health in North Carolina. The Consolidated Agreement pertains to all activities offered by the local health department for which they receive State funding (i.e., state, federal, and/or special funding or funds channeled from the State).

In addition to the consolidated agreement, local agencies operating within health departments must complete a budget and an agreement addendum for each program for which they receive funding from the State. The agreement addendum is a set of performance objectives specific to a program's services. The WIC agreement addendum also provides the mechanism for developing the Local Agency Nutrition Education Plan, which is a federal requirement. The current WIC Agreement Addendum can be found at https://www.ncdhhs.gov/ncwic under Local Agency Resources.

■ Contracts

WIC Programs that operate in an agency other than a local public health department are required to enter into a contract with the North Carolina Department of Health and Human Services, Division of Child and Family Well-Being. The templates for and the terms/conditions of the contracts are the responsibility of the Division of Child and Family Well-Being Contracts Unit.

On an annual basis, the Community Nutrition Services Section negotiates a contract and budget with each contracting agency for the provision of WIC Program services. Among other things, this contract provides the mechanism for developing the Local Agency Nutrition Education Plan, which is a federal requirement. Each contracting agency receives a duplicate original of the contract to be maintained in the agency files.

Sub-Contracts

Periodically, a local WIC agency will sub-contract for an individual or agency to provide WIC Program services. Attachment 1 offers a "model sub-contract" that should be used when subcontracting any WIC Program services. Sub-contracts must be reviewed annually, but they may be approved for up to three years if there are no changes in the terms or conditions.

Prior to being signed, all sub-contracts (new or renewal) must be approved in writing by the local agency's Regional Nutrition Program Consultant.

WIC Model Sub-Contract

CONTRACT

NAME OF AGENCY

(WIC PROGRAM)

THIS CONTRACT made and entered into this _____ day of _____, 20__ by and between the (NAME OF AGENCY/INDIVIDUAL CONTRACTING WITH) hereinafter referred to as the "Contractor," and (NAME OF AGENCY - WIC PROGRAM) hereinafter referred to as the "Department."

WITNESSETH:

THAT WHEREAS, the Department and the Contractor deem it to be of mutual interest to contract for (description of services to be performed); and

WHEREAS, both parties desire to reduce the terms of this agreement to writing;

NOW THEREFORE, for and in consideration of the mutual promises to each other as hereinafter set forth, the parties hereto do mutually agree as follows:

A. The Contractor hereby agrees to perform in a manner satisfactory to the Department the following activities:

(DESCRIBE THE ACTIVITIES)

B. The Department agrees to provide the following:

(DESCRIBE REFERRAL MECHANISMS, SUPPORT, ETC.,

GUIDELINES TO BE PROVIDED.)

C.	The	Contractor will be compensated by the Department in the following manner:
	1)	For services rendered, the Department will compensate the Contractor at a rate
		of per for a maximum of during the period of the
		Contract.
	2)	(THIS PARAGRAPH SHOULD INDICATE THE AGREED-UPON
		BILLING AND PAYMENT PROCEDURES, PLUS THE FOLLOWING):
		Total compensation paid to the contractor under the terms of this contract shall
		not exceed \$
	3)	Final expenditure reports are to be received by the Department
		within days after the end of the contract period.
D.	. This contract is for the performance of services rendered during the period beginning	
		and ending
E.	Either	party may terminate this agreement by giving 30 days written notice to the
	other p	party. If the contract is terminated by the Department, the Contractor will be
	paid o	nly for services actually rendered.
F.	It is ur	nderstood and agreed between the Contractor and the Department that the
	payme	ent specified in this agreement, its continuation or any renewal or extension
	thereo	f, is dependent upon and subject to the allocation or appropriation of funds to
	the De	epartment for the purpose set forth in this agreement.
G.	The C	ontractor agrees that claims for WIC support costs will not be used to claim
	reimb	ursement for services already funded by other sources.

- H. The contractor agrees that the state, USDA, the Comptroller General of the United States, or any of their duly authorized representatives, shall have access to any books, documents, papers, and records of the contractor which are directly pertinent to that specific contract, for the purpose of making audit, examination, excerpts, and transcriptions. The contractors shall maintain all required records for the period specified in the North Carolina Department of Health and Human Resources Records Retention and Disposition Schedule for Local Health Departments, found at https://www.ncdhhs.gov/about/administrative-offices/office-controller/records-retention.
- I. All parties to the contract agree to abide by all laws and regulations governing the confidentiality of patient information, and further agree to vigorously safeguard privileged information.
- J. All activities under this contract will be conducted in accordance with Title VI of the Civil Rights Act of 1964 (42 U.S.C.2000d et seq.), Title IX of the Education Amendments of 1972 (20 U.S.C. 1681 et seq.), Section 504 of the Rehabilitation Act of 1973 (29 U.S.C.794), Age Discrimination Act of 1975 (42 U.S.C. 6101 et seq.); Title II and Title III of the Americans with Disabilities Act (ADA) of 1990 as amended by the ADA Amendment Act of 2008 (42 U.S.C. 12131-12189) as implemented by Department of Justice regulations at (28 CFR Parts 35 and 36); Executive Order 13166, "Improving Access to Services for Persons with Limited English Proficiency." (August 11, 2000), all provisions required by the implementing regulations of the U.S. Department of Agriculture (7 CFR Part 15 et seq); and FNS directives and guidelines to the effect that no person shall, on the ground of race,

color, national origin, age, sex (including gender identity and sexual orientation), or disability, be excluded from participation in, be denied the benefits of, or otherwise be subjected to discrimination under any program or activity for which Federal financial assistance is received for the administration of the WIC Program; and hereby gives assurances that it will immediately take measures necessary to effectuate this agreement. By providing this assurance, the contractor agrees to compile data, maintain records and submit records and reports as requested by the Community Nutrition Services Section to permit effective enforcement of the nondiscrimination laws, and to permit the Community Nutrition Services Section personnel during normal working hours to review and copy such records, books and accounts, access such facilities, and interview such personnel as needed to ascertain compliance with the non-discrimination laws. If there are any violations of this assurance, the Community Nutrition Services Section shall have the right to seek judicial enforcement of this assurance. This assurance is given in consideration of and for the purpose of obtaining any and all Federal financial assistance, grants, and loans of Federal funds, reimbursable expenditures, grant, or donation of Federal property and interest in property, the detail of Federal personnel, the sale and lease of, and the permission to use Federal property or interest in such property or the furnishing of services without consideration, or at a consideration that is reduced for the purpose of assisting the recipient, or any improvements made with Federal financial assistance extended to the Program applicant by USDA. This includes any Federal agreement, arrangement, or other contract that has as one of its purposes the provision of cash assistance for the purchase of food, and cash assistance for the purchase or rental of

food service equipment or any other financial assistance extended in reliance on the representations and agreement made in this assurance.

- K. The contract may be renewed annually upon the mutual agreement of both parties.

 Any renewal shall be negotiated 30 days prior to the beginning of the contract period.
- L. This contract may be amended upon the mutual agreement of the parties to the contract. All amendments shall be in writing and signed by both parties to the contract.

SIGNATURES:	
Contractor	Date
Agency, Center, Department	 Date

Chapter 4 Civil Rights

Table of Contents

The purpose of this chapter is to describe civil rights policy and how the policy must be implemented by local WIC programs, including local agency responsibilities for data collection, staff training, and handling complaints of alleged discrimination.

Section 1.	 Nondiscrimination Policy
Section 2.	Public Notification
Section 3.	Complaints of Discrimination
Section 4.	Ethnicity and Race Data Collection
Section 5.	Staff Training

Attachments:

Attachment 1. USDA Program Discrimination Complaint Form

Nondiscrimination Policy

The North Carolina state agency and local WIC agencies must comply with the provision of

- Title VI of the Civil Rights Act of 1964 (42 U.S.C. 2000d et seq.),
- Title IX of the Education Amendments of 1972 (20 U.S.C. 1681 et seq.),
- Section 504 of the Rehabilitation Act of 1973 (29 U.S.C. 794),
- Age Discrimination Act of 1975 (42 U.S.C. 6101 et seq.);
- Title II and Title III of the Americans with Disabilities Act (ADA) of 1990 as amended by the ADA Amendment Act of 2008 (42 U.S.C. 12131-12189) as implemented by Department of Justice regulations at (28 CFR Parts 35 and 36);
- Executive Order 13166, "Improving Access to Services for Persons with Limited English Proficiency." (August 11, 2000),
- all provisions required by the implementing regulations of the U.S. Department of Agriculture (7 CFR Part 15 et seq); and FNS directives and guidelines to the effect that no person shall, on the basis of race, color, national origin, sex (including gender identity and sexual orientation), disability, age, or reprisal or retaliation for prior civil rights activity.

■ Sex And Age Discrimination

Section 17 of the Child Nutrition Act of 1966 defines the purpose of the WIC Program as providing supplemental foods and nutrition education, including breastfeeding promotion and support at no cost to eligible persons. Any reference to sex and age in the nondiscrimination policy as it relates to applicants and participants or categorically eligible individuals in the WIC Program is subject to these qualifications.

■ Meaningful Access For Individuals With Limited English Proficiency (LEP)

Reasonable steps are required to assure that people with Limited English Proficiency (LEP) have meaningful access to the programs, services and information agencies provide. Local agencies are required to ensure meaningful access to programmatic websites, online services, and customer service lines. Failure to provide services to applicants and participants with Limited English Proficiency (LEP), or to deny them access to WIC, may be discriminating on the basis of national origin in violation of Title VI and its implementing regulations. Refer to the NC DHHS 'Policy on Meaningful Access for Individuals with Limited English Proficiency and Equally Effective Communication for Individuals with Disabilities'.

Examples of practices that may violate Title VI:

- failing to inform LEP persons of the right to receive free interpreter services;
- requiring LEP persons to provide their own interpreter such as family, friends, or children (LEP individuals should be permitted to use family and friends if appropriate only after offering free language assistance.);
- subjecting LEP persons to unreasonable delays in the delivery of services;
- limiting participation in a program or activity on the basis of English language proficiency; and/or
- providing services to LEP persons that are more limited in scope or lower in quality than those provided to other persons.

Where a significant number or proportion of the population eligible to be served needs service or information in a language other than English to be informed of or to participate in the Program, the local agency shall take reasonable steps to provide translated information in appropriate language to these persons. Oral interpretation services, direct in-language communication or sight translations must be used to communicate with LEP individuals, despite the population size.

Local Agency staff, at the point of first contact with an individual, must determine whether that person is LEP, must determine their primary language read and spoken, and must procure the appropriate language assistance services. Adherence to this process is documented on the Family Demographic screen by selecting the primary language read and spoken and selecting the interpreter box as appropriate. It is necessary to document the reasonable steps taken to assure LEP applicants/participants receive meaningful access.

- Poral Language Assistance. Local WIC agencies have options for providing oral language assistance. Which option to use will depend on a variety of factors including the frequency of need and size of the population(s) being served. Oral language assistance must be provided through the use of a qualified interpreter, a highly trained individual who mediates spoken communication between people speaking different languages without adding, omitting, or distorting meaning or editorializing. A qualified interpreter is competent to provide interpretation services at a level of fluency, comprehension, impartiality, and confidentiality appropriate to the specific nature, type, and purpose of the information at issue. Options for oral language assistance may include:
 - hiring qualified bilingual staff who provide direct in-language communication or interpret for patient and participant contact positions;
 - hiring qualified interpreters;
 - contracting for qualified interpreter services;
 - utilizing qualified community volunteers; and
 - contracting with a telephone interpreter service.
- LEP Access to Customer Service Telephone Lines. Individuals with LEP must have meaningful access to information provided by staff answering customer service telephone lines available to the public. The local agency must include an English, Spanish, and other frequently encountered language option early within voice mail prompts or menu on customer service lines. It could also provide information about available language assistance services and how to get them. Staff answering the local agency's telephone should have access to a telephonic language line service to communicate with the LEP individual without delay.
- Written Language Assistance. The necessity to translate written documents may vary depending on several factors including the size of the population(s) being served and the size of the agency or provider. Written language assistance must be provided through the use of a qualified translator. A qualified translator is a highly trained individual who is able to render text from a source language into a target language while preserving meaning and adhering to generally accepted translator ethics and principles, including confidentiality. Even if written translations are not dictated by need, local agencies and

providers must provide oral interpretation (sight translation) of written documents as necessary, to ensure meaningful access for a LEP person.

LEP Access to Websites and Digital Services. Local agencies must ensure that LEP individuals have meaningful access to its program websites and digital services such as online applications and Electronic Benefit Transfer account management systems, and web-based forms, and brochures. All vital information published online must be accurately translated into commonly encountered languages spoken by LEP individuals. This includes hyperlinks to vital information, dropdown boxes, webpages, PDF documents, and/or online forms. Multilingual tagline notices offering free language assistance must also appear on program websites and online platforms. It is recommended that local agencies link to the 'Notice of Free Interpretation and Available Assistance Services' resource on the NC WIC website.

Equal Opportunity And Equally Effective Communication For Persons With Disabilities

Local public health agencies are required to comply with Section 504 of the Rehabilitation Act of 1973 and the Title II and Title III of the Americans with Disabilities Act of 1990 (ADA, as amended by the ADA Amendments Act of 2008. (7 CFR 15b, 28 CFR 35, and 28 CFR 36.) This act guarantees equal opportunity and equally effective communication for individuals with disabilities to public services, public accommodations, and telecommunications. For reference, please review the NC DHHS 'Policy on Meaningful Access for Individuals with Limited English Proficiency and Equally Effective Communication for Individuals with Disabilities'. Additionally, it is recommended that local agencies link to the 'Notice of Free Interpretation and Available Assistance Services' resource on the NC WIC website.

Reasonable Modifications

Reasonable modification is a key concept in Title II and III regulations. Local agencies must modify policies, practices and procedures when necessary to assure a person with a disability an equal opportunity unless to do so would fundamentally alter the nature of the service, program, or activity.

Some examples of reasonable modifications include:

- Service animals
 - Service animals are dogs that are individually trained to do work or to perform tasks for individuals with disabilities. Service animals are working animals, not pets.
 - Staff cannot ask about the person's disability, require medical documentation, require a special identification card or training documentation for the dog, or ask that the dog demonstrate its ability to perform the work or task.
- Miniature horse if it has been individually trained to do work or perform tasks for the benefit of the individual with a disability.
- Wheel chairs, mobility aids, and other power-driven mobility devices.

Auxiliary Aids and Services

Local agencies are required to provide auxiliary aids and services to make sure individuals with speech, hearing, and vision disabilities can understand what is said or written and can communicate effectively. The local agency must not require individuals with disabilities to furnish their own auxiliary aid or services. This includes ensuring equally effective communication for applicants, participants, members of the public, and companions with disabilities. A companion means a family member, friend, or associate of an individual seeking access to a service, program, or activity of a public entity, who, along with such individual, is an appropriate person with whom the public entity should communicate.

- Local agencies must consult with the person with a disability to give primary consideration to the type of auxiliary aid or service requested unless they can demonstrate that another equally effective means of communication is available or that the aid or service requested would fundamentally alter the nature of the program, service, or activity or would result in undue financial and administrative burdens.
- If the choice expressed by the person with a disability would result in an undue burden or a fundamental alteration, the local agency must provide another aid or service that provides effective communication, if possible.

Additionally, the local agency must:

- Use qualified interpreters when communicating with individuals with disabilities that require interpreters to communicate. A qualified interpreter (for disability) is an interpreter who, via a video remote interpreting (VRI) service or an on-site appearance, is able to interpret effectively, accurately, and impartially, both receptively and expressively, using any necessary specialized vocabulary. Qualified interpreters include, for example, sign language interpreters, oral transliterators, and cued-language transliterators.
- Only use an adult companion (never a child) as an interpreter in situations <u>not</u> involving an imminent threat when an individual requests this, the accompanying person agrees to interpret, and reliance on the accompanying adult is appropriate under the circumstances.
 - Not rely on an accompanying adult to interpret in situations not involving an imminent threat when there is reason to doubt the person's impartiality or effectiveness.
 - Limit the use of adult or minor child (companions) as interpreters to emergency situations involving an imminent threat to the safety of welfare of an individual or the public when a qualified interpreter is not available.
- Require reasonable advance notice from people requesting aids or services, based on the length of time needed to acquire the aid or service, but may not impose excessive advance notice requirements (add limit to advance notice).

Some examples of common auxiliary aids and services include:

- qualified sign language interpreter
- qualified notetaker
- written materials
- real time captioning

- qualified speech-to-speech transliterator
- more time
- written communication
- telecommunications relay service
- qualified readers large print, braille, or computer screen reading program
- audio recordings

Documentation of reasonable modifications or auxiliary aids and services must be noted in Crossroads in both on the Participant Demographic screen by selecting the appropriate drop-down option from the list under Special Needs and in the participant Care Plan. Refer to Chapter 4, Section 2 for guidance regarding notification requirements.

Fundamental Alteration

The local agency is not required to provide the requested auxiliary aid or service if there is documentation that making the modification would fundamentally alter the nature of the service, program, or activity. If the aid or service requested would cause undue financial burden on the program or activity to the level that it would make continued operation of the program unfeasible, the aid or service need not be provided. However, denying the requested auxiliary aid or service under the fundamental alteration exception should not result in the denial of access to the program or other benefits or services.

The decision that a particular aid or service would result in an undue burden or fundamental alteration must be made by a high level official no lower than a the head of the Department or its responsible entity or their designee and must be accompanied by a written statement of the reasons for reaching that conclusion. If the choice expressed by the person with a disability would result in an undue burden or a fundamental alteration, the Department and responsible entities still have an obligation to provide an alternative aid or service that provides effective commutation if one is available.

■ Sub-Contracts And Agreements

When a local WIC agency enters into a sub-contract or agreement with an individual or agency to provide WIC Program services, the local agency must ensure the inclusion of assurance of nondiscrimination as follows:

All activities under this contract will be conducted in accordance with Title VI of the Civil Rights Act of 1964 (42 U.S.C.2000d et seq.), Title IX of the Education Amendments of 1972 (20 U.S.C. 1681 et seq.), Section 504 of the Rehabilitation Act of 1973 (29 U.S.C.794), Age Discrimination Act of 1975 (42 U.S.C. 6101 et seq.); Title II and Title III of the Americans with Disabilities Act (ADA) of 1990 as amended by the ADA Amendment Act of 2008 (42 U.S.C. 12131-12189) as implemented by Department of Justice regulations at (28 CFR Parts 35 and 36); Executive Order 13166, "Improving Access to Services for Persons with Limited English Proficiency." (August 11, 2000), all provisions required by the implementing regulations of the U.S. Department of Agriculture (7 CFR Part 15 et seq); and FNS directives and guidelines to the effect that no person shall, on the ground of race, color, national origin, age, sex (including gender identity and sexual orientation), or disability, be excluded from participation in, be denied

the benefits of, or otherwise be subjected to discrimination under any program or activity for which Federal financial assistance is received for the administration of the WIC Program; and hereby gives assurances that it will immediately take measures necessary to effectuate this agreement. By providing this assurance, the contractor agrees to compile data, maintain records and submit records and reports as requested by the Community Nutrition Services Section to permit effective enforcement of the nondiscrimination laws, and to permit the Community Nutrition Services Section personnel during normal working hours to review and copy such records, books and accounts, access such facilities, and interview such personnel as needed to ascertain compliance with the nondiscrimination laws. If there are any violations of this assurance, the Community Nutrition Services Section shall have the right to seek judicial enforcement of this assurance. This assurance is given in consideration of and for the purpose of obtaining any and all Federal financial assistance, grants, and loans of Federal funds, reimbursable expenditures, grant, or donation of Federal property and interest in property, the detail of Federal personnel, the sale and lease of, and the permission to use Federal property or interest in such property or the furnishing of services without consideration, or at a consideration that is reduced for the purpose of assisting the recipient, or any improvements made with Federal financial assistance extended to the Program applicant by USDA. This includes any Federal agreement, arrangement, or other contract that has as one of its purposes the provision of cash assistance for the purchase of food, and cash assistance for the purchase or rental of food service equipment or any other financial assistance extended in reliance on the representations and agreement made in this assurance. The contract may be renewed annually upon the mutual agreement of both parties. Any renewal shall be negotiated 30 days prior to the beginning of the contract period.

Prior to being signed, all sub-contracts (new or renewal) must be approved in writing by the local agency's Regional Nutrition Program Consultant.

Public Notification

Local agencies must inform potentially eligible persons, program applicants, and participants of program availability, program rights and responsibilities, the nondiscrimination policy, and the process for filing a complaint in a language and alternate format that they can understand. The complaint process is addressed in Section 3.

■ Program Availability

Local Agencies are required to complete an annual media release regarding the availability of the WIC Program. Refer to Chapter 10 for more information about the requirements of the annual media release.

■ Program Rights And Responsibilities

Refer to Chapter 6 for requirements for informing applicants and participants about their program rights and responsibilities.

■ Required Notification For Available Assistance Services

It is required for the local agency to notify individuals with LEP about the availability of free interpreters and translated materials and individuals with disabilities about the availability of auxiliary aids and services and reasonable modifications. The "LEP/ADA" poster (6/2023) must be on display where it may be read by those who receive WIC services in in a language that the WIC applicant can understand. Refer to Chapter 6D: Participant Notifications.

■ Nondiscrimination Policy

- Display USDA's "And Justice For All" Poster. The USDA "And Justice for All" poster must be on display where it may be read by those who receive WIC services. It may also be displayed in group or individual nutrition education areas. Posters can be ordered from the Community Nutrition Services Section using the CNSS requisition form.
- be in all notifications and administrative forms that deal with program eligibility and certification. It must also be included in all locally printed publications, outreach materials, pamphlets, press releases, handouts, leaflets and brochures, television and radio announcements, and internet sites that describe the WIC Program.

In accordance with federal civil rights law and U.S. Department of Agriculture (USDA) civil rights regulations and policies, this institution is prohibited from discriminating on the basis of race, color, national origin, sex (including gender identity and sexual orientation), disability, age, or reprisal or retaliation for prior civil rights activity.

Program information may be made available in languages other than English. Persons with disabilities who require alternative means of communication to obtain program information (e.g., Braille, large print, audiotape, American Sign Language), should contact the responsible state or local agency that administers the program or USDA's

TARGET Center at (202) 720-2600 (voice and TTY) or contact USDA through the Federal Relay Service at (800) 877-8339.

To file a program discrimination complaint, a Complainant should complete a Form AD-3027, USDA Program Discrimination Complaint Form which can be obtained online at: https://www.usda.gov/sites/default/files/documents/ad-3027.pdf, from any USDA office, by calling (866) 632-9992, or by writing a letter addressed to USDA. The letter must contain the complainant's name, address, telephone number, and a written description of the alleged discriminatory action in sufficient detail to inform the Assistant Secretary for Civil Rights (ASCR) about the nature and date of an alleged civil rights violation. The completed AD-3027 form or letter must be submitted to USDA by:

1. mail:

U.S. Department of Agriculture Office of the Assistant Secretary for Civil Rights 1400 Independence Avenue, SW Washington, D.C. 20250-9410; or

2. **fax:**

(833) 256-1665 or (202) 690-7442; or

3. email:

program.intake@usda.gov

This institution is an equal opportunity provider.

- When space prohibits use of the full statement, the following statement must be included in print size no smaller than the text: "This institution is an equal opportunity provider."
- A nondiscrimination statement is not required to be imprinted on items such as cups, buttons, magnets, and pens that identify the program, when the size or configuration makes it impractical. In addition, recognizing that radio and television public service announcements are generally short in duration, the full nondiscrimination statement must be provided but does not have to be read in its entirety. Rather the short "This institution is an equal opportunity provider" may be used to meet the nondiscrimination requirement.
- Nutrition education and breastfeeding promotion and support materials that strictly provide a nutrition message with no mention of the WIC Program are not required to contain the nondiscrimination statement.
- At a minimum, the full nondiscrimination statement or a link to the statement in English and most frequently encountered languages (Spanish) must be included on the home webpage displaying WIC program information. The current nondiscrimination statement is not required to be included on every page of a program's website.
- The nondiscrimination statement must be available in a language that WIC applicants can understand. Ensure that the nondiscrimination statement on the WIC program website does not translate with any automated translation software.

Recommendation: From the local agency website, link to the State WIC agency webpage where the translated nondiscrimination statements are available.

Complaints of Discrimination

Any person alleging discrimination under any of the protected classes identified in the USDA nondiscrimination statement (not all protected bases apply to all programs) has a right to file a complaint of discrimination within 180 days of the alleged discriminatory action. Only the Secretary of Agriculture or their representative can waive this time frame for good cause. Complainants must be provided with guidance about how to file a complaint with the USDA and/or assistance with completing and filing the complaint form.

Reference the NC DHHS Civil Rights Complaint Procedures. Local and state staff may not discourage or deny groups or individuals their right to file a complaint of discrimination. Only the USDA or its Food and Nutrition Service, Civil Rights Division, may determine whether a complaint applies to the WIC Program or may reject a complaint based on lack of merit. Staff must offer free language assistance services (i.e. qualified interpreter and/or a translated complaint form) for complainants who are limited English proficient and auxiliary aids and services and reasonable modifications for individuals with disabilities who need assistance filing a complaint.

■ Civil Rights Program Complaints Of Discrimination

In accordance with federal civil rights law and U.S. Department of Agriculture (USDA) civil rights regulations and policies, this institution is prohibited from discriminating on the basis of race, color, national origin, sex (including gender identity and sexual orientation), disability, age, or reprisal or retaliation for prior civil rights activity.

Program information may be made available in languages other than English. Persons with disabilities who require alternative means of communication to obtain program information (e.g., Braille, large print, audiotape, American Sign Language), should contact the responsible state or local agency that administers the program or USDA's TARGET Center at (202) 720-2600 (voice and TTY) or contact USDA through the Federal Relay Service at (800) 877-8339.

To file a program discrimination complaint, a Complainant should complete a Form AD-3027, USDA Program Discrimination Complaint Form which can be obtained online at: https://www.usda.gov/sites/default/files/documents/ad-3027.pdf, from any USDA office, by calling (866) 632-9992, or by writing a letter addressed to USDA. The letter must contain the complainant's name, address, telephone number, and a written description of the alleged discriminatory action in sufficient detail to inform the Assistant Secretary for Civil Rights (ASCR) about the nature and date of an alleged civil rights violation. The completed AD-3027 form or letter must be submitted to USDA by:

1. mail:

U.S. Department of Agriculture Office of the Assistant Secretary for Civil Rights 1400 Independence Avenue, SW Washington, D.C. 20250-9410; or

2. fax:

(833) 256-1665 or (202) 690-7442; or

3. email:

program.intake@usda.gov

This institution is an equal opportunity provider.

■ Content Of Complaints

Every effort should be made to have the complainant provide the following information about the alleged discriminatory action:

- Complainant name, mailing address, email address, and telephone numbers.
- The name of the organization or office where the alleged discrimination occurred.
- Best way to reach the complainant; mail, phone, e-mail, or other.
- Indicate Yes or No to, "Do you have a representative (lawyer or other advocate) for this complaint?", and if so, provide name, address, phone number and email address.
- The names of person(s) involved in the alleged discrimination (if known).
- The names, titles, and business addresses of persons who may have knowledge of the alleged discriminatory action.
- Name of the program to which complainant applied.
- The USDA Agency that conducts the program which for our purposes would be Food and Nutrition Service.
- What happened?
- When the discrimination occurred. If it occurred more than once, list all dates.
- The basis or bases upon which the claim of discrimination is being made, meaning race, color, national origin, disability, age, and sex (including gender identify and sexual orientation). Additionally, reprisal is prohibited based on prior civil rights activity.
- How the complainant would like to see the complaint resolved.
- Information on whether a complaint about the incident(s) has been filed with any other federal, state, or local agency or with a court and if so, what agency or court and when it was filed.
- The signature of the complainant and the date. The complainant has the ability to electronically sign the form.
- The complaint does not need to be written or signed if it is submitted in an alternate format to accommodate the complaint filing needs of a person who has a Limited English Proficiency (LEP), a disability, or other special need. Anonymous complaints are handled as any other complaint to the extent feasible based on available information. Incomplete information or an unsigned form will delay the processing of your complaint.

■ Guidelines For Processing Civil Rights Complaints

Complaints filed against any USDA program or activity administered by Divisions, Offices of the NCDHHS, and their subrecipients must be handled in accordance with *FNS Instruction 113-1 Instruction Civil Rights Compliance and Enforcement – Nutrition Programs and Activities, November 8, 2005* at: https://fns-prod.azureedge.net/sites/default/files/113-1.pdf_ and the *FNS State Agency Complaints Processing Memorandum of Understanding* (September 19, 2016) (available upon request).

- All complaints alleging discrimination must be reported by the local agency WIC Director or designee to their RNC within 24 hours of receipt.
- The complaint must be submitted in writing by the local agency WIC Director or designee to the State WIC Director within 48 hours of receipt.
- The State agency is required to forward complaints alleging discrimination to Food and Nutrition Service Regional Office of Civil Rights within 5 calendar days of receipt.

■ Civil Rights Compliance Reviews

Civil Rights compliance will be conducted during a regular program monitoring review visit by State WIC staff.

- It is an automatic finding if the agency has unreported discrimination complaint(s).
- The Corrective Action Plan for the finding requires the local agency to state:
 - how the non-compliance occurred for each case listed,
 - how the non-compliance will be resolved, and
 - steps that will be taken to assure future compliance with Civil Rights discrimination monitoring requirement(s).

■ Protection of Complainant

An applicant's /participant's rights or privileges under the WIC Program may not be interfered with because they have made a complaint alleging discrimination. Staff must keep the identity of a complainant confidential except for the purposes of investigation, hearing, or judicial proceedings. All records of complaints received must be kept separate from employment and program complaints and only be accessible by authorized staff. This form must be maintained in accordance with the Records Retention and Disposition Schedule for Local Health Departments. Refer to Chapter 13 for additional information.

■ Complaint Resolution

Working with the state and local WIC agencies, the USDA Food and Nutrition Service, Civil Rights Division, will process, manage, and facilitate resolution of civil rights complaints in accordance with federal regulations and directives.

Ethnicity And Race Data Collection

It is a federal requirement that federal programs collect data on ethnicity and race in a uniform and comparable manner. The collection and reporting of this data will help to assure that this program is administered in a nondiscriminatory manner.

■ Obtaining The Information

Local agencies must ensure that data on ethnicity and race is collected and documented for all individuals at the time of initial application for WIC Program services. However, the local agency staff must first explain and ensure the applicant understands that provision of this data is: voluntary, solely for the purpose of determining the State's compliance with Federal civil rights laws, and that responding will not affect consideration of the program application and may be protected by the Privacy Act. By providing this information, the applicant will assist in assuring that this program is administered in a nondiscriminatory manner.

- **Declared.** Self-identification by the applicant is the preferred method of obtaining ethnicity and race information. Only one ethnicity can be selected, but multiple racial categories may be selected.
- **Observed.** If an applicant declines to self-identify his/her ethnic and/or racial group, the applicant should be informed that another method including visual observation of his/her ethnicity and/or race will be made and recorded in the data system. Visual observation by a program staff member must then be used to determine the applicant's ethnic and/or racial category. If visual observation is used, the identification of the ethnicity and one race is acceptable.

NOTE: There are a variety of ways to request ethnicity and race information. The following example offers one approach:

"We need to know your ethnicity and race. Your response will not affect how we consider your application. If you prefer not to provide this information, we will need to choose an ethnicity and race category for you. Are you (is your child) of Hispanic or Latino ethnicity? What race or races are you (is your child)?"

■ Documenting The Information

Race/Ethnicity on each applicant must be documented on the Participant Demographics screen in the Crossroads system.

Staff Training

It is a federal requirement that staff who interact with program applicants/participants and the supervisors of this staff participate in civil rights training on an annual basis and that this training include the required components outlined by the United States Department of Agriculture (USDA), Food and Nutrition Service (FNS).

Local agencies are responsible for assuring that local agency WIC Program personnel who interact with program applicants or participants, and persons who supervise these staff participate in civil rights training annually. Staff may participate in training provided annually by the Community Nutrition Services Section or through another training which includes the required content (see below). Local agencies must include civil rights training as part of new employee orientation.

■ Required Content of Civil Rights Training

The content of the civil rights training should include at a minimum, the topics listed below.

- Collection and use of data (refer to Section 4)
- Effective Public notification systems (refer to Section 2)
- Complaint procedures
- Compliance review techniques (refer to Chapter 15)
- Resolution of noncompliance
- Requirements for reasonable modifications and auxiliary aids and services for individuals with disabilities
- Requirements for language assistance for persons with limited English proficiency
- Conflict resolution and customer service

■ Documentation Of Participation In Training

Documentation of staff participation in annual civil rights training should be maintained on file for three years. The documentation should at a minimum include the date and names of persons trained and an outline or agenda of the topics covered in the training.

Chapter 4: CIVIL RIGHTS **AD-3027**

Attachment 1 OMB Control Number: 0508-0002 Expiration Date: 05/31/2024

U.S. Department of Agriculture USDA Program Discrimination Complaint Form

Complainant Information								
First name		Middle Ir		Last Name				
Mailing Address		1						
Primary Phone Number	Alternate Phone Number			Email				
Best way to reach you: ☐Mail ☐Phone				□Email □Other				
		Represe	ntativ	ve Information				
Do you have a representative?	□Yes	□No	Do y	ou have written aut	thorization from represent	ative?		
If so, please attach. □Yes □No					□No			
First name			Last	Name				
Mailing address								
Phone	Email							
Complaint Information (attach additional pages and supporting documentation as needed)								
1. Provide the name of the program					ion de necacaj			
	, ,,	•	• •	,				
2. Select the USDA agency that co	nducts the prog	ram or pro	vides	Federal financial as	ssistance for the program.			
2. Select the USDA agency that conducts the program or provides Federal financial assistance for the program. □FNS □FS □FSA □RD □NRCS □Other □□□□□□□□□□□□□□□□□□□□□□□□□□□□□□□□□□□□								
3. Date of recent alleged discrimination 4. Location and/or address of the office where discrimination occurred								
(mm/dd/yyyy)								
5. Who do you believe discriminated against you? Include the name(s) of person(s) involved in the alleged discrimination (if known).								
6. What happened to you? (please include dates of each allegation)								
7.It is a violation of the law to discriminate against you based on the following: race, color, national origin, religion, sex (including gender identity and expression), sexual orientation, disability, age, marital status, family/parental status, income derived from a public								
assistance program, and political beliefs. (Not all bases apply to all programs). Reprisal is prohibited based on prior civil rights activity.								
I believe I was discriminated against based on:								
Remedies								
8. How would you like to see this complaint resolved?								
,	•							
9. Have you filed a complaint abou	t the incident(s)	with anoth	er fed	leral state or local	agency or with a court?			
, , , , , , , , , , , , , , , , , , , ,								
10. If yes, with what agency or court did you file? 11. If yes, when did you file? (mm/dd/yyyy)					ou file? (mm/dd/yyyy)			
					, , , , , , , , , , , , , , , , , , , ,	(),,,,,,		
Complainant Signature	Date			Renresen	tative Signature	 Date		
OSHIPIGINGIN OIGHAGUIC	Date			Acpicaen	tative digitatale	Date		

NC WIC Program Manual October 2023

Attachment 1
OMB Control Number: 0508-0002
Expiration Date: 05/31/2024

INSTRUCTIONS

PURPOSE:This form may be used if you believe you have experienced discrimination in any USDA program or activity, and you wish to file a complaint of discrimination. The form can be used to file a complaint of discrimination based on race, color, national origin, religion, sex (including gender identity and expression), sexual orientation, disability, age, marital status, family/parental status, income derived from public assistance program and political beliefs. If you need assistance filling out the form, you may call any of the telephone numbers listed at the bottom of the complaint form. You are not required to use the complaint form. You may write a letter instead. If you write a letter it must contain all of the information requested in the form and be signed by you or your authorized representative.

We must have a signed copy of your complaint. Incomplete information or an unsigned form will delay the process of your complaint

FILING DEADLINE:A program discrimination complaint must be filed within 180 days from the date you knew or should have known of the alleged discrimination unless the time for filing is extended by USDA. Complaints sent by mail are considered filed on the date the complaint was signed, unless the date on the complaint letter differs by seven days or more from the postmark date, in which case the postmark date will be used as the filing date. Complaint documentation or Complaint Forms sent by fax or mail will be considered filed on the day the complaint is faxed or mailed. Complaints filed after the 180-day deadline must include a 'good cause' explanation for the delay. For example, if:

- 1. You could not reasonably have been expected to know of the discriminatory act within the 180-day period;
- 2. You were seriously ill or incapacitated; or
- 3. The same complaint was filed with another Federal, state, or local agency and that agency failed to act on your complaint.

USDA POLICY: Federal law and policy prohibits discrimination against you based on the following: race, color, national origin, religion, sex (including gender identity and expression), sexual orientation, disability, age, marital status, family/parental status, income derived from a public assistance program, and political beliefs. (Not all bases apply to all programs).

USDA will determine if it has jurisdiction under the law to process the complaint on the bases identified in the complaint and in the programs indicated in the complaint. Reprisal that is based on prior civil rights activity is prohibited.

OFFICE LOCATION WHERE DISCRIMINATION OCCURED:List the location and/or address of the office where discrimination occurred. If not known, this part of the form can be left blank.

WHERE TO FILE YOUR COMPLAINT: You may submit your completed form or letter to USDA by:

Mail: U.S. Department of Agriculture, Office of the Assistant Secretary for Civil Rights, 1400 Independence, Ave, SW, STOP 9410, Washington,

DC 20250-9410;

Fax: 1 (833) 256-1665 or (202) 690-7442; or

e-Mail: program.intake@usda.gov.

You may also visit our website at:https://www.usda.gov/oascr/how-to-file-a-program-discrimination-complaint.

LEGAL INFORMATION

CONSENT: This USDA Program Discrimination Complaint Form is provided in accordance with the Privacy Act of 1974 (5 U.S.C. §552a), and is used to solicit information for processing complaints of discrimination. The United States Department of Agriculture's Office of the Assistant Secretary for Civil Rights (OASCR) requests this information pursuant to 7 CFR Part 15.

If the completed form is accepted as a complaint, the information collected during the investigation will be used to process your program discrimination complaint.

REPRISAL (*RETALIATION*) **PROHIBITED:**No Agency, officer, employee, or agent of the USDA, including persons representing the USDA and its programs, shall intimidate, threaten, harass, coerce, discriminate against, or otherwise retaliate against anyone who has filed a complaint of alleged discrimination or who participates in any manner in an investigation or other proceeding raising claims of discrimination.

PRIVACY ACT STATEMENT(5 U.S.C. § 552a)

AUTHORITIES: Collection of this information is authorized by Title VI of the Civil Rights Act of 1964 (42 U.S.C. § 2000d); and Sections 504 and 508 of the Rehabilitation Act of 1973 (29 U.S.C. §§ 790-790f) and any other anti-discrimination statutes, rules and regulations.

PURPOSE: The information solicited on this form is used for processing complaints of discrimination under the statutes listed in the "Authorities" section of this notice. Any information obtained from this form will be maintained in our system of record.

ROUTINE USES: To respond to requests from individuals and agencies outside the Department (such as the White House, Congress, and the Equal Employment Opportunity Commission) regarding the status of a complaint. More information on the routine uses for the system can be found in the System of Records Notice USDA-2021-0007 records maintained by the OASCR.

DISCLOSURE: Providing this information is voluntary. Failure to complete this form may lead to a delay in processing of the complaint or rejection of the complaint due to an inadequate information to continue processing.

PAPERWORK REDUCTION ACT STATEMENT

The Paperwork Reduction Act of 1995 (44 U.S.C. 3501 et seq.) requires us to inform you that this information is being collected to ensure that your complaint contains all the information required to process it fully. The Office of the Assistant Secretary for Civil Rights will use the information to process your discrimination complaint.

Response to this request is voluntary. The information you provide on this form will only be shared with persons who have an official need to know, and will be protected from public disclosure pursuant to the provisions of the Privacy Act, (5 U.S.C. § 552a(b)). The estimated time required to complete this form is 60 minutes. You may send comments regarding the accuracy of this estimate and any suggestions for reducing the time for completion of the form to the U.S. Department of Agriculture, Office of the Assistant Secretary for Civil Rights, 1400 Independence Avenue, Mail Stop 9410, Washington, DC 20250. An agency may not conduct or sponsor, nor is a person required to respond to, a collection of information unless it displays a currently valid OMB Control Number. The OMB Control Number for this form is 0508-0002.

NC WIC Program Manual October 2023

Chapter 5 Nutrition Education

Table of Contents

This chapter describes WIC's nutrition education component, including required nutrition education topics, frequency of nutrition education contacts, making nutrition education available, guidance for documenting nutrition education, and information on nutrition education resources.

Section 1.	Required Nutrition Education Topics	1
	 Definition and Goal of Nutrition Education 	
	 Nutrition Education for all Women 	
	 Required Substance Abuse Education for all Parents and Caretakers 	
Section 2.	Frequency of Nutrition Education	3
	 Required Minimum Nutrition Education Contacts 	
	 Additional Nutrition Education Contacts 	
Section 3.	Making Nutrition Education Available	5
	 Nutrition Education at Certification/Subsequent Certification 	
	 Follow-up Nutrition Education 	
	 Participant Input 	
Section 4.	Documentation of Nutrition Education	9
	 Nutrition Education Made Available by Agency Staff 	
	 Nutrition Education Provided by Staff Outside the Local Agency 	
	 Non-Participation in Nutrition Education 	
Section 5.	Nutrition Education Resources	11
	 Education Resources Available from the Community Nutrition Services 	
	Section	
	 Education Resources Obtained or Developed by the Local Agency 	

Attachments

Attachment 1. Breastfeeding Anticipatory Guidance Topic Checklist

Required Local Agency Written Policies And Procedures

- Local Agencies that use WIC management support staff to provide mini-lessons must have a written policy. (Section 3, page 6)
- Local Agencies that provide group education must have written class outlines on file. (Section 3, page 7)

Required Nutrition Education Topics

Nutrition education is an integral component and benefit of the WIC Program and must be made available to WIC participants/caretakers at no cost. At the time of certification, the local agency shall emphasize the positive, long-term benefits of nutrition education and encourage individuals to participate in nutrition education activities.

■ Definition And Goal of Nutrition Education

WIC program services offer nutrition education using methods, materials, and tools that are designed to enhance a participant's understanding of the importance of nutrition and physical activity, to affect a desired change in behavior, or to reinforce desired behaviors related to dietary habits or health practices. The goal of nutrition education is to empower participants to make choices that will have a positive impact on their health and nutrition status.

Nutrition Education For All Women

WIC Program federal regulations require that all women participating in the Program receive both verbal and written information on the following five topics at least once by the time they complete their participation in the WIC Program.

- Importance of good nutrition. Local agencies must make available information on the importance of good nutrition to health.
- **Breastfeeding.** Local agencies must make available information on breastfeeding (unless contraindicated for health reasons) as the normal method of infant feeding. Staff must offer breastfeeding promotion and support to all pregnant and breastfeeding women throughout the prenatal and postpartum period. Please refer to Attachment 1 "Breastfeeding Anticipatory Guidance Topics Checklist" to tailor breastfeeding promotion and support based on the needs of the participant. For additional breastfeeding promotion and support information, see Chapter 9.
- Substance abuse education. Local agencies must make available information on the health risks associated with the use of alcohol, tobacco (including exposure to environmental tobacco smoke), and drugs. Local agencies must maintain a current list of local counseling and treatment resources for substance abuse and make this list available to all pregnant, breastfeeding, and postpartum women participating in WIC.
- Childhood immunizations. Local agencies must make available information to women regarding the importance of immunizations for their infants and children.
- Folic acid. Local agencies must make available information regarding the importance of folic acid for women who may become pregnant.

■ Required Substance Abuse Education For All Parents And Caretakers

WIC Program Federal Regulations require that all parents/caretakers of infants and children participating in the WIC Program receive information about the health risks associated with the use of alcohol, tobacco (including exposure to environmental tobacco smoke), and drugs.

This information should be provided to the parent/caretaker at least once during an infant's/child's participation, preferably at the initial certification of the infant/child. The information may be provided verbally or in writing.

Frequency of Nutrition Education

The frequency of nutrition education made available to a participant depends on the WIC participant category and nutritional needs of the participant.

■ Required Minimum Nutrition Education Contacts

Per federal regulation, local WIC agencies must make nutrition education available at a minimum frequency as outlined in the table below to ensure that health care and nutrition services are not diminished. A nutrition education contact may be made available in conjunction with a required nutrition assessment. Refer to Chapter 6C for information on nutrition assessment requirements.

NOTE: A contact of an administrative nature (such as exchanging formula, phone call to a pharmacy to order a special formula, etc.) does not qualify as a nutrition education contact unless it also includes a substantive nutrition education component.

Pregnant Women	Two (2) nutrition education contacts shall be made available per certification period. For pregnant women certified at 37 weeks gestation or later, only one (1) contact is required to be made available.
Breastfeeding Women	Four (4) nutrition education contacts shall be made available per certification period. For a breastfeeding woman, an average of one (1) contact may be made available every three (3) months; however, a contact may not necessarily take place within each quarter. Two (2) contacts shall be made available for breastfeeding women whose infants are certified \geq 6 months of age.
Postpartum Women	Two (2) nutrition education contacts shall be made available per certification period.
Infants certified < 6 months of age	Four (4) nutrition education contacts shall be made available per certification period. For an infant, an average of one (1) contact may be made available every three (3) months; however, a contact may not necessarily take place within each quarter.
Infants certified > 6 months of age	Two (2) nutrition education contacts shall be made available per certification period.
Children	Four (4) nutrition education contacts shall be made available per certification period. For a child, an average of one (1) contact may be made available every three (3) months; however, a contact may not necessarily take place within each quarter.

Additional Nutrition Education Contacts

Making additional nutrition education available beyond the required number of contacts is optional and is based on a participant's interests and nutritional needs as determined by a complete nutrition assessment. Follow-up may be more frequent for a participant assessed to have a high level of nutritional risk. Refer to Section 3 for more information on the level of nutritional risk.

Making Nutrition Education Available

Nutrition education content and method for making nutrition education available must be appropriate to the participant's age, nutritional requirements, interests, household circumstances, cultural preferences, language spoken and any special considerations the participant may have. Examples of specific considerations include migrant status; experiencing homelessness; having vision, hearing or learning impairments; and/or having limited English proficiency.

Nutrition education should be made available to adult participants, to parents/guardians/caretakers of infants and children, and to children directly whenever possible. Proxies may participate in nutrition education when appropriate for the participant's care plan.

■ Nutrition Education At Certification/Subsequent Certification

Nutrition education must be provided directly to a participant/parent/guardian/caretaker on an individual basis by a competent professional authority (CPA) as a part of the certification/subsequent certification. Refer to Chapter 6C for information on who qualifies to be a CPA.

■ Follow-Up Nutrition Education

A participant's nutrition status is evaluated and nutrition risk(s) identified during a nutrition assessment. Per the plan of care following assessment, a participant may need low-risk or high-risk nutrition education follow-up contacts made available. A minimum number of nutrition education contacts must be made available to participants during a certification period as indicated in Section 2.

Low-Risk Follow-Up Nutrition Education

Low-risk nutrition education generally focuses on anticipatory guidance such as complementary infant feeding practices, avoiding tobacco smoke exposure or the recommended immunization schedule for young children. It can also focus on public health nutrition messages that promote lifelong positive dietary and physical activity habits such as eating more fruits and vegetables, choosing lower fat foods, increasing physical activity or limiting TV and screen time. Staff must ensure that nutrition education is made available and documented per Section 4 guidance, including any materials or additional resources provided at the agency or mailed or emailed as part of the nutrition education contact.

Low-risk follow-up nutrition education may be appropriate for:

- a postpartum woman (non-breastfeeding);
- a breastfeeding woman who has completed the mid-certification assessment;
- a breastfeeding infant who has completed the mid-certification assessment;
- a non-breastfeeding infant on a contract standard milk- or soy-based infant formula; or
- a child.

Low-risk follow-up nutrition education may be provided by:

- a CPA,
- a trained non-CPA staff member (mini lessons only), or

source outside the local agency.

Individual Education

Individual low-risk nutrition education is provided directly to an individual, parent/guardian/caretaker, or proxy by appropriate local agency staff. When possible, staff should provide education directly to participants including children.

Types of individual low-risk nutrition education include:

- Mini Lessons. These are brief, single objective communications which are developed by a nutritionist. Non-CPA staff in the agency who have been trained can provide simple nutrition or physical activity-related information referred to as mini lessons.
 - Each mini lesson used in an agency must have a written outline which includes the target audience, one educational objective, an outline of the information to be communicated to the participant, and a copy of any or all the educational handout(s) to be given to the participant.
 - Mini lessons may be offered in-person, over video conference, or by telephone as determined by the local agency mini-lesson policy.
 - Local agency mini lesson policy: Local agencies that train non-CPA staff to provide individual low-risk nutrition education must have a written policy to outline:
 - > staff position responsible for coordination, provision, and documentation of mini lesson training for non-CPA staff. The documentation must include the training dates, content of the training, names of staff participating in the training, and name and title of trainer;
 - > the specific staff or groups of staff, who will be trained to provide mini lessons;
 - ➤ how the staff training will be provided on an ongoing basis to ensure staff maintain current knowledge of the nutrition subject(s);
 - ➤ a communication plan detailing which participants will receive a mini lesson, appropriate methods for providing mini lesson (in-person, videoconferencing, telephone) and when the mini lesson is to be provided; and,
 - ➤ Crossroads documentation expectations for recording mini lessons have been made available to and/or completed by participants. Refer to Section 4 for documentation of nutrition education contacts.
- Online. Online nutrition education provides independent learning opportunities for participants and allows them to complete low-risk follow-up nutrition education contacts at their convenience on a computer or mobile device. This should be made available as an option for all low-risk follow-up nutrition education.
 - wichealth.org.
 CNSS subscribes to wichealth.org, an online nutrition education system. This system allows participants to complete web-based educational modules on a variety of relevant topics.
 - Other online platforms.
 If the local agency desires to utilize other online or electronic nutrition education resources, they must be approved by CNSS prior to purchase. Refer to Chapter 12 for more information on obtaining prior approval.

Group Education

Agencies providing group low-risk nutrition education must have a written class outline for each class including at a minimum: the target audience, objective(s), content of the presentation, and any activities/materials used.

- Class outlines should be periodically reviewed and updated by a CPA to ensure they are relevant and accurate.
- Staff may also choose to coordinate with other group education services in the agency such as, but not limited to, childbirth education, breastfeeding, or parenting classes.
 These classes may fulfill low-risk nutrition education contacts if they include a clear nutrition component. The local agency must maintain on file a copy of the class outline.
- Participant evaluation of classes is optional.

Nutrition Education Provided Outside the Local Agency

Follow-up nutrition education may be provided by individuals who work outside the local WIC agency. For example, staff trained to provide general nutrition education who work in programs such as the Expanded Food and Nutrition Education Program (EFNEP) and the Head Start Program, may provide low-risk nutrition education to individuals who also participate in WIC. Refer to Section 4 for information on the communication and documentation of nutrition education provided by staff outside of the local agency.

High-Risk Follow-Up Nutrition Education

High-risk follow-up nutrition education is generally focused on education or counseling specific to a nutrition-related health/medical condition and is made available on an individual basis. Refer to Section 4 for information on documentation of nutrition education contacts.

High-risk follow-up nutrition education must be made available for:

- all pregnant women;
- all breastfeeding mother-infant dyads who have not completed the mid-certification assessment;
- all infants receiving any formula other than the contract standard milk- or soy-based infant formula;
- all participants receiving WIC-Eligible Nutritionals as part of Food Package III; and
- any participant per CPA discretion following nutrition assessment.

Note: Participants who have met the required number of high-risk nutrition education contacts with a CPA may elect low-risk nutrition education activities at their discretion.

Individual Education

Individual high-risk nutrition education is made available directly to an individual, parent/guardian/caretaker, or proxy by a local agency CPA. Best practice methods for high-risk nutrition education include in-person and videoconferencing; however, a CPA can make high-risk nutrition education available over the phone due to participant hardship circumstances such as illness, confinement to bedrest, weather conditions or transportation limitations.

Nutrition Education Provided Outside the Local Agency

A nutritionist, registered dietitian, dietetic technician registered, registered nurse, nurse practitioner, physician assistant, or physician who works in a setting outside of the local WIC agency may provide specialized nutrition education and counseling to WIC participants. Typical settings apart from WIC where specialized nutrition education and counseling may occur include Children's Developmental Services Agencies, metabolic centers, hospital outpatient clinics, high-risk maternity clinics, and private physicians' offices. Refer to Section 4 for information on the communication and documentation of nutrition education provided by staff outside of the local agency.

■ Participant Input

To help ensure that the agency's approach to nutrition education is relevant and meeting the needs and interests of participants, staff are encouraged to obtain input from WIC participants. Examples of areas for input include nutrition education topics, barriers to attending or completing nutrition education sessions, preferred methods of nutrition education instruction, and/or effectiveness of breastfeeding promotion and support activities.

When gathering input, staff may establish a system just for WIC or coordinate their efforts with other programs in the agency. Participant input can be gathered in a variety of ways including surveys, focus groups, an advisory board comprised of participants, and/or an ongoing suggestion box located in the agency.

Documentation of Nutrition Education

All nutrition education made available to participants as part of the plan of care must be documented in the Crossroads system.

■ Nutrition Education Made Available by Agency Staff

- Initial Nutrition Education. At an initial certification, all nutrition education provided by the CPA must be documented in the Crossroads system as part of the participant's nutrition assessment and plan of care. Documentation should include at a minimum:
 - The person(s) who received the nutrition education,
 - Nutrition education topic(s)/content, and
 - Method of delivery.

Note: Crossroads automatically captures the date of contact and staff identification during certification.

- Follow-Up Nutrition Education. Follow-up nutrition education made available by the local agency to the participant/parent/guardian/caretaker must be documented in the Crossroads system. If a participant does not attend or complete planned nutrition education, the local agency must make at least one contact attempt to provide nutrition education and document the contact attempt details accordingly in the care plan. Refer to Section 3 for low-risk and high-risk nutrition education information.
 - Low-Risk Nutrition Education

Local agency staff must document on the nutrition education screen the low-risk nutrition education topic(s)/content made available for each participant including for group education and mini-lesson follow-up.

- High-Risk Nutrition Education
 - A CPA must document in the participant Care Plan Summary screen the nutrition education topic(s)/content made available for each participant as part of the plan of care.

■ Nutrition Education Provided by Staff Outside The Local Agency

When nutrition education and counseling provided outside the local WIC agency is included toward WIC program required nutrition education availability for a participant, these services must be documented by the outside agency provider. A copy of the documentation of the services provided must be provided to the local WIC agency. This documentation should be scanned into the participant's Crossroads record and a note entered in the participant Care Plan Summary screen. The note should state that the participant received the nutrition education/ counseling from the source outside the agency and refer to the scanned document.

Low-Risk Nutrition Education. There should be a written agreement between the local WIC agency and any outside agency routinely providing nutrition education to WIC participants. The agreement must include arrangements for documenting and communicating information to the local WIC agency about the date, content or topic, and participant receipt of nutrition education.

High-Risk Nutrition Education. Health professionals outside of the local WIC agency who provide specialized nutrition education and counseling to WIC participants, should send written documentation of the service (including the date, content, and provider) to the local WIC agency for inclusion in the participant's health record as outlined above.

■ Non-Participation in Nutrition Education

The local agency must document the types and formats of Nutrition Education made available to participants. The refusal of a participant to participate in nutrition education made available to them must be documented in the Crossroads system in the Nutrition Education Refusal section on the Nutrition Education screen.

Nutrition Education Resources

Local WIC agency staff are encouraged to use nutrition education resources to enhance their nutrition education efforts. Staff may use printed materials, visual displays, audiovisual materials or electronic resources to make nutrition education available to clients. A variety of resources and ideas for making nutrition education available can be found at the Community Nutrition Services Section website at: www.ncdhhs.gov/ncwic.

- Education Resources Available From The Community Nutrition Services Section
 The Community Nutrition Services Section (CNSS) has printed education materials on a
 variety of topics. These materials may be ordered from the CNSS using DHHS Form 2507.
 Refer to Chapter 1 for more information about ordering materials.
- Education Resources Obtained Or Developed By The Local Agency
 When local agency staff purchase education resources, obtain them for free, or develop them;
 the following criteria should be used to evaluate the quality, usefulness, and appropriateness
 for WIC.
 - Language. Materials should be in languages appropriate for the agency's participants.
 - Literacy level. Materials should be at no more than a sixth grade reading level.
 - Content. Print, audio, and digital content must be current, accurate and promote evidence-based nutrition and physical activity practices that are relevant to Program participants.
 - **Graphic design.** The graphics and photographs should reflect the populations served by the Program (e.g. ethnic/cultural backgrounds, developmental stages).
 - Advertising. Materials should be free from advertising or marketing any product or concept that does not support sound nutrition principles and the nutrition education goals of the WIC Program, including the promotion and support of breastfeeding.
 - **Non-Discrimination Statement.** Refer to Chapter 4 for requirements on use of the nondiscrimination statement on locally developed materials.

NOTE: All electronic nutrition education resources must be approved by the Community Nutrition Services Section (CNSS) prior to purchase. Refer to Chapter 12 for more information on obtaining prior approval.

Breastfeeding Anticipatory Guidance Topic Checklist

Breastfeeding Topic*	Prenatal	0 Months	3 months	6 months	9 and 12 months
WIC encourages and supports moms to breastfeed	X	X	X	X	X
Changes to a mother's body	X	X			
Breastfeeding benefits the mom and the baby	X	X	X	X	X
Support is critical to breastfeeding success	X	X	X	X	Х
Hospital practices and their impact on the breastfeeding relationship	X	X			
Supplemental feedings interfere with a mother's milk supply and her breastfeeding success	X	X	X		
Maternal nutrition during breastfeeding	X	X	X	X	X
Breastfeeding when returning to work or school	X	X	X		
Breastfeed as soon as possible after birth	X	X			
Importance of colostrum and transition to mature milk	X	X			
Comfort and proper positioning	X	X			
Recognize hunger and fullness cues	X	X	X	X	X
Feeding frequencies and maintaining milk supply	X	X	X	X	X

Breastfeeding Topic*	Prenatal	0 Months	3 months	6 months	9 and 12 months
Signs the infant is getting enough human milk	X	X	X	X	
Appropriate weight gain/loss for infants	X	X	X	X	X
Basic breast care/Avoidance of common breastfeeding related breast and nipple issues		X	X		
Appetite/Growth spurts		X	X	X	X
Vitamin D and iron supplementation		X	X	X	
Teething				X	X
Introducing complementary foods			X	X	
Breastfeed for as long as mutually desirable	X	X	X	X	X

^{*}The timeframes are guidelines and may need to be adjusted depending on the participant's individual needs determined at assessment.

Chapter 6 Certification and Participation

Table of Contents

Chapter 6 describes the program policies and procedures related to application, certification, and participation in the WIC Program. The chapter is divided into six focus areas.

Section 1.	The American Rescue Plan Act Temporary Waivers	1
Attachments Attachment 1.	NC WIC Program Remote Services Toolkit	
Tittaeiiiiieiit 1.	TVO VIO TIOGIAM ROMOTO SCIVIOCS TOOMIC	
Chapter 6A:	Application Process	
Section 1.	Eligibility Criteria	1
Section 2.	Application Process	3
Section 3.	Physical Presence	7
Section 4.	Proof of Identity	9
Section 5.	Proof of Residence	1
Section 6.	Representatives for Infants/Children at Certification	3
Section 7.	National Voter Registration Act (NVRA)1	5
Section 8.	Certification Periods	9
Attachments		
Attachment 1.	Allowable Proofs for Identity and Residence	
Chapter 6B: 1	Income Eligibility	
Section 1.	Determining Income Eligibility	1
Section 2.	Determining Adjunctive Income Eligibility	3
Section 3.	Determining Gross Income by Family Size (Economic Unit)	7
Section 4.	Military Families – Economic Unit and Income1	
Section 5.	Proof of Income	
Section 6.	Changes in Income during a Certification Period1	
Attachments		
	Documenting Income Eligibility in Crossroads	
	Federal Poverty Income Guidelines	
	What Counts Towards Gross Income For WIC Program Eligibility	
Chapter 6C: 1	Nutrition Assessment	
Section 1.	Nutrition Assessment and Care Plan.	1
Section 2.	Anthropometric Data Collection	5
Section 3.	Bloodwork Requirements	
Section 4.	Staff Who May Determine Nutrition Eligibility for WIC1	
Section 5.	Temporary Eligibility for Pregnant Women	
Section 6.	Immunization Screening and Referral	
	-	

Section 7.	WIC's Role In Lead Testing And Referral
Chapter 6C:	Nutritional Assessment (continued)
Attachment 2.	WIC Program Exchange of Information Form (DHHS 3492) WIC Nutrition Risk Criteria Procedures for Measuring and Weighing
Chanter 6D:	Participant Notifications
Section 1.	Participant Rights and Responsibilities
Attachment 2. Attachment 3.	Summary of Required Participant Notices NC WIC Program Notice Reference Table Sample North Carolina WIC Program Notice NC WIC Multilingual Tagline Notice
Chapter 6E:	Certification In Special Situations
Section 1.	Transfer of Certification
Section 2. Section 3.	Residents Of Institutions and Homeless Facilities
Attachments Attachment 1. (example lette	Institutions and Homeless Facilities Letter of Compliance for the WIC Program r)
Chapter 6F: 1	Program Abuse By Participants
Section 1.	Participant Violations And Sanctions
Section 2.	Dual Participation
Section 3.	Recovering Funds

The American Rescue Plan Act Temporary Waivers

The North Carolina WIC Program has opted into remote service waivers from the United States Department of Agriculture (USDA) allowed under the American Rescue Plan Act (ARPA) of 2021. The waivers provide flexibility to support State Agency and local agency efforts to modernize WIC through building and enhancing remote services. The approved waivers are effective through September 30, 2026 and outlined below.

■ Physical Presence

42 U.S.C. 1786(d)(3)(C)(i) and 7 CFR 246.7(o)(1), which require that each individual seeking to participate in the WIC program must be physically present at each certification or recertification in order to determine program eligibility. The approval to waive the physical presence requirement includes the deferral of anthropometric and bloodwork measurements (as required in 7 CFR 246.7 (e)(1)) no more than 60 days.

■ Remote Benefit Issuance

7 CFR 246.12(r)(4), which requires in-person pick up of food instruments when a participant is scheduled for nutrition education or has a subsequent certification appointment.

- The use of these waivers requires that the NC WIC Program:
 - Meet all other Federal WIC Requirements unless additional waivers are obtained;
 - Provide participants the option to obtain in-person services; and
 - Describe how remote and in-person services will be provided including:
 - Obtaining and documenting certification requirements, and
 - Anthropometric and blood iron level data.

■ Impact in NC WIC

Refer to Attachment 1, the North Carolina WIC Program Remote Services Toolkit to identify flexibilities available through these waivers for the provision of services.

(Blank Page)



REMOTE SERVICES TOOLKIT

The North Carolina WIC Program has opted in to waivers from the United States Department of Agriculture (USDA) that provide flexibility to support State Agency efforts to modernize WIC through building and enhancing remote services. The waivers, effective through September 30, 2026, are:

Physical Presence:

42 U.S.C. 1786(d)(3)(C)(i) and 7 CFR 246.7(o)(1), which require that each individual seeking to participate in the WIC program must be physically present at each certification or recertification in order to determine program eligibility. The approval to waive the physical presence requirement includes the deferral of anthropometric and bloodwork measurements (as required in 7 CFR 246.7 (e)(1)) no more than 60 days.

Remote Benefit Issuance:

7 CFR 246.12(r)(4), which requires in-person pick up of food instruments when a participant is scheduled for nutrition education or has a subsequent certification appointment.

Effective August 1, 2023, local agencies must provide the option for participants to obtain in-person services. Best Practice, *both* **in person** and **remote appointments** are presented as options to WIC applicants and participants. This will allow staff the opportunity to be flexible and accommodating of participants' needs when scheduling appointments for families.

New families who do not have an eWIC card should be encouraged to come in to the local agency for their initial appointment. An initial appointment at the WIC office allows applicants to meet and establish rapport with their WIC team, receive breastfeeding assistance when demonstration (and virtual connectivity is impeded) or hands on assistance is needed, and receive their eWIC card.

The local agency must provide the option for participants to obtain in-person services. The local agency should work with the participant to determine the best appointment method based on the family's resources (i.e. equipment such as a phone, transportation, etc.), needs (i.e. breastfeeding assistance/immediate food benefit access), and ability to provide eligibility documentation needed. Local agencies should make every attempt to honor requests for remote appointments, but there may be some situations where remote appointments may not be appropriate or feasible.

A local agency should consider the following information when discussing the best appointment type with a family:

- Do they prefer in-person or remote services?
- Do they have reliable transportation?
- Do they have appropriate equipment available to complete remote appointments? (Telephone, smart phone, computer, etc.)
- Do they have adequate broadband, cellular, or internet access to complete the appointment?
- Have they been issued an eWIC card?
 - Can they pick up the eWIC card from the local agency during operating hours? OR
 - Can the participant wait to receive food benefits via mail?
- Do they have access to the MyNCWIC portal?
- Is breastfeeding assistance or breast pump issuance needed?
- Can they provide anthropometric data within 60 days and biochemical data within 90 days of appointment?

Local agency convenience and preference may **NOT** be a factor in the determination of appointment type.

Icons

Each icon represents a required element of the WIC appointment.

Icon	Meaning
	Proof of Identity
***	Proof of Residence
• • •	Proof of Income
me	Certification Signature (Rights and Responsibilities)
VOTE	National Voter Registration Act

Icon	Meaning
ď	Nutrition Assessment
	Anthropometric Data
	Biochemical Data
	Nutrition Care Plan
	Food Benefit Issuance

Definitions

MyNCWIC Portal: An internet portal where NC WIC participants with a Crossroads Family ID and eWIC card can

upload documents and telehealth appointments can take place.

Remote Appointment: Certifications/Appointments where physical presence is waived.

Telehealth: The use of two-way real-time interactive audio and video to provide and support health care

services when participants are in different physical locations.

Abbreviations

CPA: Competent Professional Authority

FNS: Food and Nutrition Services (Food Stamps or Supplemental Nutrition Assistance Program [SNAP])

LA: Local Agency

NVRA: National Voter Registration Act

OLV: Online Verification

TANF: Temporary Assistance for Needy Families (Work First)

USDA: United States Department of Agriculture

WPM: North Carolina WIC Program Manual

Published: 7/12/2023

Updated: 10/1/2024

Required Remote Appointment Elements

	Initial Certification	Subsequent Certification	Mid-Certification	High-Risk Education	Low-Risk Education
Proof of Identity	√	\checkmark	x ¹	X ¹	x 1
Proof of Residence	✓	✓	×	×	×
Proof of Income	✓	√	×	×	×
Certification Signature	√	\checkmark	*	×	×
National Voter Registration Act	√	\checkmark	x ²	x ²	x ²
Nutrition Assessment	✓	√	✓	√	X ³
Anthropometric Data	✓	✓	✓	x 4	×
Biochemical Data	✓	✓	x 4,5	x 4	×
Nutrition Care Plan	✓	✓	✓	√	✓
Food Benefit Issuance	✓	✓	✓	✓	✓

- 1. Proof of identity is required as a component of food benefit issuance.
- 2. NVRA is required if staff are notified of change of address or name.
- 3. Nutrition education (including breastfeeding promotion and support) must be documented for low-risk nutrition education.
- 4. Required by CPA discretion.
- 5. Required for children 12-23 months of age.

Proof of Identity

Requirement: LA staff must review at least one current form of identification for each applicant/participant and document the type of identification reviewed in the Crossroads system. Refer to the WPM Chapter 6A Attachment 1 for acceptable proof of identity.

Remote initial/subsequent certifications, WIC staff may use one or more of the following methods to review proof of identification:



Telehealth	MyNCWIC Portal	Email/Fax	Text Message	Telephone	Alternative Platform
√	√	√	√	×	Refer to your LA Communication Policy

Proof of Residence

Requirement: LA staff must review at least one proof of residence for each applicant/participant. LA staff must document the type of proof of residence in the Crossroads system. Refer to WPM Chapter 6A Attachment 1 for acceptable proof of residence.

Remote initial/subsequent certifications, WIC staff may use one or more of the following methods to review proof of residence:



Telehealth	MyNCWIC Portal	Email/Fax	Text Message	Telephone	Alternative Platform
√	√	√	√	×	Refer to your LA Communication Policy

Proof of Income

Requirement: During the certification process, LA staff must review at least one proof of income for the family and document the type of proof in the Crossroads system. Refer to the WPM Chapter 6B Attachment 3 for other acceptable proofs of income.

Remote initial/subsequent certifications, WIC staff may use one or more of the following methods to review proof of income:



Teleheal	th MyNCWIC Porta	Email/Fax	Text Message	Telephone	Alternative Platform
√	✓	✓	√	×	Refer to your LA Communication Policy

Certification Signature (Rights and Responsibilities)

Requirement: The applicant/participant/parent/guardian/caretaker must provide their signature to attest that they have provided accurate information, understand their rights and responsibilities as related to the WIC Program, and understands their right to a fair hearing.

Remote initial/subsequent certifications, WIC staff may use one or more of the following methods to collect certification signature:



Telehealth ¹	MyNCWIC Portal	Email/Fax ¹	Text Message ¹	Telephone ²	Alternative Platform ¹
√	√	√	√	√	Refer to your LA Communication Policy

- 1. Write "signature captured by [email/text/other platform]" on e-signature pad. Scan captured signature.
- 2. Read the Rights & Responsibilities aloud; following expression of understanding from the applicant/participant or Parent/Guardian/Caretaker, WIC staff will indicate "Mailed-ARPA" on the e-signature pad in Crossroads. A printed copy of the Rights & Responsibilities must be included in the certification package mailed to the family.

National Voter Registration Act (NVRA)

Requirement: WIC staff are required to offer all program applicants/participants the opportunity to register to vote and provide a Voter Registration Preference Form to complete and sign. Refer to WPM Chapter 6A, Section 7 for more information.

Remote initial/subsequent certifications or notification of change in address or name, WIC staff may use one or more of the following methods:



Offering opportunity to vote

Telehealth	MyNCWIC Portal	Email/Fax	Text Message	Telephone	Alternative Platform
√	√	√	√	√	Refer to your LA Communication Policy

Distribution and collection of Voter Registration Preference Form

Telehealth	MyNCWIC Portal	Email/Fax	Text Message	Telephone	Alternative Platform
×	√	✓	✓	*	Refer to your LA Communication Policy

Nutrition Assessment

Requirement: A complete nutrition assessment includes the collection of anthropometric, biochemical, breastfeeding, clinical/health history/ disease status, dietary and physical activity behaviors, and eco-social behaviors. Applicants/participants/parent/guardian/caretakers may receive and/or send questionnaires to collect breastfeeding, clinical/health history/disease status, dietary and physical activity behaviors, and eco-social behaviors. All confidentiality requirements must be maintained and outlined within the LA's communication policy. A CPA must identify all applicable WIC nutrition risk criteria for each participant to determine nutrition eligibility. Refer to WPM Chapter 6C Attachment 2 for a list of all risk criteria used to determine nutrition eligibility.

Remote initial/subsequent certifications, mid-certification and high risk nutrition education: WIC staff may use one or more of the following methods to collect nutrition assessment categories:



Telehealth	MyNCWIC Portal	Email/Fax	Text Message	Telephone	Alternative Platform
√	√	√	√	√	Refer to your LA Communication Policy

Anthropometric Data

Requirement: Both weight and height/length must be collected and recorded at each certification and mid year assessment for all participant categories. This data is required at low and high risk education appointments at the CPA's discretion. Anthropometric data must be collected by the WIC clinic staff or obtained via referral from a CPA. Therefore, measurements taken by the applicant themselves or by the parent/caregiver, or self-reported from memory are not allowable. If anthropometric data is not available it may be deferred no more than 60 days. If deferred, all other relevant nutrition assessment information (i.e., nutrition and breastfeeding practices, clinical data, etc.) must be collected at certification. Risk code assignment is necessary to complete a certification therefore at least one code must be assigned. Local agencies should continue to make reasonable efforts to try to collect this data even after the 60-day period has ended so that, if needed, the nutrition risk code(s) can be updated and the nutrition education appropriately tailored. Refer to the WPM Chapter 6C Section 2 for anthropometric data requirements.

Remote initial/subsequent certifications and mid-certification, WIC staff may use one or more of the following methods to collect anthropometric measures:



Telehealth	MyNCWIC Portal	Email/Fax	Text Message	Telephone ¹	Alternative Platform
√	√	√	√	√	Refer to your LA Communication Policy

1. Referral from a CPA such as pediatric office for anthropometric data may be provided via telephone.

Examples of acceptable anthropometric data* collection methods could include, but are not limited to:

- Weight and length or height from a recent (up to 60 days) clinical visit with a healthcare provider. This data may be sent by the provider's office with the participant (print out or written down), or electronically (faxed or accessed in a portal). Alternately, the participant may take a screenshot, show WIC clinic staff the data on their patient portal (i.e., on their phone), or send the data directly from the health record.
- Data from another trusted partner who is trained in taking accurate anthropometric measurement (i.e., a health manager for Head Start during an assessment, a home visiting program nurse, or a public health nurse).
- A referral source who may have such data on file and authority to share it with WIC, such as a social worker.

^{*}Note that the most important aspect is that the data is accurate and reliable

Biochemical Data

Requirement: Hemoglobin or hematocrit is required to screen for iron deficiency anemia. The NC WIC Program aligns with the Centers for Disease Control and Prevention (CDC) guidelines for hemoglobin and hematocrit testing of infants, children, and pregnant and postpartum women. Biochemical data must be collected by the WIC clinic staff or obtained via referral from a CPA. Therefore, biochemical data self-reported from memory is not allowable. If biochemical data is not available, it may be deferred no more than 90 days. If deferred, all other relevant nutrition assessment information (i.e., nutrition and breastfeeding practices, clinical data, etc.) must be collected at certification. Risk code assignment is necessary to complete a certification therefore at least one code must be assigned. Local agencies should continue to make reasonable efforts to try to collect this data even after the 90-day period has ended so that, if needed, the nutrition risk code(s) can be updated and the nutrition education appropriately tailored. Refer to the WPM Chapter 6C Section 3 for biochemical data requirements.

Remote initial/subsequent certifications¹, WIC staff may use one or more of the following methods to collect biochemical data:



Telehealth	MyNCWIC Portal	Email/Fax	Text Message	Telephone ²	Alternative Platform
√	✓	√	√	√	Refer to your LA Communication Policy

- 1. Biochemical data is not required for infants less than 9 months of age. Infant (9-11 months) and children (12-23 months) must have hemoglobin and hematocrit tests performed between 9-12 months of age and again 6 months later (ideally around 15-18 months of age). Refer to the WPM Chapter 6C, Section 3 for a complete of bloodwork requirements by participant category and age. Pregnant and postpartum women and children (>24 months) may be required to provide biochemical data additional appointments during the certification period if this data was not collected at the initial or subsequent certification.
- 2. Referral from a CPA such as a medical office for biochemical data may be provided via telephone.

Examples of acceptable biochemical data* collection methods could include, but are not limited to:

- Hemoglobin/hematocrit from a recent (up to 90 days) clinical visit with a healthcare provider. This data may be sent by the provider's office with the participant (print out or written down), or electronically (faxed or accessed in a portal). Alternately, the participant may take a screenshot, show WIC clinic staff the data on their patient portal (i.e., on their phone), or send the data directly from the health record.
- Data from another trusted partner who is trained in taking accurate biochemical measurement (i.e., a home visiting program nurse, or a public health nurse).
- A referral source who may have such data on file and authority to share it with WIC, such as a social worker.

^{*}Note that the most important aspect is that the data is accurate and reliable

Nutrition Care Plan

Requirement: The nutrition assessment informs the care plan. CPAs must work with the participant/parent/guardian/caretaker to establish a nutrition plan of care. The required components of a nutrition plan of care are goals, nutrition education, breastfeeding promotion and support (if applicable), referrals, WIC food package, and follow-up. Refer to the WPM Chapter 6C, Section 1 for a complete list of required components. The established and communicated nutrition care plan must be documented in the participant's health record in the Crossroads system.

Remote initial/subsequent certifications, mid-certification, high risk and low risk nutrition education WIC staff may use one or more of the following methods to establish and communicate the nutrition care plan:



Telehealth	MyNCWIC Portal	Email/Fax ¹	Text Message ¹	Telephone	Alternative Platform
√	√	×	×	√	Refer to your LA Communication Policy

^{1.} Email/fax and text message may be used to reinforce the nutrition care plan, but is NOT permitted as the primary means for the establishment and communication of the nutrition care plan.

Food Benefit Issuance

Requirement: WIC food benefits are accessible through the linkage of one eWIC card to the family's electronic benefit account. After initial eWIC card issuance, the card becomes active when the first food benefits are issued to the family's electronic benefit account. Food benefits are issued for each eligible participant and aggregated (combined) into family-based benefits. Local agency staff must complete specific activities listed in Chapter 8, Section 1 for the initial eWIC card issuance and Chapter 8, Section 2 when the first food benefits are issued. For replacement eWIC cards or with subsequent food benefit issuance, the education may be tailored based on participant need.

If participants opt for a remote initial appointment, they must consent to the delayed availability of food benefits due to their eWIC card being mailed or held at the LA for pick-up. If a family is being served remotely and requests issuance of an initial eWIC card by mail, the local agency staff must: verify identity and mailing address in Crossroads, create a Family alert to document: family request, understanding and consent to a delay in access to food benefits. For more information on mailing the initial eWIC card, see Chapter 8, Section 1.

Local agencies may provide food benefits to cardholders when they are not physically present under the flexibilities provided by the ARPA waiver.

During remote issuance, staff must select the radio button corresponding to their own name on the "Food Benefits Issuance Signature Confirmation" screen in Crossroads, document "ARPA" on the signature pad, and select save. Selecting the staff name in Crossroads indicates that staff member has confirmed the proof of identity.

WIC staff may use one or more of the following methods for food benefit issuance:



Telehealth	MyNCWIC Portal	Email/Fax ¹	Text Message ¹	Telephone	Alternative Platform
√	√	✓	✓	√	Refer to your LA Communication Policy

1. Email/Fax or text message may be used for providing required elements of program notices.

Blank page

Chapter 6A Certification/Participation - Application Process

Table of Contents

This chapter describes policies and procedures related to the process of applying for WIC Program benefits including eligibility requirements, processing standards, requirements for physical presence and proof of identity and residence, requirements of the National Voter Registration Act, and the certification schedule.

Section 1.	Eligibility Criteria Categorical Eligibility Residential Eligibility Income Eligibility Nutrition Risk Eligibility	1
Section 2.	Application Process Processing Standards Local Agency Processing Standards Policy Requests about Applying for WIC Local Agency Texting/Digital Platform Policy	3
Section 3.	Physical Presence Documentation of Physical Presence Exceptions to the Requirement for Physical Presence at Certification	7
Section 4.	Proof of Identity Acceptable Proof of Identity Documentation of Proof of Identity Individual Lacks Proof of Identity	9
Section 5.	Proof of Residence Acceptable Proof of Residence Documentation of Proof of Residence Individual Lacks Proof of Residence When Place of Residence Must be Kept Confidential	11
Section 6.	Representatives for Infants/Children at Certification Parents Guardians Caretakers Offer the Option of Naming a Parent/Guardian 2 and/or Caretaker	13
Section 7.	National Voter Registration Act (NVRA) Requirements of the NVRA for WIC Programs Required NVRA Forms - North Carolina State Board of Elections	15

- NC Voter Registration Application
- Voter Registration Preference Form
- NVRA Agency Transmittal Form
- **NVRA** Training
- Display of the NVRA Poster
- Local Agency Protocol

Section 8.

- **Initial Certification Periods**
- Subsequent Certification Period Start Date
- Certification Period Extension

Attachments

Attachment 1. Allowable Proofs for Identity and Residence

Required Local Agency Written Policies and Procedures

- Local agencies must have a written policy for handling applications within processing standards when an applicant contacts the agency, and specific appointments are not given such as in open access scheduling or walk-ins allowed. (Section 2, page 4)
- Local agencies must have a written policy guiding the clear expectations for secure communication when using a texting or digital platform in the provision of WIC Program services and conversation between staff and applicants/participants. (Section 2, page 5)
- Local agencies must have a written policy that identifies the staff position and alternate staff position who will be the Local NVRA Point Person. This point person is responsible for the management of "NVRA Agency Transmittal Forms" and retention of the "Board of Elections Voter Registration Preference Forms". (Section 7, page 15)

Section 1: ELIGIBILITY CRITERIA

Eligibility Criteria

An individual must fulfill four requirements to be eligible to participate in the North Carolina WIC program. Eligibility must be determined at each certification. Refer to Section 8 for information on the WIC certification schedule.

■ Categorical Eligibility

An individual must belong to one of the following categories of people:

Pregnant Woman (proof of pregnancy is not required)

• Breastfeeding Woman (up to one year postpartum)

A woman up to one year postpartum who breastfeeds or expresses her breastmilk with the intention to feed to her infant on the average of at least once a day.

A non-birth woman who breastfeeds a WIC infant is eligible for up to the infant's first birthday. A non-birth breastfeeding woman must be an adoptive mother of the WIC infant and/or living in the same household as the WIC infant that is receiving her breastmilk and she must meet all eligibility requirements of residency, income, and nutrition risk.

Postpartum Women (up to 6 months postpartum)

A woman who has been pregnant within the past 6 months is categorically eligible to participate in WIC, regardless of the length of the pregnancy or its outcome (i.e. live term birth, fetal death, miscarriage or neonatal death).

- Infants (birth to under one year of age)
- Children (one year of age up to their fifth birthday)

■ Residential Eligibility

An individual must reside within the state of North Carolina. Length of residency within North Carolina is not a factor impacting eligibility for WIC. Refer to Section 5 of this chapter for additional guidance on residential eligibility.

■ Income Eligibility

An individual must provide documentation of adjunctive eligibility or a gross household income at or below 185% of the current federal poverty income guidelines. Refer to Chapter 6B for additional guidance on income eligibility.

■ Nutrition Risk Eligibility

An individual must be at nutrition risk, as determined by a competent professional authority using North Carolina's nutrition risk criteria. Refer to Chapter 6C for additional guidance on completing a nutrition assessment and determining nutrition risk eligibility.

(Blank Page)

Application Process

Local agencies must accept applications whenever the agency is open. An application for WIC Program certification must be started whenever an individual/parent/guardian/caretaker contacts (by phone, via text, digital format or in-person) the local agency and asks for WIC services. The application process must be provided at no cost to the applicant.

Local agencies must address the needs of *all* applicants but are required to make program services more accessible for applicants who live in rural areas, have transportation problems, and/or are employed or attend school. Time specific appointments should be made available to individuals who are in school or who work to minimize time spent away from work and school. Refer to Chapter 10: Caseload Management for additional information about program access.

■ Processing Standards

Local agencies must inform applicants whether they are eligible (or ineligible) for the WIC Program within the required time frames. These time frames are called "Application Processing Standards" and they become effective whenever an individual contacts the local agency and asks for WIC services. The time intervals shown below must be used to meet processing standards.

WIC Program Processing Standards				
Type of applicant	Time interval in which applicant must be notified of eligibility/ineligibility			
 Pregnant women eligible as Priority I participants Infants younger than six months Migrant farmworkers* and their family members who soon plan to leave the agency's service area Homeless individuals** 	10 calendar days from contact			
All other applicants	20 calendar days from contact			

* Migrant Farmworkers

Migrant farmworkers and their family members are defined by federal regulation as individuals whose principal employment (over 50 percent) is in agriculture on a seasonal basis, who have been so employed within the last 24 months, and who establish a temporary residence for the purpose of such employment.

**Homeless Individuals

Homeless individuals are defined by federal regulations as a woman, infant or child who lacks a fixed and regular nighttime residence, or who have a primary nighttime residence that is a supervised public or private shelter, including an emergency shelter, a congregate shelter, a shelter for victims of domestic violence designated to provide temporary living accommodation; an institution that provides temporary residence for individuals intended to be institutionalized; a temporary accommodation of not more than 365 days in the residence of another individual; or a

public or private place not designated for, or ordinarily used as a regular accommodation for human beings.

■ Local Agency Processing Standards Policy

When an applicant contacts the local agency, and the agency does not routinely give specific appointments, such as in open access scheduling systems or allow walk-ins, a written policy must be in place detailing how applications will be handled within processing standards.

■ Requests About Applying For WIC

When someone contacts the local agency and asks for WIC services, staff should take the following actions:

Conduct a State-wide Crossroads Search

Local agency staff should conduct a state-wide Crossroads search to locate an existing Crossroads record or establish a new Crossroads record for the family for whom the caller is inquiring.

Explain Eligibility Requirements

Staff should explain categorical, income, residential, and nutrition eligibility requirements and the types of documents that will be needed to complete the eligibility determination, including proof of identity, proof of residence, and proof of income. The caller should be informed they must visit the local WIC agency in person to be determined for WIC eligibility.

Schedule a WIC Initial Certification Appointment within Processing Standards
When an applicant contacts the local WIC agency by phone or comes in and asks for
WIC services, the applicant must be given an appointment within processing standards.
See WIC Program Processing Standards table on page 3.

If the Applicant Requests an Appointment Outside of Processing Standards

If the appointment is outside of processing standards for the applicant's category, staff must document the reason the appointment was made outside of processing standards in the applicant's record. Acceptable reasons include:

- the applicant prefers an appointment outside of the applicable processing standard
- the applicant wishes to coordinate the appointment with another family member that causes the appointment to be outside of the applicable processing standard.

Note: If "Other" is selected in the dropdown, the reason the appointment is made outside of processing standards must also be documented in the applicant's record.

If the Local Agency Requests Initial Certification Appointments Outside of Processing Standards

Scheduling initial certification appointments outside of processing standards due to the local agency's request is not encouraged. However, if an initial certification appointment is made outside of processing standards, due to the agency's request, the agency must document the reason the appointment was outside of processing standards in the

participant's record.

The "Detail Initial Certification Appointments Made Outside of Processing Standards" report can be used to identify trends and details and evaluate ways to decrease appointments made outside of processing standards within the local agency's control.

Follow-up

Local agencies can use the Crossroads "Daily Appointments to be Rescheduled Detail" report to identify and follow-up with applicants who do not keep their appointment for WIC eligibility determination. Required follow-up is within ten days of the date of the missed appointment for pregnant women and within fifteen days for all other WIC categories.

■ Local Agency Texting/Digital Platform Policy

Each local agency engaging in conversation with program applicants or participants via text or digital platform must have Local Agency Texting/Digital Platform Policy to guide clear expectations for secure communication between staff and applicants/participants in addition to use in the provision of WIC Program services. The local agency policy must address the following components:

- Handling Protected Health Information (PHI). Protected health information includes any personal identifying data that are private/confidential such as the name of an applicant or participant, address, telephone number, health data for the individual and application status for and/or participation status in the WIC Program. To protect the participant information, the local agency must:
 - Ensure the security of the utilized digital platform
 - Use only agency-issued technology and user accounts (no personal devices or personal user account)
 - Determine a process to offer the applicant/participant the chance to opt-in or out of each technology platform and document the participant's acceptance/refusal
- Use in WIC Program Services. To provide secure and accurate information plus adhere to consistent documentation expectations, there are limits to texting/digital platforms for the provision of WIC program services.
 - A digital platform is appropriate for scheduling, appointment reminders and invitation to nutrition education classes.
 - WIC appointments must not be conducted by text.
 - Messages should be short and straightforward with attention to the use of proper punctuation, spaces, only easily understood abbreviations included on the local agency's approved abbreviation list, and not using images or icons (i.e., emojis).
 - Any situation that requires a more complex or nuanced discussion must happen in person, over the phone, or an alternative communication route such as video, chat or portal.
 - Document conversations in Crossroads within the participant Care Plan for continuity of care.

(Blank Page)

Physical Presence

All applicants/participants must be physically present at the initial certification and at each subsequent certification, and their presence must be documented. Physical presence can be verified with the incorporation of videoconferencing in the provision of WIC Program services.

■ Documentation Of Physical Presence

Staff must document whether or not the individual is physically present on the Participant Demographics screen in Crossroads.

When the applicant/participant is not physically present and the reason for his/her absence meets one of the allowable exceptions; staff must make a selection from the Physical Presence Exception Reason drop down and complete the eligibility determination.

When the applicant is not physically present and the reason for his/her absence does not meet one of the allowable exceptions, the eligibility determination must be deferred but completed within processing standards (refer to Section 2 for information on processing standards).

- Exceptions To The Requirement For Physical Presence At Certification
 Allowable exceptions to the physical presence requirement are limited to the following situations and must be evaluated for each individual at each certification.
 - An applicant/participant or parent/guardian/caretaker with a current medical condition which can be self-reported by the applicant/participant/guardian/caretaker, or documented by a physician or other health care provider in the applicant's/participant's health record, or provided through a medical referral form. The conditions are limited to:
 - a medical condition that necessitates the use of medical equipment that is not easily transportable;
 - a contagious illness that may be communicated to others by coming to the agency;
 - a serious illness that may be compromised by coming to the local agency, or a medical condition that requires confinement to bed rest; or
 - a fragile premature infant who may be compromised by coming to the local agency.
 - An Infant Under Eight Weeks of Age who cannot be present at certification may be exempt from the physical presence requirement for a reason determined to be appropriately the local agency. All necessary information that pertains to ongoing healthcare to complete the certification must be provided by the parent/guardian/caretaker.
 - An Infant or Child Receiving Documented Ongoing Health Care from any health care provider, including the local agency, may be exempt from the physical presence requirement when being physically present would pose an unreasonable barrier to participation. This exemption may be used if the infant or child was present at his/her initial certification.

An Infant or Child Whose Parent(s)' Working Status Presents a Barrier
An infant or child who is under the care of one parent who works, or is under the care of
two parents who both work, may be exempt from the physical presence requirement
when the work schedule of the parent(s) presents a barrier to bringing the infant or child
to the WIC clinic. This exemption may be used if the infant or child was present at
his/her initial certification and was present at his/her certification/subsequent certification

within the past twelve months, and this certification period has not expired.

Proof of Identity

At each certification appointment, proof of identity must be provided by the applicant/participant or by the parent/guardian/caretaker if the applicant/participant is an infant or child.

■ Acceptable Proof Of Identity

Refer to Attachment 1 for documents that can be used by the applicants/participants to establish proof of identity.

■ Documentation Of Proof Of Identity

Local agency staff must review at least one current form of identification (ID) for each applicant/participant and document the type of identification reviewed in the Crossroads system. It is NOT necessary or required to scan a copy of the proof used to confirm identity. Documents may be provided in an electronic/digital format (laptops, emails, cell phones, tablets, texted pictures, etc.). If there is concern about the authenticity of the document, staff should attempt to verify the documents in every way possible. If the documentation cannot be verified, staff may require the participant/parent/guardian/caretaker provide the original documents.

■ Individual Lacks Proof Of Identity

Failure to Bring Existing Proof of Identity

- At a certification appointment when an individual has proof of identity but fails or forgets to bring the proof, the determination of eligibility must be deferred but completed within processing standards (refer to Section 2 for information on processing standards). Review with the applicant Attachment 1 for documents that may be reviewed to establish proof of identity.
- At a subsequent certification appointment, eligibility determination cannot be completed until proof of identity is provided. Once the application for subsequent certification is begun in Crossroads, the participant's record status moves to applicant status. No further benefit issuance would be allowed until the subsequent certification is completed. Review with the applicant Attachment 1 for documents that may be reviewed to establish proof of identity.

Proof of identity does not exist

"The Affidavit for Identity" must be printed from Crossroads, completed, signed and scanned back into the Crossroads system. Legitimate situations may exist when an individual is unable to provide proof of identity. These include when an individual:

- is a victim of theft, loss, or disaster,
- is homeless.
- is a migrant farm worker, and/or
- has had to flee from a high risk situation (i.e., battered women/children, evacuee, or refugee) and subsequently left behind all identification.

(Blank Page)

Proof Of Residence

At each certification appointment, proof of the place of residence (where the applicant routinely lives or spends the night) must be provided by the applicant/participant or by the parent/caretaker if the applicant/participant is an infant/child. The physical address must be a North Carolina residence. There is no requirement on the length of time an applicant must reside at the location or address before applying for WIC.

■ Acceptable Proof Of Residence

Refer to Attachment 1 for documents that can be used by applicants/participants to establish proof of residency.

Any item used for proof <u>must</u> show a current physical address. When the applicant/participant only has documents that lists a post office box, staff must document the physical address as well as the mailing address in the Crossroads system. Documents may be provided in an electronic/digital format (laptops, emails, cell phones, tablets, texted pictures, etc.). If there is concern about the authenticity of the document, staff should attempt to verify the documents in every way possible. If the documentation cannot be verified, staff may require the participant/parent/guardian/caretaker provide the original documents.

The proof of residence provided may be in the name of a family household member other than the applicant/participant. The document can serve as proof of residence for each applicant/participant in the family household.

■ Documentation Of Proof Of Residence

Local agency staff must review at least one proof of residence for each applicant/participant. Staff must document the type of proof of residence in the Crossroads system. It is NOT necessary or required to scan a copy of the proof used to confirm residency.

■ Individual Lacks Proof Of Residence

Failure to bring existing proof of residence

- At an initial certification appointment when an individual has proof of residence but fails to bring the proof to the certification appointment, the determination of eligibility must be deferred but completed within processing standards unless the applicant prefers to return outside of processing standards.
- At a subsequent certification appointment, eligibility determination cannot be completed until proof of residence is provided. Inform the participant of the needed documentation and complete the eligibility determination at a subsequent visit as per local agency policy. Once the application for subsequent certification has begun in Crossroads, the participant's record status moves to applicant. No further issuance would be allowed until the subsequent certification is completed. Review with the applicant Attachment 1 for documents that may be reviewed to establish proof of residency.

Proof of residence does not exist

When an individual is unable to provide proof of residence, the reason for lack of proof must be documented in the Crossroads system. The Affidavit for Residency must be printed from Crossroads, completed, signed and scanned into the Crossroads system. Legitimate situations where proof of residence may be lacking include when an individual:

- has moved recently and his/her current address is not yet on any documents;
- is a victim of theft, loss, or disaster;
- is homeless:
- is living in a shelter or institution; (Refer to Chapter 6E for information on WIC Program requirements related to institutions and homeless facilities.)
- is a migrant farm worker; and/or
- has had to flee from a high risk situation (i.e. battered women/children or refugee) and subsequently left behind all proof of residence.

Staff should use professional judgment in a consistent manner when evaluating the merit of other situations that may be presented as a reason for lacking proof of residence.

■ When Place Of Residence Must Be Kept Confidential

It is essential to maintain confidentiality of residency for applicants/participants who are living in a shelter or residential facility for battered women and/or children. The physical address is a required field on the Family Demographics screen in Crossroads system. The local agency may choose to use either the agency address, "Confidential" or "See Affidavit" as the entry in this section as a means to protect the at risk woman or family. Proof Provided by Affidavit should be selected as proof of residence. Staff should print from Crossroads, complete, sign and scan the "Affidavit of Residency" into the Crossroads system.

Representatives for Infants/Children at Certification

Infants and children should be accompanied by their parent/guardian/caretaker at each certification.

■ Parents

Parents, natural or by marriage (step-mother or father), can serve as the infant/child's representative when applying for WIC benefits.

■ Guardians

Foster parents and other court appointed guardians can serve as the infant/child's representative when applying for WIC benefits.

A child is considered a family unit of one if he/she is living in foster care designated by the local Department of Social Services (DSS) or is living in a private/public child placement agency licensed by the State of North Carolina/DHHS/DSS. The foster parent must provide proof of identity and residency for the infant/child in foster care.

■ Caretakers

A caretaker may be an extended family member such as a grandparent, aunt, uncle, or other family member 18 years of age or older. A caretaker may also be a neighbor or friend in whose care the child is routinely placed.

When an infant/child is left in the care of an adult for reasons such as child abandonment, incarceration of the parent, or death of the parent, the adult may be considered a caretaker. The circumstance that requires the use of an emergency caretaker must be documented in the infant/child's Crossroads record. The emergency caretaker can serve in the place of the absent parent as the infant/child's representative when applying for WIC benefits. Once the requirements for certification are met, staff should issue food benefits for an appropriate time based on the nutrition care plan and schedule the next appointment.

■ Offer The Option Of Naming A Parent/Guardian 2 And/Or Caretaker

Staff should explain the role of the parent/guardian 2 and caretaker as being able to perform all the functions of the parent/guardian 1 as the representative for an infant or child. Naming a second or third representative provides convenience to the parent/guardian 1 by allowing them to bring the infant/child to mid-certification and subsequent certification appointments, as well as signing for food benefits.

(Blank Page)

National Voter Registration Act (NVRA)

The National Voter Registration Act (NVRA) of 1993 requires a number of benefit programs, including the WIC Program, to offer program applicants/participants/parents/guardians/caretakers the opportunity to register to vote.

In North Carolina, there is a Cooperative Agreement between the Division of Division of Public Health and the State Board of Elections to describe the responsibilities of both groups to coordinate and ensure the effective implementation of the NVRA.

For the WIC Program, the requirements of the NVRA are effective whenever an individual applies for WIC Program services, is subsequently certified for Program services, or notifies staff of a change in address or name. For infants/children, the NVRA requirements apply to their parents/guardians/caretakers.

■ Requirements Of The NVRA For WIC Programs

At the time of application for program benefits, subsequent certification, or a change in residential address or name, local agency WIC staff must:

- Offer the opportunity to register to vote by asking the following question using the exact wording stated: "If you are not registered to vote where you live now, would you like to apply to register to vote here today?"
 - The above question must be asked to all present applicants/participants/parents/guardians/caretakers 18 years or older, or be at least 16 years old with the understanding that the individual must be at least 18 years old on election day of the general election to vote or to update their address or name information with the local Board of Elections.
 - NOTE: The voter registration area in Crossroads will not be active for anyone under 18 years of age at the time of the visit. Local agency staff must remember to ask the question of participants/parent or guardians who are 16 or older and proceed with providing voter registration materials and assistance in completing the forms as needed.
 - It must be clarified that the applicant/participant/parent/guardian/caretaker's decision to accept or decline the opportunity to register to vote will in no way affect any decision regarding their eligibility for the WIC Program.
 - Document in Crossroads the response to the voter registration question by selecting the applicable dropdown box option.
- Provide the applicant/participant/parent/guardian/caretaker a Voter Registration Preference Form (available in English and Spanish) to complete and sign.
 - Form completion includes checking the appropriate box to document that they have been offered the opportunity to register to vote. If an individual declines to sign, the individual will be considered to have decided not to register to vote at this time.

- Offer the NC Voter Registration Application (available in English and Spanish) to all applicants/participants/parents/guardians/caretakers and offer assistance in completing the application upon request.
 - NOTE: It is the responsibility of the boards of elections and not Local Agency staff to determine the eligibility of participants to register and vote in North Carolina.
- Maintain a copy of the original Voter Registration Preference Form in a confidential manner on site for a period of four years. Forms must be available for review upon request.

NOTE: WIC confidentiality requirements do not allow the release of WIC applicant/participant information beyond the completed NC Voter Registration Application to parties outside the WIC Program.

There may be instances when a participant reports to LA staff a change in residential and/or name over the phone or videoconferencing. The requirements of the NVRA remain and LA staff must:

- Offer the opportunity to register to vote by asking the following question using the exact wording stated: "If you are not registered to vote where you live now, would you like to apply to register to vote here today?"
- Document the response to the voter registration question by selecting the applicable dropdown box option that is provided in the Crossroads system.
- Complete the Voter Registration Preference Form, documenting the response of the applicant and indicating name of the applicant/participant in the signature field in addition to documenting the LA staff providing the service by placing staff initials and indicate "transaction conducted via telephone".
- Staff must mail a Voter Registration Application to the individual regardless of their response to the NVRA question.
- Advise the individual that assistance is available by contacting the North Carolina State Board of Elections at:

Phone: 919.814.0700 or 866.522.4723
 E-Mail: elections.sboe@ncsbe.gov.

■ Required NVRA Forms – North Carolina State Board Of Elections

There are three required forms the NC WIC Program must utilize to implement the WIC Program NVRA policy, the forms are listed below:

- 1. NC Voter Registration Application
- 2. Voter Registration Preference Form
- 3. NVRA Agency Transmittal Form

■ NC Voter Registration Application

All local agencies must maintain a supply of Voter Registration Applications on site to implement the requirements of the NVRA This form is available for ordering from the NC State Board of Elections (SBOE), https://www.ncsbe.gov/registering/national-voter-registration-applications-nvra-agencies-and-county-boards. Voter Registration Application Forms for use by local agencies are numbered with a specific source code and local agencies should not photocopy other registration forms with a different blank source codes for convenience.

■ Voter Registration Preference Form

Voter Registration Preference Forms may be ordered directly from Community Nutrition Services Section (CNSS) using the CNSS Requisition Form.

■ NVRA Agency Transmittal Form

The NVRA Agency Transmittal form is a summary of completed Voter Registration Applications. The preference form count is also included on the transmittal form.

- The completed packet along with the transmittal form is submitted by designated local agency staff to their county Board of Elections office by the delivery method options listed on the form: In person, Mail, Courier or County Mail.
- In the event an agency has no NC Voter Registration Applications to submit, the NVRA Transmittal Form must be completed with the preference form count included. This completed form must be submitted within five (5) business days of obtaining Preference forms. The completed form may be emailed to the local Board of Elections (BOE), after confirmation with the local BOE that this is acceptable.
- NVRA Transmittal Forms are specifically customized for local WIC agencies and are available for order on the CNSS Materials Requisition Form or from the CNSS www.ncdhhs.gov/ncwic website.
- Forms must be available for review upon request.

NOTE: The completed NVRA Agency Transmittal Form and completed Voter Registration Applications must be submitted to the county BOE by local agency designated staff within five business days. Local agency designated staff must maintain a copy of the original Voter Registration Preference Form and the NVRA Transmittal Form in a confidential manner on site for a period of four years.

■ NVRA Training

The State Board of Elections provides a minimum of one (1) annual NVRA training for all WIC program staff. NVRA training is encouraged to be included as part of new employee orientation.

Documentation of staff participation in annual NVRA training should be maintained on file in the local agency. The documentation should at a minimum include the date and names of persons trained and an outline or agenda of the topics covered in the training

■ Display of the NVRA Poster

The NVRA poster must be on display where it may be read by those who receive WIC services. It may also be displayed in group or individual nutrition education areas. The poster is created by the State Board of elections and shared with the CNSS. A local agency can order the poster using the CNSS requisition form.

■ Local Agency Protocol

Each local agency must have a written policy that identifies the Local NVRA Point Person position and alternate Local NVRA Point Person position responsible for the management and retention of the NVRA Agency Transmittal Forms, Voter Registration Preference Forms, and Voter Registration Applications.

When the staff position changes, the WIC Director or local agency designated staff must update the policy and immediately notify the Regional Nutrition Consultant (RNC).

Certification Periods

Individuals are initially certified for a defined period of time depending on their participant category. At the end of each certification period, individuals must "reapply" and be subsequently certified for program benefits to continue.

■ Initial Certification Periods

The length of the initial certification period is outlined below. At the end of the initial certification period, eligible participants must be subsequently certified according to the below defined schedule in order for WIC Program benefits to continue.

Category of Participant	Length of Certification Period	
Women		
Pregnant Women	duration of pregnancy and until 6 weeks postpartum	
Breastfeeding Women	until the breastfed infant turns 1 year or when breastfeeding stops, if infant is greater than 6 months	
Postpartum Women	until 6 months postpartum, regardless of pregnancy outcome	
Infants		
Infants certified before 6 months of age	until first birthday with the local agency ensuring that the infant receives the required health and nutrition assessments	
Infants certified between 6 months of age and one year*	6 months	
Children		
1 to 4 years of age (certified until the day before their fifth birthday)	1 year with the local agency ensuring that the child receives the required health and nutrition assessments	

^{*}Note: In Crossroads, there are times that an infant initially certified in their 11th month will have a certification period of one year. Users are encouraged to create a plan of care reflective of the length of the certification period.

■ Subsequent Certification Period Start Date

A subsequent certification can be performed up to 30 days prior to the end of the current

certification period. The subsequent certification period for a child begins the day following the end of the initial/prior certification period. The subsequent certification period for a woman begins on the day she is certified in a new participant category.

If a participant is determined ineligible for a subsequent certification prior to the expiration of the current certification period, local agency staff must provide food benefits for the remainder of the current certification period.

■ Certification Period Extension

A 30-day certification extension is an option when an infant or child needs a subsequent certification and scheduling difficulties occur. A one-time maximum 30-day extension is allowed when the current date is within 30-days of the end of the certification period. Refer to Chapter 8, Section 3 Food Benefit Issuance Variances.

ALLOWABLE PROOFS FOR IDENTITY AND RESIDENCE**

Integrity Document (must be original documents, not copies)	*Proof of Identity (Must be in applicant's name)	*Proof of Residence (Must include current physical address)
Affidavit (unmarried mothers)	(only for infants)	✓
Bill, account statement, or receipt less than 60 days old (e.g., bank, credit card, loan papers, mortgage/ rental, utility)	√	✓
Birth Certificate	✓	(only for infants)
Blank Check	✓	✓
Check cashing, credit, or bank ATM card	✓	
Letterhead correspondence < 60 days old (with address and telephone number of source. (Note: postmarked forwarded mail and WIC generated correspondence is acceptable)	√	✓ (only if in applicant's name)
Food and Nutrition Services certification letter	✓	✓
Foster Child placement letter	✓	✓
Hospital crib card or discharge papers	✓	✓
Hospital ID Card or Bracelet	✓	✓
Immunization Record	(only for Infants & children)	✓
Income tax filing for the most recent tax year	✓	✓
Insurance Card or Insurance Policy	✓	✓
LES (military Leave and Earnings Statement)	✓	✓
Marriage License less than 60 days old	✓	✓
Medicaid or Medicaid Presumptive Eligibility (Must first verify current eligibility)	√	\checkmark
Medicaid or NC Health Choice Approval Notice (DMA-5003)	✓	\checkmark
Mother's Verification of Facts (MVF) signed and dated' less than 12 months old	(only for infants)	✓
NC DHHS Vital Records Working Copy Document	(only for infants born after 12/31/2023)	✓
Paycheck stub or direct deposit notification <60 days old *	✓	\checkmark
Permanent Residence Card ("green card")	✓	✓
Photo ID (current): DMV, US governmental agency, US passport, military, school	√	√
Property tax statement	✓	✓
Proof of birth letter	(only for infants)	
Social Security card	✓	
Unemployment letter/notice	✓	✓
Verification of certification (VOC) (for current certification period)	✓	
Voter registration card for NC	✓	✓

Chapter 6A: CERTIFICATION/PARTICIPATION - APPLICATION PROCESS

Attachment 1 Page 2 of 2

Work ID card	✓	✓	
Only at Recertification			
Visual Recognition	✓		
**NC eWIC Card	✓		

^{*} In some cases, the allowable document may be provided in a digital format. If there is concern about the authenticity of the document, staff should attempt to verify the documents in every way possible. If the documentation cannot be verified, staff may require the participant/parent/guardian/caretaker provide the original documents.

When the applicant/participant only has items that list a post office box, staff must document the physical address as well as the mailing address in the Crossroads system.

^{**} NC eWIC card can be used as identification after initial certification has been established. Local agency staff must ask participant/parent/guardian/caretaker their name, address and date of birth and confirm this information in Crossroads system. When an individual present is the proxy, identification must be established before food benefits can be issued according to allowable proof of identity.

Chapter 6B Certification/Participation - Income Eligibility

Table of Contents

This chapter describes policies and procedures related to determining and documenting income eligibility of individuals at initial application and at each recertification.

Section 1.	Determining Income Eligibility	1
	 Adjunctive Eligibility Gross Income by Family Size (Economic Unit) 	
	 Gloss income by Family Size (Economic Onit) Transfer Participants 	
	■ In-Stream Migrant Farm Workers	
	 Income Eligibility Determination in the Event of a Natural Disaster 	
Section 2.	Determining Adjunctive Income Eligibility	3
	 Applicants Who Are Adjunctively Income Eligible for WIC 	
	 Verifying Adjunctive Income Eligibility 	
	 Documentation of Adjunctive Income Eligibility 	
	 Summary of Adjunctive Income Eligibility 	
Section 3.	Determining Gross Income by Family Size (Economic Unit)	7
	 Define the Family Size 	
	 Determine the Total Gross Income for the Economic Unit 	
	 Income Eligibility Determination 	
Section 4.	Military Families – Economic Unit and Income	.11
	 Determining Size of the Economic Unit for Military Families 	
	 Determining Gross Income for Military Families 	
Section 5.	Proof of Income	.15
	 Acceptable Proof of Income 	
	 Documentation of Proof of Income 	
	 Individual Lacks Proof of Income 	
	 Verification of Income 	
Section 6.	Changes in Income during a Certification Period	.17
	 Required Income Assessment During A Certification 	
	 Participant is Found to be No Longer Income Eligible during a Certification 	L

Attachments Attachment 1. Documenting Income Eligibility in Crossroads Federal Poverty Income Guidelines

Attachment 2.

Attachment 3. What Counts Toward Gross Income for WIC Program Eligibility

Determining Income Eligibility

Income eligibility must be assessed at the initial certification and each subsequent certification. Income eligibility may be determined using one of the following methods.

■ Adjunctive Eligibility

Applicants who are currently eligible for Medicaid, Food and Nutrition Services (FNS) (Food Stamps), and/or Temporary Assistance to Needy Families (TANF) (Work First) are also income eligible for WIC because their incomes have already been screened by these programs. Refer to Section 2 for guidance on using adjunctive eligibility for determining income eligibility for WIC.

■ Gross Income By Family Size (Economic Unit)

Applicants whose gross income by family (or economic unit) is documented to be at or below 185% of the Federal Poverty Income Guidelines are income eligible for WIC. This approach should be used when adjunctive eligibility does not apply or cannot be documented. When using this method to determine income eligibility, situations will vary and there is no clear answer to every situation that may arise. Local agency staff must rely on professional judgment and ensure that such judgment is consistently applied across all applicants who present with similar economic situations. Refer to Section 3 for additional guidance on using gross income by family size for determining income eligibility.

■ Transfer Participants

For a transferring participant, documentation in Crossroads serves as proof of income eligibility. Refer to Chapter 6E for more information on transfer participants.

■ In-Stream Migrant Farm Workers

A migrant farm worker is an individual whose principal employment is in agriculture on a seasonal basis, who has been so employed within the last 24 months, and who establishes a temporary abode for the purposes of such employment. Once migrant farm workers have been determined to be income-eligible, they and their family members remain income eligible for the following 12 months as long as they remain "in-stream" (i.e. traveling to do farm work). This is true even if their WIC certification has lapsed. Nutritional risk however, still must be assessed for in-stream migrants and/or their family members at every certification. Refer to Chapter 6C for information on the nutrition assessment process.

If a Verification Of Certification (VOC) document indicates that an in-stream migrant farm worker's certification period has expired, the individual is still income eligible if the VOC document verifies that the individual was income eligible within the past 12 months. If the VOC document indicates the income determination is more than 12 months old, then the local agency must reassess the individual for adjunctive or gross income eligibility.

■ Income Eligibility Determination In The Event Of A Natural Disaster

In the event of a natural disaster, the Community Nutrition Services Section will issue specific guidance on income eligibility determination of disaster victims.

(Blank Page)

Determining Adjunctive Income Eligibility

Adjunctive income eligibility means that an applicant is income eligible for WIC based on his or her participation in Medicaid, Food and Nutrition Services (FNS) Program (Food Stamps) and/or the Temporary Assistance to Needy Families (TANF) Program (Work First), since he or she has already met the income criteria for these programs. Documentation of current eligibility for Medicaid, FNS and/or TANF serves as the income eligibility screening for WIC and no additional income screening is necessary.

Whenever adjunctive income eligibility cannot be verified, staff will need to complete an assessment of gross income. Refer to Section 3 for information about completing an income assessment using gross income.

■ Applicants Who Are Adjunctively Income Eligible For WIC Individuals who are adjunctively income eligible for WIC are limited to the following:

Medicaid

- A current Medicaid participant
- A pregnant woman presumptively eligible for Medicaid.
- An infant born to a woman who was on Medicaid during her pregnancy.
- A member of a family in which a pregnant, breastfeeding or non-breastfeeding postpartum woman or infant is currently participating on Medicaid.

Note: Having a child over one year of age participating on Medicaid does not make his/her other family members adjunctively income eligible for WIC.

- FNS Program (Food Stamps). A current recipient of FNS or a member of a household which receives FNS.
- **TANF (Work First).** A current TANF participant or a member of a family that receives assistance under TANF.

■ Verifying Adjunctive Income Eligibility

The method used to verify adjunctive income eligibility for WIC depends on what program is being used to determine adjunctive income eligibility [i.e., Medicaid, FNS (Food Stamps), or TANF (Work First)].

- Medicaid Participation. Medicaid eligibility must be verified each time an applicant presents an insurance coverage card or claims to be eligible for Medicaid. Any type of Medicaid is acceptable for adjunctive income eligibility for WIC.
 - There are several ways to verify Medicaid eligibility for adjunctive income eligibility:
 - Access the Crossroads On-Line Verification (OLV) system. See Attachment 1 for further instructions on how to verify Medicaid eligibility in Crossroads.
 - Access the NC Medicaid Program Automated Voice Response (AVR) System Local agencies can use the toll-free Medicaid Automated Voice Response telephone number to check an applicant's eligibility. The toll-free number is: 800-723-4337. To use the toll-free number, staff will need the local agency's Medicaid provider

number; date of inquiry; applicant's Medicaid number (or social security number); and applicant's date of birth. Detailed instructions on using the AVR system may be found in the July 2001, Special Bulletin II, *Automated Voice Response System Provider Inquiry Instructions*. This special bulletin is available on the DMA's website at:

 $\underline{https://medicaid.ncdhhs.gov/documents/providers/bulletins/archives/0701specbulletin/download.}$

- A completed Presumptive Eligibility Determination Form for Pregnancy Related Care (DMA-5032). An example of this form may be found at: https://policies.ncdhhs.gov/document/dma-5032presumptive-eligibility-determination-form-for-pregnancy-related-care/.
- A completed Presumptive Eligibility Transmittal Form (DMA-5033). An example of this form may be found at: https://policies.ncdhhs.gov/document/dma-5033presumptive-eligibility-transmittal-form/.
- A Notice of Benefits (DSS 8108) from the local Department of Social Services. An example of this form may be viewed at: https://policies.ncdhhs.gov/document/dss-8108-notice-of-benefits/.
- Access NCTracks system. Local health departments may have access to NCTracks to verify Medicaid eligibility as a provider. If desired, it is up to the local agency to establish a system for utilizing NCTracks as a verification method.
- Infant Born to a Woman on Medicaid during Pregnancy. An infant born to a woman who was on Medicaid during her pregnancy is automatically eligible for Medicaid through the month in which the infant turns one year of age. Staff must confirm the mother's Medicaid participation during the pregnancy. To do so, staff may look up the mother's Medicaid eligibility using the Income Summary section in the Certification History grid on the Certification Summary screen of Crossroads, the AVR system, NCTracks or with the local DSS office.
- FNS (Food Stamps) Program. A letter of FNS certification (DSS 8551) may be used to verify FNS Program adjunctive eligibility. EBT cards and FNS identification cards are NOT acceptable means of documentation because they do not show dates of eligibility. An example of a notice of eligibility, denial, or pending status for FNS Program benefits form may be viewed at: https://policies.ncdhhs.gov/document/dss-8551-notice-of-eligibility-denial-or-pending-status/. When a letter of FNS certification is not available, one of the following methods may be used to verify household participation in the Food and Nutrition Services Program.
 - Access the Crossroads On-Line Verification (OLV) system. See Attachment 1 for further instructions on how to verify FNs participation.
 - Call the EBT Customer Service Center at 1-866-719-0141. When calling this number, the following information must be provided:
 - Name of caller
 - Name of entity for which the caller works
 - Reason for the call

- Name and date of birth of the household member of the WIC applicant about whom the caller is seeking to verify current eligibility for Food and Nutrition Services.
- Call the local DSS office. A signed release of information may be required by the local DSS before any information can be verified. This requirement for a signed release of information varies by county.
- **TANF (Work First).** Participation in TANF is linked with Medicaid; therefore, if a household has been approved for TANF, the household will be enrolled in Medicaid. TANF households are mailed an automated approval notice. The Work First Approval notice is DSS Form 8108. When this written notification is not available, one of the following methods may be used to verify a household's participation in TANF:
 - Access the Crossroads On-Line Verification (OLV) system. See Attachment 1 for further instructions on how to verify TANF participation in Crossroads.
 - Call the EBT Customer Service Center at 1-866-719-0141. When calling this number, the following information must be provided:
 - Name of caller
 - Name of entity for which the caller works
 - Reason for the call
 - Name and date of birth of the household member of the WIC applicant about whom the caller is seeking to verify current eligibility for TANF.
 - Call the local DSS office. A signed release of information may be required by the local DSS before any information can be verified. This requirement for a signed release of information varies by county.

■ Documentation Of Adjunctive Income Eligibility

Adjunctive eligibility is documented on the Income Information screen in the Crossroads system.

■ Summary Of Adjunctive Income Eligibility

Category of Participant	Program	Eligibility
Pregnant (P),	Medicaid	Entire family
Breastfeeding (B), Non-		
breastfeeding Postpartum		
Woman (N)		
Infant (I)*	Medicaid	Entire family
Child (C)	Medicaid	Only child
Anyone in the family**	SNAP (FNS/food stamps)	Entire family
Anyone in the family**	TANF (Work First)	Entire family

*Note: If the infant's Medicaid eligibility cannot be verified through the On-Line Verification (OLV) System or through another verification resource, the WIC agency staff may research the mother's Medicaid eligibility during pregnancy. An infant born to a woman who was on Medicaid during her pregnancy is automatically eligible for Medicaid through the month in which the infant turns one year of age. This can be found at the following link: NC Medicaid Division of Health Benefits. To verify the mother's Medicaid eligibility, use the date of

delivery as the date of service, rather than the date on which the income eligibility is being determined.

**Note: If the person receiving benefits is not among the applicants, OLV cannot be used to verify eligibility. WIC agency staff will need to verify eligibility through other documented resources.

Determining Gross Income by Family Size (Economic Unit)

If adjunctive income eligibility cannot be verified, the WIC Program determines income eligibility based on the total gross income of the applicant's family (or economic unit). Applicants are income eligible for WIC if the total gross income of their economic unit is equal to or less than the WIC income eligibility guidelines (IEGs) which are 185% of the poverty level published annually by the U.S. Department of Health and Human Services (DHHS). The total gross income of the economic unit is compared to the IEGs by Crossroads. Refer to Attachment 1 for a copy of the guidelines.

■ Define The Family Size

For purposes of determining income eligibility, the terms "family" and "economic unit" can be used interchangeably. A family (or economic unit) is composed of a person or group of persons, related or nonrelated, who usually (although not necessarily) live together, and whose production of income and consumption of goods or services are related.

A key rule to apply to all participants, including minors, is that an economic unit must have its own source of income (or savings) to support living expenses. The applicant/participant should be counted as a member of the economic unit that directly supports the living expenses of the applicant/participant. When determining the size of the economic unit, every person who is directly supported by the income or savings should be counted. Include all people living in the household, related or not (such as grandparents, other relatives, or friends) who share income and expenses.

Residents of a homeless facility or shelter (such as for pregnant women or victims of domestic abuse) shall not all be considered as members of a single economic unit.

NOTE: For information about determining the economic unit and gross income applicable to military families, refer to Chapter 6B, Section 4.

Questions to consider when determining the economic unit for an applicant/ participant.

- Who contributes income or savings that are shared amongst the applicant/participant's family?
- Is that income or savings used to support the applicant/participant?
- Who else is directly supported by that income or savings?
- In cases of joint custody, the child can be counted as a member of only one family during a certification period.

Examples of an economic unit.

• Groups of individuals living in the same house are considered as separate economic units if each group has a separate income which is not shared with the other group. For example, two sisters and their respective children, living in the same house, may be separate economic units if each sister has a source of income that supports herself and her children.

- A college student maintaining a separate residence but receiving most of her support from her parents or guardians would be included as part of her parents' or guardians' economic unit.
- A self-supporting college student maintaining a separate residence from her parents or guardians would be a separate economic unit.
- A pregnant teenager with no income must be considered part of the economic unit that is providing her support (unless she is homeless or living in a shelter).
- A foster child assigned by DSS is an economic unit of one. The child support payment received by the foster parent for the care of the child is the child's income.
- An individual or family staying in a shelter is considered a separate economic unit. For example, if a mother and her children were staying in a shelter for battered women, the income of the other residents is not included.
- **Determining Size of Economic Unit for Pregnant Women.** The size of the economic unit of a pregnant woman can be increased by the number of expected infants she is carrying. This increase in the size of the economic unit may be used when certifying her or other categorically eligible family members.
 - NOTE: In some cases, counting an expected infant in determining the economic unit conflicts with the client's cultural, religious, or personal beliefs. In these situations, this optional policy would not be applied and the size of the economic unit would not be increased.

■ Determine The Total Gross Income For The Economic Unit

Income means gross cash income before any deductions including but not limited to income taxes, employees' social security taxes, insurance premiums, bonds. For self-employed applicants (both farm and non-farm), gross income means the net income after the deduction of legitimate business expenses. Refer to Attachment 3 for a listing of what does and does not count towards gross income.

Local agency staff must document the income of each member of the family for the current rate of income or the past 12 months, which ever best reflects the income status of that family member. Current income is defined as the most recent available proof of 28-31 consecutive days' worth of income received by the household.

Local agency staff must document the frequency and duration of the income source(s) of the family. Many WIC applicants and participants are members of families with more than one source of income, e.g., several adults with different jobs, a grandparent receiving Social Security or Supplemental Security Income (SSI), child support payments, seasonal income from farming, etc. Income sources are often paid on different payment schedules. In all instances, a 30-day period of income documentation must be assessed. For example: weekly = 4 pay stubs, biweekly = 2 pay stubs, monthly = 1 pay stub. Generally, other types of income (Social Security, SSI, child support, or alimony) may be received once a month. Seasonal or fluctuating income may need to be documented at different rates of duration, for example, regular salary for a ten-month duration and seasonal salary for a two-month duration.

Using different rates of duration for the past 12 months may be the more appropriate indicator of the need for WIC benefits in situations such as:

- Self-employed persons, including any business or seasonally employed persons whose income fluctuates throughout the year;
- When a family member is on unpaid temporary leave of absence (maternal, paternal, family leave, or extended unpaid vacation from their job);
- Teachers paid on a 10-month basis;
- College students who work only during the summer months and/or their school breaks.
- Remember to exclude periods for which pay was not received due to unpaid leave, times of plant closure, or unemployment.

If a household has an income source for which the pay varies significantly (shift work, tips, overtime, commissions, etc.), then pay stubs within the most recent 28-31 days prior to the date of application must be documented. Staff must document each income source associated to the family until all applicable income is reported

NOTE: Income for a member of the economic unit who is currently unemployed or laid off should be counted as zero. Other sources of income such as unemployment benefits, alimony, child support, interest from savings or dividends, etc. must still be counted.

■ Income Eligibility Determination

Final income determination should not be made until all the income sources applicable for the economic unit have been entered. All information is documented on the Income Information screen in the Crossroads system.

(Blank Page)

Military Families – Economic Unit and Income

Income and/or household makeup for a military family can change dramatically. They can change when a reservist is called to active duty or when a service member is deployed to hazardous or combat duty (note: certain types of pay may be excludable from income upon assignment to a combat zone).

■ Determining Size Of The Economic Unit For Military Families

Military personnel serving overseas or on a military base away from home are considered members of the household, even if they do not live in the house. That means they are included in determining the economic unit and gross income. Sometimes, a military household changes significantly. For instance, one or both parents may be deployed or stationed abroad and the children may live with relatives or friends. In these circumstances, the local agency has three choices. The agency should use whichever approach most accurately reflects income of the particular applicant/participant.

- Count the absent parents and the children as one economic unit. The local agency can only use this option if it can document the income of this economic unit using a Leave and Earnings Statement (LES). Refer to Attachment 3 for information about the types of pay that are found on an LES.
- Count the children as a separate economic unit. The local agency can only use this option if this economic unit has its own income, such as a children's allotment and the income can be documented. A child's allotment would be part of a "Discretionary" entry on the LES. The guardian would identify the portion that is allotted for the child.
- Count the children as part of the economic unit in which they currently live and require proof of income.

■ Determining Gross Income For Military Families

To determine income for families with household members in the military, staff must review their current Leave and Earnings Statement (LES). Attachment 3 includes a table describing the types of income that may appear on the LES. When a household member is deployed to a designated combat zone and receives military combat pay during the deployment, the combat pay must be excluded from the gross income if it meets <u>all</u> three criteria listed below:

- Received in addition to the service member's basic pay;
- Received as a result of the service member's deployment to, or service in an area that has been designated as a combat zone; and
- Not received by the service member prior to his/her deployment to, or service in the designated combat zone.

A combat zone is any area that the President of the United States designates by Executive Order as an area in which the U.S. Armed Forces are engaging or have engaged in combat. Designated combat zones may be found at:

https://www.irs.gov/newsroom/combat-zones. Information regarding deployment to or service in a combat zone may also be available through military orders or public records on deployment of military units.

As with other types of income commonly received by military personnel (such as the Basic Allowance for Housing or Basic Allowance for Subsistence payments), combat pay received by service members is normally reflected in the entitlements column of the military Leave and Earning Statement (LES), although it may be difficult to discern immediately as combat pay. Staff may need to request LES documents from prior to the deployment to determine if there has been a difference in income due to the deployment.

Categories of entitlement pay that are typically considered to be combat pay include:

- HFP/IDP: Hostile Fire Pay/Imminent Danger Pay; received when the service member is put on deployment orders and deployed to a combat zone: and
- HDP: Hardship Duty Pay; for serving in locations where living conditions create undue hardship or for performing a designated hardship mission. Hardship Duty Pay is sometimes indicated on the LES as:
 - HDP-M: Hardship Duty Pay (mission); for specific missions and paid whenever any part of a month is served fulfilling the specific mission (see note below)
 - HDP-L: Hardship Duty Pay (location); for service in a designated area for over 30 days; pay ends upon departure from that area (see note below)

NOTE: For HDP-M and HDP-L locations may be, but are not necessarily, combat areas; therefore local agency staff will need to determine if the three listed criteria on page 11 are applicable to decide whether to include or exclude this particular payment from the WIC income eligibility determination.

The following types of pay, while not directly related to being in combat, may be paid to service members while serving in a combat zone. With the exception of Combat Related Injury and Rehabilitation Pay (CRIRP) which is always excluded, local agency staff must use the three criteria listed on page 11 to determine if these entitlements may be excluded from the WIC income eligibility determination:

- FSA: Family Separation Pay; FSA is for service members with dependents who meet certain eligibility criteria. FSA is only excluded if the service member is in route to a training location prior to deployment to a designated combat zone or on deployment orders to a designated combat zone.
- FLPP: Foreign Language Proficiency Pay; FLPP that was not received prior to the time of deployment to a designated combat zone should be excluded from the WIC income eligibility determination.

- HDIP: Hazardous Duty Incentive Pay; the performance of several types of duties may qualify a service member to receive HDIP. A service member can receive up to two different types of HDIPs during the same period if s/he performs more than one of these duties as required by the mission. HDIP that was not received prior to the time of deployment to a designated combat zone should be excluded from the WIC income eligibility determination.
- SDAP: Special Duty Assignment Pay; SDAP that was not received prior to the time of deployment to a designated combat zone should be excluded from the WIC income eligibility determination.

(Blank Page)

Proof Of Income

The applicant who is not adjunctively income eligible for WIC is required to provide written documents to establish proof of the gross income of the entire economic unit. Staff is required to document the sources of written proof that are reviewed.

■ Acceptable Proof Of Income

Refer to Attachment 3 for a listing of what counts towards gross income. Proof of income must be provided for all members of the economic unit earning or receiving cash income contributing to the gross income of the economic unit.

■ Documentation Of Proof Of Income

Staff must document the source(s) of written proof that were reviewed to establish the gross income of an applicant's economic unit. It is NOT necessary or required to retain the actual documents, scanned or photocopies of the original documents used to confirm proof of income. Documents may be provided in an electronic/digital format (laptops, emails, cell phones, tablets, texted pictures, etc.). If there is concern about the authenticity of the document, staff should attempt to verify the documents in every way possible. If the documentation cannot be verified, staff may require the participant/parent/guardian/caretaker to provide the original documents.

NOTE: W-2 forms must only be used as proof of income when annual income is assessed. (Example: Self-employed/seasonally employed: See Section 3)

■ Individual Lacks Proof Of Income

Failure to bring existing proof of income

- At a certification appointment when an individual reports gross income of the economic unit but fails to bring written proof of that income, the eligibility determination cannot be completed until the written proof of income is provided. The determination of eligibility must be completed within processing standards (refer to Chapter 6A, Section 2 for information on processing standards). The record will remain in applicant status for up to 30 days until the income proof is provided. After 30 days, local agency staff will need to initiate a subsequent certification appointment to proceed with the record.
- At a subsequent certification appointment: Income eligibility determination cannot be completed until proof of the reported income is provided. Inform the participant of the needed documentation and complete the income eligibility determination at a subsequent visit as per local agency policy.

Proof of income provided with affidavit

When an applicant reports income, but is unable to provide proof of that income, document the situation in Crossroads by selecting "Proof provided with affidavit" from the drop-down list of proofs and having the applicant sign the related affidavit. For more information about documenting proof provided by affidavit, refer to Attachment 1. This documentation should <u>not</u> be used for individuals who forgot to bring proof of income.

Legitimate situations where proof of income may be lacking include when an individual:

- is a victim of theft, loss, or disaster,
- is homeless,
- is a migrant farm worker,
- has had to flee from a high-risk situation (i.e. battered women/children or refugee) and subsequently left behind all proof of income, and/or
- is paid in cash and has an employer(s) who will not document on paper the applicant's income.

Zero Income

WIC defines a family (economic unit) as a group of related or unrelated persons sharing financial and other resources. Applicants declaring a zero income should be asked to describe their living circumstances and how they obtain basic living necessities such as food, shelter, medical care and clothing. Sources of income such as withdrawals from savings, child support, or assistance from sources not living in the economic unit, should be reviewed. If no income is revealed after reviewing all potential sources, document zero income. For more information about documenting zero income refer to Attachment 1. In cases where it is established that an individual is living with minimal or no resources, staff should offer information on sources of assistance.

■ Verification Of Income

In cases where the documentation of income is questionable, staff should attempt to verify the documentation. Verification is a process whereby the validity of the documents presented is checked through another source e.g. employer verification of wages, or local DSS office verification.

Changes In Income During A Certification Period

Participants are not required to report income changes during the certification period. In certain situations; however, a reassessment of income eligibility is required, but only when there are more than 90 days before the expiration of the participant's certification period.

■ Required Income Assessment During A Certification

If more than 90 days remain in the current certification period, local agency staff must reassess income of a participant if:

- the local agency has received credible complaints about the participant's income eligibility;
- the local agency receives information indicating that the participant's household income has changed; and/or
- a participant voluntarily reports a change in income.

In these situations, staff should contact the participant immediately and schedule an appointment for a reassessment of income eligibility for the individual and all members of the household on WIC.

■ Participant Is Found To Be No Longer Income Eligible During A Certification If a participant is no longer income eligible based on a reassessment of income, the participant must be informed of the ineligibility and issued the "No Longer Eligible/Termination Due" notification within 15 days of the reassessment. Once the notification is issued, benefits are provided to the participant for up to 15 days. Future benefits are voided and the participant is terminated from the NC WIC Program. Refer to Chapter 6D for information on participant notifications.

NOTE: Regardless of the time remaining in a certification period, a WIC participant previously found to be adjunctively eligible cannot be disqualified during a certification solely because they or certain family members no longer participate in Medicaid, TANF (Work First), or FNS (Food Stamps). These participants may only be disqualified after their income eligibility has been reassessed for adjunctive eligibility through another program or through determining gross income of the economic unit.

(Blank Page)

Documenting Income Eligibility in Crossroads

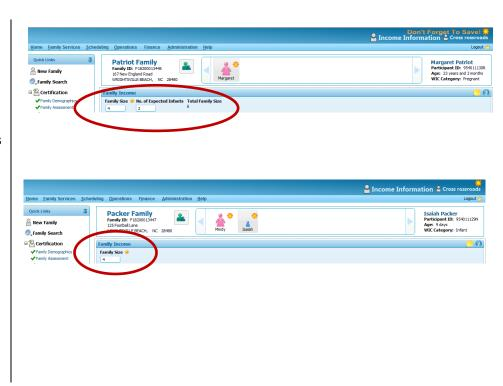
The Income Information screen is a family screen. It can be completed with any family member selected in the carousel. Total Family Size is used to determine the Eligibility Guideline Amount. There are three ways to document income eligibility in Crossroads: 1) Adjunctive eligibility; 2) Full income screen; and 3) Zero income declaration. Documenting self-reported adjunct program participation is **mandatory** for federal reporting requirements. It must be collected even if the participant is not proven adjunctively eligible for WIC.

Below are the required steps for each process. The steps begin after a Family has been added and the user has navigated to the **Income Information** screen in the Certification section of Quick Links.

Adjunctive Eligibility

Step One: Family Size

- Enter the number of members in the family in Family
 Size.
- Enter the number of expected infants in No. of Expected Infants, if applicable
- The values for Family Size and No. of Expected Infants are combined to indicate the Total Family Size.



Step Two: Self-Reported Adjunct Program Participation

- Within the Family Adjunct Participation grid, select all programs that the participant or parent/guardian/caretaker self-reports participating in (if any) for each family member that is participating in WIC.
- An "
 " (for "self-reported") is displayed.

Family Income				<u> </u>
Family Size 🚖				
Family - Adjunc	t Participation			
Tallin, 7 tajali	SNAP	Medicaid	TANF	School Lunch
Mindy Packer	☑ s	☑ s		
Isaiah Packer	☑ ⑤	☑ s		

Note: SNAP = Food and Nutrition Services (FNS) Program (Food Stamps)

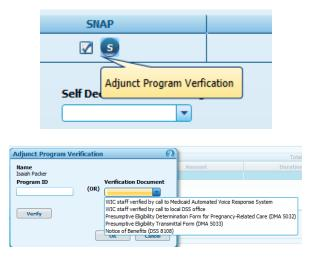
TANF = Work First

Step Three: Verify Adjunct Program Participation

For at least one program selected, do the following:

- Click the Adjunct Program Verification button to display options to document how adjunct eligibility is verified. The Adjunct Program Verification screen displays.
- Click Verify to use Online Verification (OLV) OR select a Verification Document.
- Click **OK** to process the screen. You are returned to the Income Information screen. If adjunct program participation is verified, a is displayed instead of an and a green check mark displays under **Family Eligible** and/or next to the participant's name in the **Family Adjunct Participation** box. It varies depending on the program selected and whether eligibility is conferred to the entire family.

Note:



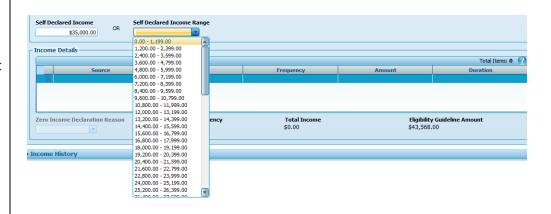
Medicaid: If a Pregnant Woman or Infant is eligible, the entire family is eligible.

SNAP: If any member of the family is eligible, the entire family is eligible.

Family Size Family Eligible 4 Family - Adjunct Participation SNAP Medicaid TANF School Lunch Mindy Packer SShap Medicaid Isaiah Packer SShap Medicaid TANF School Lunch Isaiah Packer SShap Medicaid TANF School Lunch Isaiah Packer SShap Medicaid TANF School Lunch Isaiah Packer SShap Medicaid

Step Four: Complete Self Declared Income/Range

- Enter a Self Declared Income (Dollar amount) or select
 a Self Declared Income Range from the drop down
- If the green check mark does not display, continue to the instructions for Full Income Screen below.
- Click Save. A status message displays indicating success and you are navigated to the next screen in the process, Health Information.



Full Income Screening

The Income Detail grid is required if family eligibility is not determined by Adjunct Program Participation Income.

Step One: Family Size

- Enter the number of members in the family in Family
 Size.
- Enter the number of expected infants in No. of Expected Infants, if applicable
- The values for Family Size and No. of Expected Infants are combined to indicate the Total Family Size.

Step Two: Self-Reported Adjunct Program Participation

- Within the Family Adjunct Participation grid, select all programs that the participant or parent/guardian/caretaker self-reports participating in (if any) for each family member that is participating in WIC.
- An "

 " (for "self-reported") is displayed.







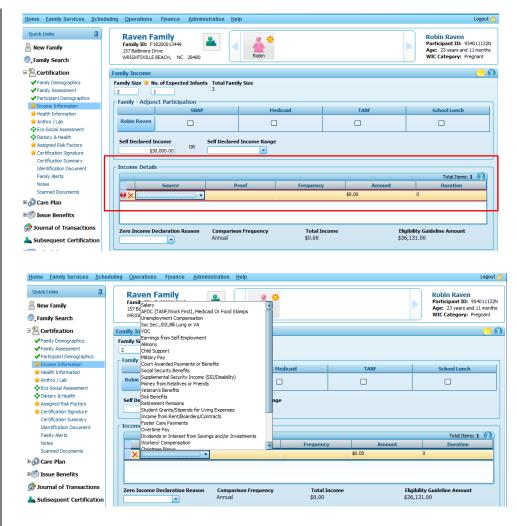
Note: SNAP = Food and Nutrition Services (FNS) Program (Food Stamps)

TANF = Work First

Step Three: Income Details

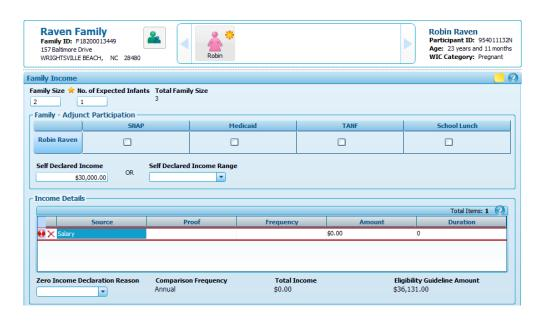
Within the **Income Details** grid, enter a row of information for <u>each</u> income source associated with the family <u>until all</u> <u>applicable income</u> is reported by doing the following:

 Click on the Source column header and select a source of income from the drop down menu.

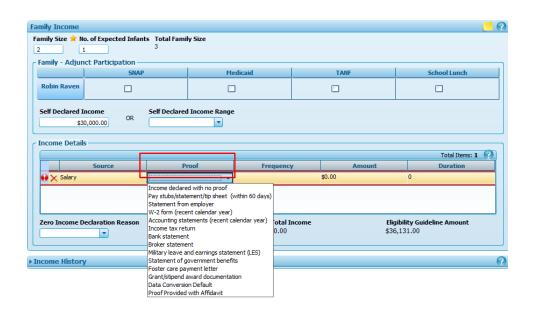


Drop Down Menu for Source of Income

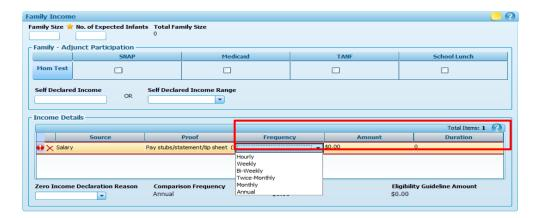
Select the **Proof**. When no proof exists, choose "Proof Provided with Affidavit." See **Step Four** below.

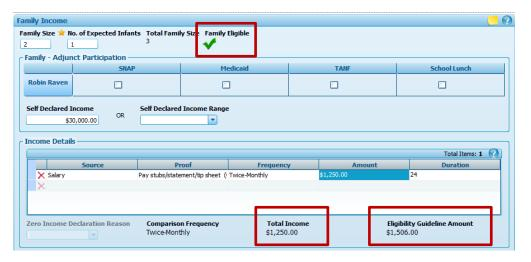


 Click on the **Proof** column header and choose a proof of income from the drop down menu.



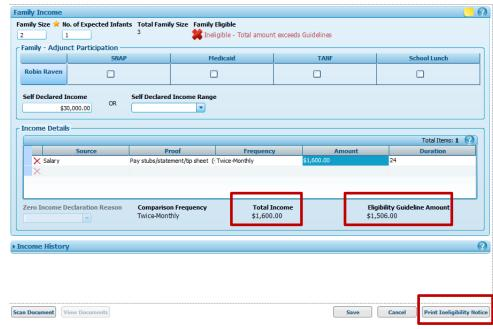
- Select the Frequency, enter the Amount and enter the Duration by clicking on the header and choosing from the drop down menu.
- Comparison Frequency is adjusted to annual when more than one income frequency exists for a family.
 Exception: hourly is included in weekly income.
- Total Income is calculated by the system and compared to the Eligibility Guideline Amount.
- If the **Total Family Income** is less than or equal to the **Eligibility Guideline Amount**, the family is income eligible. A green check mark displays at the top of the screen.





Family Eligible

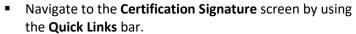
- If the Total Family Income is greater than the Eligibility Guideline Amount, the **Applicant Ineligible** icon (**) displays at the top of screen indicating the family is not income eligible.
- Print the Ineligibility Notice.
- Click Save. The system refreshes and you are navigated to the next screen in the process.



Family Ineligible- Total amount exceeds Guidelines

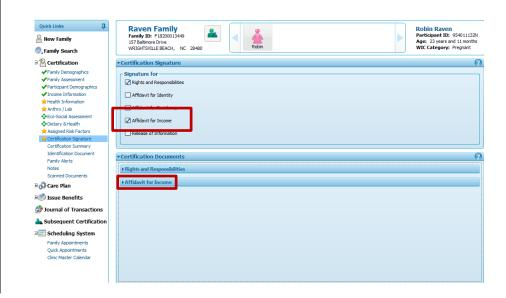
Step Four: Income Declared with No Proof (if applicable)

- When no proof exists, choose "Proof Provided with Affidavit."
- Click Save. The system refreshes and you are navigated to the next screen in the process.




 Choose the Affidavit for Income checkbox. The Affidavit for Income appears in the Certification Documents grid.



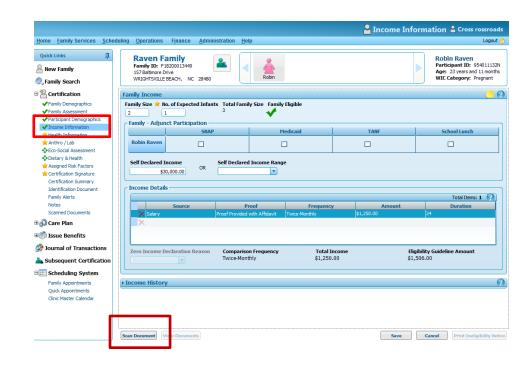


- Print the affidavit; complete the Reason for Lack of Proof of Income.
- Have the participant/parent/guardian/caretaker sign the affidavit.
- See the Interim WIC Program Manual, Chapter 6B, Section 5, pages 15-16 for acceptable reasons for No Proof.





 Return to the Income Information screen and choose the Scan Document button to scan the affidavit back into the system.



Zero Income Declaration

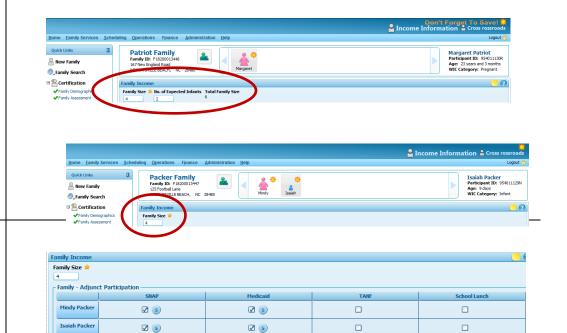
The **Zero Income Declaration Reason** field is required when the family reports zero income and Adjunctive Income Eligibility cannot be verified. For more information about Zero Income Declaration, see the WIC Program Manual, Chapter 6B, Section 5, page 16.

Step One: Family Size

- Enter the number of members in the family in Family
 Size.
- Enter the number of expected infants in No. of Expected Infants, if applicable
- The values for Family Size and No. of Expected Infants are combined to indicate the Total Family Size.

Step Two: Self-Reported Adjunct Program Participation

- Within the Family Adjunct Participation grid, select all programs that the participant or parent/guardian/caretaker self-reports participating in (if any) for each family member that is participating in WIC.
- An "S" (for "self-reported") is displayed.



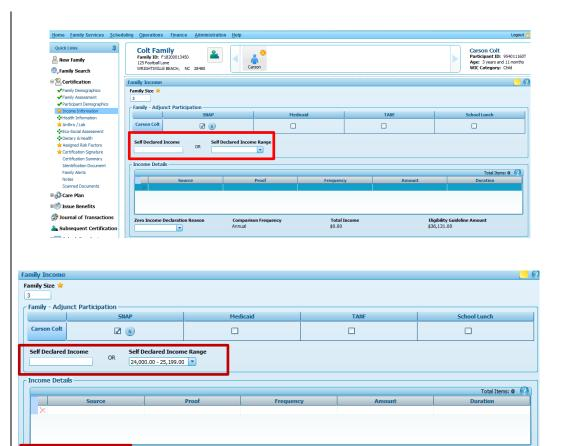
Note: SNAP = Food and Nutrition Services (FNS) Program (Food Stamps)

TANF = Work First

Eligibility Guideline Amount \$36,131.00

Step Three:

- Leave the Self Declared Income and Self Declared Income Range fields and the Income Details grid blank.
- Note that the Zero Income Declaration Reason field is disabled if an entry appears in the Self Declared Income or Self Declared Income Range fields.



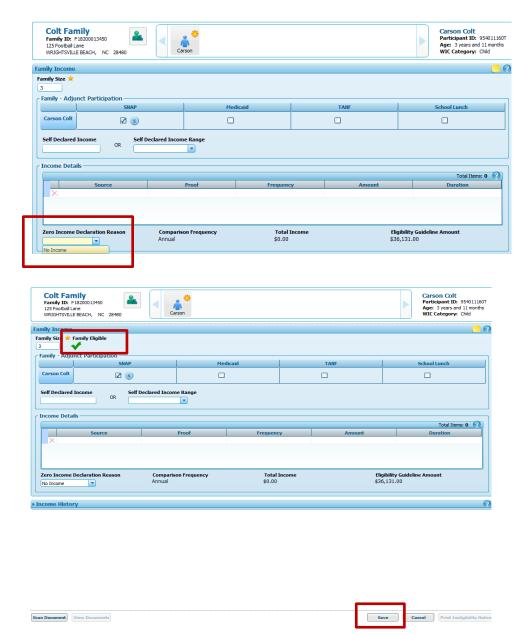
Zero Income Declaration Reason is disabled if an entry appears in the **Self Declared Income** or **Self Declared Income** Range fields

Total Income

NC WIC Program Manual October 2014

Zero Income Declaration Reason

- Select "No Income" from the Zero Income Declaration Reason drop down list box.
- A green check ✓ mark displays at the top of the screen.
- Click Save. A status message displays indicating success and you are navigated to the next screen in the process.




(Blank page)

Income Eligibility Guidelines

Once the size and gross income of the economic unit have been determined and documented, staff use the Federal poverty guidelines included in the chart below to determine income eligibility. The guidelines are published by the U.S. Department of Health and Human Services (DHHS).

185% of Federal Poverty Guidelines (Effective June 2, 2025)						
Size of		Maxin	num Gross In	um Gross Income		
Economic Unit	Annual	Monthly	Twice Monthly	Bi-Weekly	Weekly	
1	\$28,953	\$2,413	\$1,207	\$1,114	\$557	
2	39,128	3,261	1,631	1,505	753	
3	49,303	4,109	2,055	1,897	949	
4	59,478	4,957	2,479	2,288	1,144	
5	69,653	5,805	2,903	2,679	1,340	
6	79,828	6,653	3,327	3,071	1,536	
7	90,003	7,501	3,751	3,462	1,731	
8	100,178	8,349	4,175	3,853	1,927	
9	110,353	9,197	4,599	4,245	2,123	
10	120,528	10,044	5,022	4,636	2,318	
11	130,703	10,892	5,446	5,028	2,514	
12	140,878	11,740	5,870	5,419	2,710	
13	151,053	12,588	6,294	5,810	2,905	
14	161,228	13,436	6,718	6,202	3,101	
15	171,403	14,284	7,142	6,593	3,297	
16	181,578	15,132	7,566	6,984	3,492	
	For each additional member of economic unit, add:					
	+\$10,175					



What Counts Toward Gross Income For WIC Program Eligibility

Counts Towards Gross Income

- salaries, wages, commissions, fees, tips
- overtime pay
- earnings from self-employment
- dividends or interest from savings, stocks, bonds, other investment income, or net rental income
- public assistance or welfare payments
- unemployment compensation
- alimony and child support payments
- military allotments including re-enlistment bonuses, jump pay, and uniform allowance (refer to the other side for more information on military income as indicated on military leave and earning statements)
- Social Security benefits
- Veterans Administration benefits
- Supplementary Security Income (SSI) benefits (includes disability)
- retirement and pension payments
- workers compensation
- student grants/stipends paid to the student for living expenses
- Christmas bonuses, prize winnings, lottery winnings
- money received from individuals not living in the household
- cash income including but not limited to cash amounts received or withdrawn from any source including savings, investments, trust accounts, and other resources which are readily available to the family
- foster care payment

DOES NOT Count Towards Gross Income

- money earned by children for baby-sitting, lawn mowing and other such tasks.
- military housing benefits (on-base or off-base).
- cost of living allowance for military personnel on duty outside of the contiguous 48 states (OCONUS COLA).
- mandatory salary reduction amount for military service personnel which is used to fund the Veteran's Educational Assistance Act.
- value of in-kind benefits.
- short term, non-secured loans
- value of Earned Income Tax Credit (EITC) refund/payment.
- value of any child care payments
 - made under section 402(g)(1)(E) Social Security Act
 - provided or paid for under the Child Care and Development Block Grant Act.
- the value of assistance to children or families under the:
 - National School Lunch Act.
 - Child Nutrition Act of 1966.
 - Food Stamp Act of 1977.
- payments to volunteers under:
 - Title I (VISTA) and Title II (RSVP, foster grandparents, and others) of the Domestic Volunteer Service Act of 1973
 - Section 8 (b) (1) (B) of the Small Business Act (SCORE and ACE).
- payments/reimbursements received under any of the following Acts:
 - Job Training Partnership Act
 - Low Income Energy Assistance Act
 - Disaster Relief Act of 1974
 - Carl D. Perkins Vocational Education Act
 - Old Age Assistance Claims Settlement Act
 - Cranston-Gonzales National Affordable Housing Act
 - Housing and Community Development Act of 1987.
 - Uniform Relocation Assistance and Real Property Acquisition Policies Act of 1970
 - Agent Orange Compensation Exclusion Act
 - Economic Stimulus Act of 2008
- student financial assistance received from any program funded in whole or part under:
 - Title IV of the higher Educational Opportunity Grant,
 - State Student Incentive Grants,
 - National Direct College Student Loan,
 - PLUS
 - College Work Study and Byrd Honor Scholarship programs.
- Government stimulus pay (CARES ACT, American Rescue Plan)
- Filipino Veterans Equity Compensation Fund payments
- other exclusions listed in 7CFR 246.7(d)(iv)

Military Leave & Earnings Statement (LES)

Military Leave & Earnings Statement (LES)				
Туре	Description	Counts as Income for WIC**		
BAH	BASIC ALLOWANCE FOR HOUSING	NO		
BAS	BASIC ALLOWANCE FOR SUBSISTENCE	YES		
BASE	BASE PAY	YES		
CARSEA	CAREER SEA PAY	YES		
CEFIP	CAREER ENLISTED FLYER INCENTIVE PAY	YES		
CIP	COMBAT RELATED INJURY AND REHAB PAY	NO		
CLOTHING	CLOTHING ALLOWANCE	YES*		
CMAI	CIVILIAN CLOTHING MAINTAINANCE ALLOWANCE	YES*		
COLA	COST OF LIVING ALLOWANCE	YES		
FDP	FOREIGN DUTY PAY	YES		
FLPP	FOREIGN LANGUAGE PROFICIENCY PAY	YES**		
FLY	FLY PAY	YES		
FSA	FAMILY SEPARATION ALLOWANCE	YES**		
FSH	FAMILY SEPARATE HOUSING	NO		
FSSA	FAMILY SUBSIST SUPPLEM ALLOWANCE	NO		
HDIP	HAZARDOUS DUTY INCENTIVE PAY	YES**		
HDP	HARDSHIP DUTY PAY	YES**		
HDP-L	HARDSHIP DUTY PAY - LOCATION	YES**		
HDP-M	HARDSHIP DUTY PAY - MISSION	YES**		
HFP / IDP	HOSTILE FIRE PAY / IMMINENT DANGER PAY	YES**		
JUMP	JUMP PAY	YES		
OCONUS COLA	OVERSEAS CONTINENTAL U.S.	NO		
OHA	OVERSEAS HOUSING ALLOWANCE	NO		
OLA	OVERSEAS LIVING ALLOWANCE	NO		
SAVE	A CALCULATED DIFFERENCE IN GRADE PAY	YES*		
SBP	MILITARY SURVIVOR BENEFITS PLAN	YES		
SDAP	SPECIAL DUTY ASSIGNMENT PAY	YES**		
SEA PAY	CAREER SEA PAY	YES		
SEB	SERVICE MEMBER ENLISTMENT BONUS	YES*		
SEP	SEPARATION PAY	YES		
SPEC	SPECIAL FORCES	YES		
SRB or SRBP	SELECTIVE RE-ENLISTMENT BONUS PAYMENT	YES*		
TDY	TEMPORARY DUTY	YES		
TLA	TEMPORARY LODGING ALLOWANCE	NO		
REBATE	REBATE	NO		

For information about other types of income that appear on the LES, go to: https://www.dfas.mil/militarymembers/payentitlements/aboutpay/.

* use 1/12th the amount listed when using monthly income to determine income eligibility

** If determined to be combat pay, exclude from calculation of gross income. Refer to Section 4 for more

information on combat pay and determination of gross income.

Chapter 6C Certification/Participation-Nutrition Assessment

Table of Contents

This chapter describes policies and procedures related to the nutrition assessment process used to determine an individual's nutrition status, including nutrition eligibility for WIC, and to develop the plan of nutrition care.

Section 1.	 Nutrition Assessment And Care Plan Frequency of Nutrition Assessment Sources of Nutrition Assessment Information Categories of Nutrition Assessment Information Establishing Nutrition Risk Eligibility for WIC Summarizing the Participant's Nutrition Status Developing the Care Plan Documenting the Nutrition Assessment and Care Plan
Section 2.	Anthropometric Data Collection
Section 3.	Bloodwork Requirements Minimum Requirements Timing of the Bloodwork Medical Exceptions to Bloodwork Requirements Refusal to have Bloodwork Completed Documentation of Bloodwork
Section 4.	Staff Who May Determine Nutrition Eligibility for WIC
Section 5.	Temporary Eligibility for Pregnant Women
Section 6.	Immunization Screening and Referral
Section 7.	WIC's Role in Lead Testing and Referral

Attachments:

Attachment 1. WIC Program Exchange of Information Form (DHHS 3492)

Attachment 2. WIC Nutrition Risk Criteria

- Appendix A: Medical Conditions Risks 341 363
- Appendix B: Inappropriate Nutrition Practices for Women Risk 427
- Appendix C: Inappropriate Nutrition Practices for Infants Risk 411
- Appendix D: Inappropriate Nutrition Practices for Children Risk 425

Attachment 3. Procedures for Measuring and Weighing

- Measuring Recumbent Length
- Measuring Standing Height
- Weighing Infant Scale
- Weighing Standing Scale

Required Local Agency Written Policies and Procedures

• Each local agency must have a written protocol for immunization screening and referral. (page 18)

Nutrition Assessment and Plan of Care

The nutrition assessment process determines an individual's nutrition status, including nutrition eligibility for WIC, and provides the framework for developing an individual's plan of nutrition care.

■ Frequency Of Nutrition Assessment

A nutrition assessment must be completed and a plan of nutrition care developed for each applicant/participant at each certification and at the following intervals:

- Infants must receive a nutrition assessment at five to seven months after birth.
- Breastfeeding postpartum women must receive a nutrition assessment at five to seven months after delivery.
- Children must receive a nutrition assessment at mid-certification, i.e., five to seven months after certification.

■ Sources Of Nutrition Assessment Information

Information required for the nutrition assessment may be collected from a variety of sources including the applicant/participant/parent/guardian/caretaker (i.e. self-report), the local agency, a private health care practice, and/or other type of health care facility.

Regardless of the source of information, it must be documented in the individual's health record in the Crossroads system. Written information obtained from outside the local agency must be scanned and saved in the applicant's/participant's record in the Crossroads system. Examples of this type of information include a "WIC Program Exchange of Information" (Refer to Attachment 1), a WIC or physician's prescription form, and written correspondence (e.g. memo, letter, discharge summary).

Information obtained from the applicant/participant/parent/guardian/caretaker is done through an interview process. To facilitate this process, staff may choose to use a questionnaire the client completes prior to the nutrition assessment interview. Client-completed questionnaires are not required to be retained.

■ Categories Of Nutrition Assessment Information

To complete a nutrition assessment, staff must collect information in each of the following categories.

- Anthropometric Information. This information is collected to assess growth and physical development of infants and children and prenatal weight gain and weight status of women. Refer to Section 2 for more guidance on requirements for anthropometric data collection. Documented under the Anthro/Lab quick link.
- **Biochemical Information.** This information is collected to assess blood serum indicators of nutrition risk, such as iron status and lead levels. Refer to Section 3 for

details about requirements for biochemical data collection. Documented under the Anthro/Lab quick link.

- **Breastfeeding Status**. This information is collected to assess breastfeeding history, healthcare provider recommendations, mother's breastfeeding goals.
- Clinical/Health History/Disease Status. This information is collected to assess medical and clinical indicators of nutrition risk, health history and disease status. Health and disease conditions are evaluated for nutrition-related consequences. This information is documented under the Health Information quick link. Clinical information that is assessed includes but is not limited to:
 - For pregnant and postpartum women: pregnancy-related conditions, history of pregnancies and birth outcomes, presence of medical conditions, use of substances (tobacco, alcohol, drugs), use of medications (e.g., prescription, over-the-counter, herbal supplements), oral health status, and depression.

 Note: Local agencies must maintain a current list of local health and mental health resources for referral for diagnosis and treatment of maternal depression.
 - For infants and children: presence of medical conditions, use of medications (e.g., prescription, over-the-counter, herbal supplements), immunization status and oral health status. Refer to Section 6 for information on immunization screening requirements in WIC.
 - Dietary and Physical Activity Behaviors. This information is collected to assess dietary and physical activity behaviors which may be indicative of nutrition risk. Behaviors that are assessed include but are not limited to usual eating or feeding pattern, fruit and vegetable consumption, type of milk/beverages consumed, frequency of physical activity, and amount of TV time. The information is documented under the Dietary & Health and Eco-Social quick links in the Crossroads system.
 - **Eco-social Information**. This information includes eco-social behaviors and conditions which may indicate nutrition risk. Eco-social information that is assessed includes but is not limited to household composition, food security, working appliances for food preparation and source of drinking water, homelessness, and migrancy status. The information is documented under the Family Demographics, Family Assessment and Eco-Social quick links in the Crossroads system.

■ Establishing Nutrition Risk Eligibility For WIC

Identification of WIC nutrition risk criteria. Staff must identity all applicable WIC nutrition risk criteria for each participant at each certification/subsequent certification. Refer to Attachment 2: "WIC Nutrition Risk Criteria" for a list of all risk factors used to determine nutrition eligibility. The Assigned Risk Factors quick link lists the system identified risk factors and allows the CPA to add additional risk codes based on the interview, observation and assessment performed.

■ Summarizing The Participant's Nutrition Status

Staff must organize, integrate, and synthesize the information gathered during the nutrition assessment process in the creation of the Care Plan.

Summary of nutrition status/Nutrition Assessment. Staff must write a brief statement in the Care Plan Summary quick link Nutrition Assessment container which summarizes the findings of the nutrition assessment, including problems and potential problems.

■ Developing The Care Plan

Based on the summary of nutrition problems and potential problems, staff must work with the participant to establish a nutrition plan of care. Consideration must be given to the participant/parent/guardian/caretaker education, understanding of nutrition principles, beliefs, skills, cultural practices, family and social environment resources, access to food and health care services, and stage of readiness to make changes in behaviors for her/himself or her/his family. The required components of a nutrition plan of care are:

- Goals. A goal is intended to be a specific change a client is willing to make to improve a nutrition or physical activity habit or behavior. They generally are one or two actions the participant/parent/ guardian/caretaker establishes or agrees to, that s/he will do to achieve the desired health outcome(s). The goals are documented in the Maintain Goals quick link under Care Plan. Goals can be Family Goals or Individual Goals. Goals should be relevant, achievable, measurable, and realistic.
- Nutrition education. Nutrition education should be related to the goals and any required nutrition education. Nutrition education is documented using the Nutrition Education quick link under Care Plan. Refer to Chapter 5 for information on required nutrition education topics.
- **Breastfeeding support.** The issuance of a breast pump and/or breastfeeding aid should be related to the goals, identified nutrition problems/potential problems and/or health needs.
- Referrals. Referrals to other health, welfare and social services should be made to help meet additional needs and assist in improving health and achieving positive health outcomes. Referrals should also be related to the goals, identified nutrition problems/ potential problems and health needs, and documented in the participant's record. Referrals are documented on the Referral Program screen when the agency/ service to which the participant is being referred can be chosen from this screen. Otherwise, the referral must be documented as a note in the Nutrition Assessment section on the Care Plan Summary screen.

Note: To update information about any programs or services accessible on the Referral Program screen, the local agency should contact their Regional Nutrition Consultant and provide information about the changes needed.

- Required referrals. WIC staff must provide written information at certifications or subsequent certifications to adult participants and adult individuals applying for the WIC Program for themselves or on behalf of others about the Medicaid Program including information regarding income limits according to family size if they have a family income that appears to be below the monthly income limit and are not currently receiving Medicaid. Additional information about Medicaid can be found at https://dma.ncdhhs.gov/medicaid.
- WIC food package. The food package prescribed should reflect the participant's nutritional needs and cultural practices.
- **Follow-up.** Follow-up should include a specific timeframe and purpose/action and should be related to the goals, referrals, and health needs.

■ Documenting The Nutrition Assessment And Care Plan

Staff is required to document the nutrition assessment and care plan in the client's health record in the Crossroads system.

A primary purpose of documentation is to assure continuity of care by communicating information among health care providers about a participant's nutrition status. Another purpose of documentation is to serve as a legal record of services provided. Documentation must be clear in the Crossroads system. Use abbreviations consistent with the local agency's approved abbreviation list. Errors must be corrected using an additional entry in the care plan in the Nutrition Assessment Area beginning with the text "Additional data or correction to data entered on [date of previous entry]". These documentation practices are critical should the record ever be needed for a legal procedure/action.

Anthropometric Data Collection

Staff must comply with Program policies for the type of anthropometric data that is collected, when data is collected, the type of medical equipment used, and procedures staff use to weigh and measure individuals.

■ Anthropometric Data Requirements

Both weight and height/length must be collected at each certification for all participant categories. This information may be obtained through weighing and measuring at the time of certification, from documentation in the Crossroads system, or through written referral information from a health care provider. Anthropometric data used for certification must not be more than 60 days old at the time of certification.

The following additional requirements apply:

For Pregnant women	 Weight and height data must be collected <u>during</u> pregnancy. At least two weights must be collected during pregnancy and documented in the Crossroads system appropriate for the woman's pre-pregnancy BMI.* Note: Only one weight is required if the woman is certified at 37 weeks or greater gestation.
For Postpartum and Breastfeeding women	 Weight and height data must be collected <u>after</u> pregnancy. All Postpartum and Breastfeeding women must have a pre-pregnancy weight collected.* Weight and height data must be collected at the mid-year assessment of postpartum breastfeeding women.
For Infants and Children	 The expected rate of weight gain must be determined for: infants and children with a recent history of poor growth (e.g., inadequate weight gain, a decrease in weight-for-age, a decrease in length/height-for-age within the past year) and any infant or child for whom the clinician determines it necessary, Crossroads calculates incremental gains Parental BMI must be assessed for: infants at either the initial or the 5-7 month nutrition assessment, or children 12-24 months of age when added to the Program (i.e. they were not certified for WIC as infants), and any child for whom the clinician determines it necessary.

* Pre-pregnancy weight may be obtained through participant self-report, documentation in the Crossroads system, or written referral information from a health care provider. In cases when a woman's pre-pregnancy weight cannot initially be determined through any of these methods, it is required to obtain a pre-pregnancy weight. Staff should ask the participant probing questions related to her weight prior to pregnancy compared to her current weight (e.g., How do you think your weight has changed since you became pregnant?; How has your appetite changed since you became pregnant? How do your clothes fit now compared to before you became pregnant? etc.) and come to a mutual decision with the participant to identify a pre-pregnancy weight. As always, staff should use their professional judgment when making these decisions.

■ Anthropometric Medical Equipment

Medical equipment (i.e., scales and measuring boards) used by local agency staff to obtain anthropometric data is subject to specific purchasing requirements, must meet certain specifications, and must be routinely maintained to assure accurate measurements. Refer to Chapter 12 for additional guidance pertaining to purchasing medical equipment.

Specifications for Medical Equipment

• Scales (weight). There are two types of scales, double beam balance and digital. A double beam balance scale has both a main and a fine weight, adjusts manually; has engraved beam graduations, has a tare (zero) adjustment, and has a precise heavyduty lever system with heat-treated pivots (no spring system). A digital scale has a load cell(s) and a digital read-out. For both types of pediatric scales, the weighing tray and surface should be able to be sanitized.

Specifications for both beam balance and digital scales are:

- Infant scales: a minimum increment of 10 grams or ½ ounce and a maximum weight of at least 20 kilograms or 40 pounds
- Adult scales: a minimum increment of 100 grams or ½ pound

• Infantometers and Stadiometers (length/height)

- Infant Board (Infantometer). These boards should be constructed to resist
 warping and have surfaces that can be sanitized. They should have a moveable
 foot board and a fixed right-angle head board. Length should be indicated by
 fixed and measured increments on the board.
- Adult Board (Stadiometer). These boards should have a moveable right-angle head board which indicates the height using fixed, measured increments. Wall-mounted boards must be installed on a stationary wall (e.g., not on a door) and in such a manner to avoid base board molding and/or carpeted floors which can impact the measurement accuracy.

Minimum Specifications.

Infantometer and Stadiometer minimum increments: 0.1 centimeter or 1/8 inch Stadiometer minimum height: 190.5 centimeters or 75 inches

- Maintenance of Clinic Scales. Scales used to obtain anthropometric data must be "zero adjusted", tested for accuracy, and calibrated when found to be inaccurate.
 - **Zero adjustment** of balance beam scales should be done after each measurement and each time the scales are moved. Digital scales make this adjustment automatically.
 - Testing for accuracy of scales must be done annually. This can be accomplished by requesting services in writing to the North Carolina Department of Agriculture. The request should include a contact person at the local agency, when the service is needed and the site/location of each clinic scale that needs to be tested. An inspector will contact the local agency to provide this service free of charge.

North Carolina Department of Agriculture Standards Division, Measurement Section Mail Service Center 1050 Raleigh, NC 27699-1050

Local agency staff must retain the receipt from this testing. Any rejected scales which do not meet the testing standards must be removed from service immediately.

Calibration of scales is required only when the result of the annual accuracy testing
of scales indicates that it is necessary. This can be accomplished by contacting a
medical equipment company or scale technician in your area or the medical
equipment manufacturer. The North Carolina Department of Agriculture does not
provide this service.

■ Procedures For Weighing And Measuring

Staff who weigh and measure individuals must be trained and must follow standard procedures. For standard procedures that must be used when weighing and measuring, refer to Attachment 3. Ensure the area established is designed to maintain the rights of applicants or participants in a manner that does not compromise privacy, dignity and confidentiality. Refer to chapter 16 for information related to confidentiality.

(Blank Page)

Bloodwork Requirements

WIC requires that a hemoglobin (hgb.) or hematocrit (hct.) be completed to screen for iron deficiency anemia. To meet this requirement, WIC Programs should align their efforts with the Centers for Disease Control and Prevention (CDC) guidelines for bloodwork testing of infants, children, and pregnant and postpartum women. The flexibility of these guidelines allows WIC to coordinate with other health programs serving WIC applicants/participants and to minimize repetitive, costly and invasive blood testing procedures. Results of tests performed outside the agency may be used, or WIC agencies may perform the bloodwork test themselves at no charge to the applicant/participant.

■ Minimum Requirements

The bloodwork requirements for WIC (which are based on CDC guidelines) are summarized in the following table.

Participant Category / Age at Certification	Blood work Requirements		
WOMEN	Blood work Requirements		
Pregnant	Bloodwork must be performed at the earliest opportunity during current pregnancy.		
Postpartum non-breastfeeding	Bloodwork must be performed after pregnancy ends (ideally 4-6 weeks after pregnancy ends).		
Postpartum breastfeeding: Delivery to 6 months postpartum	Bloodwork must be performed after delivery (ideally 4-6 weeks after delivery).		
Postpartum breastfeeding: 6 months to 12 months postpartum	Additional bloodwork is not required if performed since delivery (<i>and results are available to the WIC Program.</i>) Otherwise, bloodwork is required.		
INFANTS / CHILDREN			
less than 9 months of age	Bloodwork is not required.		
9 months through 23 months of age	Bloodwork must be performed between 9-12 months of age** and again 6 months later (ideally around 15-18 months of age).		
	** A blood test performed before 9 months of age may be appropriate on a case-by-case basis (e.g., preterm, early term or low birth weight infant not fed iron-fortified formula).		
24 months to 60 months of age	Bloodwork is required annually beginning at 24 months of age unless the previous test indicates a hemoglobin less than 11.1 gms or a hematocrit less than 33%. When hemoglobin is less than 11.1 gms or a hematocrit is less than 33%, a blood test must be performed at 6 month intervals until the hemoglobin is equal to or greater than 11.1 gms or the hematocrit is equal to or greater than 33%.		

■ Timing Of The Bloodwork

There is considerable flexibility in the schedule for blood tests used for WIC certifications. Depending on the situation, blood tests may be performed prior to; the same day as; or up to 90 days after the date of certification.

- The result of a blood test performed <u>prior to the date of certification</u> may be used for women when the result reflects the woman applicant's category, meaning the test must have been taken for a pregnant woman during pregnancy and for a postpartum or breastfeeding woman after the end of her pregnancy; or for infants and children, conforms to the anemia screening schedule as outlined in the previous table.
- The result of a blood test performed on the <u>same day as certification</u> may be used for any participant.
- For pregnant, postpartum breastfeeding and postpartum non-breastfeeding women, and for children; the hematological test may be <u>deferred for up to 90 days after the date of certification</u> when the individual has at least one qualifying nutritional risk factor present at the time of certification.

If no qualifying risk factor is identified at certification, then a hematological test for anemia (hgb/hct) must be performed or obtained from referral sources to complete the eligibility determination. The one exception to this requirement is pregnant women who are certified with temporary eligibility (nutrition risk criterion 503) since these women may be certified for up to 60 days without an evaluation of nutrition risk. Refer to Section 5 for more information on temporary eligibility of pregnant women.

NOTE: The nutrition risk criteria 401or 428 may not be used unless bloodwork is completed.

Staff must make every effort to collect bloodwork that has been deferred for up to 90 days after the date of certification. If the participant/parent/guardian/caretaker does not provide the bloodwork information or have the bloodwork performed by the local agency, staff should not withhold Program benefits or terminate the participant from the Program because the participant does have a nutritional risk condition that makes him/her eligible for participation.

■ Medical Exceptions To Bloodwork Requirements

Hemoglobin/hematocrit tests are not required if an individual has a medical condition (e.g., hemophilia, fragile bones, a serious skin disease) for which the procedure of collecting a blood sample could cause harm to the applicant/participant. Others for whom the test is not required include individuals for whom the test could cause unnecessary physical burden if they were required to visit the local WIC agency to provide a blood sample (e.g., they are medically confined to bed).

In cases where a medical condition precludes obtaining a blood test, scan and save the physician's documentation of the medical condition in the Crossroads system. If the medical condition is treatable, obtain the physician's documentation of the medical condition at each certification. If the medical condition is lifelong, then document the situation only once.

Local agency staff should make every effort to obtain referral medical data, including hematocrit/ hemoglobin data, from the individual's health care provider.

■ Refusal To Have Bloodwork Completed

For whatever reason, including religious reasons, the participant/parent/guardian/caretaker may refuse to provide test results or to allow the local agency to do the blood test. When this situation occurs, staff should certify the individual and document in Crossroads that the participant/parent/guardian/ caretaker refused to provide results or to allow the blood test. Staff must document refusal to have bloodwork completed in the Crossroads system at each recertification.

NOTE: The nutrition risk criteria 401 or 428 may not be used unless blood work is completed.

■ Documentation Of Bloodwork

Staff must document the actual date of the blood test, the test results and the source of measures in the Crossroads system.

(Blank Page)

Staff Who May Determine Nutrition Eligibility For WIC

Nutrition eligibility for the WIC Program must be determined by a competent professional authority.

■ Competent Professional Authority (CPA)

A competent professional authority is an individual authorized to determine nutrition risk eligibility and prescribe a food package for the WIC Program. A CPA may be a nutritionist, registered dietitian, dietetic technician registered (DTR), registered nurse, nurse practitioner, physician assistant, or physician. A CPA shall determine if a person is at nutritional risk and eligible for the WIC Program through a comprehensive nutrition assessment. Refer to Section 1 for information on nutrition assessment and care plan.

(Blank Page)

Temporary Eligibility For Pregnant Women

A pregnant woman who meets the eligibility requirements for identity, residency, and income may be certified temporarily without an evaluation of nutrition risk for a period up to 60 days and receive up to one month worth of food benefits.

■ Documentation of Temporary Eligibility

To document "temporary eligibility" of a pregnant woman, a CPA should use the nutrition risk criterion code 503, "Temporary Eligibility for Pregnant Women". This criterion must be documented in the participant's record in the Crossroads system.

NOTE: The CPA must complete the starred/required fields on the follow-up visit to complete the certification in Crossroads on the Family Assessment, Anthro/Lab and Health Information screens then navigate to the Certification Summary screen and select Complete Assessment.

■ Issuance Of Food Benefits

Pregnant women certified as temporarily eligible may receive up to one month of food benefits at the time of certification. Additional food benefits must not be issued until the nutrition assessment (which includes the determination of nutrition eligibility) has been completed. To prevent an interruption of food benefits, staff should schedule an appointment within 30 days of the certification with a Competent Professional Authority (CPA) to complete the nutrition assessment, develop a plan of nutrition care, and provide nutrition education.

■ Nutrition Assessment And Continuation Of Program Benefits

Pregnant women, who are considered temporarily eligible, should have a nutrition assessment completed. The assessment would ideally be completed within 30 days, but must be completed within 60 days, of the date of certification, to identify nutrition risk criteria. If the nutrition assessment is not completed within 60 days of the date of certification, the woman's application expires. The woman may subsequently reapply for Program benefits and may participate in the Program if found to be residentially, categorically, and income eligible and at nutritional risk.

(Blank Page)

Immunization Screening and Referral

The immunization status of infants/children participating in the WIC Program must be determined at initial and subsequent WIC certification visits up to 24 months of age and at the infant mid-year nutrition assessment visit. Infants and children not up-to-date on immunizations at any one of these visits must be referred for immunization services.

To facilitate meeting this requirement, the parent/guardian/caretaker should be asked to bring immunization documentation to each of their infant's/child's WIC certification visits up to 24 months of age.

■ Immunization Screening

The purpose of immunization screening is to identify children under age two who are at risk for under-immunization.

- **Documented Immunization Record:** To determine immunization status, use a documented record on which actual vaccination dates are recorded. This documentation can be:
 - a paper source such as a client's immunization record (from the primary health care provider) or client's health record, or
 - a computerized record such as the North Carolina Immunization Registry (NCIR) or some other computerized data system
- Minimum Screening Requirements: At a minimum, immunization screening for WIC participants is based on the number of doses of DTaP vaccines the infant/child has received in relation to their age as follows:

By 3 months of age, received 1 dose of DTaP

By 5 months of age, received 2 doses of DTaP

By 7 months of age, received 3 doses of DTaP

By 19 months of age, received 4 doses of DTaP

Immunization status of the DTaP vaccine (diphtheria and tetanus toxoids and acellular pertussis) is used because it is an indicator or predictor of overall immunization status. The Centers for Disease Control (CDC) Recommended Childhood and Adolescent Immunization Schedule recommends doses of this vaccine be given at 2 months, 4 months, 6 months and 18 months.

■ Immunization Referrals

- Not Up-To-Date on Immunizations. If the result of the immunization screening indicates the infant/child is not up-to-date on immunizations:
 - provide information on the recommended immunization schedule appropriate to the current age of the infant/child; and
 - refer infant/child for immunization services according to the local agency protocol.
- Unknown Immunization Status. If the immunization status cannot be determined due to lack of information:
 - provide information on the recommended immunization schedule appropriate to the current age of the infant/child;
 - refer infant/child for immunization services according to local agency protocol, and
 - request the parent/guardian/caretaker bring the immunization record to the next certification visit.

■ Documentation Requirements

Staff must document in the Crossroads system when immunization status is not-up-to-date or is unknown and when referrals to immunization services are made.

Note: Activities related to immunization screening, referral, and documentation in addition to those described in this section are NOT required by the WIC Program. Examples of "extra" activities include, but are not limited to: requesting immunization records from health care providers, filing or recording immunization data in the client's agency medical record, making copies of immunization data, screening children older than 24 months of age, and entering historical immunization data into the NCIR.

■ Local Agency Protocol

Each local agency must have a written protocol which:

- identifies staff responsible for:
 - screening immunization status of infants/children participating in WIC and
 - documenting immunization status in the Crossroads system as up-to-date, not-up-to-date or unknown and when referrals to immunization services are made.
- defines:
 - where children not up-to-date on immunizations will be referred and
 - what to do when a documented immunization record is not available.

WIC's Role in Lead Testing and Referral

In North Carolina, universal blood lead testing at 12 months and again at 24 months of age (or at first contact between 25 and 72 months, if the child has not been previously tested) is encouraged.

Children who participate in Health Check, Health Choice or WIC are encouraged to receive a blood lead test at 12 and 24 months from their health care provider. When children 18-30 months old present for WIC certification, WIC staff should assess whether a blood lead test has been performed by the child's health care provider. If a blood lead test has not been performed or blood lead tests are not available, the child should be referred to the agency's blood lead coordinator or to the child's health care provider, depending on the agency's protocol.

If lead test results are available, the data can be documented on the Anthro/Lab screen in the Crossroads system.

(Blank Page)

WIC Program Exchange of Information (DHHS 3492)

PURPOSE: To facilitate the exchange of information necessary for WIC certification

between a health care provider and the local WIC Program.

GENERAL

INSTRUCTIONS: WIC Program staff should complete the appropriate side of the form (infants/children or women) with the following information and forward it to the individual's health care provider (e.g., faxed, mailed, or given to the individual to take to the health care provider).

- WIC Agency Name, Address, & Phone Number of local WIC Program where person receives program services.
- Patient Name & DOB (date of birth) of individual being certified for WIC.
- Client's Signature with Date authorizing the exchange of information.

The health care provider should complete the relevant medical information, sign and date the form, and return it to the Local WIC Program.

If requested, the local WIC Program should provide a summary of nutrition services to the referring individual.

DISTRIBUTION: Scan and maintain a copy of the WIC Program Exchange of Information

form in the Crossroads system. Send a copy to the referring health care

provider if requested.

DISPOSITION: This form may be destroyed in accordance with the Records Retention and

Disposition Schedule for Local Health Departments. Refer to Chapter 13 for


additional information.

REORDER

INFORMATION: Additional copies of this form may be ordered on the Community Nutrition

Services Requisition Form, DHHS 3492, from:

Community Nutrition Services Section 5601 Six Forks Road 1914 Mail Services Section Raleigh, NC 27699-1914



North Carolina Department of Health and Human Services Division of Child and Family Well-Being Community Nutrition Services Section / WIC Program

RETURN COMPLETED FORM TO LOCAL AGENCY:

WIC PROGRAM EXCHANGE OF INFORMATION: Infants and Children

Name of Client: Da	m and my child's Health Care Provider
Autorizo el intercambio de la siguiente información entre el programa WIC	•
Parent's/Caretaker's Signature/Firma:	Date/Fecha:
The following information is to be completed by	the Health Care Provider.
. Client is insured through (check one): \square Medicaid \square Other \square N	lo health insurance
. Document if client is ≤ 24 months of age: Birth Weight Birth Le	ength Weeks Gestation
. Enter date and results of most recent measurements / tests:	
Date: Weight:	
Date: Recumbent Length: or Standing H	eight:
Date: or Hematocrit:	:
Date: Blood Lead: or ☐ Results not yet availa	able
. Immunization status (check one):	
. Medical conditions and medications:	
. Special instructions for nutritional support or feeding:	
. Would you like to receive a summary of nutrition services provided by the W	VIC Program staff? ☐ Yes ☐ No
• •	Phone No.:
Signature/Title	

The North Carolina WIC Program operates in all 100 counties in North Carolina.

For more information, go to https://www.ncdhhs.gov/ncwic or contact your local WIC Program.

This institution is an equal opportunity provider.

North Carolina Department of Health and Human Services Division of Child and Family Well-Being Community Nutrition Services Section / WIC Program

RETURN COMPLETED FORM TO LOCAL AGENCY:

WIC PROGRAM EXCHANGE OF INFORMATION: Women

Name of Client	:	Date o	f Birth:	
	_	low between the WIC Program and ación entre el programa WIC y mi p	•	
Parent's/Caretake	er's Signature/Firma:		Date/Fecha:	
	The following	information is to be completed by	the Health Care Provider.	
1. Actual or expec	ted date of delivery:			
2. Pre-pregnancy	weight (if available):			
3. Enter date and	results of <i>most recent</i> measure	ements / tests:		
Date:	Weight:			
Date:	Height:			
Date:	Hemoglobin:	or Hematocrit:		
4. Obstetric histor	у:			
5. Medical conditi	ions and medications:			
6. Special instruct	ions for nutritional support or	feeding:		
7. Would you like	to receive a summary of nutrit	ion services provided by the WIC Pr	rogram staff?	
Completed by:		Date:	Phone No	
	Signature/Ti	tle		
SUMMARY OF NU	JTRITION SERVICES (to be com	pleted by the WIC Program Staff)		
Completed by:		Date:	Phone No.:	
-	Signature/1	Title		-

The North Carolina WIC Program operates in all 100 counties in North Carolina.

For more information, go to https://www.ncdhhs.gov/ncwic or contact your local WIC Program.

This institution is an equal opportunity provider.

RISK CODE	PRIORITY	CRITERION
CODE		PREGNANT WOMAN
		ANTHROPOMETRIC CRITERIA
101	1	UNDERWEIGHT (Women): Pre-Pregnancy Body Mass Index (BMI) < 18.5
111	1	OVERWEIGHT (Women): Pre-Pregnancy Body Mass Index (BMI) ≥ 25.0
131	Ţ	 A low rate of weight gain such that in the 2nd and 3rd trimesters, for singleton pregnancies: Underweight (BMI < 18.5) prior to pregnancy with weight gain < 1 lb. per week Normal weight (BMI 18.5-24.9) prior to pregnancy with weight gain < 0.8 lb. per week Overweight (BMI 25.0-29.9) prior to pregnancy with weight gain < 0.5 lb. per week Obese (BMI > 30.0) prior to pregnancy with weight gain < 0.4 lbs. per week Low weight gain at any point in this pregnancy, such that using a National Academies of Sciences, Medicine, and Engineering (NASEM – formerly known as the Institute of Medicine)-based weight gain grid, a pregnant woman's weight plots at any point beneath the bottom line of the appropriate weight gain range for her respective pre-pregnancy weight category as follows: Underweight (BMI < 18.5) total weight gain range 28 – 40 lb. Normal weight (BMI 25.0-29.9) total weight gain 25 – 35 lb. Overweight (BMI 25.0-29.9) total weight gain 15 – 25 lb. Obese (BMI > 30.0) total weight gain 11 – 20 lb. Until research supports the use of different BMI cut-offs to determine weight categories for adolescent pregnancies, the same BMI cut-offs will be used for all women, regardless of age, when determining WIC eligibility.
133	I	 HIGH MATERNAL WEIGHT GAIN: A high rate of weight gain such that in the 2nd and 3rd trimesters, for singleton pregnancies: Underweight (BMI < 18.5) prior to pregnancy with weight gain > 1.3 lbs. per week Normal weight (BMI 18.5-24.9) prior to pregnancy with weight gain > 1 lb. per week Overweight (BMI 25.0-29.9) prior to pregnancy with weight gain > 0.7 lb. per week Obese (BMI > 30.0) prior to pregnancy with weight gain > 0.6 lb. per week High weight gain at any point in this pregnancy, such that using an Institute of Medicine (IOM)-based weight gain grid, a pregnant woman's weight plots at any point above the top line of the appropriate weight gain range for her respective pre-pregnancy weight category.
		BIOCHEMICAL CRITERIA
201	I	LOW HEMOGLOBIN OR HEMATOCRIT as confirmed by lab tests: Weeks at Test Hgb. (gms) Hct. (%) 0 to 13 (1st Trimester) < 11.0
211	1	ELEVATED BLOOD LEAD LEVEL: blood lead level ≥ 5 ug/dL within the past 12 months
		CLINICAL CRITERIA
341 342 343 344 345 346 347 348 349 351 352a	I 352b 353 354 355 356 357 358 359 360 361 362	Presence of MEDICAL CONDITION(S) that may jeopardize the individual's nutritional status by its presence or by its treatment, through an adverse effect on the ingestion, absorption, or utilization of nutrients (see Appendix A for list of allowable medical conditions and the corresponding nutrition risk criteria codes). Condition must be diagnosed by a physician/physician extender. The diagnosis may be reported or documented by a physician/physician extender, someone working under a physician's/physician extender's orders, or self-reported by applicant/participant/guardian/caretaker.

RISK CODE	PRIORITY	CRITERION
301	I	HYPEREMESIS GRAVIDARUM (HG): Severe and persistent nausea and vomiting during pregnancy which may cause more than 5% weight loss and fluid and electrolyte imbalances. This nutrition risk is based on a chronic condition, not single episodes. HG is a clinical diagnosis, made after other causes of nausea and vomiting have been excluded. Presence of condition diagnosed, documented, or reported by a physician or someone working under a physician's orders, or self-reported by applicant/participant/guardian/caretaker.
302	I	GESTATIONAL DIABETES: Any degree of glucose/carbohydrate intolerance with onset or first recognition during pregnancy. Condition must be diagnosed by a physician/physician extender. The diagnosis may be reported or documented by a physician/physician extender, someone working under a physician's/physician extender's orders, or self-reported by applicant/participant/ guardian/caretaker.
303	I	HISTORY OF GESTATIONAL DIABETES: Condition must have been diagnosed by a physician/physician extender. The diagnosis may be reported or documented by a physician/physician extender, someone working under a physician's/physician extender's orders, or self-reported by applicant/participant/guardian/caretaker.
304	I	HISTORY OF PREECLAMPSIA (pregnancy-induced hypertension): History of diagnosed preeclampsia. Condition must be diagnosed by a physician/physician extender. The diagnosis may be reported or documented by a physician/physician extender, someone working under a physician's/physician extender's orders, or self-reported by applicant/participant/guardian/caretaker.
311	I	 HISTORY OF PRETERM OR EARLY TERM DELIVERY Preterm Delivery: Delivery of an infant born ≤ 36 6/7 weeks gestation Early Term Delivery: Deliver of an infant born ≥ 37 0/7 and ≤ 38 6/7 weeks gestation.
312	1	HISTORY OF LOW BIRTH WEIGHT: Any history of birth of an infant weighing ≤ 5 lbs. 8 oz. (≤ 2500 gms)
321	l	 HISTORY OF SPONTANEOUS ABORTION, FETAL OR NEONATAL LOSS defined as having had any of the following: Two or more (≥ 2) spontaneous abortions (spontaneous termination of a gestation at < 20 weeks gestation or < 500 grams) Fetal death (spontaneous termination of a gestation at ≥ 20 weeks) Neonatal death (death of an infant within 0-28 days of life) Condition must be diagnosed by a physician/physician extender. The diagnosis may be reported or documented by a physician/physician extender, someone working under a physician's/physician extender's orders, or self-reported by applicant/participant/guardian/caretaker.
331	I	PREGNANCY AT A YOUNG AGE: Conception of current pregnancy was prior to the 21st birthday
332	1	SHORT INTERPREGNANCY INTERVAL: Interpregnancy interval of less than 18 months from the date of a live birth to the conception of the subsequent pregnancy
334	I	 LACK OF OR INADEQUATE PRENATAL CARE defined as: Woman is 14-21 wks. gestation and has had 0 prenatal health care visits Woman is 22-29 wks. gestation and has had ≤ 1 prenatal health care visits Woman is 30-31 wks. gestation and has had ≤ 2 prenatal health care visits Woman is 32-33 wks. gestation and has had ≤ 3 prenatal health care visits Woman is ≥ 34 wks. gestation and has had ≤ 4 prenatal health care visits Prenatal care was initiated after 26 weeks gestation
335	I	MULTIFETAL GESTATION: More than one (>1) fetus in current pregnancy

RISK	PRIORITY	<u>CRITERION</u>
<u>CODE</u> 336	I	FETAL GROWTH RESTRICTION (FGR) (replaces the term Intrauterine Growth Retardation (IUGR) Condition must be diagnosed by a physician/physician extender. The diagnosis may be reported or documented by a physician/physician extender, someone working under a physician's/physician extender's orders, or self-reported by applicant/participant/guardian/caretaker.
337	I	HISTORY OF BIRTH OF A LARGE FOR GESTATIONAL AGE (LGA) INFANT: Any history of giving birth to an infant weighing ≥ 9 lbs. or 4000 gms) Condition must be diagnosed by a physician/ physician extender. The diagnosis may be reported or documented by a physician/ physician extender, someone working under a physician's/physician extender's orders, or self-reported by applicant/participant/guardian/caretaker.
338	1	PREGNANT WOMAN CURRENTLY BREASTFEEDING (i.e., nurses at least once every 24 hrs.)
339	I	HISTORY OF BIRTH WITH NUTRITION-RELATED CONGENITAL OR BIRTH DEFECT: A woman who has given birth to an infant who has a congenital or birth defect linked to inappropriate nutritional intake, e.g., inadequate zinc, folic acid, excess vitamin A. Condition must be diagnosed by a physician/physician extender. The diagnosis may be reported or documented by a physician/physician extender, someone working under a physician's/physician extender's orders, or self-reported by applicant/participant/guardian/caretaker.
371	1	NICOTINE AND TOBACCO USE: Any use of products that contain nicotine and/or tobacco to include cigarettes, pipes, cigars, electronic nicotine delivery systems, hookahs, smokeless tobacco or nicotine replacement therapies in current pregnancy.
372	I	 ALCOHOL AND SUBSTANCE USE including: Any alcohol use in current pregnancy, Any illegal substance use and/or abuse of prescription medications, and/or Any marijuana use in any form.
381	I	ORAL HEALTH CONDITIONS : Conditions which interfere with the ability to ingest food in adequate quantity or quality. Dental conditions may include: tooth decay, chronic oral sores/lesions, abscessed tooth, chronic bleeding gums (gingivitis, periodontal disease), loose teeth, severe edentulous conditions (missing or no teeth). Presence of the dental problem may be diagnosed by a dentist, physician/physician extender, someone working under a dentist's or physician's/physician extender's orders; or, it may be identified through adequate documentation by the WIC CPA. If diagnosed, the diagnosis may be reported or documented by a dentist, physician/physician extender, someone working under a physician's/physician extender's orders, or self-reported by applicant/participant/guardian/caretaker.
382	I	FETAL ALCOHOL SPECTRUM DISORDERS: Conditions that cover a range of possible diagnosis including fetal alcohol syndrome (FAS), partial fetal alcohol syndrome (pFAS), alcohol-related birth defects (ARBD), alcohol-related neurodevelopmental disorder (ARND), and neurobehavioral disorder that can occur in a person whose mother consumed alcohol during pregnancy. The diagnosis may be reported by a physician/ physician extender's orders, or as self-reported by applicant/participant/caregiver.
602	I	BREASTFEEDING COMPLICATIONS OR POTENTIAL COMPLICATIONS: A pregnant woman who is breastfeeding with any of the following complications or potential complications <u>limited to</u> : severe breast engorgement; recurrent plugged ducts; mastitis; flat or inverted nipples; cracked, bleeding, or severely sore nipples; age \geq 40 years; failure of milk to come in by 4 days postpartum; tandem nursing (breastfeeding siblings who are not twins).
		DIETARY CRITERIA
401	IV	FAILURE TO MEET DIETARY GUIDELINES FOR AMERICANS. Women who meet the income, categorical, and residency eligibility requirements may be presumed to be at nutrition risk for failure to meet <i>Dietary Guidelines for Americans [Dietary Guidelines]</i> . Based on an individual's estimated energy needs, the <i>Failure to meet Dietary Guidelines</i> risk criterion is defined as consuming fewer than the recommended number of servings from one or more of the basic food groups (grains, fruits, vegetables, milk products, and meat or beans.

WIC Nutrition Risk Criteria		Page 4 of 22
RISK CODE	PRIORITY	CRITERION
<u>000E</u>		This risk is assigned <u>only</u> to individuals for whom a complete nutrition assessment (including assessment of the risk criterion 427 "Inappropriate Nutrition Practices for Women") has been performed and for whom no other risk(s) is identified.
427	IV	INAPPROPRIATE NUTRITION PRACTICES FOR WOMEN: Routine nutrition practices that may result in impaired nutrient status, disease, or health problems. (Refer to Appendix B for definitions)
		ECO-SOCIAL CRITERIA
502	NA	TRANSFER OF CERTIFICATION : Person with current valid Verification of Certification (VOC) document from another State or local agency. The VOC is valid through the end of the current certification period, even if the participant does not meet the receiving agency's nutritional risk, priority or income criteria, or the certification period extends beyond the receiving agency's certification period for that category and shall be accepted as proof of eligibility for Program benefits. If the receiving agency is at maximum caseload, the transferring participant must be placed at the top of any waiting list and enrolled as soon as possible. This criterion would be used primarily when the VOC card/document does not reflect another (more specific) nutrition risk condition or if the participant was certified based on a nutrition risk condition not in use by NC.
503	IV	TEMPORARY ELIGIBILITY FOR PREGNANT WOMEN: A pregnant woman who meets WIC income eligibility standards but has not yet been evaluated for nutrition risk for a period of up to 60 days. (Refer to Chapter 6C, Section 5)
601	I, II, IV	BREASTFEEDING MOTHER OF INFANT AT NUTRITIONAL RISK: A pregnant woman who is breastfeeding and whose breastfed infant has been determined to be at nutritional risk based on Priority I, II, or IV criteria. <i>Must be the same priority as at-risk infant.</i>
801	IV	 HOMELESSNESS: Lacking a fixed and regular nighttime residence; or having a primary nighttime residence that is: a supervised publicly or privately operated shelter (including a welfare hotel, a congregate shelter, or a shelter for victims of domestic violence) designed to provide temporary living accommodations, an institution that provides a temporary residence for individuals intended to be institutionalized, a temporary accommodation of not more than 365 days in the residence of another individual, or a public or private place not designed for, or ordinarily used as, a regular sleeping accommodation for human beings.
802	IV	MIGRANCY: Being a member of a family which has at least one individual whose principal employment is in agriculture on a seasonal basis, who has been so employed within the last 24 months, and who establishes, for the purposes of such employment, a temporary abode.
901	IV	RECIPIENT OF ABUSE: Defined as the experience of physical, sexual, emotional, economic, or psychological maltreatment that may frighten, intimidate, terrorize, manipulate, hurt, humiliate, blame, injure, and/or wound a woman. The abuse may be self-reported by the individual, by a family member, a social worker, health care provider or other appropriate personnel. Types of abuse include but are not limited to Domestic Violence (DV) and/or Intimate Partner Violence (IPV).
902	IV	 WOMAN WITH LIMITED ABILITY TO MAKE APPROPRIATE FEEDING DECISIONS AND/OR PREPARE FOOD. Examples include, but are not limited to a woman with the following: Documentation or self-report of misuse of alcohol, use of illegal substance, use of marijuana, or misuse of prescription medications. Mental illness, including clinical depression diagnosed, documented, or reported by a physician or psychologist or someone working under a physician's orders or as self-reported by applicant/participant/caregiver. Intellectual disability diagnosed, documented, or reported by a physician or psychologist or someone working under a physician's orders, or as self-reported by applicant/participant/caregiver. Physical disability to a degree which impairs or limits food preparation abilities. ≤ 17 years of age.

Chapter 6C: CERTIFICATION/PARTICIPATION-NUTRITION ASSESSMENT Attachment 2 WIC Nutrition Risk Criteria Page 5 of 22

RISK CODE	PRIORITY	CRITERION
903	IV	 IN FOSTER CARE: Designated by DSS or living in a private/public/public child placement agency licensed by the state of North Carolina/DHHS/DSS as evidenced by: entering the foster care system during the previous six months; or moving from one foster care home to another foster care home during the previous six months.
904	I	ENVIRONMENTAL TOBACCO SMOKE EXPOSURE (ETS): Defined as exposure to smoke from tobacco products inside enclosed areas, like the home, place of child care, etc. ETS is also known as passive, secondhand, or involuntary smoke. The ETS definition also includes the exposure to the aerosol from electronic nicotine delivery systems.

RISK CODE	PRIORITY	CRITERION
CODE		POSTPARTUM WOMAN
		ANTHROPOMETRIC CRITERIA
101	III	UNDERWEIGHT (Women): Pre-Pregnancy or current Body Mass Index (BMI) < 18.5
111	III	OVERWEIGHT (Women): Pre-Pregnancy Body Mass Index (BMI) ≥ 25.0
133	III	 HIGH MATERNAL WEIGHT GAIN in most recent pregnancy with total gestational weight gain exceeding the upper limit of the IOM's (Institute of Medicine) recommended range based on Body Mass Index (BMI) for singleton pregnancies as follows: Underweight (BMI < 18.5) prior to pregnancy with > 40 lbs. total weight gain Normal weight (BMI 18.5 − 24.9) prior to pregnancy with > 35 lbs. total weight gain Overweight (BMI 25.0 − 29.9) prior to pregnancy with >25 lbs. total weight gain Obese (BMI ≥ 30.0) prior to pregnancy with > 20 lbs. total weight gain
		BIOCHEMICAL CRITERIA
201	III	LOW HEMOGLOBIN OR HEMATOCRIT as confirmed by lab tests: Age at Test Hgb. (gms) Hct. (%) < 15 yrs.
211	III	ELEVATED BLOOD LEAD LEVEL: Blood lead level ≥ 5 ug/dL within the past 12 months
		CLINICAL CRITERIA
341 342 343 344 345 346 347 348 349 351 352a	III 352b 353 354 355 356 357 358 359 360 361 362 363	Presence of MEDICAL CONDITION(S) that may jeopardize the individual's nutritional status by its presence or by its treatment, through an adverse effect on the ingestion, absorption, or utilization of nutrients (see Appendix A for list of allowable medical conditions and the corresponding nutrition risk criteria codes). Condition must be diagnosed by a physician/physician extender. The diagnosis may be reported or documented by a physician/physician extender, someone working under a physician's/physician extender's orders, or self-reported by applicant/participant/guardian/caretaker.
303	III	HISTORY OF GESTATIONAL DIABETES in most recent pregnancy <u>OR</u> history of gestational diabetes. Condition must have been diagnosed by a physician/physician extender. The diagnosis may be reported or documented by a physician/physician extender, someone working under a physician's/physician extender's orders, or self-reported by applicant/participant/guardian/caretaker.
304	I	HISTORY OF PREECLAMPSIA (pregnancy-induced hypertension): History of diagnosed preeclampsia. Condition must be diagnosed by a physician/physician extender. The diagnosis may be reported or documented by a physician/physician extender, someone working under a physician's/physician extender's orders, or self-reported by applicant/participant/guardian/caretaker.
311	III	 HISTORY OF PRETERM OR EARLY TERM DELIVERY (in most recent pregnancy) Preterm Delivery: Delivery of an infant born < 36 6/7 weeks gestation Early Term Delivery: Deliver of an infant born > 37 0/7 and < 38 6/7 weeks gestation
312	III	HISTORY OF LOW BIRTH WEIGHT in most recent pregnancy with the birth of an infant weighing ≤ 5 lbs. 8 oz. or ≤ 2500 gms

RISK CODE	<u>PRIORITY</u>	CRITERION
321	III	 SPONTANEOUS ABORTION, FETAL OR NEONATAL LOSS in most recent pregnancy by having had any of the following: spontaneous abortion (spontaneous termination of a gestation at < 20 weeks gestation or < 500 grams) a fetal death (spontaneous termination of a gestation at ≥ 20 weeks) a neonatal death (death of an infant within 0-28 days of life) Condition must be diagnosed by a physician/physician extender. The diagnosis may be reported or documented by a physician/physician extender, someone working under a physician's/physician extender's orders, or self-reported by applicant/participant/guardian/caretaker.
331	III	PREGNANCY AT A YOUNG AGE: Conception of most recent pregnancy was prior to the 21 st birthday.
332	II	SHORT INTERPREGNANCY INTERVAL: Interpregnancy interval of less than 18 months from the date of a live birth to the conception of the subsequent pregnancy
335	III	MULTIFETAL GESTATION: More than one (>1) fetus in most recent pregnancy
337	III	HISTORY OF BIRTH OF A LARGE FOR GESTATIONAL AGE INFANT in most recent pregnancy OR history of giving birth to an infant weighing ≥ 9 lbs. or 4000 gms. Condition must be diagnosed by a physician extender. The diagnosis may be reported or documented by a physician/physician extender, someone working under a physician's/physician extender's orders, or self-reported by applicant/participant/guardian/caretaker.
339	III	HISTORY OF BIRTH WITH NUTRITION-RELATED CONGENITAL OR BIRTH DEFECT in most recent pregnancy (A woman who has given birth to an infant who has a congenital or birth defect linked to inappropriate nutritional intake, e.g., inadequate zinc, folic acid, excess vitamin A) Condition must be diagnosed by a physician/physician extender. The diagnosis may be reported or documented by a physician/physician extender, someone working under a physician's/physician extender's orders, or self-reported by applicant/participant/guardian/caretaker.
371	III	NICOTINE AND TOBACCO USE: <u>Any</u> use of products that contain nicotine and/or tobacco to include cigarettes, pipes, cigars, electronic nicotine delivery systems, hookahs, smokeless tobacco or nicotine replacement therapies in postpartum period.
372	III	 ALCOHOL AND SUBSTANCE USE including: Alcohol Use - A serving, or standard sized drink is 12 oz. beer; 5 oz. wine; or 1½ oz. 80 proof distilled spirits (e.g. rum, vodka, whiskey, cordials or liqueurs) High Risk Drinking: Routine consumption of ≥ 8 drinks per week or ≥ 4 drinks on any day Binge drinking: Routine consumption of ≥ 4 drinks within 2 hours. Any illegal substance use and/or abuse of prescription medications.
381	III	ORAL HEALTH CONDITIONS: Conditions which interfere with the ability to ingest food in adequate quantity or quality. Dental conditions may include: tooth decay, chronic oral sores/lesions, abscessed tooth, chronic bleeding gums (gingivitis, periodontal disease), loose teeth, severe edentulous conditions (missing or no teeth). Presence of the dental problem may be diagnosed by a dentist, physician/physician extender, someone working under a dentist's or physician's/physician extender's orders; or, it may be identified through adequate documentation by the WIC CPA. If diagnosed, the diagnosis may be reported or documented by a dentist, physician/physician extender, someone working under a physician's/physician extender's orders, or self-reported by applicant/participant/guardian/caretaker.
382	III	FETAL ALCOHOL SPECTRUM DISORDERS: Conditions that cover a range of possible diagnosis including fetal alcohol syndrome (FAS), partial fetal alcohol syndrome (pFAS), alcohol-related birth defects (ARBD), alcohol-related neurodevelopmental disorder (ARND), and neurobehavioral disorder that can occur in a person whose mother consumed alcohol during pregnancy. The diagnosis may be reported or documented by a physician/physician extender, someone working under a physician's/physician extender's orders, or self-reported by applicant/guardian/caretaker.
RISK	PRIORITY	CRITERION

DIETARY CRITERIA 401 VΙ FAILURE TO MEET DIETARY GUIDELINES FOR AMERICANS. Women who meet the income, categorical, and residency eligibility requirements may be presumed to be at nutrition risk for failure to meet Dietary Guidelines for Americans [Dietary Guidelines]. Based on an individual's estimated energy needs, the Failure to meet Dietary Guidelines risk criterion is defined as consuming fewer than the recommended number of servings from one or more of the basic food groups (grains, fruits, vegetables, milk products, and meat or beans. This risk is assigned only to individuals for whom a complete nutrition assessment (including assessment of the risk criterion 427 "Inappropriate Nutrition Practices for Women") has been performed and for whom no other risk(s) is identified. INAPPROPRIATE NUTRITION PRACTICES FOR WOMEN defined as routine nutrition practices that 427 VI may result in impaired nutrient status, disease, or health problems. (Refer to Appendix B) **ECO-SOCIAL CRITERIA** 502 NA TRANSFER OF CERTIFICATION Person with current valid Verification of Certification (VOC) document from another State or local agency. The VOC is valid through the end of the current certification period, even if the participant does not meet the receiving agency's nutritional risk, priority or income criteria, or the certification period extends beyond the receiving agency's certification period for that category and shall be accepted as proof of eligibility for Program benefits. If the receiving agency is at maximum caseload, the transferring participant must be placed at the top of any waiting list and enrolled as soon as possible. This criterion would be used primarily when the VOC card/document does not reflect another (more specific) nutrition risk condition or if the participant was certified based on a nutrition risk condition not in use by NC. 801 V١ HOMELESSNESS: Lacking a fixed and regular nighttime residence; or having a primary nighttime residence that is: a supervised publicly or privately operated shelter (including a welfare hotel, a congregate shelter, or a shelter for victims of domestic violence) designed to provide temporary living an institution that provides a temporary residence for individuals intended to be institutionalized; a temporary accommodation of not more than 365 days in the residence of another individual; or a public or private place not designed for, or ordinarily used as, a regular sleeping accommodation for human beings. 802 VΙ MIGRANCY: Being a member of a family which has at least one individual whose principal employment is in agriculture on a seasonal basis, who has been so employed within the last 24 months, and who establishes, for the purposes of such employment, a temporary abode. 901 VΙ RECIPIENT OF ABUSE: Defined as the experience of physical, sexual, emotional, economic, or psychological maltreatment that may frighten, intimidate, terrorize, manipulate, hurt, humiliate, blame, injure, and/or wound a woman. The abuse may be self-reported by the individual, by a family member, a social worker, health care provider or other appropriate personnel. Types of abuse include but are not limited to Domestic Violence (DV) and/or Intimate Partner Violence (IPV). 902 VΙ WOMAN WITH LIMITED ABILITY TO MAKE APPROPRIATE FEEDING DECISIONS AND/OR TO PREPARE FOOD. Examples include, but are not limited to, a woman with the following: Documentation or self-report of misuse of alcohol, use of illegal substance, use of marijuana, or misuse of prescription medications Mental illness, including clinical depression diagnosed, documented, or reported by a physician

- or psychologist or someone working under a physician's orders or as self-reported by applicant/participant/caregiver.
- Intellectual disability diagnosed, documented, or reported by a physician or psychologist or someone working under a physician's orders, or as self-reported by applicant/participant/caregiver.
- Physical disability to a degree which limits food preparation abilities
- < 17 years of age.

RISK CODE	<u>PRIORITY</u>	CRITERION
903	VI	 IN FOSTER CARE: Designated by DSS or living in a private/public/public child placement agency licensed by the state of North Carolina/DHHS/DSS as evidenced by: entering the foster care system during the previous six months; or moving from one foster care home to another foster care home during previous six months.
904	IV	ENVIRONMENTAL TOBACCO SMOKE EXPOSURE (ETS): Defined as exposure to smoke from tobacco products inside enclosed areas, like the home, place of childcare, etc. ETS is also known as passive, secondhand, or involuntary smoke. The ETS definition also includes the exposure to the aerosol from electronic nicotine delivery systems.

RISK	PRIORITY	CRITERION		
CODE		BREASTFEEDING WOMAN		
	ANTHROPOMETRIC CRITERIA			
101	I	 UNDERWEIGHT (Women): For women < 6 months postpartum: Pre-Pregnancy or current Body Mass Index (BMI) < 18.5 For women ≥ 6 months postpartum: Current Body Mass Index (BMI) < 18.5 		
111	1	 OVERWEIGHT (Women): For women < 6 months postpartum: Pre-Pregnancy Body Mass Index (BMI) > 25.0 For women > 6 months postpartum: Current Body Mass Index (BMI) > 25.0 		
133	ſ	 HIGH MATERNAL WEIGHT GAIN in most recent pregnancy with total gestational weight gain exceeding the upper limit of the IOM's (Institute of Medicine) recommended range based on Body Mass Index (BMI) for singleton pregnancies as follows: Underweight (BMI < 18.5) prior to pregnancy with > 40 lbs. total weight gain Normal weight (BMI 18.5 – 24.9) prior to pregnancy with > 35 lbs. total weight gain Overweight (BMI 25.0 – 29.9) prior to pregnancy with >25 lbs. total weight gain Obese (BMI ≥ 30.0) prior to pregnancy with > 20 lbs. total weight gain 		
		BIOCHEMICAL CRITERIA		
201	I	LOW HEMOGLOBIN OR HEMATOCRIT as confirmed by lab tests: Age at Test Hgb. (gms) Hct. (%) < 15 yrs.		
211	1	ELEVATED BLOOD LEAD LEVEL: blood lead level ≥ 5 ug/dL within the past 12 months		
		CLINICAL CRITERIA		
341 342 343 344 345 346 347 348 349 351 352a	1 352b 353 354 355 356 357 358 359 360 361 362 363	Presence of MEDICAL CONDITION(S) that may jeopardize the individual's nutritional status by its presence or by its treatment, through an adverse effect on the ingestion, absorption, or utilization of nutrients (see Appendix A for list of allowable medical conditions and the corresponding nutrition risk criteria codes). Condition must be diagnosed by a physician/physician extender. The diagnosis may be reported or documented by a physician/physician extender, someone working under a physician's/physician extender's orders, or self-reported by applicant/participant/guardian/caretaker.		
303	I	HISTORY OF GESTATIONAL DIABETES in most recent pregnancy <u>OR</u> history of gestational diabetes. Condition must have been diagnosed by a physician/physician extender. The diagnosis may be reported or documented by a physician/physician extender, someone working under a physician's/physician extender's orders, or self-reported by applicant/participant/guardian/caretaker.		
304	I	HISTORY OF PREECLAMPSIA (pregnancy-induced hypertension): History of diagnosed preeclampsia. Condition must be diagnosed by a physician/physician extender. The diagnosis may be reported or documented by a physician/physician extender, someone working under a physician's/physician extender's orders, or self-reported by applicant/participant/guardian/caretaker.		

RISK CODE	PRIORITY	CRITERION
311	I	 HISTORY OF PRETERM OR EARLY TERM DELIVERY (History of Preterm or Early Term Delivery) in most recent pregnancy Preterm Delivery: Delivery of an infant born ≤ 36 6/7 weeks gestation Early Term Delivery: Deliver of an infant born ≥ 37 0/7 and ≤ 38 6/7 weeks gestation
312	I	HISTORY OF LOW BIRTH WEIGHT in most recent pregnancy (birth of an infant weighing ≤ 5 lbs. 8 oz. or ≤ 2500 gms)
321	I	 FETAL OR NEONATAL LOSS in most recent pregnancy in which there was a multifetal gestation with one or more fetal or neonatal deaths but with one or more infants still living: a fetal death (spontaneous termination of a gestation at ≥ 20 weeks gestation) a neonatal death (death of an infant within 0-28 days of life) Condition must have been diagnosed by a physician/physician extender. The diagnosis may be reported or documented by a physician/physician extender, someone working under a physician's/physician extender's orders, or self-reported by applicant/participant/caretaker.
331	I	PREGNANCY AT A YOUNG AGE: Conception of most recent pregnancy was prior to the 21st birthday
332	I	SHORT INTERPREGNANCY INTERVAL: Interpregnancy interval of less than 18 months from the date of a live birth to the conception of the subsequent pregnancy
335	1	MULTIFETAL GESTATION: More than one (>1) fetus in most recent pregnancy
337	I	HISTORY OF BIRTH OF A LARGE FOR GESTATIONAL AGE INFANT in most recent pregnancy OR history of giving birth to an infant weighing ≥ 9 lbs. or 4000 gms. Condition must have been diagnosed by a physician/physician extender. The diagnosis may be reported or documented by a physician/physician extender, someone working under a physician's/physician extender's orders, or self-reported by applicant/participant/guardian/caretaker.
339	1	HISTORY OF BIRTH WITH NUTRITION-RELATED CONGENITAL OR BIRTH DEFECT in most recent pregnancy (A woman who has given birth to an infant who has a congenital or birth defect linked to inappropriate nutritional intake, e.g., inadequate zinc, folic acid, excess vitamin A) Condition must have been diagnosed by a physician/physician extender. The diagnosis may be reported or documented by a physician/physician extender, someone working under a physician's/physician extender's orders, or self-reported by applicant/participant/guardian caretaker.
371	I	NICOTINTE AND TOBACCO USE: Any use of products that contain nicotine and/or tobacco to include cigarettes, pipes, cigars, electronic nicotine delivery systems, hookahs, smokeless tobacco or nicotine replacement therapies in postpartum period.
372	I	 ALCOHOL AND SUBSTANCE USE: Alcohol Use - A serving, or standard sized drink is 12 oz. beer; 5 oz. wine; or 1½ oz. 80 proof distilled spirits (e.g. rum, vodka, whiskey, cordials or liqueurs). High Risk Drinking: Routine consumption of ≥ 8 drinks per week or ≥ 4 drinks on any day Binge drinking: Routine consumption of ≥ 4 drinks within 2 hours. Any illegal substance use and/or abuse of prescription medications. Any marijuana use in any form.
381	I	ORAL HEALTH CONDITIONS: Conditions which interfere with the ability to ingest food in adequate quantity or quality. Dental conditions may include: tooth decay, chronic oral sores/lesions, abscessed tooth, chronic bleeding gums (gingivitis, periodontal disease), loose teeth, severe edentulous conditions (missing or no teeth) <i>Presence of the dental problem may be diagnosed by a dentist, physician/physician extender, someone working under a dentist's or physician's/physician extender's orders; or, it may be identified through adequate documentation by the WIC CPA. If diagnosed, the diagnosis may be reported or documented by a dentist, physician/physician extender, someone working under a physician's/physician extender's orders, or self-reported by applicant/participant/guardian/caretaker.</i>
RISK	PRIORITY	CRITERION

<u>CODE</u> 382	I	FETAL ALCOHOL SPECTRUM DISORDERS: Conditions that cover a range of possible diagnosis including fetal alcohol syndrome (FAS), partial fetal alcohol syndrome (pFAS), alcohol-related birth defects (ARBD), alcohol-related neurodevelopmental disorder (ARND), and neurobehavioral disorder that can occur in a person whose mother consumed alcohol during pregnancy. The diagnosis may be reported by a physician/ physician extender's orders, or as self-reported by applicant/participant/caregiver.
602	I	BREASTFEEDING COMPLICATIONS OR POTENTIAL COMPLICATIONS: A breastfeeding woman with any of the following complications or potential complications for breastfeeding and which are limited to: severe breast engorgement; recurrent plugged ducts; mastitis; flat or inverted nipples; cracked, bleeding, or severely sore nipples; age ≥ 40 years; failure of milk to come in by 4 days postpartum; tandem nursing (breastfeeding siblings who are not twins)
		DIETARY CRITERIA
401	IV	FAILURE TO MEET DIETARY GUIDELINES FOR AMERICANS. Women who meet the income, categorical, and residency eligibility requirements may be presumed to be at nutrition risk for failure to meet <i>Dietary Guidelines for Americans [Dietary Guidelines]</i> . Based on an individual's estimated energy needs, the <i>Failure to meet Dietary Guidelines</i> risk criterion is defined as consuming fewer than the recommended number of servings from one or more of the basic food groups (grains, fruits, vegetables, milk products, and meat or beans).
		This risk is assigned <u>only</u> to individuals for whom a complete nutrition assessment (including assessment of the risk criterion 427 "Inappropriate Nutrition Practices for Women") has been performed and for whom no other risk(s) is identified.
427	IV	INAPPROPRIATE NUTRITIONAL PRACTICES FOR WOMEN defined as routine nutrition practices that may result in impaired nutrient status, disease, or health problems (<i>Refer to Appendix B</i>).
		ECO-SOCIAL CRITERIA
502	NA	TRANSFER OF CERTIFICATION Person with current valid Verification of Certification (VOC) document from another State or local agency. The VOC is valid through the end of the current certification period, even if the participant does not meet the receiving agency's nutritional risk, priority or income criteria, or the certification period extends beyond the receiving agency's certification period for that category and shall be accepted as proof of eligibility for Program benefits. If the receiving agency is at maximum caseload, the transferring participant must be placed at the top of any waiting list and enrolled as soon as possible. This criterion would be used primarily when the VOC card/document does not reflect another (more specific) nutrition risk condition or if the participant was certified based on a nutrition risk condition not in use by NC
601	I, II, IV	BREASTFEEDING MOTHER OF INFANT AT NUTRITIONAL RISK. A breastfeeding woman whose breastfed infant has been determined to be at nutritional risk based on Priority I, II, or IV criteria. <i>Must be the same priority as at-risk infant.</i>
801	IV	 HOMELESSNESS: Lacking a fixed and regular nighttime residence; or having a primary nighttime residence that is: a supervised publicly or privately operated shelter (including a welfare hotel, a congregate shelter, or a shelter for victims of domestic violence) designed to provide temporary living accommodations; an institution that provides a temporary residence for individuals intended to be institutionalized; a temporary accommodation of not more than 365 days in the residence of another individual; or a public or private place not designed for, or ordinarily used as, a regular sleeping accommodation for human beings.
802	IV	MIGRANCY: Being a member of a family which has at least one individual whose principal employment is in agriculture on a seasonal basis, who has been so employed within the last 24 months, and who establishes, for the purposes of such employment, a temporary abode.

RISK CODE	PRIORITY	CRITERION
901	IV	RECIPIENT OF ABUSE: Defined as the experience of physical, sexual, emotional, economic, or psychological maltreatment that may frighten, intimidate, terrorize, manipulate, hurt, humiliate, blame, injure, and/or wound a woman. The abuse may be self-reported by the individual, by a family member, a social worker, health care provider or other appropriate personnel. Types of abuse include but are not limited to Domestic Violence (DV) and/or Intimate Partner Violence (IPV).
902	IV	 WOMAN WITH LIMITED ABILITY TO MAKE APPROPRIATE FEEDING DECISIONS AND/OR TO PREPARE FOOD. Examples include, but are not limited to, a woman with the following: Documentation or self-report of misuse of alcohol, use of illegal substance, use of marijuana, or misuse of prescription medications Mental illness, including clinical depression diagnosed, documented, or reported by a physician or psychologist or someone working under a physician's orders or as self-reported by applicant/participant/caregiver. Intellectual disability diagnosed, documented, or reported by a physician or psychologist or someone working under a physician's orders, or as self-reported by applicant/participant/caregiver. Physical disability to a degree which limits food preparation abilities. < 17 years of age.
903	IV	 IN FOSTER CARE: Designated by DSS or living in a private/public/public child placement agency licensed by the state of North Carolina/DHHS/DSS as evidenced by: entering the foster care system during the previous six months; or moving from one foster care home to another foster care home during previous six months.
904	I	ENVIRONMENTAL TOBACCO SMOKE EXPOSURE (ETS): Defined as exposure to smoke from tobacco products inside enclosed areas, like the home, place of child care, etc. ETS is also known as passive, secondhand, or involuntary smoke. The ETS definition also includes the exposure to the aerosol from electronic nicotine delivery systems.

RISK	PRIORITY	CRITERION			
CODE		INFANT			
		ANTHROPOMETRIC CRITERIA			
103	I	UNDERWEIGHT (weight-for-length $\leq 2.3^{rd}$ percentile as plotted on the 2009 Centers for Disease Control (CDC)/WHO Birth to 24 months gender specific growth charts*) OR AT RISK OF UNDERWEIGHT (weight-for-length $\leq 5^{th}$ percentile as plotted on the 2009 CDC/WHO Birth to 24 months gender specific growth charts*)			
114	l	 AT RISK OF OVERWEIGHT based on the presence of one or both of the following: Infant of obese mother: Having a biological mother with BMI ≥ 30.0 at time of conception of this infant or at any time in 1st trimester of this most recent pregnancy (BMI must be based on pre-pregnancy weight and height self-reported by the mother or on weight and height measurements that were taken during her pregnancy by staff or a health care provider.) Infant of obese father: Having a biological father with BMI ≥ 30.0 at time of certification (BMI must be based on weight and height self-reported by the father or on weight and height measurements taken by staff at time of certification.) 			
115	1	HIGH WEIGHT-FOR-LENGTH: weight-for-length ≥ 97.7 th percentile as plotted on the 2009 CDC/WHO Birth to 24 months gender specific growth charts*			
121	I	SHORT STATURE (length-for-age ≤ 2.3 rd percentile as plotted on the 2009 CDC/WHO Birth to 24 months gender specific growth charts*) OR AT RISK OF SHORT STATURE (length-for-age ≤ 5 th percentile as plotted on the 2009 CDC/WHO Birth to 24 months gender specific growth charts*) For premature infants (i.e., ≤ 37 weeks gestational age), risk assignment is based on adjusted gestational age.			
134	I	FAILURE TO THRIVE Presence of failure to thrive must be diagnosed by a physician/physician extender. The diagnosis may be reported or documented by a physician/physician extender, someone working under a physician's/physician extender's orders, or self-reported by parent/caretaker. The diagnosis describes an inadequate growth pattern where growth is significantly lower than what is expected for age and sex.			
135	I	 SLOWED/FALTERING GROWTH PATTERN defined as: Infants birth to up to 2 weeks of age (at the time of certification): Excessive weight loss after birth, defined as ≥7% birth weight Infants 2 weeks up to 6 months of age (at the time of certification): Any weight loss. Use two separate weights taken at least 8 weeks apart. 			
141	1	LOW BIRTH WEIGHT (>1500 gms - \leq 2500 gms or >3 lbs. 5oz - \leq 5 lbs. 8 oz.) AND VERY LOW BIRTH WEIGHT (\leq 1500 gms or \leq 3 lbs. 5 oz.)			
142	I	 PREMATURITY (Preterm or Early Term Delivery): Preterm Delivery: Delivery of an infant born ≤ 36 6/7 weeks gestation Early Term Delivery: Deliver of an infant born ≥ 37 0/7 and ≤ 38 6/7 weeks gestation 			
151	I	SMALL FOR GESTATIONAL AGE (SGA) Presence of SGA must be diagnosed by a physician/physician extender. The diagnosis may be reported or documented by a physician/physician extender, someone working under a physician's/physician extender's orders, or self-reported by parent/caretaker.			
153	I	BIRTH WEIGHT > 9 LBS (4000 GMS) OR LARGE FOR GESTATIONAL AGE (LGA) Presence of LGA must be diagnosed by a physician/physician extender. The diagnosis may be reported or documented by a physician/physician extender, someone working under a physician's/physician extender's orders, or self-reported by parent/caretaker.			

^{*}Based on 2006 World Health Organization international growth standards

RISK CODE	PRIOF	RITY	CRITERION		
	BIOCHEMICAL CRITERIA				
201	I		LOW HEMOGLOBIN OR HEMATOCRIT as confirmed by lab tests: Age at Test 6 to < 12 mo. Hgb (gms) 4 to < 33.0		
211	1		ELEVATED BLOOD LEAD LEVEL: Blood lead level ≥ 5 ug/dL within the past 12 months		
			CLINICAL CRITERIA		
341 342 343 344 345 346 347	I 348 349 351 352a 352b 354	355 356 357 359 360 362	Presence of MEDICAL CONDITION(S) that may jeopardize the individual's nutritional status by its presence or by its treatment, through an adverse effect on the ingestion, absorption, or utilization of nutrients (see Appendix A for list of allowable medical conditions and the corresponding nutrition risk criteria codes). Condition must be diagnosed by a physician/physician extender. The diagnosis may be reported or documented by a physician/physician extender, someone working under a physician's/physician extender's orders, or self-reported by applicant/participant/guardian/caretaker.		
381	I		ORAL HEALTH CONDITIONS: Conditions may include tooth decay (including nursing or baby bottle caries), chronic oral sores/lesions, oral candidiasis, or an abscessed tooth. <i>Presence of the dental problem may be diagnosed by a dentist, physician/physician extender, someone working under a dentist's or physician's/physician extender's orders; or, it may be identified through adequate documentation by the WIC CPA. If diagnosed, the diagnosis may be reported or documented by a dentist, physician/physician extender, someone working under a physician's/physician extender's orders, or self-reported by parent/caretaker.</i>		
382	I		FETAL ALCOHOL SPECTRUM DISORDERS : Conditions that cover a range of possible diagnosis including fetal alcohol syndrome (FAS), partial fetal alcohol syndrome (pFAS), alcohol-related birth defects (ARBD), alcohol-related neurodevelopmental disorder (ARND), and neurobehavioral disorder that can occur in a person whose mother consumed alcohol during pregnancy. The diagnosis may be reported by a physician/ physician extender's orders, or as self-reported by applicant/participant/caregiver.		
383	I		NEONATAL ABSTINENCE SYNDROME Neonatal abstinence syndrome (NAS) is a drug withdrawal syndrome that occurs among drug-exposed (primarily opioid-exposed) infants as a result of the mother's use of drugs during pregnancy. NAS is a combination of physiologic and neurologic symptoms that can be identified immediately after birth and can last up to 6 months after birth. This condition must be present within the first 6 months of birth and diagnosed, documented, or reported by a physician or someone working under a physician's orders, or as self-reported by the infant's caregiver.		
603	I		BREASTFEEDING COMPLICATIONS OR POTENTIAL COMPLICATIONS which are present at the time of certification and <u>which are limited to</u> : jaundice, weak or ineffective suck, difficulty latching onto mother's breast, inadequate stooling (as determined by physician/healthcare professional), < 6 wet diapers per day		
			DIETARY CRITERIA		
411	IV		INAPPROPRIATE NUTRITION PRACTICES FOR INFANTS defined as routine use of feeding practices that may result in impaired nutrient status, disease, or health problems. (Refer to Appendix C)		
428	IV		DIETARY RISK ASSOCIATED WITH COMPLEMENTARY FEEDING PRACTICES and current chronological age is ≥ 4 months. Infants who meet the eligibility requirements of income, category and residence and who have begun or are expected to begin to consume complementary foods are at risk of inappropriate complementary feeding.		
			This risk is assigned <u>only</u> to individuals for whom a complete nutrition assessment (including assessment of the risk criterion 425 "Inappropriate Nutrition Practices for Children") has been performed and for whom no other risk(s) is identified.		

CODE	PRIORITI	CRITERION
		assessment of the risk criterion 411 "Inappropriate Nutrition Practices for Infants") has been performed and for whom no other risk(s) is identified.
		ECO-SOCIAL CRITERIA
502	NA	TRANSFER OF CERTIFICATION Person with current valid Verification of Certification (VOC) document from another State or local agency. The VOC is valid through the end of the current certification period, even if the participant does not meet the receiving agency's nutritional risk, priority or income criteria, or the certification period extends beyond the receiving agency's certification period for that category and shall be accepted as proof of eligibility for Program benefits. If the receiving agency is at maximum caseload, the transferring participant must be placed at the top of any waiting list and enrolled as soon as possible. This criterion would be used primarily when the VOC card/document does not reflect another (more specific) nutrition risk condition or if the participant was certified based on a nutrition risk condition not in use by NC
701	II	INFANT < 6 MONTHS OF AGE, BORN TO WOMAN WHO PARTICIPATED ON WIC DURING THIS PREGNANCY OR INFANT < 6 MONTHS OF AGE, BORN TO WOMAN WHO DID NOT PARTICIPATE ON WIC DURING PREGNANCY BUT WHO WAS AT NUTRITIONAL RISK BASED ON PRIORITY I CRITERIA. Document mother's nutritional risk in infant's health record.
702	I, IV	BREASTFED INFANT WHOSE MOTHER IS AT NUTRITIONAL RISK BASED ON PRIORITY I CRITERIA <u>OR</u> BREASTFED INFANT WHOSE MOTHER IS AT NUTRITIONAL RISK BASED ON PRIORITY IV CRITERIA.
801	IV	 HOMELESSNESS: Lacking a fixed and regular nighttime residence; or having a primary nighttime residence that is: a supervised publicly or privately operated shelter (including a welfare hotel, a congregate shelter, or a shelter for victims of domestic violence) designed to provide temporary living accommodations; an institution that provides a temporary residence for individuals intended to be institutionalized; a temporary accommodation of not more than 365 days in the residence of another individual; or a public or private place not designed for, or ordinarily used as, a regular sleeping accommodation for human beings.
802	IV	MIGRANCY: Being a member of a family which has at least one individual whose principal employment is in agriculture on a seasonal basis, who has been so employed within the last 24 months, and who establishes, for the purposes of such employment, a temporary abode.
901	IV	RECIPIENT OF ABUSE: Child abuse and/or neglect defined as any act or failure to act that results in harm to a infant or put an infant at risk of harm. Child abuse may physical (including shaken baby syndrome), sexual, or emotional, or neglect of an infant by a parent, caretaker, or other person in a custodial role. It may be self-reported by the individual, by a family member, documented or reported by a social worker, health care provider or other appropriate personnel.
902	IV	 INFANT OF PRIMARY CAREGIVER WITH LIMITED ABILITY TO MAKE APPROPRIATE FEEDING DECISIONS AND/OR PREPARE FOOD. Examples include, but are not limited to an infant of caregiver with the following: Documentation or self-report of misuse of alcohol, use of illegal substance, use of marijuana, or misuse of prescription medications Mental illness, including clinical degression diagnosed, documented, or reported by a physician or prescription.

• Mental illness, including clinical depression diagnosed, documented, or reported by a physician or

someone working under a physician's orders, or as self-reported by applicant/participant/caregiver.

• Physical disability to a degree which impairs ability to feed infant or limits food preparation abilities.

psychologist or someone working under a physician's orders or as self-reported by

• Intellectual disability diagnosed, documented, or reported by a physician or psychologist or

applicant/participant/caregiver.

RISK

PRIORITY

CRITERION

RISK CODE 903	<u>PRIORITY</u>	CRITERION
	IV	 IN FOSTER CARE: Designated by DSS or living in a private/public/public child placement agency licensed by the state of North Carolina/DHHS/DSS as evidenced by: entering the foster care system during the previous six months; or moving from one foster care home to another foster care home during previous six months.
904	I	ENVIRONMENTAL TOBACCO SMOKE EXPOSURE (ETS): Defined as exposure to smoke from tobacco products inside enclosed areas, like the home, place of child care, etc. ETS is also known as passive, secondhand, or involuntary smoke. The ETS definition also includes the exposure to the aerosol from electronic nicotine delivery systems.

Chapter 6C: CERTIFICATION/PARTICIPATION-NUTRITION ASSESSMENT Attachment 2 Page 18 of 22 WIC Nutrition Risk Criteria

RISK	PRIORITY	CRITERION
CODE		CHILD
		ANTHROPOMETRIC CRITERIA
103	III	 UNDERWEIGHT For age 12-23 months (weight-for-length ≤ 2.3rd percentile as plotted on the 2009 CDC/WHO Birth to 24 months gender specific growth charts*) For age 2-5 years (BMI-for-age ≤ 5th percentile as plotted on the 2000 CDC 2-20 years gender specific growth charts) OR AT RISK OF UNDERWEIGHT For age 12-23 months (weight-for-length ≤ 5th percentile as plotted on the 2009 CDC/WHO Birth to 24 months gender specific growth charts*) For age 2-5 years (BMI-for-age ≤ 10th percentile as plotted on the 2000 CDC 2-20 years gender specific growth charts)
113	III	OBESE (Children 2 – 5 years of age): 2-5 years and BMI-for-age ≥ 95 th percentile as plotted on the 2000 CDC 2-20 years gender specific growth charts
114	III	 OVERWEIGHT: age 2-5 years and BMI-for-age ≥ 85th and < 95th percentile as plotted on the 2000 Centers for Disease Control (CDC) 2-20 years gender specific growth charts OR AT RISK OF OVERWEIGHT based on the presence of one or both of the following: Child of obese mother: Having a biological mother with BMI ≥ 30.0 at time of certification of this child (BMI must be based on weight and height self-reported by the mother or on weight and height measurements taken by staff at the time of certification. If mother is pregnant or had a baby within the past 6 months, use her pre-pregnancy weight to determine BMI since her current weight will be influenced by pregnancy-related weight gain.) Child of obese father: Having a biological father with BMI ≥ 30.0 at time of certification of this child (BMI must be based on weight and height self-reported by the father or on weight and height measurements taken by staff at time of certification.)
115	Ш	HIGH WEIGHT-FOR-LENGTH (Children < 24 months of age): weight-for-length ≥ 97.7 th percentile as plotted on the 2009 CDC/WHO Birth to 24 months gender specific growth charts*
121	111	 SHORT STATURE For age 12-23 months (length-for-age ≤ 2.3rd percentile as plotted on the 2009 CDC/WHO Birth to 24 months gender specific growth charts*) For age 2-5 years (stature-for-age ≤ 5th percentile as plotted on the 2000 CDC 2-20 years gender specific growth charts) OR
		 AT RISK OF SHORT STATURE For age 12-23 months (length-for-age ≤ 5th percentile as plotted on the 2009 CDC/WHO Birth to 24 months gender specific growth charts*) For age 2-5 years (stature-for-age ≤ 10th percentile as plotted on the 2000 CDC 2-20 years gender specific growth charts) For children < 2 years old with a history of prematurity (i.e., ≤ 37 weeks gestational age), risk assignment is based on adjusted gestational age.
134	III	FAILURE TO THRIVE Presence of failure to thrive must be diagnosed by a physician/physician extender. The diagnosis may be reported or documented by a physician/physician extender, someone working under a physician's/physician extender's orders, or self-reported by parent/caretaker. The diagnosis describes an inadequate growth pattern where growth is significantly lower than what is expected for age and sex.
141	III	HISTORY OF LOW BIRTH WEIGHT (> 1500 gms - \leq 2500 gms or > 3 lbs. 5oz - \leq 5 lbs. 8 oz.) OR VERY LOW BIRTH WEIGHT (\leq 1500 gms or \leq 3 lbs. 5 oz.): current chronological age is \leq 24 months

^{*}Based on 2006 World Health Organization international growth standards.

RISK PRIORITY		<u>ITY</u>	CRITERION	
CODE 142 III			 HISTORY OF PREMATURITY (History of Preterm or Early Term Delivery: Current chronological age is < 24 months of age and Preterm Delivery: Delivery of an infant born ≤ 36 6/7 weeks gestation Early Term Delivery: Delivery of an infant born ≥ 37 0/7 and ≤ 38 6/7 weeks gestation gestational age was ≤ 37 weeks 	
SGA must have been diagnosed by a physician/physician extender. The diagnosis may be r		HISTORY OF SMALL FOR GESTATIONAL AGE (SGA): Current chronological age is < 24 months SGA must have been diagnosed by a physician/physician extender. The diagnosis may be reported or documented by a physician/physician extender, someone working under a physician's/physician extender's orders, or self-reported by parent/caretaker.		
			BIOCHEMICAL CRITERIA	
201	III		LOW HEMOGLOBIN OR HEMATOCRIT as confirmed by lab tests:Age at TestHgb (gms)Hct (%)1 to < 2 years	
211	III		ELEVATED BLOOD LEAD LEVEL: blood lead level ≥ 3.5 ug/dL within the past 12 months	
			CLINICAL CRITERIA	
341 342 343 344 345 346 347	348 349 351 352a 352b 354	355 356 357 359 360 361 362	of nutrients (see Appendix A for list of allowable medical conditions and the corresponding nutrition risk criteria codes). Condition must be diagnosed by a physician/physician extender. The diagnosis may be reported or documented by a physician/physician extender, someone working under a physician's/physician extender's orders, or self-reported by applicant/participant/guardian/caretakel	
381	III		ORAL HEALTH CONDITIONS : Conditions may include tooth decay (including nursing or baby bottle caries) or other conditions which interfere with the ability to ingest food in adequate quantity or quality such as chronic oral sores/lesions, abscessed teeth, chronic bleeding gums (gingivitis, periodontal disease), or severe malocclusions. <i>Presence of the dental problem may be diagnosed by a dentist, physician/physician extender, someone working under a dentist's or physician's/physician extender's orders; or, it may be identified through adequate documentation by the WIC CPA. If diagnosed, the diagnosis may be reported or documented by a dentist, physician/physician extender, someone working under a physician's/physician extender's orders, or self-reported by parent/caretaker.</i>	
382	III		FETAL ALCOHOL SPECTRUM DISORDERS. Conditions that cover a range of possible diagnosis including fetal alcohol syndrome (FAS), partial fetal alcohol syndrome (pFAS), alcohol-related birth defects (ARBD), alcohol-related neurodevelopmental disorder (ARND), and neurobehavioral disorder that can occur in a person whose mother consumed alcohol during pregnancy. The diagnosis may be reported by a physician/ physician extender's orders, or as self-reported by applicant/participant/caregiver.	
			DIETARY CRITERIA	
401	V		FAILURE TO MEET DIETARY GUIDELINES FOR AMERICANS AND CURRENT CHRONOLOGICAL AGE IS > 24 MONTHS. Children two years of age and older who meet the income categorical, and residency eligibility requirements may be presumed to be at nutrition risk for failure to meet Dietary Guidelines for Americans [Dietary Guidelines]. Based on an individual's estimated energy needs, the Failure to Meet the Dietary Guidelines risk criterion is defined as consuming fewer than the recommended number of servings from one or more of the basic food groups (grains, fruits, vegetables, milk products, and meat or beans.	

This risk is assigned <u>only</u> to individuals for whom a complete nutrition assessment (including assessment of the risk criterion 425 "Inappropriate Nutrition Practices for Children") has been performed and for whom no other risk(s) is identified.

_	PRIORITY	CRITERION
<u>CODE</u> 425	V	INAPPROPRIATE NUTRITION PRACTICES FOR CHILDREN defined as routine use of feeding practices that may result in impaired nutrient status, disease, or health problems. (<i>Refer to Appendix D</i>)
428	V	DIETARY RISK ASSOCIATED WITH COMPLEMENTARY FEEDING PRACTICES and current chronological age is < 24 months.
		Children who meet the eligibility requirements of income, category, and residence and who consume complementary foods, eat independently, are being weaned from breast milk or infant formula and begin to transition from a diet based on infant/toddler foods to one based on the <i>Dietary Guidelines for Americans</i> , are at risk of inappropriate complementary feeding.
		This risk is assigned only to individuals for whom a complete nutrition assessment (including assessment of the risk criterion 425 "Inappropriate Nutrition Practices for Children") has been performed and for whom no other risk(s) is identified.
		ECO-SOCIAL CRITERIA
502	NA	TRANSFER OF CERTIFICATION Person with current valid Verification of Certification (VOC) document from another State or local agency. The VOC is valid through the end of the current certification period, even if the participant does not meet the receiving agency's nutritional risk, priority or income criteria, or the certification period extends beyond the receiving agency's certification period for that category and shall be accepted as proof of eligibility for Program benefits. If the receiving agency is at maximum caseload, the transferring participant must be placed at the top of any waiting list and enrolled as soon as possible. This criterion would be used primarily when the VOC card/document does not reflect another (more specific) nutrition risk condition or if the participant was certified based on a nutrition risk condition not in use by NC.
801	V	 HOMELESSNESS: Lacking a fixed and regular nighttime residence; or having a primary nighttime residence that is: a supervised publicly or privately operated shelter (including a welfare hotel, a congregate shelter, or a shelter for victims of domestic violence) designed to provide temporary living accommodations; an institution that provides a temporary residence for individuals intended to be institutionalized; a temporary accommodation of not more than 365 days in the residence of another individual; or a public or private place not designed for, or ordinarily used as, a regular sleeping accommodation for human beings.
802	V	MIGRANCY: Being a member of a family which has at least one individual whose principal employment is in agriculture on a seasonal basis, who has been so employed within the last 24 months, and who establishes, for the purposes of such employment, a temporary abode.
901	V	RECIPIENT OF ABUSE : Child abuse and/or neglect is defined as any act or failure to act that results in harm or puts a child at risk of harm. Child abuse may be physical, sexual, or emotional or neglect of a child under the age of 18 by a parent, caretaker, or other person in a custodial role. It may be self-reported by the individual, by a family member, or by a social worker, health care provider or other appropriate personnel.
902	V	 CHILD OF A PRIMARY CAREGIVER WITH LIMITED ABILITY TO MAKE APPROPRIATE FEEDING DECISIONS AND/OR PREPARE FOOD. Examples may include individuals who are: Documentation or self-report of misuse of alcohol, use of illegal substance, use of marijuana, or misuse of prescription medications Mental illness, including clinical depression diagnosed, documented, or reported by a physician or psychologist or someone working under a physician's orders or as self-reported by applicant/participant/caregiver. Intellectual disability diagnosed, documented, or reported by a physician or psychologist or someone working under a physician's orders, or as self-reported by applicant/participant/caregiver. Physical disability to a degree which impairs ability to feed child or limits food preparation abilities.

• Physical disability to a degree which impairs ability to feed child or limits food preparation abilities.

• ≤ 17 years of age.

RISK CODE	<u>PRIORITY</u>	CRITERION
903	V	 IN FOSTER CARE: Designated by DSS or living in a private/public/public child placement agency licensed by the state of North Carolina/DHHS/DSS as evidenced by: entering the foster care system during the previous six months; or moving from one foster care home to another foster care home during previous six months.
904	III	ENVIRONMENTAL TOBACCO SMOKE EXPOSURE (ETS): Defined as exposure to smoke from tobacco products inside enclosed areas, like the home, place of child care, etc. ETS is also known as passive, secondhand, or involuntary smoke. The ETS definition also includes the exposure to the aerosol from electronic nicotine delivery systems.

(Blank Page)

MEDICAL CONDITIONS

FOR THESE CRITERIA TO APPLY:

- There must be a diagnosed medical condition present at the time of certification that may jeopardize the
 individual's nutritional status by its presence or by its treatment, through adverse effect on the
 ingestion, absorption or utilization of nutrients.
 - o the presence of the condition must be diagnosed by a physician/physician extender
 - the diagnosis may be reported or documented by a physician/physician extender, someone working under a physician's/physician extender's orders, or self-reported by applicant/participant/caretaker.

Allowable Medical Condition	Category & FNS Risk Code	Examples of Medical Condition
Cancer	All Categories 347	A chronic disease whereby populations of cells have acquired the ability to multiply and spread without the usual biologic restraints. The current condition, or the treatment for the condition, must be severe enough to affect nutritional status.
Celiac Disease	All Categories 354	An autoimmune disease precipitated by the ingestion of gluten (a protein in wheat, rye and barley) that results in damage to the small intestine and malabsorption of the nutrients from food. Also known as: Celiac Sprue Gluten-sensitive Enteropathy Non-tropical Sprue
Central Nervous System Disorders	All Categories 348	Conditions which affect energy requirements, ability to feed self, or alter nutritional status metabolically, mechanically or both. These include but are not limited to: • Cerebral Palsy (CP) • Epilepsy • Multiple Sclerosis (MS) • Neural tube defects (NTDs), such as Spina Bifida • Parkinson's disease
Mental Illness	Excludes infants 361	A syndrome characterized by clinically significant disturbance in an individuals cognition, emotion regulation or behavior that reflects dysfunction in the psychological, biological, or developmental processes underlying mental functioning. Include but not limited to: • Depression

Allowable Medical Condition	Category & FNS Risk Code	Examples of Medical Condition
		 Post=Traumatic Stress Disorder (PTSD) Personality Disorders Schizophrenia Anxiety Disorders Obsessive-Compulsive Disorder (OCD) Bipolar Disorders Attention-Deficit/Hyperactivity Disorder (ADHD)
Developmental, Sensory or Motor Disabilities Interfering with Ability to Eat	All Categories 362	Disabilities that restrict the ability to intake, chew or swallow food or require tube feeding to meet nutritional needs. Includes disabilities such as but not limited to: • Birth injury • Feeding problems due to developmental disability • Head trauma or brain damage • Minimal brain function • Other disabilities
Diabetes Mellitus	All Categories 343	Consists of a group of metabolic diseases characterized by inappropriate hyperglycemia resulting from defects in insulin secretion, insulin action or both.
Drug-Nutrient Interactions	All Categories 357	Use of prescription or over-the-counter drugs that have been shown to interfere with nutrient intake or utilization, to an extent that nutritional status will be compromised and which will be used for >3 weeks. Examples of prescribed drugs which may be included are: Dilantin, steroids, diuretics, isoniazid, phenobarbital, oral contraceptives, Depo-Provera and many antimicrobials. For additional information, refer to a current drug reference such as a Physician's Desk Reference (PDR), a text such as Food-Medication Interactions, a drug insert, or consult with a pharmacist.
Eating Disorders	Excludes infants and children 358	Eating disorders are characterized by severe disturbances in eating behaviors related to thought and emotions. The most common eating disorders are:

Allowable Medical Condition	Category & FNS Risk Code	Examples of Medical Condition
	THE RISK CODE	 Anorexia Nervosa (AN): Severe restriction of calories and fear of weight gain or Self-starvation Bulimia Nervosa (BN): recurrent episodes of binge eating followed by purging. Including self-induced vomiting, use of laxatives or excessive exercising. Recurrent binge eating followed by purging. Binge-Eating-Disorder (BED): recurrent episodes of binge eating, no purging and a sense of lack of control over food consumption and eating.
Food Allergies	All Categories 353	Adverse health effects arising from a specific immune response that occurs reproducibly on exposure to a given food.
Gastrointestinal Disorders	All Categories 342	Diseases and/or conditions that interfere with the intake, digestion, and/or absorption of nutrients. Diseases/conditions include but not limited to: • Biliary tract diseases • Gastroesophageal reflux disease (GERD) • Inflammatory bowel disease, including ulcerative colitis or Crohn's disease • Liver disease • Pancreatitis • Peptic ulcer • Post-bariatric surgery • Short bowel syndrome
Genetic and Congenital Disorders	All Categories 349	Hereditary or congenital condition at birth that causes physical or metabolic abnormality. The current condition must alter nutrition status metabolically, mechanically, or both. Disorders include but are not limited to: • Aplasitic, hypoplastic or hemolytic anemia • Bleeding disorders such as hemophilia • Cleft lip or palate • Down's syndrome • Fragile X

Allowable Medical Condition	Category & FNS Risk Code	Examples of Medical Condition
		 Muscular dystrophy Muscular dystrophy Prader-Willi Sickle cell anemia (not sickle cell trait) Symptomatic congenital cardiovascular defects Thalassemia major
Hypertension and Prehypertension	All Categories 345	Hypertension: persistently high arterial blood Pressure with systolic blood pressure above 140 mm Hg or diastolic blood pressure above 90 mm Hg Prehypertension: blood pressure readings between 130/80 to 139/89 mm Hg
Hypoglycemia	All Categories 356	Hypoglycemia can occur as a complication of diabetes, as a condition in itself, in association with other disorders, or under certain conditions such as early pregnancy, prolonged fasting, or long periods of strenuous exercise. Symptomatic hypoglycemia is a risk observed in a substantial proportion of newborns who are small for gestational age (SGA).
Inborn Errors of Metabolism	All Categories 351	Generally, refers to gene mutations or gene deletions that alter metabolism in the body, including, but not limited to: • Galactosemia • Hyperlipoproteinemia • Maple syrup urine disease (MSUD) • Phenylketonuria (PKU) • Tyrosinemia
Infectious Diseases-Acute	All Categories 352a	Acute conditions are characterized by a single or repeated episode of relatively rapid onset and short duration. The infectious disease must be present within the past 6 months. Diseases include, but not limited to: • Hepatitis A • Hepatitis E • Meningitis (Bacterial/Viral) • Parasitic Infections • Listeriosis

Allowable Medical Condition	Category & FNS Risk Code	Examples of Medical Condition	
		PneumoniaBronchitis (3 episodes in last 6 months)	
Infectious Diseases-Chronic	All Categories 352b	Chronic conditions are likely lasting a lifetime and require long-term management of symptoms. The infectious disease must be present within the past 6 months. Diseases include, but not limited to: • Human Immunodeficiency Virus (HI) • Acquired Immunodeficiency Syndrom (AIDS) • Hepatitis D • Hepatitis B • Hepatitis C	
Lactose Intolerance	All Categories 355	Syndrome of one or more of the following: diarrhea, abdominal pain, flatulence, and/or bloating, that occurs after lactose ingestion.	
Nutrient Deficiency or Disease	All Categories 341	Any currently treated or untreated nutrient deficiency or disease. Diseases caused by insufficient dietary intake of macro and micronutrients. Treated or untreated. Diseases include, but not limited to: • Protein-Energy Malnutrition • Scurvy • Rickets • Beriberi • Hypocalcemia • Osteomalacia • Vitamin K deficiency • Pellagra • Xerophthalmia • Iron deficiency	
Other Medical Conditions	All Categories 360	Diseases or conditions with nutritional implications that are not included in any of the other medical conditions. The current condition, or treatment for the condition, must be severe enough to affect nutritional status. Diseases include but are not limited to: Juvenile Idiopathic arthritis (JIA) Systemic Lupus Erythematosus Polycystic Ovary Syndrome (PCOS)	

Allowable Medical Condition	Category & FNS Risk Code	Examples of Medical Condition
		 Cardiovascular Disease (CVD) Persistent asthma (moderate or severe) requiring daily medication Cystic Fibrosis
Pre-Diabetes	Postpartum and Breastfeeding 363	Impaired fasting glucose (IFG) and/or impaired glucose tolerance (IGT). These conditions are characterized by hyperglycemia that does not meet the diagnostic criteria for diabetes mellitus.
Recent Major Surgery, Trauma, Burns	All Categories 359	Major surgery (including C-sections), physical trauma or burns severe enough to compromise nutritional status.
		 Any occurrence: within the past two (≤2) months may be self-reported more than two (>2) months previous must have the continued need for nutritional support diagnosed by a physician or a health care provider working under the orders of a physician
Neonatal Abstinence Syndrome	Infant Category 383	Symptoms of NAS generally involve the central nervous system, autonomic nervous system, and the gastrointestinal tract. The severity of the infant's symptoms is commonly assessed using the Modified Finnegan Score Sheet. The Modified Finnegan Score Sheet consists of 21 symptoms that are associated with NAS. Following the determination of a baseline score, infants are assessed every 4 hours unless the severity of the symptoms requires more frequent monitoring. The following list includes symptoms associated with NAS: • Loud, high-pitched crying • Sweating • Yawning • Sleep disturbances • Feeding difficulties • Poor weight gain • Excessive sucking

Allowable Medical Condition	Category & FNS Risk Code	Examples of Medical Condition
		RegurgitationDiarrhea
Renal Disease	All Categories 346	Any renal disease including pyelonephritis and persistent proteinuria but excluding urinary tract infection (UTI) involving the bladder.
Thyroid Disorders	All Categories 344	Thyroid dysfunctions that occur in pregnant and postpartum women, during fetal development, and in childhood are caused by the abnormal secretion of thyroid hormones. These conditions include but not limited to: Congenital Hyperthyroidism Congenital Hypothyroidism Hyperthyroidism Hypothyroidism Postpartum Thyroiditis

Chapter 6C: (CERTIFICATION/PARTI	CIPATION-NUTR	AITION ASSESSM	ENT	Attachment 2, Ap	pendix A Page 8
		(E	Blank Page)			

Inappropriate Nutrition Practices for Women – 427

Inappropriate nutrition practices are defined as <u>routine</u> practices that may result in impaired nutrient status, disease, or health problems. These practices are outlined below.

Inappropriate Nutrition Practices for Women	Examples of Inappropriate Nutrition Practices		
427.1 Consuming dietary supplements with potentially harmful consequences	Examples of dietary supplements which when ingested in excess of recommended dosages, may be toxic or have harmful consequences: Single or multiple vitamins Mineral supplements Herbal or botanical supplements/remedies/teas		
427.2 Consuming a diet very low in calories and/or essential nutrients; or impaired caloric intake or absorption of essential nutrients following bariatric surgery.	 Strict vegan diet Low-carbohydrate, high-protein diet Macrobiotic diet Any other diet restricting calories and/or essential nutrients 		
427.3 Compulsively ingesting non-food items (pica).	Non-food items: Ashes; Baking soda; Burnt matches; Clay; Dust; Carpet fibers; Chalk; Chalk; Paint chips; Soil; Starch (laundry and cornstarch).		
427.4 Inadequate vitamin/ mineral supplementation recognized as essential by national public health policy.	 Consumption of less than 27 mg of iron as a supplement daily by pregnant woman Consumption of less than 150 mcg of supplemental iodine per day by pregnant and breastfeeding women Consumption of less than 400 mcg of folic acid from fortified foods and/or supplements daily by non-pregnant woman 		
427.5 Pregnant woman ingesting foods that could be contaminated with pathogenic microorganisms.	Potentially harmful foods: Raw fish or shellfish, including oysters, clams, mussels, and scallops; Refrigerated smoked seafood, unless it is an ingredient in a cooked dish, such as a casserole; Raw or undercooked meat or poultry; Hot dogs, luncheon meats (cold cuts), fermented and dry sausage and other deli-style meat or poultry products unless reheated until steaming hot; Refrigerated pâté or meat spreads Unpasteurized milk or foods containing unpasteurized milk Soft cheeses such as feta, Brie, Camembert, blue-veined cheeses and Mexican style cheese such as queso blanco, queso fresco, or Panela unless labeled as made with pasteurized milk; Raw or undercooked eggs or foods containing raw or lightly cooked eggs including certain salad dressings, cookie and cake batters, sauces, and beverages such as unpasteurized eggnog; Raw sprouts (alfalfa, clover, and radish); or		

Chapter 6C: CERTIFICATION/PARTICIPATION-NUTRITION	ASSESSMENT Attachment 2, Appendix B
(Blank Page)	

Inappropriate Nutrition Practices for Infants – 411

Inappropriate nutrition practices are defined as <u>routine</u> use of feeding practices that may result in impaired nutrient status, disease, or health problems. These practices, with examples, are outlined below.

Inappropriate Nutrition Practices for Infants	Examples of Inappropriate Nutrition Practices
411.1 Routinely using a substitute(s) for breast milk or FDA-approved iron-fortified formula as the primary nutrient source during the first year of life.	Low-iron formula without iron supplementation. Cow's milk, goat's milk, or sheep's milk (whole, reduced fat, low-fat, skim), canned evaporated or sweetened condensed milk. Imitation or substitution milks (such as rice- or-soy-based beverages, non-dairy creamer) or other "homemade concoctions".
411.2 Routinely using nursing bottles or cups improperly.	 Examples of improper use of nursing bottles or cups: Using a bottle to feed fruit juice. Feeding any sugar-containing fluids, such as soda/soft drinks, gelatin water, corn syrup solutions, and sweetened tea. Allowing infant to fall asleep/be put to bed with a bottle at naps or bedtime. Allowing the infant to use the bottle without restriction (e.g., walking around with a bottle) or as a pacifier. Propping the bottle when feeding. Allowing an infant to carry around and drink throughout the day from a covered or training cup. Adding any food (cereal or other solid foods) to the infant's bottle.
411.3 Routinely offering complementary foods* or other substances that are inappropriate in type or timing. *Complementary foods are any foods or beverages other than human milk or infant formula.	Adding sweet agents such as sugar, honey, or syrups to any beverage (including water) or prepared food, or used on a pacifier Introducing any food other than human milk or iron-fortified infant formula before 6 months of age.
411.4 Routinely using feeding practices that disregard the developmental needs or stage of the infant.	 Inability to recognize, insensitivity to, or disregarding the infant's cues for hunger and satiety (e.g., forcing an infant to eat a certain type and/or amount of food or beverage or ignoring an infant's hunger cues). Feeding foods of inappropriate consistency, size, or shape that put infants at risk of choking. Not supporting an infant's need for growing independence with self-feeding (e.g., solely spoon-feeding an infant who is able and ready to finger-feed and/or try self-feeding with appropriate utensils). Feeding an infant food with inappropriate textures based on his/her developmental stage (e.g., feeding primarily pureed or liquid foods when the infant is ready and capable of eating mashed, chopped or appropriate finger foods).

Inappropriate Nutrition Practices for Infants	Examples of Inappropriate Nutrition Practices	
411.5 Feeding foods to an infant that could be contaminated with harmful microorganisms or toxins.	 Examples of potentially harmful foods: Unpasteurized fruit or vegetable juice Unpasteurized dairy products or soft cheese such as feta, Brie, Camembert, blue-veined, and Mexican-style cheese. Honey (added to liquid or solids, used in cooking, as part of processed foods, on a pacifier, etc.). Raw or undercooked meat, fish, poultry, or eggs. Raw vegetable sprout (alfalfa, clover, bean, and radish). Deli meats, hot dogs, and processed meats (avoid unless heated until steaming hot). Donor human milk acquired directly from individuals or the Internet. 	
411.6 Routinely feeding inappropriately diluted formula.	 Failure to follow manufacturer's dilution instructions (to include stretching formula for household economic reasons). Failure to follow specific instructions accompanying a prescription. 	
411.7 Routinely limiting the frequency of nursing of the exclusively breastfed infant when human milk is the sole source of nutrients.	Examples of inappropriate frequency of nursing:	
411.8 Routinely feeding a diet very low in calories and/or essential nutrients	 Examples: Strict vegan diet. Macrobiotic diet. Other diets very low in calories and/or essential nutrients. 	
411.9 Routinely using inappropriate sanitation in preparation, handling, and storage of expressed human milk or formula.	 Limited or no access to a: Safe water supply (documented by appropriate officials, e.g. municipal or health department authorities). Heat source for sterilization. Refrigerator or freezer for storage. Failure to prepare, handle and store bottles, storage containers or breast pumps properly. Examples include: Human Milk: Thawing/heating in a microwave oven. Refreezing. Adding freshly expressed unrefrigerated human milk to frozen human milk. Adding freshly pumped, chilled human milk to frozen human milk in an amount that is greater than the amount of frozen human milk. Feeding thawed human milk more than 24 hours after it was thawed. Saving human milk from a used bottle from another feeding. Failure to clean breast pump per manufacturer's instruction. Feeding donor human milk acquired directly from individuals or the Internet. 	
	 Formula: Failure to prepare and/or store formula per manufacturer's or physician instructions Storing at room temperature for more than one (1) hour Using formula in a bottle one (1) hour after the start of a feeding Saving formula from a used bottle for another feeding 	

Chapter 6C: CERTIFICATION/PARTICIPATION-NUTRITION ASSESSMENT

Attachment 2, Appendix C

	Failure to clean baby bottle properly
411.10 Feeding dietary supplements with potentially harmful consequences	Examples of dietary supplements which, when fed in excess of recommended dosage, may be toxic or have harmful consequences: • Single or multi-vitamins • Mineral supplements. • Herbal or botanical supplements/remedies/teas.
411.11 Routinely not providing dietary supplements recognized as essential by national public health policy when an infant's diet alone cannot meet nutrient requirements.	 Infants 6 months of age or older who are ingesting less than 0.25 mg of fluoride daily when the water supply contains less than 0.3 ppm fluoride. Infants who are exclusively breastfed, or who are ingesting less than 1 liter (or 1 quart) per day of vitamin D-fortified formula, and are not taking a supplement of 400 IU of vitamin D.

	Attachment 2, Appendi
(Blank Pag	re)
(Diank Lag	

Inappropriate Nutrition Practices for Children – 425

Inappropriate nutrition practices are defined as <u>routine</u> use of feeding practices that may result in impaired nutrient status, disease, or health problems. These practices, with examples, are outlined below.

Inappropriate Nutrition Practices for Children	Examples of Inappropriate Nutrition Practices
425.1 Routinely feeding inappropriate beverages as primary milk source.	 Examples of inappropriate beverages as primary milk source: Non-fat or reduced-fat milks (between 12 and 24 months of age unless allowed by State agency policy for a child for whom overweight, or obesity is a concern) or sweetened condensed milk. Goat's milk, sheep's milk, imitation or substitute milks (that are unfortified or inadequately fortified) or other "homemade concoctions".
425.2 Routinely feeding a child any sugar-containing fluids.	Examples of sugar-containing fluids:
425.3 Routinely using nursing bottles, cups or pacifiers improperly.	 Using a bottle to feed Fruit juice, or Diluted cereal or other solid foods. Allowing the child to fall asleep or be put to bed with bottle at naps or bedtime. Allowing the child to use the bottle without restriction (e.g., walking around with a bottle) or as a pacifier. Using a bottle for feeding/drinking beyond 14 months of age. Using a pacifier dipped in sweet agents such as sugar, honey, or syrups. Allowing a child to carry around and drink throughout the day from a covered or training cup.
425.4 Routinely using feeding practices that disregard the developmental needs or stage of the child.	 Inability to recognize, insensitivity to, or disregarding the child's cues for hunger and satiety (e.g., forcing a child to eat a certain type and/or amount of food/beverage or ignoring a hungry child's requests for appropriate foods). Feeding foods of inappropriate consistency, size, or shape that put children at risk of choking. Not supporting a child's need for growing independence with self-feeding (e.g., solely spoon-feeding a child who is able and ready to finger-feed and/or try self-feeding with appropriate utensils). Feeding a child food with an inappropriate texture based on his/her developmental stage (e.g., feeding primarily pureed or liquid food when the child is ready and capable of eating mashed, chopped or appropriate finger foods).

Inappropriate Nutrition Practices for Children	Examples of Inappropriate Nutrition Practices
425.5 Feeding foods to a child that could be contaminated with harmful microorganisms.	 Examples of potentially harmful foods for a child: Unpasteurized fruit or vegetable juice. Unpasteurized dairy products or soft cheeses such as feta, Brie, Camembert, blue-veined, and Mexican-style cheese. Raw or undercooked meat, fish, poultry, or eggs. Raw vegetable sprouts (such as alfalfa, clover, bean, and radish). Deli meats, hot dogs, and processed meats (avoid unless heated until steaming hot).
425.6 Routinely feeding a diet very low in calories and/or essential nutrients.	 Examples: Vegan diet Macrobiotic diet Other diets very low in calories and/or essential nutrients
425.7 Feeding dietary supplements with potentially harmful consequences.	Examples of dietary supplements which when fed in excess of recommended dosage may be toxic or have harmful consequences: Single or multi-vitamins; Mineral supplements; and Herbal or botanical supplements/remedies/teas
425.8 Routinely not providing dietary supplements recognized as essential by national public health policy when a child's diet alone cannot meet nutrient requirements.	 Providing children under 36 months of age less than 0.25 mg of fluoride daily when the water supply contains less than 0.3 ppm fluoride. Providing children 36-60 months of age less than 0.50 mg of fluoride daily when the water supply contains less than 0.3 ppm fluoride. Not providing 400 IU of Vitamin D if a child consumes less than 1 liter (or 1 quart) of Vitamin D fortified milk or formula.
425.9 Routine ingestion of non-food items (pica).	 Examples of inappropriate non-food items Ashes; Carpet fibers; Cigarettes/cigarette butts; Clay; Dust; Foam rubber; Paint chips; Soil; Starch (laundry and cornstarch).

Procedures For Measuring And Weighing Measuring Recumbent Length

Age

- Infants
- Children age 12 months to less than 24 months

Materials/Equipment

- Recumbent length board with fixed headboard and movable footboard, both at right angles
- Two (2) people are required; the measurer and an assistant (assistant could be child's parent/guardian/caretaker).

Note: Prior to measuring a participant or applicant, it is essential to consider their right to privacy, dignity and respect. All applicant or participant information is confidential.

Refer to chapter 16 for information related to confidentiality.

Procedure*

- 1. Put a clean paper sheet on measuring board, being sure to cover the fixed head board.
- 2. Remove shoes, hats and bulky clothing from child being measured.
- 3. With the help of the assistant, position the child face-up on the measuring board with the head placed against the fixed headboard. The assistant should stand behind the headboard and hold the child's head firmly against the headboard.
- 4. With the child positioned so the head, shoulders, back and buttocks are flat along the center of the board, the measurer should hold the child's knees together, gently pushing them down against the board with one hand to fully extend the child. With the other hand, the measurer should slide the movable footboard toward the child's feet and place the footboard so both heels are firmly against it with toes pointing directly upward.
- 5. Read and record the measured length to the nearest 1/8 inch.
- 6. If, after the Crossroads system plots the length, the measurement is remarkably different from previous measures, the child should be re-measured.
- 7. Length boards should be sanitized between clients.

* Measuring in special situations:

- 1. *Child is unable to straighten:* In this case, an approximate length can be obtained using the sum of partial measures. Straighten the child as much as possible then measure from the top of the head to the end of the spine, then from the end of the spine to the back of the knee, then from the back of the knee to the base of the heel. Add the measurements to determine the length.
- 2. Child is too long for the length board: In this case, a longer length board is best practice. Alternatively, attempt to obtain measures from the child's medical home. If no current reliable measure is available, an approximate length can be obtained by using a flat surface, a tape measure and two hard flat blocks (or books). Position the child face-up on the flat surface, place the blocks perpendicular to the flat surface at the child's head and feet and measure the distance between the blocks.

Procedures For Measuring And Weighing Measuring Standing Height

Age

- Children two (2) years of age and older who can stand unassisted
- Adolescents and adults*

Equipment

- Wall mounted measuring board with movable headboard (stadiometer), marked in increments of 1/8 inch. Stadiometers must be checked for accuracy of height. Also, if a stadiometer protrudes from the wall such that all four contact points (see Step 3, below) are not in a straight line, an adaptation such as a heel strike plate should be made to the floor or the wall to accommodate this.
- Two (2) people, the measurer and an assistant, may be required for children. The assistant could be the child's parent/guardian or caretaker.

Note: Prior to measuring a participant or applicant, it is essential to consider their right to privacy, dignity and respect. All applicant or participant information is confidential.

Refer to chapter 16 for information related to confidentiality.

Procedure*

- 1. Have child's parent/caretaker remove child's shoes, hats and bulky clothing. Ask adult to remove shoes, hats and bulky, outer clothing.
- 2. Position the child/adult against the measuring device facing forward, instructing child/adult to stand straight and tall, with shoulders level, hands at sides.
- 3. Make sure the child/adult stands flat-footed with feet slightly apart and knees extended, looking straight ahead, then check for four (4) contact points: 1) head, 2) shoulders, 3) buttocks, and 4) the back of the heels. If necessary, ensure the child's lower body stays in position by having the assistant firmly press his or her hands on the child's knees and ankles.*
- 4. Lower the headboard until it firmly touches the crown of the head.
- 5. Read and record the measured height to the nearest 1/8 inch.
- 6. If, after the Crossroads system plots the height, the measurement is remarkably different from previous measures, the child or adult should be re-measured.
- 7. Between each client, sanitize the head board and replace the disposable paper sheet on which the child/adult stands. If a disposable paper sheet is not use, then the floor must be sanitized between each client.
- * If the client cannot stand straight (due to obesity, scoliosis, or some other reason) and make contact with the board at the four points as recommended in Step 3, try to have client stand as reasonably straight as possible.

Procedures For Measuring And Weighing Weighing – Infant Scale

Age

- Infants
- Young children with weights up to scale tolerance, usually 30 pounds

Equipment

• Infant scale with beam balance or digital infant scale. (The accuracy of scales must be tested annually. Refer to Section 2 for more information.)

Note: Prior to measuring a participant or applicant, it is essential to consider their right to privacy, dignity and respect. All applicant or participant information is confidential.

Refer to chapter 16 for information related to confidentiality.

Procedure*

- 1. Put clean, paper sheet on scale.
- 2. Beam balance scales: Balance the scales at zero position, i.e. with paper sheet on tray; place the main and fractional sliding beam weights directly over their zero positions. Check to see if the scale balance indicator is centered and adjust if needed to assure that the scale is balanced at zero.
- 3. Remove child's shoes and outer clothing. A t-shirt and a clean dry diaper may be worn. If child is wearing braces and/or orthotics, remove these also.
- 4. Place child in center of scale (may be sitting or lying down).
- 5. Beam balance scale: Move the weight on the main beam away from the zero position (left to right) until the indicator shows excess weight, then move the weight back (right to left) towards the zero position until too little weight has been obtained. Move the weight on the fractional beam away from the zero position (left to right) until the indicator is centered and stationary. Read and record weight to the nearest ½ ounce.
- 6. Digital scale: Allow the scale to lock onto a weight. Read the weight in the display area of the scale. Record the weight value including the first number to the right of the decimal.
- 7. If, after the Crossroads system plots the weight the plotted weight is remarkably different from previous weights taken, the child should be reweighed.
- 8. Scales should be sanitized between clients.
- * Weighing in special situations:
- 1 Child cannot stand unassisted but is too heavy or long for an infant scale: Follow steps 1-3 above.
 - a Beam Balance Scale: Ask the parent to hold the child and weigh both individuals together. Without removing any clothes or shoes, weigh only the adult and subtract this weight from the weight of both together.
 - b Digital Scale: Turn off the scale and ask the parent to stand on the scale, facing out. Turn on the scale; be sure it reads 0.0 and hand the child to the parent.
- 2 Child is too heavy to lift:
 - Ask the parent if he or she knows the child's weight at the time of the last visit to the child's medical home, or, if at all possible, attempt to locate wheelchair scales to obtain a more current weight.

Procedures For Measuring And Weighing Weighing – Standing Scale

Age

- Children who can stand unassisted
- Adolescents and adults *

Equipment

• Standard platform beam balance scale or digital scale. (The accuracy of scales must be tested annually. Refer to Section 2 for more information.)

Note: Prior to measuring a participant or applicant, it is essential to consider their right to privacy, dignity and respect. All applicant or participant information is confidential. Refer to chapter 16 for information related to confidentiality.

Procedure*

- 1. Beam balance scales: Balance the scales at zero position by placing the main and fractional sliding beam weights directly over their zero positions. Check to see if the scale balance indicator is centered, assuring the scale is balanced at zero.
- 2. Have child's caretaker remove child's shoes, hat and heavy clothing (including jeans and sweaters/sweatshirts). Ask adults to remove shoes, hats, bulky outer clothing, and heavy belts or jewelry.
- 3. Have child/adult stand with both feet in the center of the platform, body upright and arms hanging naturally (children with wandering hands may do better if asked to place their hands on their hips or stomachs or to fold their arms).
- 4. Beam balance scale: Move the weight on the main beam away from the zero position (left to right) until the indicator shows excess weight, then move the weight back (right to left) towards the zero position until too little weight has been obtained. Move the weight on the fractional beam away from the zero position (left to right) until the indicator is centered and stationary. Read and record weight to the nearest ½ pound.
- 5. Digital scale: Allow the scale to lock onto a weight. Read the weight in the display area of the scale. Record the weight value including the first number to the right of the decimal.
- 6. If, after the Crossroads system plots the weight, the plotted weight is remarkably different from previous plotted weights, the child/adult should be re-weighed.

^{*} If unable to get a weight on a client due to obesity, attempt to get the weight from the client's medical home.

Chapter 6D Certification/Participation - Participant Notifications

Table of Contents

This chapter describes the process of informing participants about the WIC Program and their rights and responsibilities and the notifications that are used to inform participants about their eligibility and participation.

l	Participant Rights And Responsibilities
Section 2.	Participant Notices
1	Required Notices
ı	Optional Notices
ı	Required Content of Notices
I	Required Documentation of Notices
Attachments	
Attachment 1.	Summary of Required Participant Notices
Attachment 2.	NC WIC Program Notice Reference Table
Attachment 3.	Sample NC WIC Program Notice
Attachment 4.	NC WIC Multilingual Tagline Notice

Participant Rights and Responsibilities

Participants in the WIC Program are both entitled to certain rights and information and are expected to accept certain responsibilities of participation.

■ Rights And Responsibilities

At the initial certification and every subsequent certification, the applicant/participant/parent/guardian/caretaker must read, or have read to them in their language of preference, the statements of rights and responsibilities under the WIC Program. These statements are as follows:

- 1. Standards for eligibility and participation in the WIC Program are the same for everyone, regardless of race, color, national origin, age, disability, or sex.
- 2. I have applied to receive WIC benefits from the Federal Government. Program officials may check the truth of the information I have provided. I certify that the information I have provided to decide my eligibility is correct.
- 3. The local agency will decide whether I may receive WIC benefits. To appeal the decision, I must ask for a fair hearing no more than 60 days after the local agency tells me the decision.
- 4. The local agency will offer me health services and nutrition education and will encourage me to participate in these services.
- 5. Lying and hiding or withholding facts may mean that I will have to repay, in cash, the State Agency for the value of foods that I should not have received. I may be charged with breaking state and federal law. I certify that I do not receive benefits from another WIC clinic.
- 6. The WIC program may give information to other public organizations designated by the state health officer to enhance the health, education, or well-being of WIC applicants and participants. I understand that the organizations may contact me, but they may not give my information to anyone else without asking my permission.
- 7. Exchanging the NC eWIC card, WIC foods and/or formula for cash, credit, non-food items, or non-WIC food, is a violation subject to federal and state sanctions.
- 8. The local agency may routinely ask me about my plans to move out of state. I am aware that I may obtain free of charge the Out of State Transfer Information Sheet that serves as Verification of Certification. This document contains key family information to minimize disruption in my WIC services when transferring out of state.

After reading or having read to them, the applicant/participant/parent/guardian/caretaker must indicate by signing the signature pad, that s/he has provided accurate information; understands his/her rights and responsibilities as related to the WIC Program; and understands his/her right to a fair hearing.

During remote services, the local agency can accept alternative electronic signatures from the applicant/participant or Parent/Guardian/Caretaker to indicate understanding of information.

■ Explanation Of The WIC Program

At a minimum, staff should assure that the participant/parent/guardian/caretaker understands the following about the WIC Program.

- The purpose of the WIC Program is to provide nutrition education, supplemental foods, referrals to health and social service programs and breastfeeding promotion and support to achieve positive health outcomes.
- The purpose of the nutrition assessment is to identify each participant's nutrition needs and interests so that staff can develop a plan of nutrition care and provide program benefits and make appropriate referrals to other health and social service programs in response to the participant's needs and interests.
- That WIC staff hopes their relationship with them is a partnership with two-way communication working to achieve positive health outcomes.
- WIC food benefits are prescribed for the individual to promote and support the nutritional well-being of the participant, but are not intended to provide all the participant's daily food requirements. If the food benefits provided are in excess of what the participant can use, the participant/parent/guardian/caretaker should discuss this with the CPA so the food package can be tailored to better meet the needs. The sale or intent to sell or trade verbally, in print or online any WIC Program benefits is strictly prohibited. See Chapter 6F for more information regarding participant violations and sanctions.
- Each participant must reapply at the end of the certification period and be reassessed for WIC Program eligibility.

Participant Notices

Notification must be provided to applicants or participants at specific times during the application process or certification period. All notices must be given in writing. See Attachment 1 for a summary of required participant notices.

The North Carolina WIC Program Notice is a multi-purpose notice that can be customized as applicable to the participant. This notice is used to provide written notification when subsequent certification is due, when mid-certification assessment is due, and when participants become no longer eligible during the certification period/termination is due. See Attachment 2.

The Crossroads system generates participant notices in both English and Spanish based on Language Read field on the Family Demographics screen. Other languages are not currently supported. If a language other than English or Spanish is selected for Language Read, an English version of the notice will be generated and the local agency must provide a multilingual tagline notice to accompany the program notice. See Attachment 4 for the NC WIC Program multilingual tagline notice, called the 'Notice of Free Interpretation and Available Assistance Services'. The resource can be ordered using the Community Nutrition Services Section Materials Requisition Form.

■ Required Notices

Staff must provide the following program notices to participants as specified (see Attachments 1, 2, and 4).

Application Ineligibility

This notice must be used at initial certification or subsequent certification when an applicant/participant is found to be ineligible. Local agencies should ensure that the applicant/participant/parent/guardian/caretaker reads, or has the notification read to them in their language of preference. If the applicant/participant/parent/guardian/caretaker leaves the agency before receiving the written notice of ineligibility, the notice must be mailed to the applicant/participant/parent/guardian/caretaker's address of record.

Staff must generate the Ineligibility Notification and customize as applicable to the applicant/participant using the following list of reasons:

- You are not in a category of participant that we serve
- Your income is greater than what is allowed
- You do not have a nutrition risk
- You do not live in an area that we serve

Subsequent Certification Due

Staff must generate the *North Carolina WIC Program Notice* and customize as applicable to the participant. This serves as notification of the upcoming expiration of the participant's current certification and need for subsequent certification. This written notice must be given at least 15 days before the expiration of each certification period.

Mid-Certification Assessment Due

Staff must generate the *North Carolina WIC Program Notice* and customize as applicable to the participant. This serves as notification of the upcoming mid-certification visit for infants, children, and breastfeeding women.

No Longer Eligible/Termination Due

Staff must generate the *North Carolina WIC Program Notice* and customize as applicable to the participant using the following list of reasons.

- Fifth birthday
- One year since your baby was born
- Stopped breastfeeding after your baby turns six months
- Six months since your pregnancy ended
- Moved outside our service area
- No longer income eligible
- Participant or parent/guardian/caretaker request
- Suspension or removal from the program because you have not used your program benefits the rights way OR because you have not treated WIC staff OR WIC vendors in the right way
- Reside in an institution/homeless facility that does not follow conditions necessary for you to participate in WIC

Missed Initial Certification Appointment

Local agencies must send this notice within 10 days when a pregnant woman misses her initial certification appointment. All other applicants must receive this notice within 15 days of the missed initial certification appointment.

Missed Subsequent Certification Appointment

Participants must receive this notice within 15 days of the missed subsequent certification appointment.

■ Optional Notices

When determined feasible or beneficial (such as low participation rate), the following notices can be printed on an individual basis or in a batch process.

Initial Certification Appointment

- Booked Initial Certification Appointment Notification
- Cancelled Initial Certification Appointment Notification
- Rescheduled Initial Certification Appointment Notification

Subsequent Certification Appointment

- Booked Subsequent Certification Appointment Notification
- Cancelled Subsequent Certification Appointment Notification
- Rescheduled Subsequent Certification Appointment Notification

Food Benefit Issuance Appointment

- Booked Food Benefit Issuance Appointment Notification
- Cancelled Food Benefit Issuance Appointment Notification
- Missed Food Benefit Issuance Appointment Notification
- Rescheduled Food Benefit Issuance Appointment Notification

Nutrition Education Individual Appointment

- Booked Nutrition Education Individual Appointment Notification
- Cancelled Nutrition Education Individual Appointment Notification
- Missed Nutrition Education Individual Appointment Notification
- Rescheduled Nutrition Education Individual Appointment Notification

■ Required Content Of Notices

All notices must include a reason for the action being taken, (e.g., the reason a participant is no longer eligible) and the full USDA non-discrimination statement. Notifications that reflect a decision about eligibility and/or termination must also include a statement of the participant's right to a fair hearing.

Refer to Chapter 4 for information on the nondiscrimination statement and to Chapter 14 for information on fair hearings.

■ Required Documentation of Notices

The Crossroads system automatically documents all notices generated.

Summary of Required Participant Notices

Notice	Required For	When Notice Must Be Given	Crossroads Location
Application Ineligibility	• Applicants found to be ineligible at time of initial certification or subsequent certification.	• At time of eligibility assessment.	Income Information ScreenCertification Summary Screen
North Carolina WIC Program Notice	 Participants who become ineligible within a certification period. Participants who will be terminated due to categorical ineligibility. All participants whose certification is due to expire. Mid-certification assessment for: infants certified until first birthday breastfeeding women certified until infant's first birthday children 	• See Attachment 2	 Certification Summary Screen Issue Food Instruments Screen
Missed Initial Certification Appointment	Applicants who miss the initial certification appointment.	 Pregnant women: Within 10 days of the missed initial certification appointment All other participant categories: Within 15 days of the missed initial certification appointment 	Operations Dropdown → Notifications
Missed Subsequent Certification Appointment	Participants who miss a subsequent certification appointment	Within 15 days of the missed subsequent certification appointment	Operations Dropdown → Notifications

NC WIC Program Manual October 2016

NC WIC Program Notice Reference Table

Selection on	WIC Category				
NC WIC Program Notice	Pregnant	Breastfeeding	Non-Breastfeeding	Infant	Children
Subsequent Certification Due: This written notice must be given at least 15 days before the expiration of each certification period.	At Certification	n/a	n/a	Last visit before certification period expires	Last visit before certification period expires
Mid-Certification Assessment Due: This serves as notification of the upcoming mid-certification visit for infants, children, and breastfeeding women.	n/a	Last visit before Mid-Certification Assessment appointment	n/a	Last visit before Mid-Certification Assessment appointment	Last visit before Mid-Certification Assessment appointment
No Longer Eligible/Termination Due: This written notice must be given when the participant is no longer eligible for the NC WIC Program and must be given to the participant within 15 days after the participant is determined to be ineligible or terminated from the program.	At Certification OR As needed	When she reports she has stopped breastfeeding and is more than six months postpartum OR Last visit before certification period expires OR As needed	At Certification OR As needed	As needed	Last visit before fifth birthday OR As needed

NC WIC Program Manual October 2024

Attachment 2

Sample North Carolina WIC Program Notice

North Carolina WIC Program Notice

<Todays Date>

Dear <Individual First Name> <Individual Last Name>

Jear Sindividual First Name> Sindividual East Name>
Thank you for participating on WIC! Your continued participation is important to us. We hope the nutrition and education benefits you receive help your family.
Subsequent Certification
Your current certification for WIC ends on <certification date="" end="">. If you do not already have an appointment, please call us to schedule an appointment before your certification ends.</certification>
Mid-certification Assessment
We check to see how babies are growing and eating. If you do not already have an appointment, blease call us to schedule an appointment. We look forward to seeing you and your baby!
We would like to check to see how you and your baby are doing. If you do not already have an appointment, please call us to schedule an appointment. We look forward to seeing you and your baby!
We check to see how children are growing and eating. If you do not already have an appointment, blease call us to schedule an appointment. We look forward to seeing you and your child!
No Longer Eligible/Termination Due

Program information may be made available in languages other than English. Persons with disabilities who require alternative means of communication to obtain program information (e.g., Braille, large print, audiotape, American Sign Language), should contact the responsible state or local agency that administers the program or USDA's TARGET Center at (202) 720-2600 (voice and TTY) or contact USDA through the Federal Relay Service at (800) 877-8339.

To file a program discrimination complaint, a Complainant should complete a Form AD-3027, USDA Program Discrimination Complaint Form which can be obtained online at: https://www.usda.gov/sites/default/files/documents/ad-3027.pdf, from any USDA office, by calling (866) 632-9992, or by writing a letter addressed to USDA. The letter must contain the complainant's name, address, telephone number, and a written description of the alleged discriminatory action in sufficient detail to inform the Assistant Secretary for Civil Rights (ASCR) about the nature and date of an alleged civil rights violation. The completed AD-3027 form or letter must be submitted to USDA by:

1. mail:

U.S. Department of Agriculture Office of the Assistant Secretary for Civil Rights 1400 Independence Avenue, SW Washington, D.C. 20250-9410; or

2. fax:

(833) 256-1665 or (202) 690-7442; or

3. **email**:

program.intake@usda.gov

This institution is an equal opportunity provider.

Chapter 6E Certification/Participation - Certification In Special Situations

Table of Contents

This chapter describes policies and procedures related to the certification of individuals in situations that are out of the daily routine.

Section 1.	Transfer of Certification
Section 2.	Residents Of Institutions and Homeless Facilities
Section 3. Attachment	Waiting Lists

Institutions and Homeless Facilities Letter of Compliance for the WIC

Program (example letter)

Attachment 1.

Transfer of Certification

The primary intent of the transfer or Verification of Certification (VOC) provision is to ensure seamless and continued participation of certified participants through the entirety of their certification period.

It is important to take steps throughout the certification period to ensure that the participant/parent/guardian/caretaker know the availability, process and purpose of the VOC. This includes VOC availability, the process for requesting a VOC as in the Rights and Responsibilities statement, and local agency staff routinely asking participants if they plan to move during the certification period. Populations that tend to move frequently include migrant farm workers, homeless participants, persons who live in institutions or homeless facilities, and military participants. Staff must print from the Crossroads system the Out of State Transfer Information sheet for a family in which there is a migrant farm worker and to any other family that is likely to be relocating during the certification period. Staff should also provide the NC WIC Program Notice and tailor the notice according to the participant's situation. Refer to Chapter 6D for information on providing notifications.

Participants and families moving within NC will not need the Out of State Transfer Information sheet from the local agency they are leaving. The receiving local agency (agency to which the family is transferring into) will simply transfer the family record to their agency using the Crossroads system.

■ Verification Of Certification (VOC)

The Out of State Transfer Information sheet serves as verification of certification and is provided to participants who are planning to move out of state. It is addressed to the participant (if an adult) and the parent/guardian/caretaker of an infant or child participant. VOC documents, though unique for each state and the WIC Overseas Program, are recognized nationally. North Carolina VOC is valid to the end of the participant's certification period and is designed to serve more than one participant in a family. All information for the family is compiled automatically from the Crossroads system.

- VOC documents may be unique from state to state. In order to provide key information for the seamless provision of WIC services and to prevent duplicate benefit issuance (dual participation), WIC regulations include eight items that must be present on the VOC documents as described below:
 - Name of participant,
 - Date the certification was performed,
 - Date income eligibility was determined,
 - The nutritional risk of the participant,
 - Date the certification expires,
 - The signature and printed name of the certifying local agency official,
 - The name address and phone number of the certifying agency, and

• An identification number or other form of VOC accountability.

Additional information provided but **not** required:

- Food Benefit Data: first date to spend, last date to spend, name of exempt formula or medical food, medical reason for prescription, and prescription expiration date (if applicable) or food prescribed.
- Food Prescription: participant name, (name of exempt formula, medical food, or food prescribed, medical reason and prescription expiration date if applicable) or food prescribed.

■ State VOC Point Of Contact Personnel

If clients present with questionable or missing information or without the Verification of Certification the receiving agency is encouraged to contact the sending agency to verify any questionable information contained on the VOC. If the local agency cannot successfully obtain VOC information from the sending agency they should connect with the designated VOC contact for that state. Listings of state VOC point of contact personnel may be accessed at the following website: https://www.fns.usda.gov/contacts.

State VOC personnel have one business day from the contact request to retrieve necessary information. If a local agency cannot verify the certification status within this time frame local agency staff must treat the family as new applicants and determine program eligibility within appropriate processing standards. Handwritten information is permitted/acceptable if the current management information system or form does not currently include certain information.

A signed client release is not required to provide certification information to another WIC Program or WIC Overseas agency. Local agencies must not routinely require participants to sign a release of information with other WIC State or local agencies. Regulations allow a sending WIC agency to share information about a transferring participant with a receiving agency, without prior consent or written release by the participant.

■ Assisting Transferring Families

Staff must assist families who are moving within NC by identifying a WIC Program in their new residence location. Staff should inform families that the receiving WIC Program will transfer electronically the family records into their agency using the Crossroads system.

- Assist "overseas" transfers. In addition to a VOC, a WIC participant who is a member of the Armed Forces, a civilian employee of a military department, or a Department of Defense (DOD) contractor and his/her family members who indicate intent to relocate overseas during a certification period should be given the following information about the DOD WIC Overseas Program.
 - There is no guarantee that the Department of Defense (DOD) WIC Overseas Program

will be operational at the overseas site where they will be transferred. Locations of the WIC Overseas Program can be found at: http://tricare.mil//Wic/.

• By law, only certain individuals are eligible for the WIC Overseas Program. Issuance of the VOC (Out of State Transfer Information sheet) does not guarantee continued eligibility and participation in the WIC Overseas Program.

Information about the WIC Overseas Program may be accessed on the TRICARE website http://tricare.mil//Wic/.

Terminate the participant. Once it is known that a family has transferred out of state, local agency staff should terminate the family from their program and deactivate the family's eWIC card on the Issue EBT Card screen or void any current and future benefits on the Food Instrument List screen. Refer to Chapter 6D for information on providing notifications.

■ Accepting Transferring Families

- In State Transfer: when a transferring family contacts the WIC office in their new location, WIC staff should transfer the family without delay to ensure that the family receives program benefits to which they are entitled. WIC staff must complete the transfer using the Crossroads system which moves the electronic record into the receiving agency. Refer to Section 3 for information on enrolling transferring families if the local agency has a waiting list.
- Display: "Are you Moving" Poster The "Are You Moving" poster must be displayed where it may be read by those who receive WIC services. It may also be displayed in group or individual nutrition education areas. Posters may be ordered from the Community Nutrition Services Section (CNSS) using the CNSS requisition form.

Transfers from Out of State:

VOC documentation from a WIC Program in another state or WIC Overseas Program must contain at minimum these elements to be valid:

- participant name
- most recent certification date
- date the current certification period expires

NOTE: Transferring participants who present a VOC with a minimum of these items must be treated as if the VOC contains all the required information. If a nutritional risk code is not documented on the VOC or if the participant was certified based on a nutrition risk condition that is no longer in use by the receiving agency, the receiving agency must use the equivalent risk code" Transfer of Certification" to establish nutritional risk for that participant. Refer to Chapter 6C for information on nutrition risk code. All VOC documents must be scanned into the Crossroads System upon receipt.

Some states limit the certification of infants, children, and postpartum breastfeeding women to a six-month period. If an infant, child or postpartum breastfeeding woman transfers from one of these states, their certification period will be changed to reflect the North Carolina certification period.

Staff must use professional judgment around issuance of food benefits to a transferred family from another state. Out-of-state electronic benefits card (EBT) cannot be used in NC. The into-state transferring family must surrender to the local agency any unused food instruments (FIs) and cash-value vouchers (CVVs) or Electronic Benefit Transfer (EBT) card in their possession. The local agency must destroy any FIs, CVVs or EBT card(s) from the transferring family. Do not return the FIs, CVVs or EBT cards to the sending agency or to CNSS.

When the transferring family claims unused FIs/CVVs or EBT card are misplaced or lost during moving, staff must verify which months of food benefits have been issued by contacting the transferring agency. Staff is not allowed to reissue food benefits if the transferring agency issued food benefits and they are still in date. Refer to Chapter 8 on food benefits misplaced by the recipient.

When the transferring family provides the receiving local agency with FIs or CVVs or EBT card, staff should do the following:

- For the current month, if the family has already redeemed part of their FIs/CVVs, issue a prorated food package by adjusting the first month's food prescription based on the amount of benefits already redeemed. If the FIs and CVVs have not been redeemed and all are in hand, then establish a family issuance day and issue a full food package.
- For future months, issue a food package to the extent practicable that ensures the participant receives the maximum monthly allowance.

Residents Of Institutions And Homeless Facilities

Residents of institutions and homeless facilities who are eligible for WIC may participate in the program. Refer to Chapter 6A, Section 5 on documentation of residency for residents of institutions and homeless facilities.

■ Definition Of Institutions And Homeless Facilities

Institutions and homeless facilities are two different types of places.

Institution. An institution is any residential accommodation, other than a private residence or homeless facility, which provides meal service. Examples include women's shelters, maternity homes, institutions where pregnant women are incarcerated, and colleges.

Homeless Facility

A homeless facility is any facility that fits the following definitions and also provides meal service.

- a supervised public or privately operated shelter designated to provide temporary living accommodations (such as a rescue mission, congregate shelter, or shelter for victims of domestic violence); or
- a facility that provides a temporary residence for individuals intended to be institutionalized; or
- a public or private place not designed for, or normally used as, a regular sleeping accommodation for human beings.

■ Compliant Institutions And Homeless Facilities

If a participant resides in an institution or homeless facility, the institution or homeless facility must comply with the following three conditions for the participant to receive WIC Program food benefits.

- The institution or homeless facility does not accrue financial or in-kind benefits from a resident's participation in WIC (i.e., reducing its expenditures for food service because its residents are receiving WIC foods).
- Foods provided by the WIC Program are available exclusively to the WIC participant to whom they were issued and are not used in a communal food service.
- The institution or homeless facility supports the resident's participation in the WIC Program, including use of supplemental foods, participation in nutrition education, and breastfeeding promotion and support.

■ Verifying Compliance Of Institutions And Homeless Facilities

Once a participant reports their residency as being an institution or homeless facility, staff must assure that the institution or homeless facility is compliant with program policy. To

verify compliance, staff should take the following steps.

Contact the institution or homeless facility. Contact must be made with the institution or homeless facility by phone or in person to determine compliance with the required three conditions.

Note: The local agency must follow-up with the institution or homeless facility to assure compliance with the conditions.

- Obtain a signed letter from the institution or homeless facility. The local agency must obtain a signed letter from the institution or homeless facility verifying their compliance with the required conditions. This letter must be scanned into the participant's record in the Crossroad system. (Refer to Attachment 1 for an example of a letter).
 - The institution or homeless facility must notify the Community Nutrition Services Section or local agency if the required conditions are unable to be met.

■ Non-Compliant Institutions And Homeless Facilities

When the local agency becomes aware that a WIC participant is living in an institution or homeless facility that does not meet the three required conditions or will not provide a signed letter verifying that they do, staff must:

- Refer the participant/parent/guardian/caretaker to a compliant institution or homeless facility if available;
- Continue providing nutrition education, breastfeeding promotion and support, food benefits, and referral services during the certification period; and
- Inform the participant/parent/guardian/caretaker that the local agency will discontinue food benefits (with the exception of infant formula) at the end of the certification period, if the participant still resides in a non-compliant institution or homeless facility.
 - If the participant continues to live in a non-compliant institution or homeless facility at the end of the certification period, the local agency staff must discontinue the participant's food benefits (with the exception of infant formula). Staff should print the NC WIC Program Notice and check the appropriate reason for the discontinuation of food benefits. The participant shall continue to be eligible to receive nutrition education, breastfeeding promotion and support, and referral services.

Section 3: WAITING LISTS

Waiting Lists

If the State WIC Program is spending its maximum allotment of food dollars, there may be insufficient funds to continue serving all eligible participants or to serve new applicants. When North Carolina WIC applicant/participant/guardian/caretaker cannot be served due to inadequate food dollars, the State WIC Program may require local agencies to implement a waiting list.

■ Implementation Of A Waiting List

If waiting lists are to be implemented, Community Nutrition Services Section (CNSS) will notify local agencies and establish the Wait List Criteria in the Crossroads system. The notification will include the following information.

- The effective date of the waiting list. Once the need for a waiting list is determined by CNSS, individuals meeting the defined criteria will be identified by the Crossroads system at initial certification and subsequent certification. Staff should complete the screens listed in the certification process. At the point where the user can certify, Crossroads will offer the option to place the applicant/participant on the waiting list rather than having the option of clicking the Certify button.
- An applicant/participant/parent/guardian/caretaker must be notified in writing when being placed on a waiting list. The notification is printed from the Crossroads system.

When funds become available to serve additional applicants/participants, CNSS will instruct local agencies on how to proceed with modifying or discontinuing their waiting list.

■ Participant Reinstatements

During the time that a waiting list is in effect, local agencies may reinstate a terminated participant only if his/her certification period is still current, his/her participant category and age are being served and, his/her priority level and risk score are being served.

Otherwise, Crossroads applies the identified wait list criteria and places the participant on the waiting list

■ Waiting List Referrals

When an applicant is placed on a waiting list, the applicant/participant/parent/guardian/caretaker must be referred to other available food assistance programs such as: Food and Nutrition Services, food banks, food pantries, soup kitchens, and any other local agency emergency resource providers.

■ Transfer Participants

If a transferring participant from out-of-state with current verification of certification (VOC) documentation applies for services when the local agency is maintaining a waiting list, the transferring participant shall be placed on the waiting list and enrolled ahead of all other persons on the waiting list, regardless of their priority.

Section 3: WAITING LISTS

-- Example Letter --

Institutions and Homeless Facilities Letter of Compliance for the WIC Program

(When used, the correspondence must be on the institution or homeless facility letterhead)

Date

To: Name of WIC Director
Name of Local Agency WIC Program

We understand that the following three conditions must be met for a resident of our facility to participate in the WIC Program and we agree that we are in compliance with these conditions.

- Our facility does not accrue financial or in-kind benefits from a resident's participation in WIC (e.g. by reducing its expenditures for food service because its residents are receiving WIC foods).
- The foods provided by the WIC Program are available exclusively to the WIC participant to whom they were issued and are not used in a communal food service.
- Our facility supports the resident's participation in the WIC Program, including use of the supplemental foods, participation in nutrition education, and breastfeeding promotion and support available under the Program.

We also agree to inform the local WIC agency if we cease to meet any of the conditions outlined above. We also agree to allow informal on-site visits by the local WIC agency to ensure compliance with the specified conditions.

Name of Facility			
Name of Director/Adm	ninistrator (print)		
Signature of Director/A	Administrator	Date	
Phone Number	Fax Number	email address	
Facility Address			

Chapter 6F Certification and Participation: Program Abuse By Participants

Table of Contents

The purpose of this chapter is to provide policy and procedures on issues related to abuse of the program by a participant/parent/guardian/caretaker of an infant or child participant, or a proxy and sanctions that must be imposed when violations occur. Sanctions include the recovery of funds related to the value of program benefits that have been obtained or disposed of improperly as the result of a participant violation.

Section 1.	Participant Violations and Sanctions
Section 2.	Dual Participation
Section 3.	Recovering Funds

Section 1: PARTICIPANT VIOLATIONS AND SANCTIONS

Participant Violations and Sanctions

A participant violation of the WIC Program is any deliberate action of a participant, parent, guardian or caretaker of an infant or child participant, or proxy that violates Federal or State statutes, regulations, policies or procedures governing the WIC Program. Once program abuse by a participant, parent or caretaker of an infant or child participant, or proxy is suspected or a complaint is received, Local Agency staff is required to investigate the situation and take appropriate action.

North Carolina's procedures for dealing with WIC Program abuse do not exclude or replace any criminal sanctions, civil sanctions, or other remedies that may be applicable under federal or state statute or local ordinance.

Refer to Section 3 for information on recovering funds in cases of program abuse by a participant/parent/guardian/caretaker of an infant or child participant, or proxy.

■ Handling Suspected Or Reported Participant Violations

- Once program abuse by a participant/parent/guardian/caretaker of an infant or child participant, or proxy is suspected or a complaint is received, staff should take the following steps:
 - Document in in the Family Care Plan Section of the Crossroads System, as fully as possible, the suspected/alleged program abuse. Scan any evidence into the Crossroads system. Any evidence that cannot be scanned must be kept on file using standard procedures chosen by the local agency.
 - Discuss the situation, with a local agency witness present, with the participant or parent/guardian/caretaker of an infant or child participant, or the proxy within one month. Staff may need to schedule a special appointment with the person if the next visit (i.e., issuance or subsequent certification) is several weeks away. Show the participant/parent/guardian/caretaker their captured signature pertaining to the rights and responsibilities in Crossroads. Verify to the participant/parent/guardian/caretaker that the alleged action(s) violate the rights and responsibilities to which they have agreed. Document all actions taken in the Family Care Plan section in Crossroads.
 - Let the participant/parent/guardian/caretaker make a statement on her/his behalf and document the response.
- Based on the available documentation, the response of the participant/parent/guardian/caretaker and the severity of the violation, staff should determine the appropriate sanction(s) for the participant and proceed accordingly. Staff may wish to discuss the sanctions with the agency's Health Director or other administrative staff of the agency prior to imposing the sanctions on the participant.

Section 1: PARTICIPANT VIOLATIONS AND SANCTIONS

■ Violations with Resulting Sanctions

When a violation is committed by a participant/parent/guardian/caretaker of an infant or child, or a proxy; there are sanctions that must be imposed. The table below outlines the type of violation and the resulting sanction(s) against the participant.

Violation	Sanction Against Participant
 Selling or offering to sell for cash: food benefits, breast pumps or breastfeeding supplies in person, print, or online. Exchanging food benefits for alcohol, alcoholic beverages, tobacco products, firearms, ammunition, explosives, or controlled substances. Incurring a claim for dual participation resulting from intentional misrepresentation, including participating simultaneously in one WIC program under two names, or participating in more than one WIC Program (see Section 2 for more information on dual participation); Intentionally making false or misleading statements or intentionally misrepresenting, concealing, or withholding facts to obtain Program benefits, including failing to report correct income during the certification process (e.g., reporting more members than live in the household; failing to report members of the household and/or their income during the certification process; not residing at the residence claimed during the certification process). Incurring any participant violation for which a claim of one hundred dollars (\$100.00) or more is assessed. Incurring a second or subsequent claim assessed for any participant violation, regardless of the dollar amount. The second or subsequent claim does not have to be for the same participant violation as the initial claim to result in a one-year disqualification. Inflicting physical harm to clinic, farmer's market or vendor staff. 	When committed by a participant, parent, guardian or caretaker of an infant or child participant, or a proxy; any of these violations shall result in: a one-year disqualification of the participant from the WIC Program* and the assessment of a claim for the full amount of any improperly obtained or disposed of Program benefits.
 Exchanging food benefits, breast pumps or breastfeeding supplies in person, print or online for credit. 	When committed by a participant, parent, guardian or caretaker of an infant or child participant, or proxy; these violations shall result in:

Section 1: PARTICIPANT VIOLATIONS AND SANCTIONS

Violation	Sanction Against Participant
	 a written warning for the first violation, and the assessment of a claim for the full amount of any improperly obtained or disposed of Program benefits.
	A 90-day disqualification of the participant shall be imposed if, within 30 days of receiving a letter demanding repayment, the claim is not paid in full or a repayment schedule is not agreed upon. *
	The occurrence of a second or subsequent occurrence of any of these violations shall result in a one-year disqualification of the participant* and the assessment of a claim for the full amount of any improperly obtained or disposed of Program benefits. The second or subsequent violation does not have to be the same as the initial violation to result in a one-year disqualification.
 Exchanging food benefits for non-food items, other than alcohol, alcoholic beverages, tobacco products, firearms, ammunition, explosives, or controlled substances. 	
 Exchanging food benefits for unauthorized food items, including supplemental foods more than the food prescription remaining on the family shopping list. 	

Section 1: PARTICIPANT VIOLATIONS AND SANCTIONS

Violation	Sanction Against Participant
Threatening physical harm to, or verbal abuse of clinic, farmer's market, or vendor staff.	When committed by a participant, parent, guardian or caretaker of an infant or child participant, or proxy; this violation shall result in a written warning for the first occurrence of this violation.
	A second occurrence within a 12-month period shall result in a 90-day disqualification of the participant*.

^{*} Refer to following discussion in this section about exceptions to the disqualification sanction.

■ Exceptions to The Disqualification Sanction

There are two situations when a disqualification should not be imposed against the participant.

- A claim is assessed, and full payment is made or a repayment schedule is agreed upon within 30 days of receipt of a written demand for repayment of the claim for the improperly obtained or disposed of Program benefits.
- The participant is an infant, child, or under age 18 and the state or local agency approves the designation of a proxy for the participant. Designation of a proxy shall be approved only if the proxy:
 - is at least 18 years of age;
 - presents proof of identification in the form of a government-issued photo identification card, work or school identification card, health benefits or social services program card, social security card, birth certificate, or a pay stub or utility bill no more than 60 days old;
 - has written authorization from the participant/parent/guardian/caretaker of an infant or child participant;
 - will be the person who redeems or receives food benefits, and
 - has not been found previously to have committed abuse against the WIC Program.

■ Notification And Right To A Fair Hearing

At the time of a sanction, the participant/parent/guardian/caretaker must be given/sent a written notice of the action being taken. In the cases of suspension or termination, this notice must be provided at least 15 days before the suspension/termination occurs. The notification must be documented in the Family Care Plan Section in the Crossroads System and include the reason for ineligibility; right to a fair hearing; the method by which a fair hearing may be requested, including the time limit (60 days from the date of the state or local agency action); who may represent the individual; and the USDA nondiscrimination statement. Refer to

Section 1: PARTICIPANT VIOLATIONS AND SANCTIONS

Chapter 6D for information on notifications and to Chapter 14 for information on fair hearing requests and administrative appeals.

At the time of sanction, a Family Alert must be documented in the Crossroads System with the end date of suspension/termination period to prevent recertification prior to the end of termination period.

■ Reapplying For Program Benefits

For any disqualification imposed as a result of a participant violation, a participant may reapply for Program participation if, during the period of the disqualification, full payment is made or a repayment schedule is agreed upon, or in the case of a participant who is an infant, child, or under age 18, the state or local agency approves the designation of a proxy as previously discussed in this section.

Chapter 6F: CERTIFICATION/PARTICIPATION - PROGRAM ABUSE BY PARTICIPANTS

Section 1: PARTICIPANT VIOLATIONS AND SANCTIONS

(Blank Page)

6

Section 2: DUAL PARTICIPATION

Dual Participation

A WIC participant shall not participate simultaneously in more than one WIC Program during the same period. Appropriate identification and resolution should take place in the most recent agency in which they are participating. All instances of dual participation must be resolved appropriately within 120 days of identification. If the dual participation resulted in dual redemption the agreed amount must be paid back in accordance with guidelines outlined in Section 3.

■ Preventing Dual Participation

At the time of application the local agency staff must navigate to the Family Search screen in Crossroads, select the radio button preceding State-Wide under Search Location and select Search to determine if the applicant/transfer is currently active in NC WIC and take appropriate action to prevent duplicate record creation.

Local agency staff must also emphasize #5 of the Participant Rights and Responsibilities (Chapter 6D, Section 1) at the time of application to alert applicants to their responsibility to not participate in multiple locations or programs simultaneously.

Local Agency Error

If the local agency is found in error of not preventing the duplication of participant records, then the local agency will be expected to pay back the required amount to the state. It is expected that once the situation has been resolved it will not be generated on the next report.

■ Intentional Misrepresentation

Dual participation resulting from intentional misrepresentation occurs when a participant:

- Receives WIC food benefits under two or more participant identities in a single WIC program during the same issuance period and transacts food benefits received under two or more of the identities;
- Receives WIC food benefits from more than one WIC program during the same issuance period and transacts food benefits received from two or more of the clinics; or
- Receives WIC food benefits from more than one state agency during the same issuance period and transacts food benefits received from two or more state agencies.

In the case of dual participation resulting from intentional misrepresentation, the participant/parent/guardian/caretaker of an infant or child participant shall repay program benefits improperly received because of the dual participation, and the participant (apart from infants) may be disqualified from participation in the program for the period of one year from the last issuance date. Refer to Section 1 for more information on sanctions resulting from a dual participation violation.

■ Identification

Community Nutrition Services Section (CNSS) staff will run and review the Crossroads Report "Potential Participant Dual Participation Matches" for all local agencies on a quarterly basis (January, April, July, and October). Within 30 days of when the CNSS identifies potential cases of dual participation, the CNSS will send a written request to each affected Local Agency requesting that staff investigate the situation and report back to the CNSS.

■ Investigation

Local agency staff will investigate the matches listed on the report and respond back to the CNSS within 30 days of receipt of the report. Such investigation may include:

- Reviewing and comparing the data returned by the report for indicators of dual participation, including:
 - Participant ID
 - Name
 - Family ID/Name
 - Certification Start Date
 - Issuance Date
 - Address
- Completing a state-wide search using the Crossroads system to identify that the participant is enrolled in more than one WIC Program and receiving benefits
- Reviewing and comparing the participant's Crossroads record for resolution of, or indicators of dual participation, including:
 - Proof of identity/residence/income
 - Electronic documentation of Adjunctive Income eligibility
 - Anthro/Lab measurements
 - Source of measures
 - Parent/Guardian name(s)
 - Parent/Guardian signature(s)

■ Communicating Outcome

The local agency staff must complete their investigation and inform the CNSS in writing about the outcome within 30 days of receipt of the report. Potential outcomes of the report include:

PARTICIPANTS

Section 2: DUAL PARTICIPATION

- The potential match can be disassociated (unmatched). This is resolved through the Crossroads system by CNSS staff and will be completed within 30 days of receiving the outcome from the local agency.
- Dual participation has taken place, indicating a program violation. Program violations can be classified as either Local Agency Error or Intentional Misrepresentation. If there is a program violation, staff must notify the participant/parent/guardian/caretaker of an infant or child participant of the violation and sanctions within 30 days of determining the outcome of the investigation. Refer to Section 1 of this chapter for further guidance on program violations.

All potential dual participation issues must be resolved within 120 days of initial identification.

Chapter 6F: CERTIFICATION/PARTICIPATION - PROGRAM ABUSE BY PARTICIPANTS

10

Section 2: DUAL PARTICIPATION

(Blank Page)

PARTICIPANTS

Section 3: RECOVERING FUNDS

Recovering Funds

When staff of a Local WIC Agency determines that a WIC participant or parent/guardian/caretaker of an infant or child participant, or a proxy has abused the program, they should recover the cash value amount of food benefits that the individual received while ineligible for the program and/or benefited from by selling, trading, altering or otherwise misusing food benefits.

■ Determining Amount To Be Recovered

The Local WIC Agency should have evidence demonstrating the amount of funds that were obtained through program abuse. To help determine the actual cash value of the benefits in question, the Local WIC Agency staff should request copies of the transactions in question from the Community Nutrition Services Section (CNSS) Vendor Unit. Staff should include the issuance date(s) of the relevant transactions in the request.

■ Recovering Funds

To recover funds, Local WIC Agency staff must:

- notify the WIC participant/parent/guardian/caretaker in writing of the reason for the claim, the cash value of the food benefits that must be paid back to the WIC Program, and the participant's right to a fair hearing;
- maintain documentation of the notification in the Crossroads system;
- inform the CNSS of the participant/parent/guardian/caretaker/proxy notification; and
- develop an agreement with the participant/parent/guardian/caretaker, which both parties must sign. This agreement must include a repayment schedule. The CNSS requests the repayment schedule be at least \$10.00 per month with the entire balance being paid within one year.

■ Payment Of Recovered Funds

The Local WIC Agency will receive communication regarding repayment from the Vendor Unit of the Community Nutrition Services Section. The WIC participant/parent/guardian/caretaker must make payments according to the instructions received from the Vendor Unit and adhere to the agreed upon payment scheduled. If payments are received by the Local Agency, they should be sent immediately upon receipt to the CNSS, Attention: Operations Manager. If the Local WIC Agency cannot recover the funds, it should turn the case over to the CNSS.

Chapter 6F: CERTIFICATION/PARTICIPATION - PROGRAM ABUSE BY PARTICIPANTS

12

Section 3: RECOVERING FUNDS

(Blank Page)

Chapter 7 Food Package

Table of Contents

The WIC Food Package is a major benefit of the WIC Program. The purpose of this chapter is to provide policy on what the allowable foods are and how to determine the most appropriate food package prescription to meet the participant's needs. The chapter also provides information on infant formulas and other products allowed through WIC medical documentation requirements.

Section 1.	 Maximum Monthly Allowances of Supplemental Foods
Section 2.	WIC Supplemental Foods
Section 3.	WIC Formulas
Section 4.	Prescribing Food Packages
Section 5.	 Medical Documentation Requirements

	 Medical Conditions Indicating Need for Prescribed Products Medical Documentation Changes for Formula and Other Products Participant Transfers
Section 6.	Ordering Formula and Other Products from the Community Nutrition Services
	Section25
	 Crossroads Operations
	 Ordering Products
	 Receiving Products
	 Issuing Products
Section 7.	Inventory and Issuance of Formula and Other Products27
	 Receipt of Formulas and Other Products
	 Storage of Formulas and Other Products
	 Quarterly Reconciliation of Physical Inventory
	 Issuance of Formula and Other Products from Inventory
	 Disposal of Damaged or Expired Product
Section 8.	Inventory and Issuance of Metabolic Formulas
	 Receipt of Metabolic Formulas
	 Storage of Metabolic Formulas
	 Documentation of Issuance of Metabolic Formula
	 Confidentiality of Information
	 Disposal of Damaged or Expired Product
Attachments	
Attachment 1.	Infant Formulas, Exempt Infant Formulas and WIC-Eligible Nutritionals Allowed through WIC
Attachment 2.	_
Attachment 3.	Č
Attachment 4.	
Attachment 5.	•
Aliaviiiitiii J.	I-VII
Attachment 6.	Formula Disposal Log

Maximum Monthly Allowances of Supplemental Foods

There are seven federally defined WIC food packages, each with maximum quantities of supplemental foods allowed each month.

■ Food Packages I - VII

- I: Available supplemental foods for infants receiving contract infant formula (IF) ages 0 through 5 months. The NC contract infant formulas include Similac Advance, Similac Soy Isomil, Similac Sensitive and Similac Total Comfort.
- II: Available supplemental foods for infants receiving contract infant formula (IF) ages 6 through 11 months.
- III: Available supplemental foods for infants, women or children who have medical documentation (qualifying condition) to receive an IF, exempt infant formula (EXF) or WIC-eligible nutritionals (WEN).
- IV: Available supplemental foods for children 1 through 4 years.
- **V:** Available supplemental foods for a pregnant woman, a pregnant woman fully formula feeding, a pregnant (single or multiple fetuses) woman partially breastfeeding > MMA or a partially breastfeeding woman ≤ MMA.
- **VI:** Available supplemental foods for a postpartum non-breastfeeding woman, or a partially breastfeeding woman > MMA (single or multiple infants) up to 6 months postpartum.
- **VII:** Available supplemental foods for a fully breastfeeding woman, a pregnant woman with two or more fetuses, a pregnant woman partially (mostly) breastfeeding a singleton infant who receives ≤ MMA, a woman who is partially (≤ MMA) breastfeeding multiple infants from the same pregnancy or a pregnant woman fully breastfeeding a singleton infant.

NOTE: a woman who is fully breastfeeding multiple infants is eligible for 1.5 times the foods available in Food Package VII.

For Food Packages I, II and III, only one infant formula, exempt infant formula or WIC-eligible nutritional at a time can be issued.

■ Crossroads Descriptions Of Food Packages

Crossroads describes food packages using WIC category, age category and breastfeeding status. The following terms are used throughout this section:

Monthly Maximum Allowance (MMA) indicates a specific amount of formula that may be provided to an infant in an age category with a particular breastfeeding status. This is not the same as the Category Max Quantity listed on the Prescribe Food Screen.

WIC Category

- Pregnant woman means a woman who has one or more fetuses in utero.
- Breastfeeding woman means a woman up to one year postpartum who is feeding her breastmilk to her infant on the average of at least once a day.
- Postpartum woman means a woman up to six months after the end of a pregnancy who is not breastfeeding.
- Infant means an individual under one year of age.
- Child means an individual one year of age up to their fifth birthday.

Age Category

- Infant 0 months
- Infant 1 to 3 months
- Infant 4 to 5 months
- Infant 6 to 11 months
- Child 12 to 23 months
- Child 2 years to 5 years
- Breastfeeding Status: applies to both women and infants.
 - 'Fully Breastfeeding' means the dyad is breastfeeding and receiving no formula from WIC.
 - 'Partially Breastfeeding ≤ MMA' means the dyad is breastfeeding and is receiving some formula from WIC up to the maximum amount allowed for the partially breastfed infant in an age range.
 - 'Partially Breastfeeding > MMA' means the dyad is breastfeeding and is receiving formula from WIC in a range above the maximum for partially breastfed infants in an age range.
 - 'Fully Formula Feeding' means the dyad is not breastfeeding and receives the maximum amount of formula allowed for fully formula fed infants in an age range.
- **Additional Options:** applies to women only.
 - Multiple Fetuses means a woman reports more than one fetus in a pregnancy.
 - Multiple Infants means a woman is fully breastfeeding more than one infant.
- Reconstituted Fluid Ounces (RFO) means the amount of formula that a product will produce when prepared at standard dilution.
- Full Authorized Nutrition Benefit (FNB) is the minimum amount of formula for a fully formula fed infant. The amount is established at the level for reconstituted liquid concentrate. This is the Category Max Quantity listed on the Prescribe Food page. Note that the Category Max Quantity in Crossroads is not always the MMA. Crossroads will allow any form of IF to be prescribed on the Prescribe Food screen.
 - NOTE: The food package with maximum quantities of supplemental foods allowed each month to WIC participants are described in Attachment 5 based on a participant's WIC category, age, and breastfeeding status.

■ Exempt Infant Formulas (EXF) And WIC-Eligible Nutritionals (WEN)

WIC-eligible nutritional products can be prescribed only after appropriate medical documentation is completed in the system.

The competent professional authority (CPA) can prescribe any amount of formula up to the MMA for that feeding option depending on the form of product (powder, concentrate or ready-to-feed).

Example:

- Category Max Quantity for Similac Advance Powder is listed at 806 oz.
- CPA prescribes maximum amount of 806 oz. for a fully formula fed 2-month-old infant.
 - 9 total cans of formula will be issued.
 - Each can reconstitutes to 90 ounces.
 - Total RFO = $9 \times 90 = 810$.
 - Crossroads will issue at least the FNB up to the MMA.
- Ready-to-feed (RTF) formula may only be prescribed under certain circumstances. See Chapter 7, Section 3 for specific information.

NOTE: There is no range in the amount of formula available in Food Package III to women and children. There is only one value of 910 RFO; this is the MMA. Issued is the greatest RFO of a product without going over the MMA.

• Example:

- A 2-year-old has Medical Documentation of a qualifying condition and is prescribed to have Pediasure 4 cans per day.
 - Each can is 8 oz.
 - 4 cans/day x 8 oz. = 32 oz./day
 - 32 oz. /day x 30 days per month = 960 oz.
 - WIC maximum = 910 oz.
 - CPA prescribes 910 oz.
 - 113 cans will be issued.
 - -113 cans x 8 oz. /can = 904 oz.
 - 904 oz. is the maximum that can be provided for that product
 - One more can would put the issuance at 912 oz. which would be over the maximum allowed.

■ Maximum Monthly Quantities Of Supplemental Foods

In most instances the default amounts initially displayed on the Prescribe Food screen is the maximum quantity allowed per food category. The exception is the partially breastfed infant. The quantity of formula must be prescribed with intention.

■ Infants Ages 6 – 11 Months On Food Package III

Infants ages 6 - 11 months on Food Package III on IF, EXF or WEN may receive formula at the amounts of an infant age 4 - 5 months if no infant foods (infant cereal and infant fruits and vegetables) are provided.

■ Fully Breastfeeding Woman With Multiples – Food Package VII+

The food package for the woman fully breastfeeding multiple infants is equal to 1.5 times the food items in Food Package VII. The provision of some of the foods is not possible on a monthly basis due to approved foods sizes; therefore, food amounts are alternated every other month. For example, only 16-ounce size is approved for Bread/Whole Grains but 24 ounces is allowed monthly in the standard (default) food package. Bread/Whole Grains will be issued as 1 pound one month and 2 pounds the following month. This distribution allows for the maximum provision in purchasable sizes. Food package III for a fully breastfeeding woman of multiple infants includes all the foods listed above plus up to 1365 RFO of a prescribed WIC-eligible nutritional.

■ Participants Who Need Formula And Other Products In Excess Of Amounts Allowed Through WIC

The amounts outlined earlier in this section are the maximum amounts available for distribution through the WIC Program. Alternative options may be available for participants on Medicaid requiring excess amounts of formula not provided by WIC. Staff is encouraged to assist participant families in obtaining the approval for additional product through Medicaid. Additional information is available at www.ncdhhs.gov/ncwic under Local Agency Resources.

Information about assistance provided to the family should be documented in the participant care plan in Crossroads.

WIC Supplemental Foods

Federal regulations define the minimum criteria for determining WIC supplemental foods with each State Agency having the ability to further define the selection criteria. The tables below outline the criteria to assess if a food item may be approved in the NC WIC Program for each WIC-eligible food category. Local agency staff refer participants to the most current "NC WIC Program Shopping Guide" and to the most current "North Carolina WIC Vendor Transaction Guide" used by vendors. These guides may be ordered from the Community Nutrition Services Section. The most current NC WIC Approved Product List (APL) and NC WIC Approved Foods Nutrition Criteria are available at https://www.ncdhhs.gov/ncwicfoods.

■ WIC-Eligible Foods

Milk and milk substitutes including cow milk, soy-based beverage, cheese, yogurt, and tofu.

Cow's Milk	
Approved ■ 1 gallon, ½ gallon and 1-quart fresh fluid milk ■ ½ gallon lactose-reduced or lactose-free milk ■ 1 quart Ultra High Temperature (UHT) milk ■ 12 oz. canned evaporated milk ■ Skim, 1%, 2% and whole pasteurized milk ■ Organic milk ■ Soy-based Beverage	Not Approved Buttermilk Chocolate or other flavored milk Goat's milk Milk drinks Powdered milk
Approved 64 oz. container Organic soy-based beverage	Not Approved Flavored soy-based beverage Soy-based beverages with artificial sweeteners
Cheese Approved ■ 8 oz. or 16 oz. prepackaged block or sliced (wrapped or unwrapped), snack, cubed, shaped, crumbled, strips, sticks, diced, grated, string or shredded cheese ■ Any of the following types of cheese or blends of any of these cheeses: ○ Brick ○ Cheddar ○ Colby ○ Monterey Jack ○ Mozzarella ○ Muenster ○ Pasteurized processed American ○ Provolone ○ Swiss ■ Lower-sodium varieties ■ Reduced-fat and reduced-cholesterol varieties ■ Organic cheese	Not Approved Cheese foods Cheese products Cheese spreads Cheese with additions such as wine, nuts, seeds, jalapenos, pimentos, herbs, spices, seasonings or flavorings (wine or smoked) Deli or hoop cheese

Yogurt		
Approved	Not Approved	
 32 oz. (quart) container or 2 oz. and 4 oz. packages that total exactly 16 oz. or 32 oz. Pasteurized Organic yogurt 	Yogurts sold with accompanying mix-in ingredients such as granola, candy pieces, honey, nuts and similar ingredients Drinkable yogurts	
Tofu		
Approved	Not Approved	
■ 14 oz 16 oz. prepackaged	Tofu with added fats, sugars, oils or sodium	
Calcium-set tofu prepared with calcium saltsOrganic tofu	Tofu with artificial sweeteners	

• Juice including single strength and concentrate.

Juice (Single Strength)		
 Approved 48 oz. and 64 oz. containers 100% juice, unsweetened, pasteurized Juices fortified with calcium, vitamin D or vitamin C Vegetable juice may be regular or low sodium Packaged in plastic, glass, cans or refrigerated paper cartons Organic juice 	Not Approved Freshly squeezed juices Juice drinks or cocktails Juices promoted for use by infants Juices with added nutrients/additives other than calcium, vitamin D or vitamin C Sports drinks	
Juice (Concentrate)		
 Approved 11.5 oz. – 12 oz. containers 100% juice, unsweetened, pasteurized Frozen or shelf stable concentrate Juices fortified with calcium, vitamin D or vitamin C Organic juice 	 Not Approved Concentrate products with guidance for diluting to less than single strength Juice drinks or cocktails Juices promoted for use by infants Juices with added nutrients/additives other than calcium, vitamin D or vitamin C Sports drinks 	

Peanut butter.

Peanut Butter	
Approved	Not Approved
■ 16 oz. – 18 oz. containers	 Freshly ground peanut butter
Less-sugar varieties	 Peanut butter combinations (such as jelly,
 Lower-sodium, sodium-free or salt-free varieties 	chocolate, marshmallow)
■ Plain, creamy, crunchy, or chunky	 Peanut butter spread
Reduced-fat varieties	 Peanut butter with artificial sweeteners
 Natural varieties 	
 Organic peanut butter 	

Legumes including mature beans, peas, or lentils packaged dry and/or canned.

Mature Legumes (Beans, Peas, Lentils) Approved **Not Approved** 16 oz. bag or box Canned beans with meat or added sugars, fat, or 15 oz. - 16 oz. cans Frozen mature legumes (beans, peas, or lentils) Organic variety May obtain with cash-value benefit-only Dry beans, peas, lentils Green beans or green peas (canned, fresh, or frozen) Any type of plain, unseasoned mature dry beans, May obtain with cash-value benefit only peas, or lentils Soup mixes Canned beans, peas, lentils Any type of plain, unseasoned mature canned beans, peas, or lentils Low-sodium mature canned beans, peas or lentils

Eggs.

Eggs	
Approved	Not Approved
 One dozen container, chicken eggs only All sizes All grades White or Brown eggs Specialty eggs such as: low-cholesterol, cagefree, stress-free, free-range, vitamin-enriched, antibiotic-free, vegetarian-fed-hen, no-growth-hormones, fertile Organic eggs 	Powdered, liquid or hard boiled eggs

Whole wheat bread and other whole grains.

Bread/Buns/Rolls	
Approved 16 oz. loaf 100% whole-grain and/or whole-wheat bread Organic bread	Not Approved Bagels Bread with artificial sweeteners
Brown Rice Approved 14 oz16 oz. bag or box Plain, whole-grain brown rice Instant, quick, or regular cooking Organic brown rice	Not Approved Mixtures of rice Seasoned or flavored rice Brown rice with added sugar, fats, oils, or salt (sodium) Brown rice with artificial sweeteners
Tortillas	·
Approved 16 oz. package Soft corn (yellow or white) tortillas Whole wheat tortillas Organic tortillas	Not Approved Hard-shelled corn tortillas Tortillas with artificial sweeteners

Whole Wheat Pasta	
Approved 16 oz. package 100% whole-grain and/or whole-wheat pasta All shapes Organic pasta	Not Approved Added sugars, fats, oils, or salt (i.e., sodium)
Bulgur	
Approved 14 oz16 oz. bag or box Plain, whole-grain bulgur Instant, quick, or regular cooking Organic bulgur Whole Grain Barley Approved 14 oz16 oz. bag or box Plain whole-grain barley Instant, quick, or regular cooking Organic whole-grain barley	Not Approved Added sugars, fats, oils or salt (i.e., sodium) Not Approved Added sugars, fats, oils or salt (i.e., sodium)
Oatmeal/Oats	,
 Approved 14 oz16 oz. bag or box Plain, old fashioned, rolled, cut, or steel cut. Instant, quick, or regular cooking Organic oatmeal/oats 	Not Approved Added sugars, fats, oils or salt (i.e., sodium)

Breakfast cereal.

Breakfast Cereal	
Approved 12 oz. or larger size box or bag At least 28 mg iron per 100 g dry cereal Less than or equal to 6 gm. Sugar per dry oz. cereal Includes whole grain as the primary ingredient by weight AND meets labeling requirements for making a health claim as a "whole-grain food with moderate fat content" Organic cereals	Not Approved Single serving packets Cereals with artificial sweeteners

Infant cereal.

Infant Cereal	
Approved	Not Approved
■ 8 oz. box	 Infant cereal with added fruit or formula
 Plain, dry infant cereal 	 Infant cereal with artificial sweeteners
Organic infant cereal	

Infant fruits and vegetables.

Infant Fruits and Vegetables	
Approved	Not Approved
 3.5 oz, 4 oz. containers (single) 2 oz, 3.5 oz, 4 oz containers (single or multipacks) Single fruit or blend of fruits Single Vegetable or blend of vegetables Combination of fruit and vegetable Organic infant fruits and vegetables 	 Infant fruits and vegetables with added sugar, starches, or salt (sodium) Infant fruits and vegetables with artificial sweeteners

Infant meats.

Infant Meats		
Approved Not Approved		
2.5 oz. containers (single or multi-packs)	 Meat and pasta mixtures 	
 Plain meat with gravy or with broth 	 Meat and vegetable mixtures 	
Organic infant meats	 Infant meats with added sugars or salt (sodium) 	

Canned fish.

Fish	
Approved	Not Approved
■ 5 oz 6 oz. cans or foil packs	 Fish with added ingredients
■ Pink Salmon: Any brand, plain unseasoned packed in water and with or without bones	Lunch packs or kits
 Chunk-Light Tuna: Any brand, plain unseasoned packed in water Organic fish 	

Formulas or WIC-Eligible Nutritionals.

Infant Formula, Exempt Infant Formula, or WIC-Eligible Nutritionals Approved

• Only the brand, size, type and quantity as indicated on shopping list.

Fruits and vegetables per the cash-value benefit.

Fruits and Vegetables

Approved

- Fruits with no added sugar, fats, oils, or salt
 - Fresh fruit
 - Frozen fruit
 - Fruit, juice-packed or water-packed in cans, glass, or plastic containers
 - o Pre-cut, diced, or sliced fruit
 - Single serving packets
 - o Organic fruit
- Vegetables with no added sugar, fats, or oils
 - Fresh vegetables
 - Frozen vegetables
 - Frozen mature legumes (beans, peas, or lentils)
 - Vegetables in cans, glass, or plastic containers
 - Low-sodium vegetables
 - o Pre-cut, diced, sliced, or shredded vegetables
 - Canned tomato sauce or canned tomato paste
 - Single serving packets
 - Organic vegetables

Not Approved

- Breaded vegetables
- Catsup or other condiments
- Dried fruits or vegetables
- Dry or canned mature legumes (beans, peas, or lentils)
 - May obtain when listed under the legume category
- Fruit and/or vegetable juices
 - O May obtain when listed under the juice category
- Fruit baskets
- Fruit leathers and fruit roll-ups
- Fruit or vegetable items on party trays
- Fruit or vegetable items on salad bars
- Fruits or vegetables mixed with sauces or foods other than other fruits and vegetables
- Fruits or vegetables with added corn syrup, highfructose corn syrup, maltose, dextrose, sucrose, honey, and/or maple syrup
- Fruit packed in cans, glass, or plastic containers with artificial sweeteners
- Herbs used for flavoring
- Infant fruits and vegetables
- Ornamental and decorative fruits and vegetables
- Pickled vegetables, olives
- Soups
- Salsa

WIC Formulas

The WIC program safeguards the health of women, infants, and children by encouraging and protecting breastfeeding and ensuring that families are making infant feeding decisions based on complete and impartial information. Following a breastfeeding assessment, the WIC program can provide infant formula options when appropriate. When medically necessary, exempt infant formulas or WIC-Eligible nutritionals are available for participants. For any participant, only one formula/WIC-Eligible nutritional can be issued at a time.

■ Participants Eligible To Receive Formulas

The following groups of participants may receive formulas and other products through WIC:

- Infants (birth up to 12 months of age)
- Children and women when a physician, physician extender (physician assistant or nurse practitioner) or certified nurse midwife determines that the use of formula or other product is medically necessary
- Participants who are not hospitalized or living in an institution

■ Types (Forms) Of Formulas

Formulas may come in three types (or forms): powder, concentrate, and ready-to-feed. Often, the same product is available in more than one type/form but only one form of formula may be included in current food benefit issuance.

- **Powder.** These products must be mixed with water or added to another fluid product according to manufacturer's instructions or to instructions of the prescribing health care provider.
- **Concentrate**. These products must be mixed with water according to manufacturer's instructions or to instructions of the prescribing health care provider.
- Ready-to-Feed (RTF). These products do not require mixing with water. They may be used only when the CPA confirms and documents one or more of the following:
 - Multi-serving containers (e.g., 32 oz.)
 - The product is available only in ready-to-feed.
 - The participant's household has an unsanitary or restricted water supply.
 - The caretaker may have difficulty in correctly diluting the concentrate and powder products.
 - Single-serving containers (e.g., 2 oz., 8 oz.)
 - The product is available only in single-serving RTF sizes.
 - No other size may be appropriate (i.e., participant is homeless and without adequate refrigeration and/or a way to prepare product in a sanitary manner).
 - There is an emergency or catastrophic situation such as a hurricane or major flood. In these instances, additional guidance would be distributed by the State WIC Program.

- Participants on Food Package III. There are two allowances for the issuance of a ready-to-feed product for participants with a documented medical condition on Food Package III:
 - If a ready-to-feed form better accommodates the participant's condition; or
 - If it improves the participant's compliance in consuming the prescribed product.

NOTE: Single-serving nursette bottles (i.e., 2 oz.) should not be used simply to provide a higher caloric density formula. If a health care provider provides medical documentation for a higher caloric density formula (i.e., 22 or 24 calories per ounce), the CPA should contact the prescribing individual to discuss if an alternative method of providing additional calories is appropriate.

■ Formulas And Other Products

Infant Formulas (IF). (contract standard milk- and soy-based) Most infants who are not fully breastfed consume standard milk- or soy-based infant formulas (IF) for the first year of life. Contract standard milk- or soy-based IF are products for which the North Carolina WIC Program receives a reimbursement per unit of formula transacted (i.e., a rebate). The contract formulas allowed by the North Carolina WIC Program are Similac Advance, Similac Sensitive, Similac Total Comfort and Similac Soy Isomil.

NOTE: Standard milk- and soy-based IF which are nutritionally comparable to the contract IF but for which the North Carolina WIC Program does not have under contract are NOT allowed.

- Exempt Infant Formulas (EXF). WIC allows EXF to meet the nutritional needs of infants with a medical condition for which a standard milk-or soy-based infant formula is contraindicated.
- **WIC-Eligible Nutritionals (WEN).** WIC also allows other formulas and products to meet the nutritional needs of participants with a documented medical condition.

Medical documentation is required for a participant to receive an EXF or a WEN through WIC. Refer to Section 5 for information about medical documentation requirements and to Attachment 1 for a listing of the more frequently used EXF and WEN.

If medical documentation is received for an EXF or WEN and it is not listed on Attachment 1, the CPA should contact the Community Nutrition Services Section.

■ Donated And Promotional Formula

A local agency is prohibited from the acceptance of donated and/or promotional formulas, bottles, pacifiers, or nipple/teats for distribution to WIC Program participants and/or staff.

■ Metabolic Formulas

Most products used by individuals with a metabolic disorder are ordered by the Community Nutrition Services Section (CNSS) or Innovation Health Center and shipped to the local agency WIC Program (Refer to Section 8 for information on receipt of products from the CNSS). Staff should receive a memo from the ordering agency in advance of any shipment of metabolic products. This correspondence includes the contact information for staff at the tertiary medical center that follows the participant. It also includes instructions regarding nutrition care and nutrition education for the participant, and other products and/or WIC-allowable foods which may be provided.

■ Non-Approved WIC Costs

All apparatus or devices (e.g., enteral feeding tubes, bags, and pumps) designed to administer WIC formulas are not allowable WIC costs. Refer to Chapter 12, Section 1 for further information on WIC costs.

(Blank Page)

Prescribing Food Packages

Staff must offer but not exceed the monthly maximum allowances of supplemental foods in each food package category. A Competent Professional Authority (CPA) must prescribe a specific food package at each certification and when modifications are requested or required. There are several considerations in prescribing an appropriate food package.

■ Default (Standard) Food Package

When the CPA navigates to the Prescribe Food screen in Crossroads, the default (standard) food package appropriate for the participant WIC category, age category and breastfeeding status will display. The standard package offers the maximum monthly allowances (MMA) for each category of supplemental food.

■ Adjusted Food Package

Adjustments to the standard food package may be made by the CPA to reflect nutrition tailoring for a category MMA and/or supplemental food substitutions. A CPA must document in the care plan the justification for adjustments to the food package due to:

- Medical documentation which indicates one of the following modifications to a standard food package:
 - exempt infant formula (EXF) for an infant,
 - contract infant formula (IF), EXF or WIC-Eligible nutritionals (WEN) for a woman or child, or
 - whole milk for a child over 2 years of age or a woman participant,
- Participant request or medical documentation for elimination of a specific category as requested can be completed on the Prescribe Food screen,
- Substitutions within subcategories or participant declination of one or more of the following specific food categories:
 - Infant formula
 - Infant cereal (no subcategories)
 - Infant meats (no subcategories)
 - Milk
 - Juice (no subcategories)
 - Cereal (no subcategories)
 - Eggs (no subcategories)
 - Legumes (dry beans, canned beans or peanut butter)
 - Breads/Whole Grains
 - Canned fish (tuna or salmon) (no subcategories)
 - Fruits and Vegetables (Cash value benefit) (no subcategories).
- Standard milk type for issuance
 - For children 24 months of age and older and women, low-fat (1%) milk or non-fat (skim) milk is the standard milk type for issuance.

- Reduced fat (2%) milk may be issued to children age 24 months of age and older or to women when a CPA determines there is a medical need based on an individual nutrition assessment. Reduced fat (2%) milk may not be issued based on a personal preference.
 - Examples of medical need include underweight BMI, weight loss in children and weight loss during pregnancy. When 2% milk is offered or provided to women or children 24 months of age and older, the justification must be clearly documented in the participant's care plan.
- Whole milk is the standard milk for issuance to children 12 to 23 months of age.
 - Reduced-fat (2%) milk may be issued to a child 12 23 months of age when a CPA determines there is a medical need based on an individual nutrition assessment, not a preference.
 - Examples of medical need include children for whom overweight or obesity is a concern. Reduced-fat milk may also be issued to children 12 to 23 months of age when the child's health care provider has instructed that the child have it in place of whole milk. When 2% milk is offered or provided for children 12 to 23 months of age, the justification must be clearly documented in the child's care plan.
- Participants may choose one or more milk of the following subcategories (no medical documentation by participant's health care provider is required):
 - Evaporated milk
 - UHT milk (only if participant has limited refrigeration)
 - Lactose-free or lactose-reduced milk
 - Soy-based beverage
- Participants may choose one or more of the following milk substitutions (no medical documentation by participant's health care provider is required):
 - Cheese (maximum of one pound of cheese may be substituted for 3 quarts of milk)
 - Tofu (see table on page 17)
 - Yogurt (maximum of 1 quart of yogurt may be substituted for 1 quart of fluid milk)

NOTE: The same guidance in the preceding section on whole milk and reduced fat milk options to children (12-23 months of age) apply to yogurt issuance. Low fat or nonfat yogurts are the only types of yogurt authorized for children age 24 months of age and older and women.

■ Situation Prompting Food Package Adjustment

- Participants with Specific Food Intolerances/Vegan Diet.
 - Lactose Intolerance. When the condition is reported by the participant, parent/guardian/caretaker of an infant or child, or by the health care provider, it must be documented in the participant's health record. Adaptation may include:
 - Lactose-reduced milk as a substitute for fresh fluid milk.
 - Soy-based beverage as a substitute for fresh fluid milk (refer to the additional information below for restrictions).

- Tofu as a substitute for fresh fluid milk (refer to the additional information below for restrictions).
- Yogurt as a substitute for fresh fluid milk (refer to the additional information below for restrictions).
- **Food Allergies.** When a food allergy is reported by the participant/caretaker or by the health care provider, it must be documented. Participants who have a food allergy should receive a food package adapted to their needs. The CPA must remove one or more categories of foods when requested by the participant/caretaker or indicated on the medical documentation.
- **Vegan Diet.** When adherence to a vegan diet is reported by the participant or parent/guardian/caretaker of an infant or child, it must be documented, and the food package adapted to their needs.

Issuance of Soy-Based Beverage and Tofu

Children:

Issuance of tofu and soy-based beverage as substitutes for milk must be based on an individual assessment and consultation with the child's health care provider if necessary.

- Soy-based beverage may be substituted for milk on a quart-for-quart basis up to the total maximum allowance of milk.
- Tofu may be substituted for milk at the rate of 1 pound per quart of milk up to the 4-quart substitution of cheese, tofu, or yogurt threshold for children (Food Package IV). Additional amounts may be substituted up to the maximum allowance for fluid milk for lactose intolerance or other reasons assessed and documented by the CPA.

Women:

- Soy-based beverage may be substituted for milk on a quart-for-quart basis up to the total maximum allowance of milk.
- Tofu may be substituted for milk at the rate of 1 pound per quart of milk up to the 4-quart substitution of cheese, tofu or yogurt threshold for pregnant, postpartum and partially breastfeeding women (Food Packages V and VI). No more than a total of 6 quarts of milk may be substituted for a combination of cheese, tofu or yogurt for fully breastfeeding women (Food Package VII). Additional amounts may be substituted up to the maximum allowances for fluid milk for lactose intolerance or other reasons assessed and documented by the CPA.
 - Participants Who Are Homeless. If an individual is homeless, it should be indicated in the Participant Demographics in Crossroads. Depending on the living situation, a homeless participant may need certain foods and/or alternative packaging to accommodate available food storage and preparation facilities.
- Participants Who Have Limited or No Refrigeration. Changes that can be made in the food package to adapt for any participant with limited or no refrigeration include:
 - Ordering single-serving ready-to-feed infant formula from the state office
 - Substituting UHT milk or evaporated milk for fresh fluid milk
 - Not issuing cheese or eggs

■ Breastfeeding Status

The certified woman (breastfeeding and postpartum) and her infant(s) are considered a dyad. The selections made on the Health Information screen by the CPA during a full nutrition assessment reflect the actual feeding information and corresponding breastfeeding status of the dyad.

There are four breastfeeding status classifications in Crossroads: fully breastfeeding, partially breastfeeding < = Maximum Monthly Allowance (MMA), partially breastfeeding > MMA and non-breastfeeding/fully formula feeding. See Section 1 of this chapter for more information on MMA.

Dyad Breastfeeding Status	Infant: Participant Category	Woman: Participant Category
Fully breastfeeding	Infant	Breastfeeding Woman
Partially breastfeeding < = MMA	Infant	Breastfeeding Woman
Partially breastfeeding > MMA	Infant	Breastfeeding Woman*
Non-breastfeeding / Fully formula feeding	Infant	Postpartum Woman*

^{*}Note: After six months of age, this woman is not eligible for food benefits.

- All postpartum women and infants are assigned the standard fully breastfeeding food package by default at certification. Adjustments to the infant food package are determined by the breastfeeding status. The infant food package drives the assignment of the corresponding food package for the woman.
- There are four corresponding food packages/feeding options for dyads: fully breastfeeding, partially breastfeeding <= MMA, partially breastfeeding >MMA, and non-breastfeeding/fully formula feeding.
 - If infant formula is added to the infant food package, the amount of formula in the infant food package in Crossroads will drive the assignment of the mother's food package prescription. After an infant food prescription has been saved, adjustments to the woman's food package may be initiated on the Prescribe Foods screen.
 - If the food packages within the dyad contradict, Crossroads will provide an error message alerting the user that corrections must be made to prevent over issuance or to provide both dyad members the maximum allowable supplemental foods.
 - Women breastfeeding an infant six months of age or older and receiving the 'partially breastfeeding > MMA' or 'non-breastfeeding' food packages are not eligible for food benefits but continue to be certified as a breastfeeding woman eligible for breastfeeding education, support and supply issuance.

NOTE: It is possible for the breastfeeding status on the Prescribe Food page to not correspond with the dyad's actual feeding practice.

■ Infant Food Packages

- **Partially Breastfeeding.** For breastfeeding dyads who do not receive the fully breastfeeding food package:
 - The CPA is expected to tailor the amount of formula prescribed based on the assessed needs of the breastfed infant. The MMA for the fully formula feeding food package should not be issued as the standard, rather the minimum amount of formula that meets but does not exceed the infant's nutritional needs.
 - Care must be exercised to ensure that the provision of formula does not interfere with or undermine the breastfeeding relationship.
 - On a case-by-case basis, the maximum quantity of formula that may be issued to an infant in Age Category 0 months with a food package status of partially breastfed < MMA is one (1) can of powdered infant formula.
 - When the CPA issues the one (1) can of powdered formula during the Age Category 0 Months, the CPA must document the justification of issuance and appropriate provision of counseling and breastfeeding support.
 - Automatic changes occur in formula amount for fully formula fed (IF or EXF).
- Complementary Foods. When an infant turns six months of age, s/he may begin to receive complementary foods. The Crossroads system automatically notes this date in the carousel to take effect the first issue date after reaching six months of age.

Fully breastfeeding infants receive:

- Infant fruits and vegetables,
- Infant meats, and
- Infant cereal.

Partially breastfeeding < = MMA; partially breastfeeding > MMA and fully formula feeding infants receive:

- Infant fruits and vegetables and
- Infant cereal.

If this change is not appropriate for the participant, staff must adjust the food package as appropriate and document in the participant care plan.

■ Infants 6 – 11 Months Of Age On Food Package III

Federal regulations allow the issuance of exempt infant formula (EXF) at the MMA for a 4 - 5 month old infant if no infant foods (infant cereal and infant fruits and vegetables) are prescribed. Medical documentation is required for the issuance of any exempt infant formula.

Federal regulations allow the issuance of contract infant formula (IF) at the MMA for a 4 - 5 month old infant if no infant foods (infant cereal and infant fruits and vegetables) are provided. Medical documentation is required for this *level* of issuance for the contract infant formulas.

- If the increased amount (MMA level as that of 4-5 month old infant) of IF or EXF is prescribed, the CPA must delete the infant foods before saving the prescription.
- Automatic Food Package Change When An Infant Turns One Year Of Age
 The infant food package is provided throughout the first year. In Crossroads, all infant
 participants are assigned a default 12 to 23 month old child food package in the carousel
 effective the first birthday of the participant.
 - A child's food package will automatically be issued when the first date to spend is on or after the first birthday.

Medical Documentation Requirements

WIC Program medical documentation from an authorized health care provider is required for the prescription and issuance of many products allowed through the WIC Program. All medical documentation is subject to WIC approval and provision based on program policy and procedures.

■ Situations Requiring Medical Documentation

- An infant requires a formula other than the contract milk-or soy-based infant formulas (IF)
- A child or woman requires an exempt infant formula (EXF) or WIC-Eligible nutritional (WEN)
- A child 24 months of age and older or a woman requires whole milk
- Any IF, EXF, WEN or supplemental foods prescribed to an infant, child, or adult who receives Food Package III.

Nutrition assessment and determination of appropriate nutrition risk code by a Competent Professional Authority (CPA) is required when:

- New medical documentation changes the IF, EXF or WEN, or supplemental foods.
- The medical documentation form expires and the participant will no longer receive Food Package III.
- The participant requests a different formula or supplemental foods that is not prescribed by their health care provider.

■ Individuals Authorized To Prescribe

Formula/products or foods requiring medical documentation may be authorized only when prescribed by a physician, a physician extender (physician assistant or nurse practitioner) or a certified nurse midwife.

■ Required Medical Documentation

The WIC Program medical documentation must include the following information as applicable:

- Participant's name and date of birth,
- Specific name of the formula, product or whole milk prescribed, including amount of formula/product needed per day.
- Specific qualifying condition(s) requiring use of the prescribed formula/product or whole

milk,

- Duration of medical documentation
 - Infants: not to exceed 12 months of age
 - Children and women: not to exceed 12 months in duration,
- Specific WIC foods not allowed due to the qualifying condition,
- Signature of the prescribing individual,
- Prescribing individual's printed name,
- Contact information (address, phone, fax) for the healthcare provider, and
- Date of signature (considered to be the date of medical determination).

If a CPA has questions about the medical documentation, including the appropriateness of the product prescribed, the CPA should contact the prescribing individual. Staff unfamiliar with the product prescribed should refer to the manufacturer's website for up-to-date information.

■ Types Of Medical Documentation

- Program Medical Documentation. The medical documentation must be on the WIC Program Medical Documentation Form (Attachment 2), a physician's prescription pad, or documented in the health record if the participant receives health care within the local agency. All required information must be included. Prescription forms developed by product manufacturers are not acceptable. Staff may accept written medical documentation that is faxed, emailed, or mailed by the prescribing individual, or is brought to the agency by the participant. Medical documentation must be scanned into the participant record in Crossroads.
- Verbal Medical Documentation. One month's issuance may be provided with verbal medical documentation from the prescribing healthcare provider. Documentation of verbal medical documentation must be made in the participant record in Crossroads and include the date, name and contact information of prescribing individual and required data elements. Staff must obtain written confirmation of the medical documentation within 2 weeks after accepting the medical documentation verbally. Upon receipt of the medical documentation, the timeframe for the approval should be adjusted by re-entering the medical documentation in Crossroads.

■ Medical Conditions Indicating Need for Prescribed Products

In the WIC program, a qualifying condition is a medical condition that impair ingestion, digestion, absorption or utilization of nutrients that could adversely affect a participant's nutrition status.

Formula or WEN. The prescribing individual must document a qualifying condition that indicates a need for the prescribed formula or WEN in the treatment or management of

the condition. The responsibility for this treatment or management of the condition remains with the prescribing individual.

- Food Package III Contraindications. The issuance of formula or WEN in food package III is **not** allowed for the following:
 - infants with a non-specific formula or food intolerance that can be successfully managed with the use of a standard infant formula;
 - infants with a diagnosed formula intolerance or food allergy to lactose, sucrose, milk protein or soy protein that can be successfully managed with the use of a standard infant formula;
 - women and children who have food intolerance to lactose or milk protein that can be successfully managed with tailoring of the other WIC food packages; or
 - solely for the purpose of enhancing nutrient intake or managing body weight.
- Per federal regulations, the following list includes but is not limited to the example qualifying conditions which impair ingestion, digestion, absorption or utilization of nutrients that could adversely affect a participant's nutrition status:
 - cancer
 - cardiac disorder
 - eating disorder (anorexia or bulimia)
 - endocrine disorders
 - failure to thrive
 - gastrointestinal disorder
 - feeding disorder
 - hyperemesis gravidarum
 - immune system disorder
 - inborn errors of metabolism
 - liver disease
 - low birth weight
 - lung disease
 - malabsorption syndrome
 - metabolic disorder
 - neuromuscular or neurological disorder
 - premature birth
 - renal disease
 - severe food allergies that require an elemental formula.
- Whole milk for children 24 months of age and older and for women. The prescribing individual must document a qualifying condition that indicates a need for whole milk in the treatment or management of the condition.
- Medical Documentation Changes For Formulas And Other Products

Refer to Chapter 8 for information about procedures when medical documentation changes after issuance has occurred.

■ Participant Transfers

Transferring participants who are eligible to receive WIC formula (IF, EXF, or WEN) in Food Package III must have one or more qualifying conditions, and who can be verified as having received the product via verification of certification (VOC), can be issued the product for the duration of the certification period with no further documentation. However, the transferring participant should be encouraged to establish a medical home in the new area as soon as possible for continuity of care.

Product Used By Transferring Participant	Actions That Staff Must Take
Contract milk- or soy- based infant formula	 An infant should be issued the same product. A child should be issued the same product if s/he has VOC documentation of the product issuance.
Non-contract milk-or soy-based infant formula	Participant must be switched to a corresponding contract product.
Exempt formula/product or WIC-eligible nutritionals offered by NC WIC	 Verify VOC documentation of issuance of the EXF or WEN. Complete Medical Documentation in Crossroads prior to issuing the product: Prescription Date: Effective Date = Date VOC was prepared Expiration Date = End of Certification Period per VOC Prescription Date = Transfer Date Diagnosis Information: Medical Reason = Diagnosed Condition Physician Information: Physician's Name = VOC Physician's Phone = Phone number listed on VOC Document circumstances and issuance of the transferring participant in the Nutrition Assessment section of the Care Plan Summary screen.
Whole milk	Children who are 24 months of age or older and women may only be issued whole milk if they have medical documentation for its use.

Ordering Formula And Other Products From the Community Nutrition Services Sections

Certain products must be ordered from the Community Nutrition Services Section (CNSS) because they are not readily available in the retail system. Generally, only human milk fortifier and nursettes are ordered through CNSS.

Attachment 1 indicates which products must be ordered from CNSS. Retail availability in certain geographic areas may necessitate the ordering of products not designated on Attachment 1 and should be addressed on a case by case basis.

■ Crossroads Operations

When a participant requires a product that **must** be ordered from CNSS, follow the below guidance for Crossroads food benefits.

- Participant must be de-aggregated from family issuance.
- Place family on a monthly issuance frequency.
- Prescribe food package and save.
- **DO NOT ISSUE.**
- Place order with CNSS per ordering guidelines (see below.)
- Upon receipt of product order, follow guidelines below to add product to local agency inventory and contact family to alert them to product availability.
- Refer to Section 7 for guidance on documentation of issuance of formula and other products received from the CNSS.

■ Ordering Products

To order products from CNSS, local agency staff must complete a 'Formula and WIC-Eligible Nutritionals Order Form' (Attachment 3) and submit it to CNSS. The 'Formula and WIC-Eligible Nutritionals Order Form' contains instructions for completing and submitting the order to the CNSS.

The original order form must be scanned into the participant's medical record in Crossroads.

Unless otherwise notified, orders will be processed by the CNSS within two working days of receipt. Products should arrive at the local agency within five working days from the date the CNSS processes the order. Local agency staff should inform the WIC participant/parent/guardian/caretaker of the anticipated delivery date (e.g. up to 7 working days from the time the order is submitted to CNSS by the local agency).

- **Submitting Orders.** Order no more than a one (1) month supply of formula or other product.
 - Local agency staff is responsible for reordering products as participant need dictates.
- Confirmation of Orders by the CNSS. Once an order has been approved by CNSS and processed by the manufacturer, CNSS will return the original order form to the originating local agency with completed order information.

■ Receiving Products

Immediately upon product delivery at the local agency, staff must verify that the correct product and quantity is received without damage.

- Correct Shipment. If the shipment is correct and undamaged, local agency staff should:
 - Document receipt of the shipment. Refer to Section 7 for guidance on inventory of formula and other products.
 - Contact the participant/parent/guardian/caretaker and arrange product issuance from the agency.
 - Within 24 hours of product receipt, send the signed and dated packing slip to the CNSS via email NSB.PHNUReceipts@dhhs.nc.gov.
 - Some address labels serve as packing slips.
 - Do not send freight/trucking slips as these do not contain complete information.
 - If the packing slip is lost, misplaced, or was never received, local agency staff can fill out the 'Memo of Receipt: CNSS Nutritional Product Order' form under Local Agency Resources on the NC WIC website and submit per instructions on the form.

Note: A timely packing slip is required for CNSS to pay an invoice.

Problem Shipment. If the shipment arrives incorrect (product or quantity) or in damaged condition, local agency staff must document accordingly on the packing slip and call CNSS <u>immediately</u> to speak directly with CNSS staff responsible for ordering formula and other products.

■ Issuing Products

Refer to Section 7 for guidance on documentation of issuance of formula and other products received from the CNSS.

Inventory And Issuance Of Formula And Other Products

Local agencies may have formula or other products on hand that were ordered by the Community Nutrition Services Section (CNSS) for a program participant or received from another local agency. In each of these situations, staff is accountable for the management of the products and associated documentation related to product receipt, storage, inventory, issuance, and disposal.

■ Receipt Of Formulas And Other Products

Products received from the CNSS are intended for issuance to a specific individual. Any product received must be checked immediately for signs of tampering, damage (e.g., bulging can), or being out-of-date and should not be used if problems are identified. Do not issue damaged products to a participant.

Within 24 hours of product receipt, send the signed and dated packing slip to the CNSS via email NSB.PHNUReceipts@dhhs.nc.gov. Refer to Section 6 for additional guidance.

- Received from manufacturer. Local agency staff must add the complete shipment into the local agency formula inventory in Crossroads.
- Received from another local WIC agency. A local agency may have a specialized formula or other product in their inventory that could be used by a participant in another local agency. The transfer of product from one agency to another must be documented by both agencies (issuance from one agency and receipt by the other). Any product received must be checked immediately for signs of tampering, damage (e.g., bulging can), or being out-of-date and should not be used if problems are identified. Do not issue the damaged product to participant.
- Received from a Participant/Parent/Guardian/Caretaker. Any formula returned by a participant or not received directly from the manufacturer (or another local agency) must be properly disposed of and documented. r. Returned formula must not be donated to food banks, food pantries, shelters, or animal shelters.
 - Products containing formula must be opened and emptied.
 - Liquid formula must be opened and poured down the drain.
 - Powder formula must be opened and emptied into the trash or reconstituted and poured down the drain.
 - Two staff members must be present for disposing formula and documenting it on the Formula Disposal Log, Attachment 6.
 - Local agency staff should maintain Formula Disposal Logs on site and maintain records according to retention rules (see Chapter 13).

■ Storage Of Formulas And Other Products

Staff must store all formula and other products in a secure area which is not visible to participants.

Store formula received from CNSS, another local agency, authorized vendor or

wholesaler separate from formula received from a Participant/Parent/Guardian/Caretaker until it is disposed of in safe manner.

■ Quarterly Reconciliation Of Physical Inventory

Staff must maintain an ongoing inventory and complete inventory at least quarterly (recommend February, May, August and November) by reconciling the issuance/inventory log with the physical inventory of containers on hand.

■ Issuance Of Formulas And Other Products From Inventory

- Documentation of issuance of infant formula, exempt infant formula, or WIC-eligible nutritionals must be done in the Crossroads system and can be found in the Journal of Transactions.
- Inventory must be deducted when product is sent to another Local Agency for use by one of their program participants.

■ Disposal Of Damaged Or Expired Product

Whenever a product in inventory is damaged, found to be tampered with, or is past its expiration date, the product must be opened, disposed of in a safe manner and removed from the clinic inventory and Crossroads inventory.

- **Product Received from the CNSS.** Prior to disposing of product received from the CNSS, (i.e., a product ordered by the local agency), call the CNSS for instructions.
- **Documentation of Disposal.** Staff must document the disposal of products on the Formula Disposal Log.

Inventory And Issuance Of Metabolic Formulas

Local agencies serve as metabolic formula pick-up locations for individuals receiving care in NC metabolic clinics. Orders for metabolic formulas are placed by the Community Nutrition Services Section (CNSS) and Innovation Health regardless of WIC status (e.g., many individuals receiving metabolic products are not categorically or income eligible for WIC).

Local agency staff is responsible for the accountability of metabolic products including receipt, storage, inventory, issuance, and documentation of issuance regardless of the recipient's WIC participation status. Issuance is a paper system separate from Crossroads.

■ Receipt Of Metabolic Formulas

Metabolic formulas ordered by the CNSS or Innovation Health are intended for issuance to a specific individual. For metabolic product orders placed by CNSS, additional communication will be sent by CNSS to the receiving local agency to guide order receipt and issuance.

Received From Metabolic Formula Manufacturer.

Any product received must be checked immediately for signs of tampering, damage (e.g., bulging can), or being out-of-date and should not be used if problems are identified. If the product is damaged, tampered with, or past its expiration date, this status must be immediately communicated to the CNSS. Do not issue damaged product to participant.

Within 24 hours of product receipt, send the signed and dated packing slip to CNSS via email NSB.PHNUReceipts@dhhs.nc.gov. Refer to Section 6 for additional guidance.

NOTE: Metabolic products can not be accepted for return at the local WIC agency. Metabolic clients should be advised to contact the metabolic clinic that manages their prescription.

Received From Another Local WIC Program.

Sometimes, a local agency has metabolic formula that is not picked up by the client for whom the product was ordered and which could be used by a metabolic client in another county. In such cases, CNSS will coordinate the transfer of the product from one agency to the other. This transfer between agencies must be documented by both agencies (issuance from one agency and receipt by the other). Upon delivery, the products must again be checked for signs of damage, tampering, or past expiration date and must not be issued if problems are identified.

■ Storage Of Metabolic Formulas

Staff must store all metabolic formula in a secured area which is not visible to program participants.

■ Documentation Of Issuance Of Metabolic Formula

Documentation of receipt and issuance of metabolic products is kept on a paper log regardless of WIC participation status. Refer to Attachment 4 which offers a description and examples of inventory/issuance logs that can be used to document receipt and issuance of metabolic formula.

- Receipt must be documented using the paper system outlined above for all metabolic formulas received directly from the manufacturer or from another local WIC Program.
- Issuance must be documented using the paper system outlined above for a metabolic product issued to a WIC participant, to an individual not on WIC but receiving a metabolic formula, or to another local WIC Program for use by one of their program participants.

■ Confidentiality Of Information

Inventory and issuance logs do not directly disclose medical information; however, recipient and specialized nutritional product names are shown. To protect participant privacy staff are encouraged to:

- Not document any medical information on inventory and issuance logs.
- Cover any participant identifiers or use a separate page when the participant/parent/caretaker signs for receipt of the product.

■ Disposal Of Damaged Or Expired Product

Products must not be issued if problems are identified. Whenever a product is damaged, found to be tampered with, or is past its expiration date the product must be opened and disposed of in a safe manner. Prior to disposing of product received from orders placed by the CNSS, (i.e., a metabolic product sent to the agency), call the CNSS for instructions.

Documentation of Disposal. Staff must document the disposal of products on the paper log.

Product Manufacturer	Must Order from CNSS	Category in Crossroads	Size	Type	Reconstituted Fluid Ounces (RFO)
Alfamino Infant Nestle		EXF	14.1 oz.	PWDR	96
Alfamino Jr. Nestle		WEN	14.1 oz.	PWDR	62
Boost Nestle		WEN	8 oz.	RTF	8
Boost Breeze Nestle		WEN	8 oz.	RTF	8
Boost High Protein Nestle		WEN	8 oz.	RTF	8
Boost Kid Essentials 1.0 Nestle		WEN	8 oz.	RTF	8
Boost Kid Essentials 1.5 Nestle		WEN	8 oz.	RTF	8
Boost Kid Essentials 1.5 w/fiber Nestle		WEN	8 oz.	RTF	8
Boost Plus Nestle		WEN	8 oz.	RTF	8
Compleat Pediatric Original Nestle		WEN	250 ml	RTF	8.45
Compleat Pediatric Standard 1.0 Nestle		WEN	250 ml	RTF	8.45
Compleat Pediatric Standard 1.4 Nestle		WEN	250 ml	RTF	8.45
Compleat Pediatric Reduced Calorie Nestle		WEN	250 ml	RTF	8.45
Compleat Pediatric Organic Blends Nestle		WEN	300 ml	RTF	10.1
Compleat Pediatric Peptide 1.5 Nestle		WEN	250 ml	RTF	8.45
EleCare for Infant Abbott		EXF	14.1 oz.	PWDR	95
EleCare Jr Flavored Abbott		WEN	14.1 oz.	PWDR	62
EleCare Jr Unflavored Abbott		WEN	14.1 oz.	PWDR	62
Enfamil NeuroPro EnfaCare Mead Johnson		EXF	13.6 oz.	PWDR	87
Enfamil NeuroPro EnfaCare Mead Johnson	X	EXF	2 oz.	RTF	2
Enfamil Human Milk Fortifier	X	EXF	5 ml	CONC	1
Mead Johnson Enfomil 24			0.71 gm	PWDR	1
Enfamil 24 Mead Johnson	X	EXF	2 oz.	RTF	2
Enfamil Premature 20 Mead Johnson	X	EXF	2 oz.	RTF	2
Enfamil Premature 24 Mead Johnson	X	EXF	2 oz.	RTF	2

Product Manufacturer	Must Order from CNSS	Category in Crossroads	Size	Туре	Reconstituted Fluid Ounces (RFO)
Enfamil Premature High Protein 24 Mead Johnson	X	EXF	2 oz.	RTF	2
Enfamil Premature 30 Mead Johnson	X	EXF	2 oz.	RTF	2
Enfaport Infant Mead Johnson		EXF	6 oz.	RTF	6
Ensure Abbott		WEN	8 oz.	RTF	8
Ensure Clear Nutritional Beverage Abbott		WEN	10 oz.	RTF	10
Ensure Plus Abbott		WEN	8 oz.	RTF	8
Fortini Infant Nutricia	X	EXF	4 oz.	RTF	4
Glucerna Abbott		WEN	8 oz.	RTF	8
KetoCal 4:1 Nutricia		WEN	11 oz.	PWDR	70
KetoCal 3:1		WEN	8 oz.	RTF PWDR	8 69.9
Nutricia Monogen		WEN	400 gm	PWDR	88.5
Nutricia Neocate Infant DHA/ARA Nutricia		EXF	14.1 oz.	PWDR	97
Neocate Junior Flavored Nutricia		WEN	14.1 oz.	PWDR	60
Neocate Junior Unflavored Nutricia		WEN	14.1 oz.	PWDR	64
Neocate Junior with Prebiotics Nutricia		WEN	14.1 oz.	PWDR	64
Neocate Splash Flavored Nutricia		WEN	8 oz.	RTF	8
Neocate Splash Unflavored Nutricia		WEN	8 oz.	RTF	8
Neocate Syneo Infant Nutricia		EXF	14.1 oz.	PWDR	95
Nepro Abbott		WEN	8 oz.	RTF	8
Nestle Extensive HA Nestle		EXF	14.1 oz.	PWDR	96
			13 oz.	CONC RTF	26
Nutramigen <i>Mead Johnson</i>		EXF	2 oz. 8 oz.	RTF	8
			32 oz	RTF	32
Nutramigen with Probiotic LGG Mead Johnson		EXF	12.6 oz.	PWDR	87

Product Manufacturer	Must Order from CNSS	Category in Crossroads	Size	Туре	Reconstituted Fluid Ounces (RFO)
Nutramigen Toddler with Enflora LGG Mead Johnson		WEN	12.6 oz.	PWDR	87
Nutren Junior Nestle		WEN	8.45 oz.	RTF	8.45
Nutren Junior Fiber Nestle		WEN	8.45 oz.	RTF	8.45
PediaSure Abbott		WEN	8 oz.	RTF	8
PediaSure with Fiber Abbott		WEN	8 oz.	RTF	8
PediaSure 1.5 Cal Abbott		WEN	8 oz.	RTF	8
PediaSure 1.5 Cal with Fiber Abbott		WEN	8 oz.	RTF	8
PediaSure Enteral 1.0 Abbott		WEN	8 oz.	RTF	8
PediaSure Enteral 1.0 Fiber Abbott		WEN	8 oz.	RTF	8
PediaSure Peptide 1.0 Cal Flavored Abbott		WEN	8 oz.	RTF	8
PediaSure Peptide 1.0 Cal Unflavored Abbott		WEN	8 oz.	RTF	8
PediaSure Peptide 1.5 Cal Flavored Abbott		WEN	8 oz.	RTF	8
Pepticate Infant <i>Nutricia</i>		EXF	13.2 oz.	PWDR	86
Peptamen Junior <i>Nestle</i>		WEN	8.45 oz.	RTF	8.45
Peptamen Junior High Protein <i>Nestle</i>		WEN	8.5 oz.	RTF	8.5
Peptamen Junior with Fiber <i>Nestle</i>		WEN	8.45 oz.	RTF	8.45
Peptamen Junior 1.5 <i>Nestle</i>		WEN	8.45 oz.	RTF	8.45
Peptamen Junior with Prebiotics Nestle		WEN	8.45 oz.	RTF	8.45
Portagen Mead Johnson	Contact CNSS if prescribed for an infant	WEN	14.4 oz.	PWDR	64
Pregestimil DHA & ARA Mead Johnson		EXF	16 oz.	PWDR	112
Pregestimil DHA & ARA 20 Cal Mead Johnson	X	EXF	2 oz.	RTF	2
Pregestimil DHA & ARA 24 Cal Mead Johnson	X	EXF	2 oz.	RTF	2
ProPhree Abbott		EXF	14.1 oz.	PWDR	102
PurAmino DHA & ARA Mead Johnson		EXF	14.1 oz.	PWDR	98
PurAmino Junior		WEN	14.1 oz.	PWDR	66

Product Manufacturer	Must Order from CNSS	Category in Crossroads	Size	Туре	Reconstituted Fluid Ounces (RFO)
Mead Johnson					- /
Renastart Vitaflo (Nestle)	X	WEN	14.1 oz.	PWDR	57
Renastep Vitaflo	X	WEN	6.7 oz.	RTF	6.7 oz
Resource 2.0 Nestle		WEN	32 oz.	RTF	32
Ross Carbohydrate Free (RCF) Abbott		EXF	13 oz.	CONC	25.6
C. B. A.			12.4 oz.	PWDR	90
Similac Advance Abbott		IF	13 oz.	CONC	26
			32 oz.	RTF	32
Similac Sensitive		IF	12.5 oz.	PWDR	90
Abbott		IF	32 oz.	RTF	32
Similac Total Comfort Abbott		IF	12.6 oz.	PWDR	90
			12.6 oz.	PWDR	90
Similac Soy Isomil Abbott		IF	13 oz.	CONC	26
			32 oz.	RTF	32
			12.1 oz.	PWDR	87
Similac Alimentum Abbott		EXF	32 oz.	RTF	32
	X		2 oz.	RTF	2
Similac for Diarrhea Abbott		EXF	32 oz.	RTF	32
Similac NeoSure		EV/E	13.1 oz.	PWDR	87
Abbott		EXF	32 oz.	RTF	32
Similac NeoSure Abbott	X	EXF	2 oz.	RTF	2
Similac Human Milk Fortifier Abbott	X	EXF	5 ml	CONC	1
Similac PM 60/40 Abbott		EXF	14.1 oz.	PWDR	102
Similac Special Care 20 Abbott	X	EXF	2 oz.	RTF	2
Similac Special Care 24 Abbott	X	EXF	2 oz.	RTF	2
Similac Special Care 24 High Protein Abbott	X	EXF	2 oz.	RTF	2

Contact the Community Nutrition Services Section (CNSS) to inquire about a product not listed.

Product Manufacturer	Must Order from CNSS	Category in Crossroads	Size	Туре	Reconstituted Fluid Ounces (RFO)
Similac Special Care 30 Abbott	X	EXF	2 oz.	RTF	2
Suplena with Carb Steady Abbott		WEN	8 oz.	RTF	8
Vivonex Pediatric Nestle	X	WEN	1.7 oz.	PWDR	8.45

Infant Formula = IF Exempt Infant Formula = EXF

WIC-Eligible Nutritional = WEN

Contact the Community Nutrition Services Section (CNSS) to inquire about a product not listed.

(Blank Page)

WIC Program Medical Documentation

PURPOSE:

To facilitate the collection of required medical documentation necessary for the issuance of specific products through the WIC Program.

GENERAL

INSTRUCTIONS: WIC Program staff should provide the WIC Program Medical Documentation form to any participant needing the issuance of an exempt infant formula (EXF) or WICeligible nutritional (WEN), or whole milk for women or children 24 months of age or older. The WIC Program Medical Documentation form may be faxed, mailed, securely emailed if appropriate, or given to the individual to take to the health care provider.

> The health care provider should complete the relevant sections of the form, including:

- qualifying medical condition;
- product information including: name of product and /or suitable substitutions*, amount prescribed per day, identification of WIC supplemental food(s) not allowed during the duration of prescription for the participant;
- duration of prescription (up to 12 months);
- health care provider name, signature, and date of prescription.

The form must be returned to the local agency in which the participant receives services.

DISTRIBUTION:

Maintain a scanned copy of the WIC Program Medical Documentation form in Crossroads.

DISPOSITION:

The WIC Program Medical Documentation form should be scanned into Crossroads and saved. The physical form should be destroyed upon confirmation that the scan is legible and retrievable from Crossroads.

REORDER

INFORMATION:

Additional print copies of this form may be ordered on the Community

Nutrition Services Section Requisition Form on the website:

https://www.ncdhhs.gov/ncwic. Under information 'For Community Partners' on the website, a fillable form is also available.

^{*} Medical providers can put more than one infant formula on medical documentation form if substitutions for preferred formula are available.

(Blank Page)

North Carolina Department of Health and Human Services
Division of Child and Family Well-Being/Community Nutrition Services Section

WIC Program Medical Documentation Infant (Birth to 12 Months of Age)

The WIC Program promotes breastfeeding for infants the first year of life and beyond and actively supports the American Academy of Pediatrics' Statement on Breastfeeding and the Use of Human Milk.

A written prescription is required for an infant who uses a formula/product other than a North Carolina WIC contract milk- or soy-based infant formula. Prescription is subject to WIC approval and provision based on program policy and procedures.

Please complete all sections (A-D) for all prescriptions.

A. PARTICIPANT INFORMATION	N		
Participant's name:			DOB:
Medical condition(s) indicatin	g need for prescribe	d product:	
B. FORMULA/PRODUCT			
Formula/product prescribed:			
Amount prescribed per day:			
Special instructions for prepa	ration or dilution:		
Duration of prescription (limite	ed to 12 months of ag	e):	
C. SUPPLEMENTAL FOODS			
			C supplemental foods are available in s infant should <u>not</u> receive for the duration of
☐ No Infant	Cereal 🔲 N	o Infant Fruit	s or Vegetables
D. HEALTH CARE PROVIDER	INFORMATION		
Signature of health care provi	der:		
Provider's name (please print):			
Medical office/clinic (include a	ddress):		
Phone #:	Fax #:		Date:

Contact your local WIC program for information on formulas allowed.

North Carolina Department of Health and Human Services
Division of Child and Family Well-Being/Community Nutrition Services Section-

WIC Program Medical Documentation Child (12 Months of Age and Older) or Woman

Complete sections A and D for all prescriptions.

- ▶ To prescribe a **formula or product** for a child (12 months of age or older) or a woman, also complete **section B.**
- ▶ To prescribe whole milk for a child (24 months of age or older) or a woman, also complete section C.

Prescription is subject to WIC approval and provision based on program policy and procedures.

A. PARTICIPANT INFORMATIO	N		, , , ,	
Participant's name:			DOB:	
Medical condition(s) indicating	need for prescribed	product:		
,	,	,		
Duration of prescription (limite	d to 12 months):			
B. FORMULA/PRODUCT AND N	WIC SUPPLEMENTAL	FOODS		
Formula/product prescribed:				
Amount prescribed per day:				
Special instructions for prepar	ration or dilution:			
Supplemental foods:				
☐ <u>No</u> Supplemental foods are a		nt. Offering	these foods is conti	raindicated at this time.
Identify <u>any</u> WIC supplemental fo	oods <u>not</u> allowed for thi	s participar	nt, otherwise some o	r all of the following
foods may be provided dependir				
□ No Milk□ No Whole-wheat Bread or Of			_	No Juice
No Cheese		No Fruit No Tofu	s and Vegetables \Box	No FeanutBuller No Legumes
☐ No Canned Fish (fully-breast				No Eggs
☐ No Soy-Based Beverages		= 110 10gc		110 2990
C. WHOLE MILK — CHILD (24	MONTHS OF AGE OF	R OLDER)	ORWOMAN	
☐ Whole milk prescribed. Other	wise, these individuals	receiveski	m/1%.	
D. HEALTH CARE PROVIDER	INFORMATION			
Signature of health care provide	der:			
Provider's name (please print):	_			_
Medical office/clinic (include ad	ddress):			
Phone #:	Fax #:		Date:	

Contact your local WIC program with any questions about current policy or for more information.

Ordering WIC Infant Formulas and WIC-Eligible Nutritionals

Purpose: To order formulas or WIC-eligible nutritionals through the Community

Nutrition Services Section (CNSS).

Preparation: The local agency staff will:

- 1. Review WIC Program Medical Documentation Form (Attachment 2). A product and/or equivalent substitutions may be listed by the health care provider.
- 2. Ensure accuracy and appropriateness, then scan in Crossroads.
- 3. CPA complete assessment and care plan summary of the participant's medical status.
- 4. Update Nutrition Risk Codes based on diagnosis (if needed).
- 5. Prescribe Food Package with consideration:
 - only one product and product type can be prescribed on the current participant's food prescription;
 - the product quantity (RFO) prescribed reflects health care provider documentation, discussion of feeding plan with family, with consideration of breastfeeding status and dyad goals.
- 6. Complete 'Formula and WIC Eligible Order Form' with consideration of family issue date and calculate proration of benefits as needed.
 - The most current form of 'CNSS WIC Formulas and WIC-Eligible Nutritionals Order Form' is available on the North Carolina WIC website as a fillable form.
- 7. CPA sign and date the form. Then scan into participant's record in Crossroads.
- 8. Fax the completed order form to the Community Nutrition Services Section. (No cover sheet is required.)

The State agency staff will:

- 1. Receive the Formula and WIC-Eligible Nutritional Order Form.
- 2. Review for accuracy of required information needed to approve request.
- 3. Complete the bottom part of the form.
- 4. Approve formula request and complete processing of the order.
- 5. Send confirmation of the processed order to the local agency.

Receiving: Product from CNSS or another local WIC Program:

- 1. Receive product and collect packing slip.
 - If the packing slip is lost, misplaced, or was never received, local agency staff can fill out the 'Memo of Receipt: CNSS Nutritional Product Order' form under Local Agency Resources on the NC WIC website and submit per instructions on the form.
- 2. Check packages and containers for damage, tampering, and accuracy.
 - Immediately report damages or incorrect product to CNSS for additional guidance.
- 3. Sign and date the packing slip and email to

NSB.PHNUReceipts@dhhs.nc.gov within 24 hours or product receipt.

- 4. Add shipment to formula inventory in Crossroads.
 - Complete inventory log on paper if formula received is not listed in Crossroads.

Any product not received from CNSS, another local agency or authorized vendor or wholesaler must be properly disposed of in a safe manner. See Chapter 7 Attachment 6 instructions for disposal and Formula Disposal Log.

Storage: The local agency staff must store all formula and other products in a safe and

secure area which is clean, well-organized, and not visible to program

participants.

Distribution: The local and State Agency must retain and file all documents in a secure

manner.

Disposition: This form may be destroyed in accordance with the Records Retention and

Disposition Schedule for Grants, North Carolina Department of Health and

Human Services.

FORMULAS AND WIC-ELIGIBLE NUTRITIONALS ORDER FORM

Department of Health and Human Services Community Nutrition Services Section (CNSS)

Instructions: Complete Sections I – IV then fax the form to CNSS at (919) 870-4898.

Order dateN	varrie and title of	CFA		
Phone #	Email			Fax #
II. Participant Inform	ation			
First name		Last name		DOB
Participant ID #				
			licating the need for t	he product
III. Product Informati	ion 🗖 Initial O	rder 🗖 Reorde	er	
Product Name			Product Type	Product manufacturer
Flavor (if applicable)				☐ Abbott ☐ Mead Johnson
			☐ Concentrate☐ Powder	☐ Nestle ☐ Nutricia ☐ Vitaflo
Requested # Reconstitu If the amount re				nd differs from the amount
If the amount reindicated by the	equested is less the health care prove partial supply of	nan the maximu vider, indicate if containe the maximum	m monthly amount ar : ers or RFO's monthly amount	nd differs from the amount
If the amount reindicated by the	equested is less the health care proven partial supply of es or does not use	nan the maximu vider, indicate if containe the maximum	m monthly amount ar : ers or RFO's monthly amount	nd differs from the amount
If the amount reindicated by the Agency has a Client decline Other Other	equested is less the health care proven partial supply of es or does not use	nan the maximurider, indicate if contained the maximum	im monthly amount ar : ers or RFO's monthly amount	nd differs from the amount
If the amount reindicated by the Agency has a Client decline Other Other	equested is less the health care proven partial supply of es or does not use tion	nan the maximu rider, indicate if containe the maximum	im monthly amount ar : ers or RFO's monthly amount	
If the amount reindicated by the indicated by the Agency has a Client decline Other IV. Shipping Informational WIC Agency Name Main Site Shipping Add	equested is less the health care proven partial supply of es or does not use tion	nan the maximurider, indicate if containe the maximum	im monthly amount ar : ers or RFO's monthly amount	
If the amount reindicated by the indicated by the Agency has a Client decline Other IV. Shipping Informational WIC Agency Name Main Site Shipping Add	equested is less the health care proven partial supply of es or does not use tion	nan the maximurider, indicate if containe the maximum	im monthly amount ar : ers or RFO's monthly amount	
If the amount reindicated by the indicated by the Agency has a Client decline Other IV. Shipping Informational WIC Agency Name Main Site Shipping Addicity / St	equested is less the health care proven partial supply of es or does not use tion	nan the maximurider, indicate if containe the maximum	im monthly amount ar : ers or RFO's monthly amount	
If the amount reindicated by the indicated by the Agency has a Client decline Other	equested is less the health care proven partial supply of es or does not use tion	nan the maximurider, indicate if containe the maximum	im monthly amount are: ers or RFO's monthly amount	Zip Code
If the amount reindicated by the indicated by the Agency has a Client decline Other	equested is less the health care proven partial supply of es or does not use tion essentiate.	nan the maximurider, indicate if contained the maximum	e Use Only	Zip Code
If the amount reindicated by the Agency has a Client decline Other IV. Shipping Informations In Cocal WIC Agency Name Main Site Shipping Add City / Street CPA signature	equested is less the health care proven partial supply of es or does not use tion estate	state Office	e Use Only	Zip Code
If the amount reindicated by the Agency has a Client decline Other	equested is less the health care proven partial supply of es or does not use tion estate # cases PO #	State Office Order appr	ers or RFO's monthly amount monthly amount monthly amount e Use Only oved by/ date rmation Order #	Zip Code

CNSS # 7827 (10-2020, Revised: 10-2022)

FORMULAS AND WIC-ELIGIBLE NUTRITIONALS ORDER FORM

Department of Health and Human Services Community Nutrition Services Section (CNSS)

(Blank Page)

Examples of Metabolic Product Inventory and Issuance Logs

The purpose of a metabolic products inventory log is to track receipt and issuance of metabolic products received by the Local Agency from the Community Nutrition Services Section, from Innovation Health, or from another local WIC Program. The minimum requirements for these logs are outlined in Chapter 7 Section 7.

There are a variety of ways to maintain inventory logs. This attachment includes two examples of logs that local agency staff may use or modify as needed for metabolic products.

Example #1 documents receipt and issuance specific to a product type and size such as RTF, concentrate, powder. That is, each product/product type would have its own inventory log.

Example #2 documents receipt and issuance that is not specific to a product type and size. Every product/product type would be on one inventory log.

Blank Page

Metabolic Product	Page #	

		Product	Received		Product Issued		
Date	# Cases Received (+) or Issued (-)	Received From	Date Client Contacted **	Issued To (include WIC ID if client on WIC)	Dated signature of parent/ participant/proxy receiving product (or document other disposition ***)	Total # Cases in Inventory	Staff Initials

Enter source of product; e.g., CNSS or another local agency or Innovation Health.

If product was received for a specific individual, enter the date that the client was notified that the product arrived.

Other disposition includes sending to another agency, destroying product due to out-of-date or damage, and returned to the CNSS

INVENTORY INFORMATION	ISSUANCE INFORMA	TION
PRODUCT NAME: Date Received: Amount Received: Date client contacted: Notes:	Date Issued: Amount Issued: Client's Name: Client's Signature: -OR- Other (e.g., destroyed/shipped elsewhere) Reason Notes:	**WIC ID
PRODUCT NAME: Date Received: Amount Received: Date client contacted: Notes:	Date Issued: Amount Issued: Client's Name: Client's Signature: OR- Other (e.g., destroyed/shipped elsewhere) Reason Notes:	**WIC ID

NC WIC Program Manual October 2022

^{**} Complete only if issued to WIC participant

MAXIMUM MONTHLY ALLOWANCES OF SUPPLEMENTAL FOODS FOR FOOD PACKAGES I - VII

■ Food Package I, II, III

Fully Breastfed Infants

0 through 5 months (Food Package I)	
Supplemental Foods	Maximum Monthly Allowances
None	
6 through 11 months (Food Package II)	
Supplemental Foods	
Infant cereal	24 ounces
Infant fruits and vegetables	256 ounces
Infant meats	77.5 ounces

Partially Breastfed Infants: Number of containers for formula are provided with range as number varies based on month for issuance.

0 months (Food Package I & III)	
Supplemental Foods	Maximum Monthly Allowances
Similac Advance Powder	No more than 1 Can
1 through 3 months (Food Package I & III)	
Supplemental Foods	
Similac Advance Powder	4 - 5 Cans
4 through 5 months (Food Package I & III)	
Supplemental Foods	
Similac Advance Powder	5 Cans
6 through 11 months (Food Package II & III)	
Supplemental Foods	
Similac Advance Powder	3 - 4 Cans
Infant cereal	24 ounces
Infant fruits and vegetables	128 ounces

MAXIMUM MONTHLY ALLOWANCES OF SUPPLEMENTAL FOODS FOR FOOD PACKAGES I - VII

Fully Formula Fed Infants

0 through 3 months (Food Package I & III)	
Supplemental Foods	Maximum Monthly Allowances
Similac Advance Powder	9 Cans
4 through 5 months (Food Package I & III)	
Supplemental Foods	
Similac Advance Powder	10 Cans
6 through 11 months (Food Package II & III)	
Supplemental Foods	
Similac Advance Powder	7 Cans
Infant cereal	24 ounces
Infant fruits and vegetables	128 ounces

■ Food Package IV

• Children

1 through 4 years	
Foods	Maximum Monthly Allowances
Juice	128 fluid ounces
Milk	4 gallons
Breakfast cereal	36 ounces
Eggs	1 dozen
Fruits and vegetables	\$26.00 in cash value benefits
Whole wheat bread or whole grains	32 ounces
Dry or canned beans, peas or lentils OR peanut	1 container beans/peas:16-ounce bag
butter	dry or (4) 15-16-ounce cans or
	peanut butter 16-18 ounces

MAXIMUM MONTHLY ALLOWANCES OF SUPPLEMENTAL FOODS FOR FOOD PACKAGES I - VII

■ Food Package V

- **Pregnant women**
- Pregnant women who are fully formula feeding an infant
- Pregnant women who are breastfeeding (single or multiple infants) > MMA
- ▶ Partially breastfeeding women \leq MMA

Up to 1 year postpartum			
Foods	Maximum Monthly Allowances		
Juice	144 fluid ounces		
Milk	5.5 gallons		
Breakfast cereal	36 ounces		
Eggs	1 dozen		
Fruits and vegetables	\$47.00 (Pregnant), \$ 52.00 (Partially		
	breastfeeding) in cash value benefits		
Whole wheat bread or whole grains	16 ounces		
Peanut butter	(1) 16-18-ounce container		
Dry or canned beans, peas or lentils	1 container beans/peas:16-ounce bag		
	dry or (4) 15-16-ounce cans		

■ Food Package VI

- Non-breastfeeding postpartum women
- Partially breastfeeding women (single or multiple infants) > MMA

Up to 6 months post-partum	
Foods	Maximum Monthly Allowances
Juice	96 fluid ounces
Milk	4 gallons
Breakfast cereal	36 ounces
Eggs	1 dozen
Fruits and vegetables	\$47.00 in cash value benefits
Dry or canned beans, peas or lentils or peanut	1 container beans/peas:16-ounce bag
butter	dry or (4) 15-16-ounce cans or
	peanut butter 16-18 ounces

MAXIMUM MONTHLY ALLOWANCES OF SUPPLEMENTAL FOODS FOR FOOD PACKAGES I - VII

■ Food Package VII

- Fully breastfeeding women whose infant does not receive formula from WIC
- Partially breastfeeding multiple infants (from the same pregnancy) who receive formula amounts ≤ MMA;
- Pregnant and fully breastfeeding;
- **Pregnant and partially breastfeeding ≤ MMA**
- Pregnant with multiples or Pregnant with multiples AND fully breastfeeding, or partially breastfeeding \leq MMA or > MMA, or fully formula feeding

Up to 1 year postpartum	
Foods	Maximum Monthly Allowances
Juice	144 fluid ounces
Milk	6 gallons
Breakfast cereal	36 ounces
Cheese	1 pound
Eggs	2 dozen
Fruits and vegetables	\$52.00 in cash value benefits
Whole wheat bread or whole grains	16 ounces
Fish	30 ounces
Peanut butter	(1) 16-18-ounce container
Dry or canned beans, peas or lentils	1 container beans/peas:16-ounce bag
	dry or (4) 15-16-ounce cans

■ Food Package VII x 1.5

Fully breastfeeding multiple infants who do not receive formula from WIC

Up to 1 year post-partum	
Foods	Maximum Monthly Allowances
Juice	216 fluid ounces
Milk	9 gallons
Breakfast cereal	54 ounces
Cheese	1.5 pounds
Eggs	3 dozen
Fruits and vegetables	\$78.00 in cash value benefits
Whole wheat bread or whole grains	24 ounces
Fish	45 ounces
Peanut Butter	(1.5) 16-18-ounce container
Dry or canned beans, peas or lentils	1.5 container beans/peas:16-ounce
	bag dry or (4) 15-16-ounce cans

Formula Disposal Log

Date Formula Received	Date of Disposal	Status: <u>E</u> xchanged, <u>D</u> amaged, <u>O</u> ut-of-date, <u>R</u> ecall (*If R, include Batch #)	Formula Name and Type	No. of Containers	Container Size	Staff 1: Name and Signature	Staff 2: Name and Signature	WIC Director or Designee: Name, Signature and Date

E = Exchanged D = Damaged, O = Out-of-date, R = Recall

NC WIC Program Manual October 2024

Instructions for Formula Disposal & Completing Formula Disposal Log

Staff 1 & 2:

- 1. Disposal of formula requires two staff members to be present.
- 2. Formula containers must be opened, and contents disposed of in a safe manner.
- 3. Enter the date formula was received, date of disposal, status (exchanged, damaged, out-of-date, recall), formula name, type (powder, concentrate, RTF) and container size.
- 4. Staff 1 & 2 print name and sign in designated columns.
- 5. Reconcile Crossroads inventory.
- 6. WIC Director or designee must, print name, sign and date within 24 hours of disposal.

WIC Director:

- 1. Create a regular schedule for formula disposal (suggest at least weekly).
- 2. Designate two (2) staff positions responsible for disposal process.
- 3. Maintain completed logs on site according to record retention rules (Chapter 13).

NC WIC Program Manual October 2024

Chapter 8 Food Benefit Issuance

Table of Contents

The North Carolina WIC Program provides WIC approved foods through a retail purchase system. This chapter discusses policies and procedures for issuing food benefits to WIC participants. It describes the North Carolina WIC Electronic Benefit Transfer (EBT) system, the steps involved in initial and subsequent issuance, special issuance situations, and various issues related to storage and security of eWIC cards.

Section 1.	 Electronic Benefit Transfer and North Carolina eWIC
Section 2.	Food Benefit Issuance
Section 3.	Food Benefit Issuance Variances
Section 4.	 eWIC Card Orders, Storage and Security

Electronic Benefit Transfer and North Carolina eWIC

Electronic Benefit Transfer (EBT) is a food benefit delivery system that permits electronic access to WIC food benefits using a plastic card with a magnetic stripe. In North Carolina (NC), the WIC EBT system is called eWIC. Each eWIC card has a 16-digit Primary Account Number (PAN) that is linked to the family's Electronic Benefit Account (EBA). The card becomes active when food benefits are issued to the EBA. The card can be used to purchase food benefits after the cardholder self-selects a four-digit Personal Identification Number (PIN). Both the eWIC card and the PIN are required at point of purchase. The PIN is a numeric password used to authenticate the individual to the eWIC system. The PIN acts as an electronic signature at the point of purchase.

Local agency staff initiate the EBT process through the Crossroads Management Information System (MIS). Each family is assigned a PAN and an eWIC card is issued. Aggregated food benefits for the family are issued to the EBA and the food benefits are transacted by the cardholder at WIC-authorized vendors and pharmacies. All food benefits, including supplemental foods prescribed to each participant and/or a fixed-dollar amount to purchase fruits and vegetables (Cash Value Benefit or CVB) are listed on a family shopping list called Shopping List Remaining Benefits. Only the prescribed foods on the Shopping List may be purchased using the eWIC card.

Sample NC eWIC Card





■ Issue A North Carolina eWIC Card

Only a WIC participant, Parent/Guardian 1, Parent/Guardian 2, or Caretaker (Participant/PG1/2/Caretaker) can be issued an NC eWIC card (initial or replacement). An eWIC card may not be issued to a proxy. Refer to Chapter 6A for information on representatives for infants and children.

Issuance of an initial eWIC card.

The local agency staff member issuing the initial NC eWIC card must verify proof of identity of corresponding Participant/PG1/2/Caretaker.

- In hand at the local agency. The issuance of an initial eWIC card in hand at the local agency is the default issuance method and is sufficiently documented in the Crossroads journal of transactions.
- By mail. If a family is being served remotely and requests issuance of an initial eWIC card by mail, the local agency staff must:
 - verify identity of Participant/PG1/2/Caretaker being issued the eWIC card and verify mailing address in Crossroads;
 - explain that mailing the initial eWIC card will not change the amount of food benefits in the family EBA; however, the family will not have immediate access to the active food benefits until the eWIC card is received by the family; and
 - create a Family alert in Crossroads to document: Participant/PG1/2/Caretaker request for issuance of initial eWIC card by mail, Participant/PG1/2/Caretaker understanding and consent to a delay in access to food benefits, and date the local agency staff mailed the eWIC card.

Issuance of a replacement eWIC card.

- *In hand at the local agency*. The issuance of a replacement eWIC card in hand at the local agency is sufficiently documented in the Crossroads journal of transactions.
- *By mail*. The eWIC card can be replaced by mail after the cardholder calls the eWIC Customer Service system (also known as the Interactive Voice Response [IVR] system). Mailed cards may take up to 7 days to be received. Local clinic staff may not mail replacement cards.

■ Explain How To Use The NC eWIC Card

Local agency staff must provide written information on using electronic food benefits.

■ Explain How To Select A Personal Identification Number (PIN)

To use the NC eWIC card, a PIN must be assigned. Only the Participant/PG1/2/Caretaker can select the PIN. Staff should provide instructions on PIN self-selection.

■ Provide Information On NC eWIC Card Replacement

When a replacement NC eWIC card is requested, the local agency staff must document in the family record the reported reason for eWIC card replacement (self-reported or verified by a third party). Reported seasons for an eWIC card replacement can be the original card was destroyed, damaged, stolen or lost. The eWIC card may be replaced in hand at the local agency staff or by mail after the cardholder calls the eWIC Customer Service. The eWIC

Section 1: ELECTRONIC BENEFIT TRANSFER AND NORTH CAROLINA eWIC

card should be replaced when the card does not swipe at the vendor and the vendor has to key in the eWIC card number.

An eWIC card may be replaced as many times as needed; however, families who need their card replaced more than three times should be encouraged but are not required to use the eWIC Customer Service system for a mailed replacement. It is recommended that local staff review the reasons for multiple (excessive) replacements and discuss ways to reduce card replacement with the cardholder as needed.

Replacing the NC eWIC card does not change the amount of food benefits in the family EBA. The PIN for the card remains the same as the previous card. Any current food benefits reported as missing or stolen from an eWIC card cannot be reissued. Refer to Section 3 for the replacement of redeemed food benefits reported as destroyed or damaged due to personal misfortune.

Note: In times of natural disasters such as a hurricane, the State WIC Program will provide guidance on handling replacement of destroyed NC eWIC cards.

(Blank Page)

Food Benefit Issuance

Supplemental food benefits shall be made available to participants throughout their certification period. Food benefits must not be withheld, delayed or denied to participants who refuse or fail to participate in nutrition education.

■ Food Benefit Access

The NC eWIC card is the instrument by which food benefits are made available to participants. The participant's food benefits are issued to a family Electronic Benefits Account (EBA) and the corresponding eWIC card and Personal Identification Number (PIN) are required to securely access and transact food benefits at authorized vendors or pharmacies.

■ Food Benefit Issuance to a Proxy

The participant/parent/guardian/caretaker must be offered the option of appointing up to two proxies. A proxy is any individual appointed by a participant/parent/guardian or caretaker of an infant or child. A proxy must be 18 years of age and is authorized to use the NC eWIC card on behalf of the family. A proxy is not authorized to act as the parent/guardian/caretaker of an infant or child at certification or mid-certification assessments.

When a local agency staff person who is authorized to provide food benefit issuance also serves as a proxy, then issuance must be performed by a different staff person.

■ Food Benefit Issuance Requirements

Local agency staff may issue up to three months of food benefits to a participant. At the time of food benefit issuance, there are local agency requirements for documentation, review, and notification. Flexibilities for food benefit issuance allow for in-person or remote issuance along with issuance to individual families or to a group of participants (automated food benefit issuance).

Signature.

If the participant/PG1/Caretaker/Proxy is present at food benefit issuance, obtain signature using the electronic signature pad.

• If the individual cannot write his/her name, instruct the individual to make his/her "mark" on the electronic signature pad. If the individual does not have a usual "mark" staff must have the individual make an "X." Staff then must print the person's name on the signature pad, initial and date this entry.

If the participant/PG1/Caretaker/Proxy is not present at food benefit issuance, the local staff may select the radio button corresponding to their own name on the "Food Benefits Issuance Signature Confirmation" screen in crossroads, document ARPA on the signature pad and select save.

MIS Documentation.

When food benefit issuance through Crossroads is scheduled for a group of participants, there is no signature requirement. At the time of issuance, the MIS creates an entry in the

participant journal of transactions documenting the time, date, and name of staff member issuing the food benefits.

Initial Food Benefit Issuance.

At initial certification and issuance of initial food benefits, staff must:

- Explain to the participant/parent/guardian/caretaker that supplemental foods benefits are issued for each eligible participant and aggregated (combined) into the family EBA.
 - Review the aggregated food benefits on the Food Instrument List screen with the participant/parent/guardian/caretaker/proxy prior to issuing food benefits.
- Instruct the participant/parent/guardian/caretaker and proxies on how to select the food items specified on the "Shopping List Remaining Benefits" including the use of the Cash Value Benefit.
 - If the cost of the approved fruits and vegetables exceeds the available CVB benefit, the participant/parent/guardian/caretaker/proxy is responsible for paying the difference or return item(s). No tax can be charged on payments made with an EBT card; however, tax will be charged on payments made by cash, debit or credit card.
- Explain and instruct the participant/parent/guardian/caretaker/proxy on how to use the eWIC app, *ebt*EDGESM.
- Explain to the participant/parent/guardian/caretaker/proxy that they are entitled to use coupons (i.e. manufacturer or store coupons), "valued customer" cards, and "in-store" specials for WIC approved foods just as they would use them with any other purchases.
 - The participant/parent/guardian/caretaker/proxy is not responsible for paying tax on the value of the coupon or "in-store special."
- Provide to the participant/parent/guardian/caretaker/proxy a list of currently authorized eWIC vendors and pharmacies in local service area.
- Provide a "North Carolina WIC Program Shopping Guide" resource.
- Instruct the participant/parent/guardian/caretaker/proxy that food benefits are for their use only and that exchanging the eWIC card, WIC foods and/or formula, for cash, credit, non-food items, or non-WIC food, is a violation subject to federal and state sanctions. Refer to Chapter 6F for further guidance on program abuse by participants.

Subsequent Food Benefit Issuance.

At any subsequent food benefit issuance and as needed, staff should:

- Review a participant's food benefit redemption history.
 - Evaluate a participant's food benefit redemption history to identify food benefit categories not being redeemed. Inquire for reasons the benefit is unredeemed, offer the participant/parent/guardian/caretaker/proxy education on possible uses, and tailor the food package to maximize redemption of all food benefits. (See Chapter 7, Section 4 for additional information about food package tailoring.)
- Review and answer questions pertaining to:
 - selection of food items specified on the "Shopping List Remaining Benefits" including the use of the Cash Value Benefit,
 - use the eWIC app, *ebt*EDGESM,

- use of coupons, valued customer cards or in-store specials
- Provide an updated list of authorized vendors and pharmacies.

(Blank Page)

Food Benefit Issuance Variances

There are a variety of situations impacting food benefit issuance. These may include but are not limited to monthly issuance, food package prescription changes, proration, primary caretaker changes, replacement of destroyed or damaged redeemed food benefits due to personal misfortune, and circumstances that prevent or do not require physical presence.

■ Monthly Issuance

There are times when monthly issuance is either required or preferred.

- Required Monthly Issuance. Staff must keep a family on monthly issuance when:
 - A pregnant woman is within two weeks of her expected date of delivery (EDD) or
 - A participant/parent/guardian/caretaker who informs the local agency staff that he/she is moving out-of-state within one month. Staff also should issue a Verification of Certification (VOC) sheet and remind the participant/parent/guardian/caretaker that the North Carolina eWIC card cannot be used outside of North Carolina. See Chapter 6E for information on Transfer of Certification.
- **Preferred Monthly Issuance.** Participant/parent/guardian/caretaker may request monthly or bi-monthly issuance.

■ Food Package Prescription Change

Food Subcategory Change

In the current month, food benefit may be replaced when the subcategory of a food item changes (i.e. a change from milk to lactose-reduced milk). The CPA must enter a new food prescription prior to staff replacing the food package.

Infant Formula, Exempt Infant Formula Or WIC-Eligible Nutritional Change

- Type: Food benefits may be replaced when the type of Infant Formula (IF), Exempt Infant Formula (EXF) or WIC Eligible Nutritional (WEN) changes on the participant's food prescription.
 - After staff receive appropriate medical documentation (if required) for the new formula and/or WIC-eligible nutritional, a CPA should update the participant food prescription as appropriate and use the Exchange/Increase Formula feature in Crossroads to update the food benefits.
- Quantity: When an IF, EXF or WEN is added or quantity changed, the CPA must update the participant food prescription and the food benefits. For an infant participant, staff should review the food packages for the woman and the infant(s).

Incorrect Food Package Issuance

If an incorrect food package was prescribed and issued, local agency staff may correct the prescribed food package and reissue food benefits as appropriate.

■ Proration Of Food Benefits

The Crossroads system automatically prorates a participant's food package according to the

following principles:

- Some food categories/sub-categories cannot be partially provided and thus the maximum value is always issued each month. No proration for the following food category/sub-categories:
 - Cash Value Benefit (CVB)
 - bread, rice, tortillas, pasta
 - eggs
 - cheese
 - yogurt

The remaining food package is prorated as follows:

Number of Days remaining to the last date to	Food Package Size
spend (inclusive)	
11 – 19	2/3 Package
1 - 10	1/3 Package

Proration rules apply to any situation when the family issuance day is fixed, and the provision of a full food package is not indicated. Examples: a participant receives food benefit issuance with fewer than 19 days before the last date to spend or a newborn is added to the program and given the same family issuance day as the rest of the family and there are 9 days remaining to the last date to spend. The family issuance date should never be changed to avoid proration.

A family issuance date may be changed before issuance occurs if a family re-enrolls after more than three months off the program and has no current food benefits.

■ Primary Caretaker of Infant or Child Change

Each situation should be evaluated individually when the primary caretaker of an infant/child has changed due to abandonment, incarceration, death, a legal change of custody, or a change in foster care and that infant/child's food benefits cannot be retrieved from the person to whom they were issued.

Staff must document the change of primary caretaker, after verifying through written documentation or verbal confirmation from an agency such as the police or sheriff's department, or the Department of Social Services; or by a legal document or a public record such as a newspaper; or by self-report from the new primary caretaker.

Staff should try to retrieve any redeemed IF, EXF or WEN. If the infant or child is in the custody of the Department of Social Services, staff should ask the appropriate social worker for assistance. If the food benefits are not retrievable, staff should deactivate the previous card and issue a new NC eWIC card to the new primary caretaker and replace any unredeemed food benefits. Staff must document the situation for replacement in the participants record in Crossroads. When an infant requires an EXF or a child requires a WEN, staff should order these products from Community Nutrition Services Section (CNSS).

■ Issuance in the Last Month of Certification or Categorical Eligibility

The Crossroads system issues to a participant in the last month of his/her certification period when the family issuance day is prior to the end of the certification period. Crossroads determines whether issuance can occur and how much to issue. If a subsequent certification is not completed, further issuance is not allowed.

The Crossroads system issues to a participant in his/her last month of categorical eligibility when the family issuance day is prior to the date of the end of the categorical eligibility. Further issuance is not allowed.

■ Issuance When the Certification Period Is Extended

Issuance of one month of food benefits is allowed if an infant or child's certification period is extended. The Crossroads system will issue one month of food benefits beginning with the family issuance day. No further issuance is permitted. Refer to Chapter 6A, Section 8: Certification Periods.

■ Issuance When the Cardholder Is Not Physically Present

Local agencies may provide food benefits to cardholders when they are not physically present through remote issuance following program policy (Chapter 8, Section 2.)

Food Package Changes

Food package changes that do not require medical documentation or nutrition assessment (for example, food subcategory changes) may be completed without the cardholder's physical presence. Formula exchange or increases may require additional assessment and documentation or require in-hand return/ issuance of products which requires physical presence on a case-by-case basis.

■ Replacement of Redeemed Food Benefits Destroyed or Damaged Due to Personal Misfortune

WIC food benefits that have been exchanged by the WIC -participant for foods, IF, EXF, or WEN, between the first date to spend and before the last date to spend are called redeemed food benefits. Redeemed food benefits are not replaceable except for those destroyed or damaged due to an isolated personal misfortune or as indicated by the State WIC in response to a disaster. A personal misfortune exists when one or a few households are affected by a destructive incident such as a gas line explosion, water main break, or house fire. This exception does not apply to mass disasters where emergency feeding services are typically available.

As indicated in Chapter 1, Section 6 in addition to requirements for the personal misfortune exception for replacing redeemed food benefits include:

- Verification of Personal Misfortune.
 The personal misfortune must be verified with documentation from the fire department, the police department, or other community agency. A record of this documentation
- should be indicated within Crossroads.
- Only the redeemed food benefits damaged or destroyed because of the documented personal misfortune may be replaced.

- Replacement does not result in the replacement of prior month benefits.
- Quantity of replacement food benefits reflects the portion of food benefits for which the participant would still be eligible.
- Participant/parent/guardian/caretaker signs the 'Affidavit Attesting to WIC Food Benefit Loss' (Chapter 1, Attachment 3).
- The local agency notifies CNSS Customer Service Desk to assist with replacement.

■ Exchange Of WIC Food Benefits

At all issuances, staff must remind the participant/parent/guardian/caretaker/proxy that exchanging the NC eWIC card, WIC foods and/or formula, for cash, credit, non-food items, or non-WIC food, is a violation subject to federal and state sanctions. If an eWIC card does not work when swiped or the vendor has had to manually key in the card number at point of transaction, the eWIC card should be replaced. Refer to Chapter 6F for further guidance on program abuse by participants.

■ Issuing During Fair Hearings

Refer to Chapter 14 Administrative Appeals for guidance on food benefits issuance when an applicant/participant/parent/guardian/caretaker has requested a fair hearing.

eWIC Card Orders, Storage And Security

To maintain security and accountability of NC eWIC cards, local agencies must follow procedures for storage and security of eWIC cards.

■ Initial eWIC Card Order

The Community Nutrition Services Section (CNSS) will initiate and coordinate eWIC card orders for each local WIC agency. Initial card order and replenishment threshold amounts will be determined by CNSS. The number of initial cards ordered is determined by the number of WIC families each agency supports, with additional amounts ordered to cover up to three (3) months of new WIC families and card replacements.

■ Card Shipment And Verification Of Receipt

eWIC cards will be shipped directly from the vendor to the local WIC agency main site physical address. Cards will not be shipped to satellite sites. When the eWIC card order is shipped, the CNSS Customer Service Desk will alert the local WIC agency with an email to the agency contact. The email will provide the number of boxes ordered and shipping address for the delivery. CNSS Customer Service Desk will follow up with a second email to request confirmation of receipt of the eWIC cards.

When the local agency receives a shipment of eWIC cards, send card receipt verification to the CNSS Customer Service Desk by either capturing a snapshot of the label affixed to each box and signing it or by signing the Card Order Manifest. Card receipt verification of the label or manifest must be emailed to CNS.CustomerService@dhhs.nc.gov or sent by fax to (919) 870-4863.

■ eWIC Card Storage And Security

eWIC cards should be stored in a secure locked location (cabinet, closet or desk drawer) inaccessible to anyone other than WIC staff.

■ Additional eWIC Card Information

- The magnetic stripe on the card contains the 16-digit card number.
- There is no participant data on the card itself.
- Until the card is issued, it is not usable.
- Even when the card is issued, all data resides within the eWIC processing system rather than on the card.

■ Records Retention

The local agency must retain the shipping manifest sent with eWIC Card shipments in accordance with the NCDHHS Office of the Controller's Records Retention and Disposition Schedule Spreadsheet (see: https://www.ncdhhs.gov/about/administrative-offices/office-

Chapter 8: FOOD BENEFIT ISSUANCE Section 4: eWIC CARD ORDERS, STORAGE AND SECURITY

<u>controller/records-retention</u>.) Refer to Chapter 13 Records Retention and Disposition Schedule for additional information.

Chapter 9 Breastfeeding Program Management

Table of Contents

Breastfeeding promotion and support are core functions of the WIC Program. This chapter describes policies and procedures related to the management of breastfeeding promotion and support activities within the WIC Program and within the WIC Breastfeeding Peer Counseling (BFPC) program.

Section 1.	Breastfeeding Promotion and Support Ensure Participant Access to Breastfeeding Promotion and Support Services Breastfeeding-Friendly Clinic Environment Breastfeeding Support Phone Line Consultation and Referral Community Engagement Meetings	1
Section 2.	 Staff Training Orientation to Breastfeeding Activities for All WIC Staff Continuing Education for All WIC Staff Orientation to Breastfeeding Activities for Competent Professional Authorities Documentation of Participation in Orientation and Continuing Education Breastfeeding Resources for Staff 	5
Section 3.	Breastfeeding Coordinator Qualifications Orientation to the Breastfeeding Coordinator Role Continuing Education Responsibilities	7
Section 4.	WIC-Designated Breastfeeding Expert	1
Section 5.	Breastfeeding Supplies	3
Section 6.	 Issuance, Inventory, and Maintenance of Breastfeeding Supplies	7

- Inventory
- Maintenance of Multi-User Pumps

- Staffing
- Breastfeeding Peer Counseling Program Eligibility
- Enrolling Participants in the Breastfeeding Peer Counseling Program
- Service Delivery Model Policy
- Peer Counselor Contacts
- Caseload Management
- Conditions for Termination from the Breastfeeding Peer Counseling Program
- Documentation of Peer Counselor Services
- Peer Counselor Monthly Reports
- Participant Satisfaction Survey (optional)

Attachments

Attachment 1.	Local Agency	Breastfeeding	Consultation	and Referral Policy

- Attachment 2 Pump Issuance/Reservation Reasons
- Attachment 3. Indications for Use
 - Indications for Medically Necessity for Supplementation
 - Indications for Silicone Nipple Shield
- Attachment 4. Staff Competency Checklist for Breastfeeding Supplies Issuance.
 - Local Agency Protocols and Breastfeeding Supplies Agenda Template
- Attachment 5. Multi-User Pump Cleaning Log Template
 - Overdue Multi-User Pump Notification Sample Letter
- Attachment 6. Overdue Multi-User Pump Notification Sample Letter
- Attachment 7. Peer Counselor Scope of Practice
- Attachment 8. Peer Counselor When to Yield
- Attachment 9. North Carolina WIC Breastfeeding Peer Counseling Program Welcome Letter
- Attachment 10. Peer Counselor Monthly Report
- Attachment 11. Breastfeeding Peer Counseling Program Client Satisfaction Survey

Required Local Agency Written Policies

Local agencies must establish and maintain an accessible breastfeeding consultation and referral policy for WIC staff. The policy should provide detailed contact information and methods for each staff role and situation, as well as a referral list with each resource's contact details. outlined in an optional template. Refer to Attachment 1 for a consultation and referral policy template. (Section 1, pg. 3-4)

Local Agencies that accept BFPC program funding must have a written policy outlining the local agency's service delivery model that assures the provision of consistent and quality breastfeeding peer counseling program services (Section 7, pg. 29-30).

Breastfeeding Promotion And Support

Local agencies must cultivate an environment that actively supports and encourages families to start and continue breastfeeding. This aligns with the WIC program goal to safeguard the health of women, infants, and children, with a strong emphasis on promoting, protecting, and supporting breastfeeding.

The WIC program aligns with the American Academy of Pediatrics' recommendation for exclusive breastfeeding (defined as only breast milk [includes direct feeding, expressed breast milk, or donor breast milk]) for six (6) months. This is followed by continued breastfeeding while gradually introducing suitable complementary foods, for up to two years or longer, as desired by the dyad. All WIC staff must promote exclusive breastfeeding as the normative infant feeding standard and commit to ensuring an environment free from bias for families to make informed infant feeding choices.

■ Ensure Participant Access To Breastfeeding Promotion And Support Services

Each local agency is tasked with ensuring that all participants have access to breastfeeding promotion and support services. This is achieved by training staff in breastfeeding support, creating a breastfeeding-friendly environment in clinics, and developing a Breastfeeding Peer Counseling (BFPC) program. Agencies must provide comprehensive and timely breastfeeding support, including a quick response to any questions or concerns, as timely intervention is key to breastfeeding success. Collaborating with community partnerships ensures a continuum of care. Regular, positive communication about breastfeeding across various channels is essential. Additionally, it's crucial to regularly assess the effectiveness of these services by gathering participant feedback, monitoring breastfeeding rates among WIC participants, and adjusting services to meet community needs. All these efforts are geared towards supporting exclusive breastfeeding through detailed assessment, evaluation, and assistance.

■ Breastfeeding-Friendly Clinic Environment

Creating a positive breastfeeding environment is crucial in demonstrating the WIC Program's commitment to promoting breastfeeding and enhancing staff efforts in this area. Each clinic, including satellite operations and mobile sites, is required to:

Use Materials That Promote Breastfeeding.

- Display culturally appropriate breastfeeding posters, signs, banners, bulletin boards, and pictures;
- Integrate consistent breastfeeding messages in all relevant nutrition education and outreach; and
- Avoid language that could undermine a participant's confidence in their ability to breastfeed.

Communicate Positively About Breastfeeding. All WIC staff must:

- Promote exclusive breastfeeding as the norm;
 - Engage pregnant women with open-ended questions about breastfeeding at each contact. Example: What have you heard about breastfeeding?

- Engage breastfeeding and postpartum women in discussions about breastfeeding at the initial postpartum certification and continue to discuss with breastfeeding women at subsequent visits. Example: How can we help you with breastfeeding today?
- Inform all pregnant and breastfeeding women about the benefits of the fully breastfeeding food package, regardless of the assigned food package; and
- Demonstrate a positive attitude toward breastfeeding regardless of personal beliefs.

Ensure That Families Are Comfortable Breastfeeding In The Agency.

- Post signage in each waiting area/room encouraging families to breastfeed anywhere
 at any time and indicating the availability of a private space for breastfeeding or
 expressing milk.
- Provide at least one private room or space for breastfeeding, lactation counseling, or milk expression, that is equipped with an electrical outlet and ensures privacy free from intrusion. Confirm all WIC staff know the location of and how to access the private room or space for breastfeeding.

Eliminate Visibility Of Breast Milk Substitutes.

A breast milk substitute is defined by the World Health Organization (WHO) as any food being marketed or otherwise presented as a partial or total replacement for human milk, even if the product is not suitable for that purpose. This includes infant formula, follow-on formula, infant milk marketed as food for special medical purposes, baby foods, bottles/teats and related equipment. No local agency or WIC staff should be used for the purpose of marketing/promoting breast milk substitutes.

- Store all breast milk substitute products and sponsored materials out of sight from participants; Remove any passive promotion of breast milk substitutes, including printed materials, posters, and office supplies (i.e., cups, pens, note pads, lanyards, badge holder, mousepads, etc.) with brand names or logos;
- Restrict the display, use, or distribution of materials promoting breast milk substitutes unless provided by the State agency. Education materials provided by the State agency discussing breast milk substitutes may not be displayed and should only be used when it is applicable to the participant.
- Avoid in-service and continuing education provided by breast milk substitute manufacturers and representatives; and
- Prevent direct or indirect contact between breastmilk substitute manufacturer representatives and WIC participants.

■ Breastfeeding Support Phone Line

Each local agency is required to establish and maintain a phone line dedicated to providing readily accessible support, education, and encouragement for breastfeeding parents.

Operational Requirements.

- The phone line must be operational 24 hours a day, seven days a week, and equipped with voice message capability.
- During clinic operation hours, at least one staff member must be available to answer calls. This staff member must have completed at least Level 2 of the WIC

Breastfeeding Curriculum, ensuring they are equipped to support normal breastfeeding.

• The phone line may be used by Peer Counselors as their primary mode of telephone communication.

Message Response.

• All messages received on the phone line must be responded to within two business days. Due to the time-sensitive nature of breastfeeding inquiries, responding as soon as possible is considered best practice.

Management and Oversight.

• The Breastfeeding Coordinator or designated staff member is responsible for managing the breastfeeding support phone line.

Training and Quality Assurance.

- The Breastfeeding Coordinator or designated staff member is responsible for:
 - Providing documented staff training on the operation of the breastfeeding support phone line. This includes instructions on accessing the phone line, checking messages, handling referrals for situations beyond the scope of practice within WIC services, and tracking messages and follow-ups.
 - Assigning staff to monitor the phone line during clinic hours to ensure consistent coverage. This includes fielding calls during clinic hours and responding to or referring messages that are outside their scope of practice.
 - Conducting quarterly reviews and audits to ensure the functionality of the phone line and message capability, as well as reviewing message response times and resolution effectiveness to maintain high-quality support.

■ Consultation And Referral

Local agencies are required to establish and maintain a policy for breastfeeding consultation and referral, ensuring it is easily accessible to all WIC staff. The policy must be updated at least annually or whenever changes occur and each update should be clearly dated. An optional template for this policy is provided in Attachment 1.

Policy Content.

- Guidance for each WIC staff role and breastfeeding consultation situation (see Attachment 1):
 - Point(s) of Contact: the individual or organization to be contacted by the WIC staff role for consultation or referral in the identified situation;
 - Contact Information: contact details for each point of contact;
 - Contact Method: specific guidance for the preferred methods for initiating contact (e.g. specify that staff should fax the completed form [indicating which form] with the following information to the hospital)
- A comprehensive list of both local and non-local resources available to WIC participants (i.e. local lactation consultants, peer-to-peer support groups, pediatrician offices with IBCLCs on staff, relevant hotlines). For each resource include the resource name, type of service, contact information, estimated cost when applicable, and any additional information.

- Ensure that the referral list is available in printable and digital formats for participants.
- This list is designed to complement, not replace, direct discussion with participants. Whenever possible, facilitate warm hand-offs between the local agency and external resources to ensure continuity of care.

■ Community Engagement Meetings

Attendance at Quarterly community engagement meetings is required for each local agency WIC Director, Breastfeeding Coordinator, and PCPM, with attendance of PCs encouraged but optional. The virtual meetings are hosted by the local agency's applicable LATCH. These meetings provide a platform for sharing information, networking, collaborating, and solving problems. These meetings support the work of the local agency in fostering community partnerships and developing and sustaining structured internal and external referral systems.

Staff Training

Breastfeeding promotion and support are core job responsibilities for all WIC staff. Breastfeeding orientation, continuing education, and training per WIC staff role are required to ensure that all WIC staff exhibit a positive and supportive attitude toward and actively endorse the provision of human milk as the standard method for infant feeding.

It is a federal requirement that WIC staff who interact with program applicants/participants and the staff supervisor are required to participate in task-appropriate breastfeeding promotion and support training including orientation to breastfeeding activities and annual continuing education on breastfeeding.

■ Orientation To Breastfeeding Activities for All WIC Staff

Required. New WIC staff (including contractors) must complete training and orientation and retain documentation of completion for the following prior to any independent direct contact with applicants/participants.

NOTE: Students and contractors must complete prior to starting in the WIC Program.

Level 1: WIC Breastfeeding Curriculum (NC WIC Staff Only); and

Local Agency Breastfeeding Program Operations

At a minimum, local agency breastfeeding program operations must include the following topics:

- Intake procedure for multi-user pumps upon return (Refer to Section 6);
- Location and how to access each private breastfeeding space (Refer to Section 1);
- Review and provide a copy of the local agency's Consultation and Referral Policy (Refer to Section 1);
- Breastfeeding Peer Counseling program including the peer counselor's roles and responsibilities (refer to Section 7);
- Local agency's procedure for referring eligible participants to the Breastfeeding Peer Counseling program or equivalent local agency breastfeeding resources to ensure breastfeeding services are offered to all participants;
- Local agency's service delivery model policy for their provision of Breastfeeding Peer Counseling program services (refer to Section 7); and
- Operation of the local agency's breastfeeding support phone line including instructions for accessing the phone line, checking messages, handling referrals for situations beyond the scope of practices, and tracking messages and follow-ups (applicable staff only).

■ Continuing Education For All WIC Staff

Required. WIC staff are required to provide annual continuing education for all local agency staff to ensure staff competency in breastfeeding promotion and support. Continuing education on breastfeeding should differentiate by the level of competency required and/or needed based on the local agency staff function, responsibility, and previously acquired training. Continuing education on breastfeeding may be offered in one or more educational platforms (i.e., group session, individually, online, etc.). Continuing education must be

provided by an expert in the field of lactation, which includes the local agency's WIC DBE, RLT, or an IBCLC. Any online training or conferences must be approved by the International Board of Lactation Consultant Examiners. Continuing education approved by the Commission on Dietetic Registration is permissible if related to breastfeeding. The State agency encourages local agencies to utilize their RLT to meet this requirement.

Recommended. Local agencies are encouraged to facilitate participation in additional training opportunities on breastfeeding promotion and support for all local agency staff. WIC funds may be used to sponsor participation of WIC staff in conferences and workshops (local, state, and/or national) that provide breastfeeding education.

■ Orientation to Breastfeeding Activities For Competent Professional Authorities Required. CPAs are required to support normal breastfeeding, including early practices to get breastfeeding off to a good start, positioning and latch, and support mothers from pregnancy through weaning. CPAs must complete and provide documentation for the following training within one (1) year of their start date:

▶ WIC Lactation Camp (Level 2 and 3)

• Level 1: WIC Breastfeeding Curriculum (NC WIC Staff Only) is required for all WIC staff (including contractors) and a prerequisite for WIC Lactation Camp (Level 2 and 3).

Recommended. It is recommended that CPAs complete WIC Lactation Camp or the North Carolina Lactation Educator Training Program at least once every 10 years as part of their ongoing training.

- Documentation Of Participation In Orientation And Continuing Education
 The documentation should at a minimum include the date, trainer name, agenda, and sign-in sheet. When this documentation is not available, a certificate of completion is sufficient.
 - Retention of Documentation. Local agencies must retain documentation for WIC staff:
 - Orientation: maintained on file for the duration of employment.
 - Continuing Education: maintained on file for three (3) years.

■ Breastfeeding Resources For Staff References

Professional references and information on credible helplines and web links on breastfeeding and lactation management should be readily accessible to staff. Local agencies should ensure that only current references and resources are available and that outdated materials are removed and recycled according to local agency policy.

Breastfeeding Coordinator

Local agencies are federally mandated to designate and train a WIC staff member as a breastfeeding coordinator to oversee breastfeeding promotion and support activities within the local agency and community. It is encouraged that local agency breastfeeding coordinators work in partnership with their local agency WIC-DBEs, if the roles are different, to assist in the management and implementation of breastfeeding promotion and support activities.

■ Qualifications

Required. A breastfeeding coordinator must be employed by the local agency and may or may not work primarily with the WIC Program. The person in this role must meet the qualifications for a CPA. (Refer to Chapter 6C Section 4).

Meets the qualifications of a CPA.

• A DBE who does not meet the qualification of a CPA may also serve in this role if the role was assumed prior to October 2018.

Preferred. A breastfeeding coordinator has:

- ▶ IBCLC credential or is exam-eligible;
- Experience in program management; and
- At least one (1) year experience in counseling breastfeeding parents.

■ Orientation To The Breastfeeding Coordinator Role

Required. A breastfeeding coordinator must complete and provide documentation for training on breastfeeding supplies issuance within one (1) year of assuming the role. (Refer to Section 5.)

NOTE: A Breastfeeding Coordinator must also complete and provide documentation for breastfeeding orientation specific to their role as a CPA.

■ Continuing Education

Required. The breastfeeding coordinator must maintain a record of certificates with credit hours on file in the local agency for each continuing education training completed.

- Attend 20 hours of continuing education in breastfeeding every five (5) years. These hours should be approved by the International Board of Lactation Consultant Examiners (IBCLE). Continuing education approved by the Commission on Dietetic Registration (CDR) is permissible if related to breastfeeding.
 - A breastfeeding coordinator who is an IBCLC may provide evidence of current IBCLC certification in lieu of documentation of the 20 hours of continuing education in breastfeeding.

■ Responsibilities

The breastfeeding coordinator must have sufficient time dedicated in their schedule to be

actively involved in the management and implementation of breastfeeding promotion and support activities. Responsibilities include, but are not limited to:

• Oversee planning, implementation, and evaluation of local agency breastfeeding activities.

- Work with local agency management and staff to identify ways to integrate breastfeeding promotion and support activities as a standard part of WIC Program clinic services.
- Ensure timely and accurate breastfeeding education/counseling and support for participants.
- Identify and address any systematic barriers within the local agency or greater community.
- Develop, implement, and maintain the local agency's consultation and referral policy in consultation with WIC Director, Peer Counselor Program Manager, and DBE. (Refer to Section 1.)
- Participate in community engagement meetings as offered by the regional WIC Lactation Area Training Centers for Health (LATCH).

Ensure that WIC staff are properly trained on breastfeeding education and support.

- Maintain documentation (i.e., names, dates, and certificates of completion) of WIC staff who have completed the required orientation(s), in-service, and continuing education pertinent to WIC role.
- Oversee all tasks related to breastfeeding trainings by providing or facilitating orientation to breastfeeding activities (Section 2), breastfeeding supplies issuance (Section 5), annual continuing education on breastfeeding (Section 2), and any other required breastfeeding trainings or in-services for WIC staff.
- Ensure that staff has access to current references and resources on breastfeeding management.
- Identify, coordinate, and collaborate with community breastfeeding stakeholders. The Local Agency's Retention and Outreach Plan (refer to Chapter 10, Section 5) must include at least one goal specific to breastfeeding promotion and support activities targeted to pregnant or breastfeeding women. All activities in support of the goal must be tracked as part of the WIC Program Outreach Activity Log.
- Monitor local agency breastfeeding rates.

Local agency breastfeeding rates are tracked annually by:

- Breastfeeding initiation and duration (6 weeks and 6 months) and
- Issuance of the fully and partially breastfeeding food packages.
- Keep current on breastfeeding program management policies, procedure, and resources. Disseminate this information to local agency WIC staff as applicable.
- Monitor local agency's compliance to breastfeeding program management policies and procedures. When programmatic deficiencies or practices that undermine breastfeeding are identified, it is the responsibility of the Breastfeeding Coordinator in

partnership with other WIC staff to provide technical assistance and follow-up to ensure programmatic compliance.

Manage the issuance, inventory, and maintenance of breastfeeding supplies and documentation. Ensure adequate documentation by monitoring on quarterly basis at minimum (Sections 5 and 6.)

(Blank Page)

WIC Designated Breastfeeding Expert

WIC Designated Breastfeeding Experts (DBEs) provide breastfeeding expertise and care for breastfeeding when WIC staff face situations outside their scope of practice. Local agencies are federally mandated to designate and train one or more WIC staff member(s) as a DBE for each clinic, including satellite operation or mobile sites. Each clinic must have a WIC DBE to accept referrals and provide timely response to pregnant and breastfeeding participants experiencing problems outside the scope of practice of the peer counselor or Competent Professional Authority (CPA).

■ Qualifications

Required. A DBE must be employed by the local agency and may or may not work primarily with the WIC Program. This individual must meet the qualifications for a CPA as indicated in Chapter 6C, Section 4, or be certified as an International Board Certified Lactation Consultant (IBCLC).

Recommended. A minimum of one (1) year of experience counseling breastfeeding dyads.

■ Orientation To The WIC Designated Breastfeeding Expert Role

Required. A DBE must successfully complete and provide documentation for all required trainings within one (1) year of assuming the role. At a minimum, the DBE must complete the following trainings:

- WIC Breastfeeding Support Curriculum Levels 1-4
 - WIC Breastfeeding Support Level 1 training;
 - WIC Breastfeeding Support 2 & 3; and
 - WIC Breastfeeding Support Level 4 training
- Training on breastfeeding supplies issuance (Section 5).

■ Continuing Education

Required. The DBE must maintain documentation of the following continuing education on file:

- WIC Designated Expert Continuing Education as offered by your local agency's regional WIC Lactation Area Training Centers for Health (LATCH).
- A minimum of 20 hours of continuing education in breastfeeding every five (5) years. These hours should be approved by the International Board of Lactation Consultant Examiners (IBLCE). Continuing education approved by the Commission on Dietetic Registration (CDR) is permissible if related to breastfeeding.
 - A DBE who is an IBCLC may provide evidence of current IBCLC certification in lieu of documentation of the 20 hours of continuing education in breastfeeding.

■ Responsibilities

The local agency ensures that the DBE(s) performs the following roles and responsibilities.

Responsibilities include, but are not limited to:

- Provide follow up breastfeeding support to participants.
- Act on all referrals from other WIC staff regarding complex breastfeeding situations beyond their scope of practice.
 - Participate in quarterly forums with the regional WIC Lactation Area Training Centers for Health (LATCH).
- Assess and counsel breastfeeding dyads with complex breastfeeding situations and develop appropriate care plans to help address concerns.
- Make referrals for specialized support breastfeeding dyads might need beyond the WIC Program. This includes, but is not limited to occupational therapist, hospital/private practice/community lactation consultants, and other health care providers.
- Provide anticipatory guidance to pregnant women if a prenatal concern that could impact breastfeeding success is identified by another WIC staff.
- Oversee the issuance of breastfeeding aids, including, but not limited to:
- Confirm eligibility of breastfeeding participants who receive the partially breastfeeding food package to receive a single user electric pump when they are supplementing with infant formula.
- If available and determined helpful by a breastfeeding assessment: issue nipple shields and supplemental feeding devices as a short-term solution and ensure that these breastfeeding aids are utilized in an evidenced-based and safe manner.
- Assist the breastfeeding coordinator in the management and implementation of the local agency's breastfeeding promotion and support activities.
- Provide breastfeeding orientation and continuing education in collaboration with the local agency breastfeeding coordinator.

Breastfeeding Supplies

This section describes policies for the purchase, use, and appropriate conditions for the issuance of the required and optional breastfeeding supplies. Refer to Chapter 12: Fiscal Management for additional information on using WIC Program funds to purchase additional breastfeeding supplies.

■ Breastfeeding Supply Categories

Local agencies must emphasize the benefits of feeding the infant at the breast and promote exclusive direct breastfeeding as the norm while supporting a participant's decisions and goals. The provision of breastfeeding supplies should not circumvent or take place of appropriate breastfeeding education and support. Pregnant and breastfeeding participants need anticipatory guidance, breastfeeding skills, and support from trained breastfeeding staff when issues arise more than any breastfeeding aid or accessory the WIC Program can provide.

Each breastfeeding supply identified in this section is categorized by:

Aid or accessory

- <u>Aid</u>: devices that directly support the efforts of some breastfeeding women who may need assistance to remove milk from the breast and/or to provide human milk to their infants, such as pumps, supplemental nursing systems, and nipple shields.
- <u>Accessory</u>: Devices or products that, while not directly aiding the removal of milk from the breast, may facilitate breastfeeding, such as breast shields or breast pads.

Multi-user or single-user

- <u>Multi-user</u>: a breastfeeding aid, which is designed to decrease the risk of contamination between different individuals.
- <u>Single-user</u>: a breastfeeding aid or accessory that cannot be effectively cleaned or disinfected between uses by different individuals, so it cannot be shared.

Required or optional

- Required: local agencies must maintain an inventory of the identified, manufacturer specific breastfeeding aid or accessory as provided by the birthing hospitals and neonatal intensive care units serving the WIC participants of the local agency.
- Optional: local agencies are encouraged, but not required to maintain an inventory of the breastfeeding aid or accessory.

Local agencies may only purchase required breastfeeding aids from manufacturers approved by the Community Nutrition Services Section (CNSS). While local agencies may use WIC Program funds to purchase required breastfeeding aids, the Community Nutrition Services Section does an annual bulk purchase of all required breastfeeding aids to support each local agency.

■ Breastfeeding Aids

Pumps. Pumps are medical devices regulated by the U.S. Food and Drug Administration used to mechanically express human milk from the breast. Pumps can be used to establish, maintain, or increase a parent's milk supply and to relieve plugged/clogged

milk ducts or engorged breasts, etc.

- Manual Pump (Single-user item, required): This hand-operated pump does not require electricity or batteries. The user manually controls the level of vacuum and pumping speed by operating the pump handle. It can only express milk from one breast at a time. The collection kit is integrated as part of the pump.
- Single-user Electric Pump (Single-user item, required): This motor-operated pump requires electricity or batteries. It allows for expressing milk from either one or both breasts simultaneously. The level of vacuum is adjustable through motor settings, controlled by the user. The collection kit, while separate from the motor, is included as part of the breast pump unit and not issued separately.
- Multi-user Electric Pump (Multi-user item, required): This motor-operated pump also requires electricity or batteries (depending on the manufacturer). It allows for expressing milk from either one or both breasts simultaneously. The level of vacuum and pumping speed (depending on the manufacturer) is adjustable through motor settings, controlled by the user. Unlike single-user models, the collection kit is separate from the motor and must be issued individually to each user.
- Collection Kit (Single-user item, required): This apparatus attaches directly to the breast, as a conduit to transfer the flow of negative pressure (vacuum) from the pump's motor or handle to the breast, facilitating the collection of expressed milk. The components of a collection kit vary between different manufacturers and models, but it generally includes a breast flange, connector, tubing, valve/membrane, and collection container/bottle. The collection kit is integrated with manual pumps. In contrast, electric pumps have separate motors and collection kits. Single-user electric pumps come with the collection kit included as part of the unit, whereas multi-user electric pumps require the collection kit to be issued separately.
- Breast Flanges (single-user item, required): A breast flange is a funnel-shaped device that fits over the breast, with the nipple centered within the funnel's cylindrical portion. A seal is formed around the areola, which creates a vacuum to allow milk extraction during pumping. Breast flanges come in many sizes and must be fit to the user. A correctly sized breast flange is required for safe and effective milk extraction via a manual or electric pump.
- Nipple Shield (single-user item, optional). A nipple shield is a thin, flexible silicone cover that fits over the nipple and areola, designed with small holes at its tip to allow the transfer of milk. It is a device to facilitate latch during breastfeeding. Nipple shields come in many sizes and must be fit to the user and infant mouth. Rarely are nipple shields appropriate in the first 24 hours of attempting breastfeeding.
- Supplemental Feeding Device (single-user item, optional). A supplemental feeding device is a container that holds supplemental milk or infant formula connected to a system of tubes that deliver this liquid to the infant while suckling. When utilized in combination with breastfeeding, this device permits continued stimulation of the breast during periods of supplementation. The baby receives both breast milk directly from the breast and the supplemental nutrition through the tubes simultaneously during breastfeeding. No single supplementation device has been proven superior for infants, as some may respond better to one type of device than another.

■ Breastfeeding Accessories

Breast Pads (single-user item, optional).

Breast pads are made of layered, absorbent materials that are placed inside a bra, designed to soak up leaking milk. The breast pad must be washable or disposable without plastic or waterproof liners. Breast pads with plastic or waterproof liners are not permitted because they encourage bacterial and fungal growth.

Breast Shells (single-user item, optional).

Breast shells consist of two parts: the inner ring and the dome. Breast shells are worn over the nipple and areola and may be used to allow air circulation for sore and/or damaged nipples. There is no scientific evidence to support the use of breast shells for flat or inverted nipples, therefore breast shells may not be issued for this purpose.

(Blank Page)

Issuance, Inventory, And Maintenance Of Breastfeeding Supplies

Local agencies are accountable for the inventory, issuance, and overall management of all breastfeeding supplies. The local agency's breastfeeding coordinator is responsible for the inventory, issuance, and maintenance of breastfeeding supplies as outlined in this section. While individual tasks may be designated to one or more local agency staff members, the responsibility is still that of the local agency's breastfeeding coordinator.

All clinics, including satellite operations and mobile sites, must maintain a minimum inventory of breastfeeding supplies and have at least one WIC staff available to issue all required breastfeeding aids. If the required minimum inventory is not stored at the clinics the local agency must demonstrate that participants have access to the required breastfeeding aids without the need for additional travel.

■ Breastfeeding Supply Eligibility

All women who are currently breastfeeding (refer to Glossary, "breastfeeding") and certified in the WIC Program are eligible for breastfeeding supplies, regardless of their food package assignment or if their status in Crossroads is marked as pregnant. The type and justification for issuing a breastfeeding supply are contingent upon a comprehensive breastfeeding assessment conducted by either a Competent Professional Authority (CPA) or a WIC Designated Breastfeeding Expert (DBE). This assessment is crucial for identifying infant feeding behaviors and documenting any criteria or factors affecting breastfeeding. Such documentation is essential for tailoring nutrition education, which includes breastfeeding promotion and support, to the family's needs.

The decision to issue a breastfeeding supply follows the completion of a breastfeeding assessment that identifies it as a beneficial component of the dyad's nutrition plan of care. The provision of breastfeeding supplies is one way to support a subset of breastfeeding women and infants in special circumstances. Before any supply is issued and as appropriate:

- The CPA/DBE must document that efforts to support direct breastfeeding were offered and deemed insufficient or inappropriate for the situation.
- It must be established that the issuance of any breastfeeding supply is part of a broader plan of care and not the sole intervention.

Breastfeeding supplies are not issued merely for convenience but based on specific, identified needs that can resolve specific issues or circumstances. For instance, parents experiencing chronic low milk supply, who receive a fully formula-based food package yet wish to breastfeed to the maximum extent possible, might be eligible for an electric pump. Importantly, parents are not required to pump/feed a specific number of times per day to demonstrate their commitment. The CPA/DBE must engage in meaningful conversations to balance the parents' goals with the practical feasibility of suggested actions.

Conversely, parents who opt for a partial breastfeeding food package out of preference, rather than a documented breastfeeding complication, do not qualify for these supplies as this choice is considered a matter of convenience. Additionally, breastfeeding supplies may not be offered to breastfeeding women solely as an inducement to consider or to continue breastfeeding.

Ultimately, breastfeeding supplies are intended to complement — not replace — the anticipatory guidance, education, support, and encouragement provided by the WIC Program.

NOTE: The issuance of breast pads does not require a breastfeeding assessment. If available, any trained staff member at the local agency can provide breast pads to any enrolled pregnant or breastfeeding woman who expresses a need.

■ Breastfeeding Supply Selection

Each type and model of breastfeeding supply is designed for specific uses and frequencies, considering the parent's preferences, comfort, and specific situation. Detailed descriptions of the types and purposes of each supply available in the WIC Program can be found in Section 5.

While the breastfeeding assessment and the identified complications help to determine the appropriate supply, the ultimate choice of the supply also depends on the parent's preferences, comfort, and specific situation. When a breastfeeding supply is selected that does not align with the standard indications for use and frequency, the CPA/DBE must document the reasons for this choice within the Crossroads care plan.

Personalized considerations should be integrated into the decision-making process to ensure that breastfeeding supplies meet the unique needs of each family, thereby enhancing the effectiveness of breastfeeding support provided by the WIC Program.

Indications for Use

- **Pumps.** Pumps are utilized to initiate, maintain, supplement, or increase milk supply when direct breastfeeding is not feasible, and efforts to maintain direct breastfeeding have been unsuccessful or are inappropriate for the specific reason.
 - Justification for Issuance. Pumps may be offered to breastfeeding participants based on need. The CPA/DBE must document that one or more of the circumstances listed under "Pump Issuance/Reservation Reasons" (see Attachment 2) have been met within their breastfeeding assessment. The primary reason for issuance must then be entered into the Crossroads Breast Pump Issuance screen.
 - Type of Pump. The recommendations for the type of pump are always an integration of scientific evidence with manufacturers' guidelines for product use. However, it is important to note that the type of pump recommended may be adjusted following a discussion with the breastfeeding mother to better suit her specific needs and comfort level. As well as the likely duration of the need. The accompanying chart is intended to guide local agencies in selecting the appropriate type of pump based on the stage of lactation and the degree of pump dependency. Please be aware that this chart does not encompass all considerations for selecting a pump type.

Phase of	Degree of Pump Dependency				Degree of Pump Dependency		
Lactogenesis	Complete	Partial	Minimal				
	(> 6x day)	(≤ 6x day)	(≤ 1x day)				
I*-Initiation	Multi-user electric	Short-term	None or single-				
	pump	need: Multi-user	user manual pump				

Phase of	Degree of Pump Dependency			
Lactogenesis	Complete	Partial	Minimal	
	(> 6x day)	(<u>≤</u> 6x day)	(<u><</u> 1x day)	
II-Onset of Copious Milk Production	Multi-user electric pump	electric pump Long-term need: Single-user		
III-Maintenance	Single-user or multi-user electric pump	electric pump		

^{*} Lactogenesis I begins during pregnancy; however, the issuance of pumps during pregnancy is not permitted within the WIC Program. Therefore, this guidance applies only to Lactogenesis I following the delivery of the infant.

- **Nipple Shields.** Current evidence does not support their long-term safety regarding milk supply, infant weight gain, or breastfeeding duration.
 - **Justification for Issuance.** Refer to Attachment 3 for a complete list of indications for the issuance of a nipple shield.
- **Supplemental Feeding Devices.** These devices are used when additional nutrition (breastmilk or infant formula) is necessary due to reasons such as low milk supply, delayed lactogenesis, poor infant suck, or induced/re-lactation. They allow the infant to receive extra nutrition while nursing at the breast, facilitating continued stimulation of the breast.
 - Justification for Issuance. Refer to Attachment 3 for a complete list of indications for the issuance of a supplemental feeding device.
- Breast Shells. The use of breast shells is determined by the size of their base opening.
 - Justification for Issuance. Shells with a large base opening are employed to protect damaged or sore nipples to promote healing, while shells with a small base opening may be used to reduce swelling in engorged breasts, aiding the infant in achieving a deeper latch. Despite marketing claims, there is no evidence supporting the use of breast shells to elongate flat or short nipples or to keep inverted nipples everted. Consequently, local agencies should not issue breast shells for these purposes.

• Breast Pads.

 Justification for Issuance. Breast pads are used to absorb milk leakage between feedings or to manage prenatal milk leakage, thus preventing wet clothing and protecting sensitive skin.

■ Issuance

All Breastfeeding Supplies

Issuance requirements applicable to all breastfeeding supplies:

- **Documentation.** Issuance must be documented in Crossroads including, but not limited to the breastfeeding assessment, completion of all sections of the pump issuance screen, follow-up (including attempts), and loan extensions for multi-user pumps.
- Liability. The participant and WIC staff member must read and sign the "Breastfeeding Supplies Release of Liability and Loan Agreement" generated by Crossroads. A copy of the completed Agreement must be provided to the participant and the original should be scanned into the participant's health record.

• Contingency Plan. In the event supply issuance cannot be conducted with the participant (incarceration, hospitalization, quarantine, etc.), issuance may be conducted, and requirements completed with the Parent/Guardian 1 or 2 or Caretaker as listed in the family's Crossroads profile. Follow-up(s) should be with the participant, if possible.

Pumps

The requirements in this section extend to collection kits and breast flanges unless specifically stated otherwise.

- Staff Competencies. Each local agency is required to ensure that at least one WIC staff member is available at each clinic to issue pumps. Once a CPA/DBE has completed a breastfeeding assessment and determined the appropriate supply, pumps may be issued by any WIC staff member who has met the current training requirements specified by the Community Nutrition Services Section (CNSS), as detailed in Attachment 4. NOTE: CNSS training requirements for issuing pumps are subject to updates based on new recommendations, evidence, or product changes. It is the responsibility of each local agency to keep their staff updated on these training requirements.
- Participant Education. At a minimum, the WIC staff member must:
 - **Support Direct Breastfeeding.** When a pump is used as a temporary aid to support the continuation of breastfeeding during challenges with direct breastfeeding, it is important to emphasize that WIC staff will continue to assist in facilitating effective latch techniques and provide referrals for services beyond their scope of practice.
 - Teach Hand Expression.
 - Develop a Personalized Plan for Use. Collaborate with the participant to develop a
 personalized pumping plan, including the frequency, location, and duration of
 pumping sessions.
 - Proper Fit. Size and provide the appropriate breast flange to ensure comfort and efficiency.
 - **Provide Instructions for Use.** Provide both verbal and written instructions on the proper assembly, use, and cleaning of the pump.
 - **Milk Storage Instructions.** Offer verbal and written guidance on how to collect, store, warm, and feed expressed human milk.
 - **Troubleshoot.** Provide a phone number for the participant to call for help or support regarding any aspect of product use or breastfeeding.
 - ➤ Instruct the participant on what to do if the product malfunctions.

NOTE: Education should be participant-centered. WIC staff should assess the participant's knowledge and tailor the education to their individual needs.

- Follow-Up. At a minimum, participants who are issued a:
 - **Single-user pump:** must be contacted within 24 to 72 hours of pump issuance and as requested thereafter to answer any questions.
 - Multi-user pump: All participants issued a multi-user pump must receive close follow-up to support them in achieving their desired goals. WIC staff are required to communicate the expected return date for the multi-user pump both verbally and in writing, documenting in Crossroads if the loan period is extended. At minimum, the participant must be contacted:
 - ➤ **Initial Contact:** Within 24 to 72 hours of multi-user pump issuance.
 - > Ongoing Contact: At a minimum, every three (3) months, or more frequently,

21

if needed, based on the participant's breastfeeding assessment and until the pump is returned.

Follow-up and any discussions regarding loan extensions can occur through any form of verbal or written communication with the participant. Effective and ongoing follow-up is crucial as it significantly enhances the likelihood of breastfeeding success.

NOTE: Refer to "Overdue Multi-User Pumps" for contact requirements specific when multi-user pumps become overdue. Overdue multi-user pump contacts are designed for pump retrieval while follow-up during the agreed upon rental period is designed for the provision of breastfeeding support. Local agencies are not permitted to add any additional procedures/policies that impose a burden on the participant, such as on-site monthly pump checks.

Nipple Shield And Supplemental Feeding Device Issuance

• Staff Competencies. WIC staff who issue these breastfeeding aids must meet the qualification of a DBE.

NOTE: Each local agency is required to have one or more DBE(s) available to each clinic (including satellite operations and mobile sites) even if the local agency opts to not provide either nipple shields or supplemental feeding devices.

- Participant Education. At a minimum, the DBE must:
 - Supporting Direct Breastfeeding. When a breastfeeding accessory is used as a temporary tool to support the continuation of breastfeeding during challenges with direct breastfeeding, it is important to emphasize that WIC staff will continue to assist in facilitating effective latch techniques and provide referrals for services beyond their scope of practice.
 - Teach Hand Expression.
 - Develop a Personalized Plan for Use. Collaborate with the participant to develop a tailored plan covering monitoring, maintenance of optimal milk supply, and strategies for weaning from the breastfeeding aid.
 - Provide Instructions for Use. Provide both verbal and written instructions on the proper assembly, use, and cleaning of the breastfeeding supply.
 - Proper Fit (Nipple Shield). Ensure the nipple shield is correctly sized and fitted to provide comfort and effectiveness during use.
 - Safe Fluids Guidance (Supplemental Feeding Device). Verbalize that nutritional supplemental provided in a supplemental feeding device should be only human milk or infant formula.
 - **Troubleshooting.** Provide a phone number for the participant to call for help or support regarding any aspect of product use or breastfeeding.
 - Instruct the participant on what to do if the product malfunctions.

NOTE: Education should be participant centered. WIC staff should assess the participant's knowledge and tailor the education to their individual needs.

- Follow-Up. Participants issued any breastfeeding aid should receive close follow-up to assist them in achieving their desired breastfeeding goals. The following minimum contact schedule should be adhered to:
 - Initial Contact: Within 24 to 72 hours of multi-user pump issuance. Inquire about the participant's preference for the frequency or continuation of follow-up.

Document in the Crossroads' Care plan.

Ongoing Contact: Based on participant needs. Adhere to the agreed follow-up discussed during the initial contact. It is recommended that at a minimum one to two more follow-ups occur.

Breast Pads And Breast Shells Issuance

- **Staff Competencies.** Each local agency, including satellite operations and mobile sites, is required to ensure that at least one WIC staff member is available at each clinic to issue breastfeeding accessories, if available. Once a CPA/DBE has completed a breastfeeding assessment and determined the appropriate supply (Breast pads do not require a breastfeeding assessment), breastfeeding aids may be issued by any WIC staff member who has met the current training requirements specified by the Community Nutrition Services Section (CNSS), as detailed in Attachment 4.
 - NOTE: CNSS training requirements for issuing breastfeeding accessories are subject to updates based on new recommendations, evidence, or product changes. It is the responsibility of each local agency to keep their staff updated on these training requirements.
- Participant Education. At a minimum, the WIC staff must:
 - Teach Hand Expression.
 - **Provide Instructions for Use.** Provide both verbal and written instructions on the proper assembly, use, and cleaning or disposal of the breastfeeding accessory.
 - **Troubleshooting.** Provide a phone number for the participant to call for help or support regarding any aspect of product use or breastfeeding.
 - Instruct the participant on what to do if the product malfunctions.

NOTE: Education should be participant centered. WIC staff should assess the participant's knowledge and tailor the education to their individual needs.

■ Inventory

Each local agency must maintain a secure and perpetual inventory of all the local agency's breastfeeding supplies. At a minimum, the local agency must:

Inventory Entry.

- Single user inventory.
 - Catalog single-user breastfeeding aid and accessory by product name and the total number of units available for issuance.
 - Store single-user supplies in their original, unopened packaging until they are issued to a participant.

• Multi-user inventory.

- Catalog each multi-user aid by product name, individual serial number, and current status.
- Label each multi-user electric pump and its case with "Property of the North Carolina WIC Program" using a permanent marking system.

Inventory Maintenance.

• Conduct a quarterly reconciliation of the physical inventory with the records in Crossroads. These reconciliations should occur in February, May, August, and

November.

• Ensure that all items are accounted for, whether they are in the local agency, on loan to a participant, associated with overdue pump letters, or out-of-commission (due to being damaged, lost, or stolen).

■ Maintenance Of Multi-User Pumps

- Intake. Upon return, each multi-user pump must be received at the participant's initial point of contact with any WIC staff. Staff are responsible for the cleaning and maintenance of these pumps and must be trained in the procedure for accepting returned multi-user pumps.
 - **Initial Inspection:** Immediately inspect the pump for all parts, documenting anything that is missing or broken.
 - **Bug Infestation Assessment:** Evaluate for possible signs of a bug infestation. If an infestation is identified, seal the pump in a plastic bag immediately and refer to the "Repairs" section for further instructions.
 - **Documentation:** Print and have the participant sign the "Multi-User Electric Breast Pump Return Receipt" from Crossroads, providing a copy to the participant.
- Cleaning. WIC staff must clean all multi-user pumps, within one (1) business day of return. The WIC Program cannot always guarantee what environment the multi-user pump may have been subject to and therefore thorough cleaning between users is required.
 - Cleaning Details: Clean the motor casing and carrying case according to the manufacturer's instructions.
 - **Operational Check:** Assemble and run each returned multi-user pump to determine that is working properly.
 - Tracking Cleaned Pumps: Maintain a multi-user pump cleaning log, refer to Attachment 5 for minimum cleaning log requirements and a sample cleaning log.
 - **Documentation:** Document the return in Crossroads, including scanning the completed "Multi-User Electric Pump Return Receipt" into the participant's health record.
- Repairs. Local agencies are responsible for contacting the manufacturer to initiate repair of a damaged or broken multi-user electric breast pump. The local agency is responsible for the cost of breast pump repairs not under manufacturer's warranty and for any shipping or handling fees associated with the repair. CNSS recommends repairing pumps versus replacement, when fiscally appropriate.
 - **Disposal:** When multi-user pumps cannot be repaired, refer to disposing of surplus equipment in Chapter 12: Fiscal Management.
- Overdue Multi-User Pumps. Local agencies should take reasonable steps to ensure that they have accurate contact information for the participant including contact the secondary contact from the "Breastfeeding Supplies Release of Liability and Loan Agreement." All contacts and attempts must be documented in Crossroads.

In the event that a multi-user pump is not returned by the communicated returned date. At a minimum, the local agency must adhere to the following process:

- Return date to two (2) weeks overdue: WIC staff should make a minimum of one (1) contact.
- Quarterly Inventory: As part of the quarterly inventory process, review the "Breastfeeding Supplies Release of Liability and Loan Agreement" forms with overdue pump return dates from the previous quarter. Participants identified with overdue pumps must be mailed a written letter with attached copy of the signed "Breastfeeding Supplies Release of Liability and Loan Agreement", sent by certified mail. A copy of the mailed letter should be scanned into the breastfeeding woman's Crossroads' record. Refer to Attachment 6 for a sample letter.
 - Optional: If an email address is provided by the family, consider emailing a copy of the letter and the "Breastfeeding Supplies Release of Liability and Loan Agreement" form.
- **Resolution:** If after ten (10) business days from delivery of the certified letter, the local agency has not been able to get into contact with the participant or the participant reports the pump as lost or stolen, no further attempts should be made. Document the pump status in a Crossroads family alert titled "Pump Not Returned" with alert text indicating the agreed upon return date, pump manufacturer, type, issuance date, and serial number.
 - Optional: WIC staff should inquire about the pump status at each appointment and document the inquiry within the family alert, including date of inquiry and staff member name. If the participant indicates that the pump has been lost, then the WIC staff member may document and then deactivate the family alert.

NOTE: Local agencies are not permitted to add any additional procedures that impose a burden on the participant including the filing of a police report, withholding food benefits, etc.

Breastfeeding Peer Counseling Program

The Breastfeeding Peer Counseling (BFPC) program is designed and funded to advance the unique benefit to provide mother-to-mother breastfeeding support. The BFPC program trains paraprofessional peer counselors (PCs) to provide basic breastfeeding education to WIC Program participants who are pregnant or breastfeeding. This evidence-based intervention has been proven to increase breastfeeding initiation, duration, and exclusivity rates, emphasizing its effectiveness and scientific backing. The BFPC program serves as an important complement to the broader WIC Program services.

PCs receive formal training to provide basic information, encouragement, and support about breastfeeding to pregnant and breastfeeding participants. This mother-to-mother support is a cornerstone, ensuring the success of breastfeeding promotion and support efforts within the WIC Program.

All staff must be oriented to the BFPC program upon hire (refer to Chapter 9, Section 2).

■ Staffing

Peer Counselor Program Manager (PCPM).

The local agency must designate a staff member to be the PCPM.

• **Qualifications.**

Required. The PCPM must be employed by the local agency and may or may not work primarily with the WIC Program. A PCPM must:

- Meet the qualifications of a CPA (Refer to Chapter 6C Section 4).
- A DBE who does not meet the CPA qualifications, may also serve in this role if the role was assumed prior to October 2018.

Preferred. A PCPM:

- Is an IBCLC or eligible to take the IBCLC exam.
- Has experience in program management.
- Has, at a minimum, one (1) year of experience in counseling breastfeeding parents.

Orientation to the Peer Counselor Program Manager Role.

Required. The PCPM must complete and maintain documentation for the following trainings within one (1) year of their start date. These orientation trainings include:

- WIC Breastfeeding Curriculum Staff Roles: Peer Counselor Management.
- Peer Counselor Care Plan Training.
- DBE Boot Camp (Level 4).
 - ➤ Prior completion of Level 1: WIC Breastfeeding Curriculum (NC WIC Staff Only) and WIC Lactation Camp (Level 2 and 3) are prerequisites for attending DBE Boot Camp (Level 4).

• Continuing Education.

Required. The PCPM must maintain an up-to-date record of certificates for the completion of each required BFPC Program Quarterly Continuing Education, as provided by your local agency's LATCH.

• Roles and Responsibilities.

The PCPM must perform the following roles and responsibilities:

- Contribute to the development of program goals and objectives for the local agency BFPC program.
- Conduct a needs assessment to identify gaps in breastfeeding resources and services within the local agency and community that the WIC BFPC program can address.
- Oversee training and continuing education for PCs.
- Oversee the planning, management, implementation, and evaluation of local agency BFPC program activities and policies.
- Keep current with up-to-date breastfeeding information and disseminates this as well as CNSS provided information to other local agency staff.
- Mentor new peer counselors, providing routine follow-up and guidance in the early days of the job.
- Provide ongoing supervision and feedback for PCs.
- Report on peer counseling program activities to supervisor and CNSS.
- Coordinate with local community stakeholders such as hospitals and health care providers to enhance effectiveness of the peer counseling program.
- ➤ Participate in community engagement meetings as offered by the LATCH. NOTE: Adequate supervision is defined as the PCPM having at least a 0.25 full time equivalent (FTE) for every 3-5 peer counselors supervised.

Peer Counselor

• **Qualifications.**

FNS defines a PC as an individual with: A PC must have:

- <u>Personal experience with breastfeeding:</u> The individual has successfully breastfed at least one child for a minimum duration of 6 weeks.
- Paraprofessional background:
 - The individual's professional background should not include extensive training in health, nutrition, or clinical breastfeeding management.
 - Assists professionals in the field but does not require the individual to be licensed or credentialed as a healthcare, nutrition, or lactation consultant professional.
 - ➤ Receives specific training and ongoing supervision to perform specific tasks within a defined scope of practice.
- <u>Positive attitude toward breastfeeding</u>: The individual is expected to positively represent and advocate for breastfeeding.
- <u>Cultural and community connection:</u> Ideally, the individual comes from the target population, often sharing the cultural background and language(s) of most participants. This might include past or current participation in, or eligibility for, the WIC Program, enhancing relatability and trust.
- Flexibility and accessibility:
 - > The individual must be willing to work outside traditional work hours, including evenings and weekends.
 - The individual must have access to reliable transportation.

NOTE: Local agencies with concerns about limiting PC hires based on FNS

definition of a PC can address the issue with their local agency's Human Resources and/or Legal departments to determine appropriate language to be used when hiring peer counselors who meet the FNS definition.

• Dual-Role Peer Counselor.

The North Carolina WIC Program permits local agencies to employ a PC who undertakes additional role(s) within the local agency, if these roles do not compromise the PC's ability to meet the qualifications and responsibilities of the PC position. If a local agency opts for a dual-role PC position, the local agency must ensure the following criteria:

- The additional duties must not prevent the PC from attending state-required training and continuing education. Specifically, PCs should not miss Quarterly Continuing Education training due to their other roles.
- Job descriptions for dual-role PC must clearly outline both sets of responsibilities: those related to the BFPC program and the additional role(s).
- Sufficient time must be allocated and documented to BFPC program duties to ensure all programmatic requirements are fulfilled.
- The PCPM is responsible for regularly evaluating the impact of dual roles to ensure they do not compromise the quality or availability of BFPC program services.
- In case of any conflicts arising from the dual roles, immediate corrective measures must be taken to support the integrity of the BFPC program.

• Orientation To The Peer Counselor Role.

Required. Before beginning their duties as a PC, individuals must complete WIC Breastfeeding Curriculum: Level 2 for Peer Counselors Only training.

• Continuing Education.

Required. The PC must maintain an up-to-date record of certificates for the completion of each required Peer Counselor Quarterly Continuing Education, as provided by your local agency's LATCH.

Recommended. As part of ongoing professional development, it is recommended that the PC completes the WIC Breastfeeding Curriculum Level 2 training at least once every 10 years.

Roles and Responsibilities.

PC must:

- Adhere to the defined scope of practice as outlined in Attachment 7, "Peer Counselor Scope of Practice".
- Offer support and information to pregnant and breastfeeding women enrolled in the BFPC program, facilitating uncomplicated, normal breastfeeding experiences while helping to prevent, correct, and manage common breastfeeding challenges.
- Conduct themselves professionally, respecting the dignity of mothers, WIC Program staff, and personnel at locations where peer counseling services are offered.
- Build and maintain relationships with pregnant and breastfeeding women enrolled in the BFPC program, keeping in regular contact in line with the local agency's service delivery model.
- Issue breastfeeding supplies as determined by the local agency.
- Complete required documentation in Crossroads of services provided.

- Refer mothers to the DBE(s) for situations outside their scope of practice.

Participant interactions with PCs do not count towards the WIC Program's mandated nutrition education contacts. Breastfeeding promotion and support are fundamental benefits of the WIC Program, and the mother-to-mother support services provided by PCs enhance this foundational requirement.

- Wage Compensation. Individuals who meet the definition of a PC and serves in this capacity for the WIC Program—whether on a permanent, temporary, or contractual basis—should receive adequate compensation for their work hours, training sessions, and any travel related to their duties, as outlined in the FNS-approved "WIC Breastfeeding Model Components for Peer Counseling". PCs cannot serve as volunteers in this role. Additionally, the provision of benefits is at the discretion of the local agency and should align with their Human Resources policies.
- **Scope of Practice.** PCs provide basic breastfeeding education and support based on their personal experiences and training. They encourage, address common issues, and yield to CPAs/DBEs for complex breastfeeding situations. Their practice is conducted professionally, respecting the dignity of the mother, WIC staff, and community partners.
 - Peer Support: Offering mother-to-mother breastfeeding support including information and encouragement.
 - Education: Helping mothers make informed decisions about feeding their babies, sharing breastfeeding strategies, and providing guidance throughout their breastfeeding journey.
 - **Counseling:** Assisting mothers in addressing their barriers to breastfeeding and mentoring women to support the initiation and maintenance of breastfeeding.
 - Yields: Yielding to local agency DBEs or CPAs for issues beyond their scope. PCs continue supporting the mother while coordinating with the DBE/CPA on her care plan. PCs should not refer outside of the local agency's DBEs/CPAs. For further details on when to yield, refer to Attachment 8 "Peer Counselors When to Yield."
 - **Community Outreach:** Engaging in efforts to promote breastfeeding and educating the public about its benefits.

Peer Counselors are supportive and educational members of the WIC team, not licensed healthcare professionals. They do not perform clinical tasks such as handling mother's breasts or conducting infant oral assessments, focusing instead on encouraging and empowering mothers to reach their infant feeding goals. Refer to Attachment 7 "Peer Counselor Scope of Practice" for more information.

■ Breastfeeding Peer Counseling Program Eligibility

Women who are pregnant or breastfeeding and are currently enrolled in the WIC Program through their local agency are eligible to participate in the corresponding local agency's BFPC program.

In situations where individuals seek support but do not fully meet these criteria—such as those awaiting WIC certification appointment, moved in a different county or state, having a child older than one year, or have experienced changes in their WIC status—PCs are

encouraged to consult with their PCPM. Together, they can assess whether it's possible to extend support within the bounds of their scope of practice, aiming to determine the most beneficial course of action to support the family.

■ Enrolling Eligible Participants In The Breastfeeding Peer Counseling Program
Before receiving any services from the BFPC program, participants need to be officially enrolled. It's crucial for WIC staff to prioritize enrolling participants during their pregnancy to maximize the benefits offered by the BFPC program.

Enrollment involves the participant and any WIC staff member both signing and dating a "BFPC Program Welcome Letter" (refer to Attachment 9). During enrollment, WIC staff are responsible for clearly explaining the scope of BFPC program services, determining the participant's preferred methods of communication, and providing guidance on how these preferences can be updated in the future. The participant should receive a copy of their signed "BFPC Program Welcome Letter," with the original document being scanned into the participant's health record within the Crossroads system.

■ Service Delivery Model Policy

Each local agency must have a defined policy that ensures the provision of consistent and high-quality peer counseling services to participants enrolled in the BFPC program. Each local agency must communicate this policy to all staff upon hire and whenever updates are made. At a minimum, the policy must include:

- Referrals to the BFPC Program. Local agencies must define how and when WIC staff will refer pregnant and breastfeeding participants to the BFPC program. WIC staff must notify the PC within two (2) business days of referral or enrollment to ensure timely support during the prenatal and early postpartum periods.
- **BFPC Program Service Locations.** Local agencies must specify the settings where PCs will provide services. Possible settings include agency premises, hospitals, participants' homes, or home-based offices.
 - NOTE: PCs must adhere to the local agency policy for confidentiality. Local agencies that allow PCs to work from their home must ensure the local agency's confidentiality policy addresses home-based services.
- **BFPC Program Service Hours.** Local agencies must determine the hours during which PCs are available, including provisions for evenings and weekends. Local agencies with more than one PC may need to stagger PC work schedules to assure coverage during local agency hours.
- Continuity of Services. Local agencies must establish a backup plan for providing services when a PC is unavailable and have a strategy for maintaining service continuity if the PC position becomes vacant.

- **BFPC Program Participant Communication Methods.** When PCs communicate with participants outside of face-to-face interactions, the policy must identify each approved voice and digital communications permitted.
 - **Voice Communication.** At a minimum, PCs must offer BFPC Program services via telephone service.
 - **Digital Communication.** All digital communications must comply with the "Local Agency Texting/Digital Platform Policy," which outlines the standards and protocols for such interactions.
 - -Written Digital Communication Requirements. Written digital communication may not be used as the initial method of contact with newly enrolled or referred participants. Written digital communication, whether messenger, texting, or email, should be restricted to limited purposes. These include simple check-ins, sharing basic breastfeeding information, encouragement, and praise, following up on referrals, sending invitations to classes and support groups, and fielding general inquiries to about breastfeeding.
- Implementation. Each local agency is tasked with implementing, regularly reviewing, and updating this policy. This responsibility ensures that the policy remains aligned with the agency's practices, operational needs, and program requirements. The policy must be reviewed annually. Each review and update should be clearly documented. The local agency must date the policy at the time of each review and any subsequent updates.

■ Peer Counselor Contacts

PCs are tasked with regularly scheduled contacts with pregnant and breastfeeding WIC participants enrolled in the BFPC program.

Definitions.

- **Contact.** This is defined as a successful two-way communication exchange between a PC and a pregnant/breastfeeding WIC participant enrolled in the BFPC program.
 - Required. This is defined as a scheduled interaction occurring between a PC and a WIC participant. This interaction is part of the structured support predefined times that are determined to be critical to support for breastfeeding success.
 - Follow-Ups.
 - ➤ Recommended Contact. This is defined as a contact that occurs after required contacts have been completed. Recommended contacts are outlined in the chart below. They may include additional follow-ups, support group meetings, or informal check-ins that are not mandated by the program but are believed to contribute positively to the participant's breastfeeding journey.
 - ➤ Participant-Initiated. These are defined as contacts that are initiated by the participants enrolled in the BFPC program, rather than scheduled or prompted by the peer counselors, and occur outside the standard timelines for required or recommended contacts.
- **Declined.** This is defined as a contact where a PC offers program services to a pregnant or breastfeeding woman, and she declines to participate. This contact applies only when the PC reaches out to a potential participant who then declines enrollment, either verbally or in writing. Should they choose to decline, they are free to reenroll in

- the program at any point during their pregnancy or breastfeeding period. Refer to Attempts for situations when potential participants cannot be reached. *NOTE: Participants who decline enrollment in the BFPC program are not counted toward their caseload as they do not require further follow-up.*
- Non-Enrolled Contacts. Interactions between PCs and participants who are not enrolled in the BFPC program. Such interactions may involve follow-ups for breastfeeding supplies, general WIC program inquiries, or breastfeeding questions that fall within the PC's scope of practice. If contacted with breastfeeding-related questions, the PC should encourage enrollment in the BFPC program but should still assist the mother regardless of her enrollment status.

 *NOTE: Participants who are not enrolled in the BFPC program are not counted toward their caseload as they do not require further follow-up. This includes participants who require further follow-up for a multi-user pump as this activity is not within the mission of the BFPC program.
- Attempt. In situations where the participant is not immediately available for contact, the PC is required to make two separate attempts to reach out. These attempts should be spaced a minimum of two hours apart to ensure a reasonable opportunity for the participant to respond. If, after these two attempts, the participant remains unreachable, the contact requirement for that specific time period is considered fulfilled.

When PCs encounter circumstances where required contacts are not completed due to late enrollment of a participant, or lack of timely information regarding a participant's change in status, it is a lapsed contact(s). Examples may include: a prenatal participant who is enrolled at 38 weeks gestation and the resultant two (2) prenatal contacts are combined, one of the required prenatal contacts is lapsed; or, a participant who delivers at 35 weeks of gestation, but the local agency is only first notified when the infant is three (3) weeks old. In such instances, the PC is required to note in their next documentation the inability to complete any of the required contact(s) and provide an explanation for why the required contact(s) were not completed as scheduled.

- Service Locations and Communication Methods. The local agency should outline the permitted methodologies that the local agency's PC(s) utilize to contact enrolled BFPC participants in their Service Delivery Model Policy.
- **Contact Frequency.** The minimum required and recommended PC contacts are outlined below.

Category	Required Contacts	Recommended Contacts*
Pregnant Women	• Initial Prenatal:	• Follow-Up (after initial
	Contact once within 30	prenatal): Contact
	days of enrollment in	monthly until 37 weeks
	the BFPC Program.	gestation.
	• Second Prenatal:	• Follow-Up (after

	Contact once two weeks prior to a woman's expected delivery date.	second prenatal): Contact weekly until 40 weeks gestation.
Breastfeeding Women	 Week 1 Postpartum: Contact twice (every 2-3 days). Week 2, 3, 4 Postpartum: Contact once each week. 	 Follow-Up (after week 4 postpartum): Contact monthly until 6 months postpartum. Follow-up (prior to return to school or work): Contact once.

^{*} Recommended contacts are documented as "Follow-up" contacts in Crossroads

■ Caseload Management

- Program who are assigned to a PC for support. This encompasses all individuals who are actively enrolled and have signed the LOA. Participants in the caseload are those who receive or have received the required contacts, including breastfeeding participants beyond the first month postpartum who may reach out for continued support. The caseload count excludes participants who are only receiving follow-up for breastfeeding supply issuance or referrals for BFPC Program enrollment, who opt to not receive. It includes only those individuals actively engaged with the PC, regardless of the frequency of their interactions.
 - Active Participants. The number of individual participants enrolled in the BFPC Program who were contacted by a PC within a specific month.
- Guidelines for Caseload Count. To calculate how many participants a peer counselor can support, consider their caseload and experience level. The complexity of participants' needs also plays a crucial role, impacting the time required for each case. Additionally, the method of contact—whether it's in-person at clinics, hospitals, homes, or through electronic means—affects a counselor's ability to manage a certain caseload size. Regular evaluations are essential to adjust to changing participant needs, resource availability, and peer counselor performance, ensuring the workload remains manageable.
- Conditions for Termination from the Breastfeeding Peer Counseling Program
 Pregnant/Breastfeeding WIC participants are enrolled in the BFPC program until any of the following conditions are met:
 - The breastfeeding dyad (breastfeeding woman and infant) discontinues breastfeeding.
 - The participant's WIC status changes to non-breastfeeding due to miscarriage, fetal death, or neonatal death.
 - Should assistance be needed (i.e. milk suppression), refer to the participant to one of your local agency's DBEs.

- The participant voluntary requests to withdraw from the BFPC program.
- The participant becomes ineligible to participate in the North Carolina WIC Program due to changes in category, residential, or income.
- The child reaches their first birthday.
 - Beyond the child's first birthday, PCs may offer continued support, subject to the discretion of their PCPM and within the PC's scope of practice.

The inability to reach a participant using their preferred contact method does not constitute grounds for termination from the BFPC program. Local agencies are required to make reasonable efforts to establish communication with the participant.

■ Documentation Of Peer Counselor Services

All contacts or attempted contacts with participants must be entered in the "Breastfeeding Peer Counselor Care Plan Screen" of the Crossroads system.

Special Circumstances. If a PC does not have ready access to Crossroads during home or hospital visits, the local agency must assure contacts are documented in Crossroads system by the PC within 72 hours of the contact.

■ Peer Counselor Monthly Reports

PCs must meet with the PCPM monthly, at a minimum, to review caseload, case studies, and evaluate effectiveness of the PC service delivery model. The PC must report the number and type of contacts made monthly to the PCPM using the "Peer Counselor Monthly Report" and the "Monthly Breastfeeding Activities Report" from Crossroads. Refer to Attachment 10 for a template of the "Peer Counselor Monthly Report." If a local agency uses a standard agencywide system for reporting services provided which includes BFPC program services, the reporting system must include the information requested on the "Peer Counselor Monthly Report".

The PCPM should use the information in these reports to evaluate monthly activities and for managing the PC caseload. It is recommended that the PCPM review a minimum of five (5) "Breastfeeding Peer Counselor Care Plan" records in Crossroads monthly to ensure documentation is adequate and the PC is working within the scope of practice.

■ Participant Satisfaction Survey (optional)

Participant satisfaction surveys may be useful for gathering information to strengthen the BFPC program. Refer to Attachment 11 for an example survey.

(Blank Page)

Local Agency Breastfeeding Consultation and Referral Policy (Local Agency Name) (Clinic Name)

		(Сишс	(Clinic Name)	
WIC Staff Roles	Situation	Point of	Contact Information	Contact Method
Peer Counselor	Normal breastfeeding	DBE	Jenny Breastfeeding, DBE	Urgent Referrals/Consultants:
(PC)	questions or problems that do not resolve in 24 hours		Jenny.Breastfeeding@dbe.org 919-867-5309	In-person communication (if available) or phone (leave a
			Office: Six Forks Campus 2-1-B6	message with participant name, ID, and short description of issue) Referrals/Consultant: Complete local agency breastfeeding referral request
Peer Counselor	Normal breastfeeding	DBE		
(PC)	questions or problems that			
	Complex breastfeeding	DBE		
	problems			
	Nutrition or food package	CPA		
	Medical concerns for mother	CPA/DBE		
	or infant			
Competent	Refer/enroll pregnant and	PC		
Professional	breastfeeding WIC			
Authority (CPA)	participants to the			
	Breastfeeding Peer			
	Counselor Program			
	Peer to peer breastfeeding	PC		
	education and support			
	Complex breastfeeding	DBE		
	problems			
	Medical concerns for mother	Healthcare		
	or infants	provider		
WIC designated	Resolved breastfeeding	PC		
breastfeeding	problems			

Date Reviewed:
Date Updated:

Local Agency Breastfeeding Consultation and Referral Policy
(Local Agency Name)

		(Clinic	(Clinic Name)	
WIC Staff Roles	Situation	Point of	Contact Information	Contact Method
avnert (DRF)	Deer to near breastfeeding	ΦC		
The state of the s		,		
	education and support			
	Complex breastfeeding	Community		
	beyond the scope of the	Resources		
	DBE	(IBCLC),		
		Regional		
		Lactation		
		Trainer and/or		
		healthcare		
		provider		
	Nutrition and food package	CPA		
	Medical concerns for mother	Healthcare		
	or infant	provider		
Other WIC Staff	All breastfeeding questions	PC		
	and concerns			
	Peer to peer breastfeeding	РС		
	education and support			
	Nutrition and food package	CPA		
	Medical concerns for the	CPA/DBE		
	pregnant or breastfeeding			
	participant or infant			

Date Reviewed: Date Updated:

(Local Agency Name)

•				
				Hotline)
			professionals.	Breastfeeding
Translators available.		URL	The hotline is staffed by trained lactation	(Ohio Statewide
 All languages- 		Text: "BFHotline" to 839863	mothers seeking advice, support, or referrals.	Network Hotline
available if needed.		OR	year telephone support for breastfeeding	Breastfeeding
 Videoconferencing 	Free	Call: 888-588-3423	Provides 24 hour/7 days week/ 365 days per	Appalachian
Additional Information	Cost	Contact Information	Type of Service	Resource Name
		Breastfeeding Support Referral List	Breastfeeding	
		(Local Agency Clinic Name)	(Local A ₁	

Date Reviewed: Date Updated:

(Blank Page)

Pump Issuance/Reservation Reasons

Competent Professional Authorities (CPAs) assess participants' nutrition risks to collaborate in creating personalized nutrition care plans, which include breastfeeding assessments. These assessments may identify the need for breastfeeding supplies as supportive measures. It's crucial that these supplies align with the goals and needs of the breastfeeding dyad.

When a breastfeeding assessment determines that a pump is a necessary component of the participant's care plan, the CPA/DBE must document the reason and type of pump indicated in the Care Plan Summary. The CPA's/DBE's plan of care must also illustrate how the issuance of a pump positively contributes to the parent's infant feeding goals as part of a comprehensive plan of care. The goal of all pump issuances is to support breastfeeding to the maximum extent possible, aligned with the parent's feeding goals.

After conducting a breastfeeding assessment, a pump may be issued by any trained WIC staff member through the Crossroad's Breast Pump Issuance screen. The documentation entered by the CPA/DBE on the care plan summary enables the staff member issuing the pump to clearly select the reason and the appropriate product, promoting continuity of care among all WIC staff.

The reason for issuing a pump focuses on addressing practical and logistical challenges of breastfeeding. For example, if a premature infant is hospitalized, the reason for pump issuance is "Dyad Separation". Conversely, if a premature infant is not hospitalized but becomes easily tired at the breast, thus inadequately stimulating and transferring milk, the identified reason is "Difficulty latching onto mother's breast."

The chart below outlines each pump issuance/reservation reason, provides a description of each reason, how a pump can be used to manage the situation, and the recommended type of pump for each reason.

Reason	Description	Pump Management Support	Recommended Type of Pump(s)*
Chronic low milk supply (after 4 weeks postpartum)	Chronic low milk supply refers to a situation where a lactating parent consistently produces insufficient breast milk to meet their baby's nutritional needs, despite efforts to optimize milk production and appropriate breastfeeding practices. The underlying etiology may be unknown, or it could be due to a medical condition, early breastfeeding practices, or medication.	In this situation, the management support provided by the pump is influenced by the parent's stage of lactation and their specific goals. Parents may use the pump to provide additional stimulation to the breast or as a complete replacement for breastfeeding. In cases of chronic low milk supply, an infant may lose interest in feeding directly from the breast, making the parent's goals even more critical. While continuing to breastfeed might be important, other factors, such as the preservation of mental health, must be considered. The frequency of pump usage, therefore, should be tailored to balance these factors appropriately. The determination of whether the use of a pump is a short-term or long-term intervention should be individualized to the parent's goals.	Single or Multi-User Electric Pump
Cracked, bleeding, or severely sore nipples (602)	Cracked, bleeding and severely sore nipples result in pain and discomfort lasting throughout feedings. Pain persisting beyond one week postpartum is atypical and suggests an assessment of feeding is warranted.	In these cases, nipple trauma often correlates with ineffective breast stimulation and milk removal, which can compromise the establishment or maintenance of milk supply. Therefore, a CPA/DBE may determine that issuing a pump is necessary to both establish and maintain the milk supply while latch issues are being resolved. During this period, the degree of pump dependency will vary depending on the effectiveness	Multi-User Electric Pump

Reason	Description	Pump Management Support	Recommended Type of Pump(s)*	
		of individual breastfeeding sessions. Typically, this is a short-term need.		
Difficulty latching onto mother's breast (603)	Difficulty latching onto the mother's breast refers to an infant's struggle to effectively attach to the breast for feeding, which can be influenced by a variety of factors and/or may also be affected by medical conditions, oral aversions, or anatomical reasons from either the mother or infant.	In situations where there is difficulty latching to the breast, it is likely that milk is not being sufficiently removed to generate or maintain an adequate supply. Therefore, a pump may be necessary to enhance milk removal. Consequently, a CPA/DBE may determine that issuing a pump is essential to establish and maintain milk supply while the latch issue is being addressed and resolved. Depending on the underlying cause of the latching difficulty, the need for a pump may be either short-term or long-term.	Single or Multi-User Electric Pump	
Dyad Separation	Breastfeeding women and infants who are separated for an extended period or experience consistent, frequent separations.	Separation of the dyad necessitates replacing direct breastfeeding sessions to stimulate and maintain milk production. Consistent pumping effectively mimics the natural demand and supply rhythm of breastfeeding, which is essential for initiating and maintaining adequate milk supply. Depending on the length and frequency of separation, the need for a pump may be short-term or long-term.	Single or Multi-User Electric Pump	
Failure of milk to come in by 4 days postpartum (602)	A delay in the transition from colostrum to mature milk, expected to occur between 24 to 72 hours postpartum. Delays may be influenced by biological	Management involves regular and effective emptying of the breast to stimulate milk production. A pump may be necessary for complete, partial, or supplementary breast stimulation,	Multi-User Electric Pump	

Reason	Description	Pump Management Support	Recommended Type of Pump(s)*
	factors, medical interventions, or psychological stress.	depending on the underlying causes of the delay. The need for a pump is most likely short-term.	
Induced lactation	Induced lactation refers to initiating milk production in a person who has never given birth.	A pump is used to mimic physical conditions that trigger the hormonal responses necessary for milk production. The success of induced lactation can be optimized through consistent pumping schedules and, where applicable, pharmacological support from healthcare providers. The approach, time demand and duration of the intervention varies by individual, and ongoing guidance from a lactation expert is recommended. For induced lactation regular use of a pump is likely going to be part of the duration of their breastfeeding journey.	Single or Multi-User Electric Pump
Parental Request**	The parent may express a request for pumping rather than breastfeeding directly. The reasons for this choice can vary—some are stated clearly, while others might not be shared or could even be unknown to the parent. Nevertheless, the ability to continue breastfeeding often depends on obtaining a pump.	Pump management support will be tailored to the specific needs identified by the parent. The primary goal is to support breastfeeding to the maximum extent possible, this includes providing education on the benefits of direct breastfeeding, when appropriate. To determine your plan of care for the participant, consider the frequency of use, the stage of lactation, and the duration of the need.	Single-User Manual Pump, Single-User Electric Pump, or Multi-User Electric Pump
Recipient of Abuse (901)	Defined as the experience of physical, sexual, emotional,	WIC staff may encounter participants who report that past abuse has affected	Single or Multi-User Electric Pump

Reason	Description	Pump Management Support	Recommended Type of Pump(s)*
	economic, or psychological maltreatment that may frighten, intimidate, terrorize, manipulate, hurt, humiliate, blame, injure, and/or wound a woman. The abuse may be self-reported by the individual, by a family member, a social worker, health care provider or other appropriate personnel. Types of abuse include but are not limited to Domestic Violence (DV) and/or Intimate Partner Violence (IPV).	their willingness or comfortability to feed their infant directly at the breast. In such cases, a pump may be necessary to fully replace breastfeeding, often leading to a long-term need for pumping support.	
Relactation	A parent who has previously breastfed is restarting breastfeeding after a period of little or no milk production.	During relactation, the extent of pump dependency tends to correlate with the milk supply. Initially, a pump may be necessary for complete breast stimulation, especially while the infant is uninterested or unwilling to latch. As the milk supply improves and the infant shows greater interest and ability to latch, the pump's role can transition to providing partial stimulation. The frequency and intensity of pump usage are thus guided by the infant's interest in and success of transferring to direct breastfeeding. Typically, pump usage is more intensive early on and decreases as the milk supply becomes more established. These individual factors also	Multi-User Electric Pump

Reason	Description	Pump Management Support	Recommended Type of Pump(s)*
		help to determine whether the use of a pump is a short-term or long-term intervention.	
Severe breast engorgement (602)	Severe breast engorgement is a condition that can occur when there is an excessive accumulation of milk, blood, and other fluids in the breast tissue. It can also happen at any point during the breastfeeding period due to various factors affecting milk removal or production.	The issuance of a pump to address severe engorgement requires careful consideration. Severe engorgement is typically caused by the accumulation of excess fluids in the breast, which may not always be breastmilk. In these situations, using a pump provides only palliative support. Therefore, it is crucial for the DBE/CPA to assess the likely origin of the fluid buildup. Additionally, when providing instructions for palliative support, the DBE/CPA should recommend pumping only to the point of comfort. This helps avoid exacerbating issues such as hyperlactation or increased swelling. When the underlying cause is determined and it is addressed appropriately, severe breast engorgement requires only short-term pump use.	Single-User Manual Pump
Slowed/Faltering Growth Pattern (135)	 Infants birth to up to 2 weeks of age (at the time of certification): Excessive weight loss after birth, defined as >7% birth weight. Infants 2 weeks up to 6 months of age (at the time of certification): Any weight 	A slowed or faltering growth pattern usually indicates a need for supplementation, which can be met with expressed breastmilk, infant formula, or a combination of both. Often, a breast pump is provided to complement direct breastfeeding while helping to support the infant's nutritional needs. The nature	Multi-User Electric Pump

Reason	Description	Pump Management Support	Recommended Type of Pump(s)*
	loss. Use two separate weights taken at least 8 weeks apart.	of the underlying issue will dictate whether the use of a pump is a short-term or long-term intervention.	
Weak or ineffective suck (603)	A weak or ineffective suck in infants is characterized by the infant's inability to create a strong enough vacuum to extract and swallow milk efficiently during breastfeeding. This issue can stem from various causes, including prematurity, neurological challenges, muscle tone problems, or anatomical anomalies like tongue-tie. It can lead to inadequate nutritional intake.	In situations where there is a weak or ineffective suck, it is likely that milk is not being sufficiently removed to generate or maintain an adequate supply. Therefore, a pump may be necessary to complement the limited milk removal. Consequently, a CPA/DBE may determine that issuing a pump is essential to establish and maintain milk supply while infant's suckling issue is being addressed and resolved. Depending on the underlying cause of the infant's suckling issue, the need for a pump may be either short-term or long-term.	Single or Multi-User Electric Pump

^{*}The type of pump is a recommendation is general guidance based on the likely stage of lactation, degree of pump dependency, and duration of need based on the identified reason. Importantly, as stated in Chapter 9, Section 6, "However, it is important to note that the type of pump recommended may be adjusted following a discussion with the breastfeeding mother to better suit her specific needs and comfort level."

^{**} The decision to issue a pump based on parental request requires careful consideration by the CPA/DBE and should be documented in the care plan. Factors to consider include the availability of pump resources at the local agency, access to quality pumps from other sources, the parent's willingness to address any identified issues (such as pain), and the expected positive impact of the pump on the parent's breastfeeding experience. North Carolina WIC does not have the resources to provide a pump based on parental preference when an underlying identified etiology is not apparent.

(Blank Page)

Indications for Use Indications For Medical Necessity For Supplementation

The status of the infant requiring supplementation should be determined by a healthcare provider and/or WIC designated breastfeeding expert and any decisions should be made on a case-by-base basis for the indications outlined in the table below. The indication for supplementation is diagnosed by the participant's healthcare provider and documented by a clinical assessment or laboratory evidence. The below chart is for term infants.

The following is the preferred order to consider when there are indications for supplementation:

- 1. Expressed breast milk
- 2. Human donor milk
- 3. Infant formula

Definitions:

Supplementary feedings: Additional fluids provided to a breastfed infant before 6 months (recommended duration of exclusive breastfeeding). These fluids may include donor human milk, infant formula, or other breast milk substitutes (e.g., glucose water).

Term infant: In this protocol "term infant" also includes early-term infants (gestational age 37–38 6/7 weeks).

Hypoglycemia: condition in which your blood sugar (glucose) level is lower than normal.

Hyperbilirubinemia: Higher-than-normal amount of bilirubin in the blood. Bilirubin is a substance formed when red blood cells break down. Also known as jaundice.

WIC Category	Indications for Supplementation	Clinical or Laboratory Evidence
Infant	Asymptomatic hypoglycemia	 Laboratory blood glucose measurement and clinical assessment by healthcare provider
		 Clinical assessment of dehydration documented by healthcare provider
	Inadequate milk intake	 Clinical assessment to determine weight loss greater than 8-10% when feeding is not going well
		 Delayed bowel movements: Fewer than four (4) stools on day four (4) of life or Continued meconium stools on day five (5)

	Hyperbilirubinemia (Jaundice)	 Poor breast milk intake despite intervention Laboratory bilirubin measurement and clinical assessment by healthcare provider 					
	Inborn error of metabolism (e.g. galactosemia)	 Laboratory measurement in birthing facility and/or healthcare provider office 					
Breastfeeding Woman	Delayed onset of stage II of lactation (secretory activation)	 Phase II of milk (transitional milk) delayed 3-5 days (72-120 hours) Inadequate intake by infant 					
	Primary glandular insufficiency	 Clinical assessment by healthcare provider to show abnormal breast shap poor breast growth during pregnancy, minimal indications of secretory activation 					
	Breast pathology or prior breast surgery	 Clinical assessment by healthcare provider to show poor milk production 					
	Certain Medications	 Clinical assessment by healthcare provider to determine medication and breastfeeding compatibility 					
	Temporary separation without breast milk available	 Clinical assessment by healthcare provider 					
	Intolerable pain during feedings unrelieved by intervention	 Clinical assessment by healthcare provider 					

Indications for Use Indications For Silicone Nipple Shield

Definition. A nipple shield is a flexible silicone nipple worn over the lactating parent's nipple during a feeding. Nipple shields allow for stimulation to the nipple and areola. This device should be considered a short-term solution and should be used under the guidance of a WIC designated breastfeeding expert (DBE).

Nipple shields should be used only after other methods to achieve successful breastfeeding have been attempted. Rarely are nipple shields appropriate in the first 24 hours of attempting breastfeeding. Nipple shields may be provided after client instruction is given, a breastfeeding assessment to include observation of a feeding session at the breast is complete, and a follow-up plan is made prior to client leaving the local agency.

Indications for use of nipple shield include:

- A. Latch difficulty:
 - a. Nipple anomalies (flat, inverted)
 - b. Nipple pain and damage
 - c. Mismatch between small infant mouth and large nipples
 - d. Artificial nipple preference (bottle, pacifiers)
 - e. To transition and infant from bottle to breast
 - f. Infant with weak, disorganized or dysfunctional suck (preterm, neurological problems)
 - g. Infant with high or low muscle tone
 - h. Overactive milk ejection reflex or overproduction of milk
 - i. Tongue tie
- B. Infant oral cavity issues:
 - a. Cleft palate
 - b. Bubble palate
 - c. Lack of fat pads (preterm, small for gestational age)
 - d. Recessed jaw
- C. Infant with upper airway issues:
 - a. Tracheomalacia
 - b. Laryngomalacia
- D. Other potential indications, when all other interventions have been unsuccessful (i.e. adjust latch and position), include:
 - a. Participant has sore nipples
 - b. Participant has damaged nipples
 - c. Painful latch

(Blank Page)

Staff Competency Checklist for Breastfeeding Supplies Issuance

WIC staff who issue breastfeeding supplies must complete each training requirement outlined below.

When documentation is available for the	raining completion, it mu	ist be included with the checklist.
WIC Staff Name:	Role	e:
Local Agency Name:		
Required Training	Date Completed	Documentation
Breastfeeding Supplies Competency Training Unit 1: Milk Expression	•	☐ Certificate
Breastfeeding Supplies Competency Training Unit 2: Hand Expression		☐ Certificate
Single User Electric Pump Ameda Mya Joy Training		☐ Certificate
Single User Electric Pump Medela Pump In Style with Max Flow		No documentation available
Local Agency Protocols and Breastfeeding Supplies		☐ Agenda ☐ Sign-in Sheet
Crossroads Resources Breast Pump Issuance		No documentation available
Crossroads Resources Breast Pump Return in Crossroads		No documentation available
Crossroads Resources Breastfeeding Supplies		No documentation available

Local Agency Protocols and Breastfeeding Supplies Agenda

This agenda provides a list of all required topics for issuance of breastfeeding supplies pertaining to local agency protocols.

Trainer:			
Date:			

Agenda Topics

- Purpose, use, demonstration, and cleaning of:
 - Manual pumps
 - o Multi-user pumps
- Inventory
 - o Physical location
 - o Access
 - o Storage requirements
 - o Organization
 - o Quarterly physical inventory
- Multi-User Pumps
 - o Intake
 - Cleaning
 - o Follow-up
 - o Overdue multi-user pumps
- Documentation
 - Crossroads
 - Issuance
 - Follow-up
 - Issuance
 - Overdue Pump
 - Return
 - Cleaning
 - Reconciling of inventory
 - Broken, Surplused, Out for Maintenance Pump
 - o Overdue Multi-User Pumps
 - Reminder prior to pump return
 - Overdue pump contact
 - Certified mail

Multi-User Pump Cleaning Log

Each local agency for each clinic (including satellite operation and mobile sites) should maintain a cleaning log to document the cleaning of each returned multi-user pump.

Clinic Name:

Local Agency Name:

Staff Name														
Clean Date														
Return Date														
Serial Number														
Manufacturer/Description	☐ Ameda Elite ☐ Medela Lactina	☐ Medela Lactina PLUS☐ Medela Symphony	☐ Ameda Elite ☐ Medela Lactina	☐ Medela Lactina PLUS ☐ Medela Symphony	Ameda Elite	☐ Medela Lactina ☐ Medela Lactina □ DI IIS	☐ Medela Symphony	☐ Ameda Elite	 □ Medela Lactina □ Medela Lactina PLUS 	☐ Medela Symphony	☐ Ameda Elite	☐ Medela Lactina	☐ Medela Lactina PLUS	☐ Medela Symphony

Page 2 of 2

(Blank Page)

<Enter Local Agency Letterhead Here>

Hello <Enter Participant Name>,

Congratulations on your baby. You have done such a wonderful job to care for your baby including providing your baby with your breast milk. Breastfeeding provides benefits to the parent, baby, and the community. We applaud your efforts to provide breastmilk.

Our records show that as part of your breastfeeding journey the **Enter Local Agency and Clinic Name** loaned you a multi-user breast pump. The multi-user pump is **Enter manufacturer and model name** and the following serial number **Enter Serial Number** can be found on the multi-user pump.

The multi-user pump was due back to the WIC clinic on Click or tap to enter a date.

The multi-user pump is now overdue, and the WIC Program requires the return on the breast pump as soon as possible, so that it may be issued to another breastfeeding family who needs it. Many North Carolina families depend on the WIC Program as a source of breastfeeding support including the availability of breast pumps. There are many families who have sick babies where the parent's milk is lifesaving, and they require a breast pump to provide their milk.

In order for the WIC Program to keep supporting families in need, please return the loaned multi-user pump to <Enter Local Agency Clinic Name> at <Enter Street Address and City Name>. Our clinic is open <Enter days and hours of operation>. If these days and times conflict with your schedule, please call or text <Enter name and number> to schedule alternative options for return of the multi-user pump.

If you still require use of the multi-user pump, please contact the name and number above to discuss a pump extension.

Thank you for allowing the WIC Program to be part of your breastfeeding journey. We look forward to hearing from you.

Sincerely,

<Staff Name>

Page 2 of 2

(Blank Page)

Peer Counselor Scope of Practice

A peer counselor provides basic breastfeeding information, encouragement and support to WIC participants and performs within the peer counselor scope of practice.

Perform in a professional manner in all aspects of the peer counselor role.

- Respect the participant's privacy, dignity and confidentiality.
- Respect and respond sensitively to cultural attitudes and practices of participants and the community.
- Work within the policies and procedures of the WIC program.
- Maintain records according to legal requirements and ethical practices.
- Recognize when assistance is needed and consult with the supervisor, Breastfeeding Coordinator and/or Peer Counselor Program Manager and WIC Designated Breastfeeding Expert (DBE).
- Identify situations outside the Scope of Practice and refer as appropriate in a timely manner.
- Yield to the DBE for situations out of breastfeeding peer counselor Scope of Practice.
- Acquire ongoing breastfeeding education to maintain and build knowledge and skills within Scope of Practice.

Encourage and support participants to breastfeed.

- Use participant-focused communication techniques to best meet participant needs.
- Help participants identify the support available to them and educate family members.
- Help women identify their breastfeeding concerns, barriers, and solutions.
- Teach the reasons to breastfeed and the risks of not breastfeeding.
- Teach the importance of exclusive breastfeeding in the early weeks.
- Teach participants about the WIC food packages for breastfeeding mothers.
- Assist in infant feeding classes and peer support groups.
- Be available to WIC participants outside of usual clinic hours and outside of the clinic environment.
- Refer mothers to resources for support.
- Promote breastfeeding in the community, workplace, and health care system.
- Support breastfeeding participants from pregnancy through growth spurts, introducing solid foods, and weaning.

Teach basic breastfeeding to participants and help them when difficulties occur.

- Teach basic, evidence-based techniques that help ensure a successful start in breastfeeding, including milk production, skin-to-skin care, positioning and latch, and milk expression and storage.
- Identify signs of the normal course of breastfeeding, including breastfeeding frequency and duration, infant feeding cues, and normal infant weight gain and stooling patterns.
- Provide anticipatory guidance to help prevent the occurrence of problems.

- Provide guidance to mothers regarding non-evidence-based breastfeeding information they receive.
- Help mothers plan for a return to work/school that supports the continuation of breastfeeding.
- Provide basic and timely problem-solving and support.
- Yield mothers experiencing difficulties to the WIC designated breastfeeding expert.

Peer Counselors should not address non-breastfeeding questions. When a relationship is built with new moms, they begin to trust the peer counselor to provide information and solutions for other aspects of their lives such as dealing with growth and developmental behaviors of their children, relationship issues, personal crises, and breastfeeding challenges that are beyond the scope of practice of the peer counselor. Burnout can easily occur when peer counselors try to take on more than their role or more than they are capable of managing.

Adapted from Scope of Practice for Peer Counselors materials from Michigan, California and Virginia WIC.

Peer Counselor When to Yield

When peer counselors identify any of the following problems or situations, they must immediately consult their WIC Designated Breastfeeding Expert (DBE) to discuss the best plan for supporting the mother and infant. The peer counselor will continue to provide support while the DBE or medical expert is addressing the issue, unless the supervisor or peer counselor determines that it is best to discontinue peer support.

Pregnancy Issues the Mother Reports

- 1. Spotting or bleeding
- 2. Excessive vomiting or nausea
- 3. Swelling
- 4. Contractions, suggesting premature labor
- 5. Baby stops moving
- 6. Other troublesome medical situations

Baby Issues

- 1. Baby is born preterm or low birth weight
- 2. Baby is sick
- 3. Baby has fewer than 6 wet diapers and 3 stools per 24 hours in the first month after the baby is 4 days old
- 4. Baby fails to gain weight or gains weight slowly:
 - Baby loses more than 7% of birth weight
 - Birth weight is not regained by 2 weeks postpartum
 - Weight gain is less than 4.5 ounces per week
- 5. Baby has difficulty latching or remaining latched after several attempts
- 6. Baby appears unhappy at the breast or refuses to breastfeed
- 7. Baby is still hungry after feedings despite increased frequency and duration of breastfeeding
- 8. Breastfeeding typically last more than 45 minutes
- 9. Baby has signs of jaundice
- 10. Baby has a congenital defect such as cleft lip/palate or Down Syndrome
- 11. Baby has restricted tongue movement from a tight frenulum

Mother Concerns

- 1. Mother has engorgement or plugged ducts that do not resolve with basic suggestions after 24 hours
- 1. Mother has a fever (suggesting possible mastitis or abscess)
- 2. Mother has nipple discomfort that does not improve with basic suggestions after 24 hours

- 3. Mother is supplementing with formula before the baby is 1 month old and wants to increase her milk production or reduce/eliminate formula supplements
- 4. Mother has been formula feeding the baby since birth and now wants to breastfeed
- 5. Mother is exclusively pumping her milk and now wants to put her baby to breast
- 6. Mother wants to induce lactation or relactate after discontinuing breastfeeding (e.g., she desires to breastfeed an adopted baby)
- 7. Mother is breastfeeding more than one baby
- 8. Mother wants to breastfeed but has been advised NOT to by her HCP
- 9. Mother finds a lump in her breast

Illness in Mother or Baby

- 1. Mother and/or baby have symptoms of thrush/yeast infection
- 2. Mother or baby are vomiting or have diarrhea
- 3. Mother or baby are hospitalized
- 4. Mother has symptoms of a breast infection (such as mastitis or abscess)
- 5. Mother has a physical disability
- 6. Mother or baby has a chronic or acute illness such as:
 - Hepatitis B or C, tuberculosis, CMV, or chicken pox
 - Renal, liver, intestinal, heart problems, or cystic fibrosis
 - Metabolic disorder such as diabetes mellitus
 - Hormonal concerns such as Polycystic Ovary Syndrome or thyroid dysfunctions
- 7. Mother has been diagnosed with HIV/AIDS

Other Medical Situations

- 1. Mother has been prescribed medications that have not been approved for breastfeeding by current established authorities such as the AAP or Lactmed
- 2. Mother has prior breast surgery (breast implants, breast reduction, biopsy, breast cancer), chest surgery, or trauma
- 3. Mother has had gastric bypass surgery

Nutrition

- 1. Mother has nutrition questions
- 2. Mother is nutritionally at risk for underweight, has bulimia or anorexia
- 3. Mother has food insecurity

Social

- 1. Mother reports concerns of depression
- 2. Physical abuse of the mother or another family member is reported or suspected

3. Mother reports use of alcohol or street drugs (such as heroin, marijuana, meth, cocaine, etc.)

Other

- 1. Mother or baby have any other medical problems that are beyond the normal course of breastfeeding and therefore are outside the peer counselor scope of practice
- 2. Mother feels there is a problem that needs a referral
- 3. Peer counselor feels there is a situation that needs to be addressed by a lactation expert
- 4. Mother is not following suggestions given by the peer counselor

Adapted from the Minnesota WIC Program, "Yield List"

North Carolina WIC Breastfeeding Peer Counseling Program **Welcome Letter**

Participant Name:	
	eted or Actual Delivery Date:

Welcome to the WIC Breastfeeding Peer Counseling Program! We are excited to support you on your breastfeeding journey. Our goal is to help you succeed in meeting your feeding goals and we are here to help every step of the way.

As part of the breastfeeding peer counseling program, your peer counselor will:

- Contact you during pregnancy and soon after your baby arrives.
- Be available to help you with breastfeeding.
- Connect you to lactation experts or healthcare providers if needed.
- Help you:
 - Get a good start with breastfeeding.
 - o Learn how to make plenty of milk for your baby.
 - o Feel comfortable breastfeeding anywhere you wish.
 - o Find the right breastfeeding support for you.
 - Work through any breastfeeding concerns.
 - Continue breastfeeding when you return to work or school, if you want to.

To make the most of the breastfeeding peer counseling program, please:

- Share your needs and questions with your peer counselor during pregnancy and after your baby is born.
- Inform the peer counselor if your address or phone number changes.
- Let us know your preferred method of contact.

By signing below, you agree to join the Breastfeeding Peer Counseling Program. A peer counselor will be in touch with you throughout your breastfeeding journey to provide support when you need it most. You can opt out of this program anytime you want, and it will not affect your WIC benefits or eligibility.

Participant Signature:	Date:		
Phone Number:	_ Alternate Phone Number (optional):		
Email Address:			
Contact Preference: ☐ Telephone ☐ Text Mess	age □ Email □ Videoconference □ Other		
Peer Counselor Contact Information: We are here to support you and answer any questions that may arise about breastfeeding.			
Your peer counselor is:	You can reach her at:		
For WIC Staff Use: I have provided the WIC participant with an overview	v of the Breastfeeding Peer Counseling Program and collected the		

necessary information for them to begin receiving program services.

WIC Staff Signature: Date:

Created 07.11.2024 This institution is an equal opportunity provider. White Copy-Local Agency Yellow Copy-Participant

Programa de asesoramiento entre pares sobre lactancia materna WIC de Carolina del Norte Carta de Bienvenida

Nombre del participante:	
ID de familia:	Fecha de entrega prevista o real:

¡Bienvenidos al Programa de Asesoramiento entre Pares sobre Lactancia Materna de WIC! Estamos encantados de apoyarte en tu camino hacia la lactancia materna. Nuestro objetivo es ayudarte a tener éxito en el cumplimiento de tus objetivos de alimentación y estamos aquí para ayudarte en cada paso del camino.

Como parte del programa de asesoramiento entre pares sobre la lactancia materna, tu consejera entre pares:

- Se conectará contigo durante el embarazo y poco después de que llegue tu bebé.
- Estará disponible para ayudarte con la lactancia materna.
- Te conectará con expertos en lactancia o proveedores de atención médica si es necesario.
- Te ayudará:
 - o Comenzar bien con la lactancia materna.
 - o Aprender a hacer mucha leche para tu bebé.
 - o Sentirte cómoda amamantando en cualquier lugar que desees.
 - o Encontrar el apoyo de lactancia adecuado para ti.
 - o Resolver cualquier inquietud sobre la lactancia materna.
 - o Continuar amamantando cuando regreses al trabajo o a la escuela, si lo deseas.

Para aprovechar al máximo el programa de asesoramiento entre pares sobre la lactancia materna, por favor:

- Comparte tus necesidades y preguntas con tu consejera durante el embarazo y después de que nazca tu bebé.
- Informa a la consejera de pares si tu dirección o número de teléfono cambia.
- Indícanos cuál es tu método de contacto preferido.

Al firmar a continuación, aceptas unirte al Programa de Asesoramiento entre Pares sobre la Lactancia Materna. Una consejera de pares se pondrá en contacto contigo a lo largo del proceso de lactancia para brindarte apoyo cuando más lo necesites. Puedes optar por no participar en este programa cuando lo desees y no afectará tus beneficios de WIC ni tu elegibilidad.

Firma del participante:	Fecha:	
Número de teléfono:	Número de teléfono alternativo (opo	cional):
Correo electrónico :	Preferencia de contacto:	Teléfono Mensaje de texto
	Correo electrónico Videocon	ferencia 🗌 Otro
Información de contacto de la consejer Estamos aquí para apoyarte y responder a Tu consejera entre pares es:	a cualquier pregunta que pueda surgir sol	
Para uso del personal de WIC: He proporcionado a la participante de WIC ur Lactancia Materna y he obtenido la informaci		
Firma del personal de WIC:	Fecha:	
Creado el 07.11.2024 Esta institución es un p	roveedor de igualdad de oportunidades.	Agencia local de copia blanc Participante de copia amarill

NC WIC Program Manual

Peer Counselor Monthly Report

Directions: This report is a tool for documenting the monthly activities of peer counselors.

Peer Counselor: Enter the total number of contacts completed for the month, as well as caseload count, enrollment, and any yields made.

PCPM: Print the "Monthly Breastfeeding Activities Report" from the Crossroads system and attach it to this report. The combined information will be used to assess and report on the monthly activities of each PC and the utilization of BFPC program services.

Peer Counselor Name: _____

Monthly Contacts		
Contact Type	Total per month	
Attempts		
Initial Prenatal		
Second Prenatal		
Week 1		
Postpartum*		
Week 2		
Postpartum		
Week 3		
Postpartum		
Week 4		
Postpartum		
Follow-up		
Non-enrolled		

Month/Year: _____

Caseload Management			
Caseload Count	Total	Prenatal	Breastfeeding
Overall Caseload			
Active Participants			

Enrollment			
New			
Declined			
Terminated			
Yields made to CPA/DBE:			

^{* 2} contacts required between delivery and 1 week post-delivery.

List any additional Peer Counseling program activities you did this month:	
List anything you need from your PCPM:	
Other comments:	

Rev. 05/2024

Please let us know if the breastfeeding hese questions.	g peer counselor program was helpful to you by answerin
Гoday's Date:	_
1. Did your peer counselor help you de	ecide to breastfeed? o Yes o No
2. How long did you breastfeed this ba	aby?days/weeks/months
	aby as long as you wanted to? o Yes o N
Comments	when you needed help? o Yes o No
5. Would you encourage other women	to breastfeed? o Yes o N
5. How would you describe the breastf o Very helpful o Helpful o S	feeding peer counselor program? Somewhat helpful o Not helpful o No comment
	ut this program?
3. Would you refer other women to the	e breastfeeding peer counselor program? o Yes o No
	prove this program? o Yes o N
10. Would you be interested in becomi f yes, please let your peer counselor k	ing a breastfeeding peer counselor? o Yes o No
Your Peer Counselor's Name: Comments	
Thank you for using th	ne breastfeeding peer counselor program.

Programa de Consejeras de Lactancia

Encuesta de Satisfacción del Cliente (Ejemplo)		
Por favor déjenos saber si el programa de consejeras de lactancia le fue beneficioso, conteste las siguientes		
preguntas:		
Fecha:		
I. ¿La consejera de lactancia le ayudó a decidirse a amamantar a su bebé? o Sí o No		
2. ¿Por cuánto tiempo amamantó a su bebé? días/semanas/meses		
3. ¿Pudo usted amamantar a su bebé todo el tiempo que usted deseó? o Sí o No		
Si contesto no, ¿por qué?		
4. ¿La consejera de lactancia estuvo disponible cuando usted necesitó ayuda? o Sí o No		
Comentarios	_	
5. ¿Animaría a otras mujeres a que amamantaran a sus bebés? o Sí o No	_	
6. ¿Cómo describiría el programa de consejeras de lactancia?		
o Muy útil o Útil o Con alguna utilidad o Nada útil o No tengo comentario		
7. ¿Cuál fue la parte de más útil de este programa?	_	
	_	
3. ¿Recomendaría a otras mujeres al programa de consejeras de lactancia? o Sí o No		
9. ¿Tiene alguna sugerencia para mejorar este programa? o Sí o No		
De responder "sí", explique:		
10. ¿Le interesaría convertirse en una consejera de lactancia? o Sí o No		
De tener interés, informe a su consejera de lactancia.		
Nombre de su consejera de lactancia:		
Comentarios		
Le agradecemos que utilice el programa de consejeras de lactancia.		
de agradecentos que atince el programa de consejeras de lactancia.		

Chapter 10 Caseload Management

Table of Contents

Local agencies should actively implement strategies to maintain or increase caseload. It is the responsibility of all WIC staff, regardless of their role in the clinic, to engage in outreach activities that can extend the reach and effectiveness of the WIC Program. The purpose of this chapter is to provide policy and guidance on managing caseload, understanding barriers to participation, conducting outreach activities, creating referral agreements; developing an outreach plan and documenting outreach efforts.

	aseload Management
•	1 articipation
•	Caseload Management Strategies
Section 2. I	Participant Retention5
-	Eliminating Barriers to Participation
•	
Section 3. C	Outreach9
-	Purpose of Outreach
-	
	m 10 1
•	
Section 4. A	Annual Media Release
	Requirements of the Annual Media Release
•	
Section 5. I	Local Agency Retention and Outreach Plan15
-	Local Agency Retention and Outreach Plan Components
•	
Attachmen	t <u>s</u>
Attachment	

Attachment 2. Outreach Activity Guide for Local Agencies

Attachment 3. Social Media

Attachment 4. WIC Outreach: Guidelines for Building Media Relations Attachment 5. WIC Program Retention and Outreach Plan Template

Attachment 6. WIC Program Outreach Activity Log

Required Local Agency Written Policies And Procedures

■ Local agencies must have a written Local Agency Retention and Outreach Plan to build caseload and improve delivery of service, including the agency's plans to target services to the highest priority groups. (Section 5, page 15 and Attachments 5 and 6)

NC WIC Program Manual

Caseload Management

Caseload management involves using the tools and resources available to make decisions that maintain and grow caseload. Caseload management evaluates program operations that are aimed at retaining those participants already enrolled in the program, encouraging active participation, and reaching new families and participants.

Caseload reflects the average participation over time. Caseload allocation to local agencies is made by CNSS annually by examining participation rates. Local agencies are required to maintain active participation in the WIC Program, which is at least 97% of the base caseload.

Participation

Active participation means the sum of:

- (1) The number of persons who received supplemental foods or food instruments during the reporting period;
- (2) The number of infants who did not receive supplemental foods or food instruments but whose breastfeeding mother received supplemental foods or food instruments during the report period; and
- (3) The number of breastfeeding women who did not receive supplemental foods or food instruments but whose infant received supplemental foods or food instruments during the report period.

Participation is tracked and monitored monthly. Funding may be reduced if the average monthly participation falls below 97% of the base caseload. Likewise, additional funding may be provided to the local agency if the average monthly participation rises above 100% of the base caseload assignment, at which time the base caseload assignment will also increase through the issuance of an Agreement Addendum Revision.

■ Caseload Management Strategies

All staff in the local agency should be involved in caseload management. Strategies used to manage caseload include:

- Monitor trends in participation: Not only is it important to track for the current year, but local agencies should track their participation from year to year.
- Monitor changes in participant characteristics: Changes in participant category and race and ethnicity should be identified to guide recruitment and retention efforts.
- ▶ Evaluate the local agency's appointment schedule: Evaluating local agency clinic appointment characteristics may provide information useful in making decisions that will impact participation.
- ▶ Monitor No-show Rates: No-show rate is the percentage of applicants and participants that failed to attend their WIC appointment scheduled in Crossroads. No-show rates do not

include walk-ins. Staff should utilize the no-show rates displayed on the master calendar and/or the *Participant Appointment Show Rate Report* in Crossroads to monitor no-show rates monthly. Local agency staff must evaluate current practices and implement strategies to reduce no-show rates. These strategies may include, but are not limited to:

- Appointment reminders via telephone, email or text to participants prior to their scheduled appointments.
- Call, email, text participants to reschedule missed appointments after their missed appointment.
- Routinely send optional notices in the mail in addition to notifications required by WIC program policy (refer to Chapter 6D).
- Survey participants to assess reasons for missed appointments.
- Implement a more flexible appointment process like open-access or same-day scheduling.
- Schedule extra appointments to account for no-shows.
- ▶ Utilize Crossroads Reports: Use Crossroads reports to assess caseload trends and develop strategies to increase participation. The following reports may be helpful in managing caseload:
 - Total Participation by Category and Priority
 - Participation by Category, Priority, and Age for Children
 - Participation Report by Race-Ethnicity
 - Summary of Actions Due Listing
 - Participants Who Fail to Pick Up Benefits
 - Issuance Due Report
 - Participant Appointment Show Rate Report
 - Initial Certification Appointments Made Outside of Processing Standards
 - Daily Appointments to be Rescheduled
- ▶ Utilize Additional Community Data: Use community demographic data to target outreach efforts to potentially eligible groups in the local community and to determine how well the agency is serving the WIC-eligible population in the community. The following data may be helpful in managing caseload:
 - WIC Agreement Addenda Data by Process Outcome Objectives
 - Population at Risk Reports
 - Community Health Assessment Data
 - Reports available through reputable sources like: The State Center for Health Statistics, US Census, USDA's Economic Research Service
- Assess Clinic Environment and Flow: Use clinic observation tools to assess the local clinic environment to ensure that all applicants and participants have a more positive and welcoming experience. Identify ways to create a clinic environment that is participant-centered. Evaluate wait times and clinic flow efficiency and look for areas that need improvement or change.

- ▶ Evaluate Participant Access to and Satisfaction of WIC Services: Utilize customer surveys to collect information identifying barriers or potential barriers to participation. Local agencies should make every effort to reduce barriers when possible.
- ▶ Strategically Plan Retention and Outreach Activities: Local agencies must develop an outreach plan that involves all staff with the intention of building and sustaining caseload and improving service delivery.

Participant Retention

■ Eliminating Barriers To Participation

WIC Programs should actively assess and work to eliminate any potential barriers to program participation. Local agencies should review their procedures, survey current participants, identify any potential barriers to participation, and work toward solutions to eliminate or reduce these barriers. Local agencies should take steps to ensure participants do not have excessive wait times and provide appointment times for participants who work or are in school. The table below outlines some common barriers to participation and offers approaches to resolving them.

Detected Devices	Possible Solutions to Reducing Regions
Potential Barriers	Possible Solutions to Reducing Barriers
Inconvenient appointment times and/or limited hours of operation	 Offer lunch time, evening, and/or weekend clinic hours. Offer remote services over the telephone or with videoconferencing as possible and appropriate. Recommend that participants assign a Parent/Guardian 2 and/or Caretaker to complete WIC services. Recommend that participants assign proxies to attend Nutrition Education and Food Benefit Issuance appointments. Offer online nutrition education and remote issuance options for low risk nutrition education.
Difficulty keeping appointments	 Accommodate walk-in applicants and participants, when possible. Coordinate appointments with other family members. Coordinate appointments with other clinics, when possible. Ensure participants do not have excessively long appointments. Offer remote services over the telephone or with videoconferencing as possible and appropriate. Consider "Open Access" appointment scheduling. Routinely provide appointment reminders. Survey participants to determine why they do not keep appointments to better understand barriers.
Transportation difficulties	 Establish satellite sites. Recommend that participants assign Parent/Guardian 2 and/or Caretaker to complete WIC services. Recommend that participants assign proxies to attend Nutrition Education and Food Benefit Issuance appointments. Offer remote services over the telephone or with videoconferencing as possible and appropriate.

	Schedule appointments to facilitate transportation	
	arrangements for individual.	
	 Work with participants' schedule to accommodate their 	
	needs.	
	 Offer online nutrition education and remote issuance 	
T an an a sa h anni ana	options for participants. Recruit bilingual staff (add preference for bilingual	
Language barriers	recorder changean starr (and protorones for changean	
	qualification to all job postings).	
	Include commonly spoken languages on clinic signage.	
	Offer staff training in cultural competence.	
	Support staff efforts to learn/improve non-native	
	language skills.	
	Utilize language lines when interpreters are not	
	available.	
Limited coordination of WIC	Schedule WIC clinic visits to coincide with prenatal,	
Program with other agencies	postpartum family planning, or well child clinic visits,	
	when possible.	
	 Use medical information from other sources when 	
	available, but do not require it.	
	 Coordinate nutrition education contacts. 	
	 Build a WIC Outreach Network (refer to Section 3) to 	
	better understand where coordination can be	
	strengthened and ensure staff from other agencies	
	encourage continued WIC participation.	
Negative WIC experience	• Ensure all staff are practicing good customer service.	
	 Provide staff training in customer service. 	
	 Utilize "Customer Satisfaction" surveys to determine 	
	areas that need improvement.	
	 Offer extended hours of service. 	
	 Review local agency policies to ensure policies place 	
	no undue barrier on the participant.	
	 Establish a child-friendly waiting room and clinic area. 	
	 Crosstrain staff to improve clinic flow. 	
	 Clearly explain WIC program policies to participants 	
	as needed.	
	 Educate participants about the WIC program benefits 	
	including what to expect during their certification	
	appointments.	

■ Expanding Certifications Outside Of The Local Agency

To increase access to WIC services, local agencies may consider expanding services to different parts of their county or to partnering agencies that serve WIC-eligible families. Conducting WIC services in partner agencies that serve WIC-eligible families like Head Start, hospitals, and Department of Social Services (DSS) expands the local agency's reach.

Prior to establishing procedures for certifying individuals outside of the local agency, staff must decide if it is an efficient and effective utilization of agency resources. When making this decision, staff should consider the following:

- ▶ Staffing: Does the local agency have enough staff to expand services?
- ▶ Equipment: Does the agency have the additional equipment needed?
- ▶ Cost: Is there additional cost associated with opening another site? And if so, is it in the agency's budget?
- ▶ Return: How many additional participants will you be able to serve? Is the site located in an agency that serves the WIC-eligible population?

Local agency staff should meet with staff in the identified partnering agency to discuss the proposal and its implementation.

Discussion topics must include:

- ▶ WIC Program integrity requirements
- ▶ Collection of medical and nutritional information
- ▶ Provision of program benefits (i.e., food benefit issuance, nutrition education and breastfeeding support)
- Space requirements
- Internet needs
- Confidentiality issues
- Liability issues
- Client access
- ▶ Roles and responsibilities of the staff of both agencies

WIC staff will need to complete an agreement or Memorandum of Understanding (MOU) between the agencies involved that describes how WIC services will be provided. The MOU must be approved in writing by the local agency's Regional Nutrition Consultant before any WIC Program services may be provided. Changes to any existing MOU must be reviewed and approved in writing by the local agency's Regional Nutrition Consultant. See Attachment 1 for a MOU template.

Additionally, before a local agency opens a new site, a New Site Request Form for each new site where WIC services will be performed must be submitted to the CNSS Customer Service Desk (CSD).

Outreach

Local agencies are responsible for conducting outreach activities within the respective community to promote and advertise the WIC Program. Such outreach activities ensure that potentially eligible individuals are aware of the WIC Program. Outreach involves a multi-layered approach and should be approached with considered intention. Please refer to Chapter 4, Section 1 for policies and requirements related to providing services to individuals with Limited English Proficiency (LEP) and persons with disabilities.

■ Purpose Of Outreach

The purpose of outreach is to:

- Increase program caseload,
- Increase public awareness of the benefits of the WIC Program,
- Reduce common misconceptions about eligibility,
- Inform potentially eligible persons and encourage participation in WIC,
- Educate health and social agencies about WIC eligibility criteria for participation and solicit referrals, and
- Encourage coordination between WIC and other health care providers and agencies to reduce barriers to participation.

■ Methods Of Outreach

- ▶ Publicize the availability of the WIC Program. This may include media-related activities like news releases, newspaper feature stories, public service announcements, and digital advertisements.
- ▶ Build a WIC Outreach Network. Connecting with community agencies, organizations, and businesses that serve the same population in the local community can lead to referral partnerships, increased visibility of the WIC Program and opportunities to educate the community about WIC benefits and eligibility. Agencies that may make up a WIC Outreach Network may include but are not limited to (See Attachment 2):
 - Employers of potentially eligible participants
 - Health and medical organizations
 - Hospitals, clinics, and physicians' offices
 - Community assistance and unemployment agencies
 - Social service agencies
 - Religious organizations/advocacy groups
 - Early education/childcare programs
 - Educational institutions

- Agencies serving homeless individuals
- Once the outreach network is established, local agencies should provide continual updates regarding the WIC Program to the agencies/organizations. This can be accomplished by routinely visiting the agency, through telephone contacts, sending personal update letters, and/or arranging to provide short presentations on the WIC Program at a staff meeting. Each agency/organization should be contacted at least once a year, and more often if a major change in the WIC Program occurs. Local agencies should maintain documentation of their WIC Outreach Network that includes the name of the organization, contact person and information, and description of connection made.
- ▶ Maintain a social media presence. Local agencies are encouraged to use social media to engage with WIC participants and eligible families. Local agencies should consult their local public affairs officer or designee for guidance on using social media to promote WIC. See Attachment 3.
- ▶ Community involvement. Participating in community events like health fairs, festivals, and coalitions increases the visibility of the WIC Program and provides the opportunity to educate the local community about WIC benefits and eligibility.

■ Targeted Outreach

WIC services should be targeted to those who would benefit the most from the program. Targeting services to the highest priority groups is particularly helpful in ensuring that those who will benefit most from the program receive WIC services if an agency initiates a wait list.

High priority populations include:

- ▶ Pregnant women, with emphasis on reaching and enrolling eligible women in the early months of pregnancy
- ▶ Breastfeeding women
- ▶ Infants and children in Foster Care, CPS or Child Welfare
- Migrant families
- ▶ Homeless families

■ Plan For Outreach

Local agencies must approach outreach with intention, which would include developing a plan that will guide their outreach efforts. Local agencies serving >97% of their base caseload are not exempt from developing an outreach plan and conducting outreach activities. Refer to WPM Chapter 10, Section 5 for details regarding the required Local Agency Retention and Outreach Plan.

■ Outreach Materials Developed By The Local Agency

Local agencies are encouraged to develop their own outreach materials that fit the needs of their community. Outreach materials developed by the local agency must contain the local agency's contact information and the nondiscrimination statement (see Chapter 5). Locally developed materials should reflect the culture, ethnicity, and languages of the community served. It is best practice to have local agency-developed materials reviewed by their RNC.

The Community Nutrition Services Section (CNSS) provides local agencies with a variety of outreach materials in English and Spanish. These materials are described on the CNSS website, https://www.ncdhhs.gov/divisions/child-and-family-well-being/community-nutrition-services-section/wic/staff/outreach. The outreach materials may be ordered using the CNSS requisition form. Most of the materials are customizable. Local agencies can customize these materials by including local agency contact information (phone number, address and local agency website). For one-sided printed materials, agencies can customize the blank side with information about clinic hours, promote walk-in or late clinics, and documentation needed to apply.

Annual Media Release

It is a program requirement that on an annual basis, each Local WIC Agency send a media release or general advertisement to relevant print, online and/or broadcast media.

■ Requirements of the Annual Media Release

The following information must be included in the annual media release:

- WIC eligibility criteria (See Chapter 6A, Section 1)
- Program benefits, including:
 - Nutrition education and counseling
 - Breastfeeding promotion and support
 - Referrals to other health and community resources
 - Healthy foods
- Physical address of the local agency
- The USDA nondiscrimination statement: See Chapter 4 for the complete statement and for proper use of the shortened statement when space prohibits use of the full statement.

■ Annual Media Release Examples

The following are examples of print, online, and broadcast media sources that may support local agency WIC Program outreach efforts.

- Print Media
 - newspapers, including weekly community papers
 - periodicals, including magazines published in the local area
 - community newsletters
 - trade association journals
- Online News Media
 - Online news sites
 - Online community newsletters
 - Online community pages
- Broadcast Media
 - radio stations, including community college and university radio stations
 - television stations, including network affiliated stations, Spanish stations, cableaccess stations, and community-access stations

■ Sample Press Release and WIC Advertisement

Refer to Attachment 4, Appendix A and B for a sample press release and an example of a WIC advertisement. Digital copies of the WIC advertisements in English and Spanish can be found on the Community Nutrition Services Section website: www.ncdhhs.gov/ncwic. Local

agencies can design their own WIC advertisements, but it must include all of the required elements.

■ Non-English Media Releases

If the local area has a substantial number of residents who speak a language other than English, translate the annual media release into the appropriate language(s).

■ Documentation Of The Annual Media Release

The local agency must maintain documentation of the annual media release which includes:

- A copy of the submitted and printed media release;
- A copy of a broadcast schedule for radio or television, or a printout/screen shot of an online advertisement/article.

■ Working With The Media

Refer to Attachment 4: Guidelines for Building Media Relations.

Local Agency Retention and Outreach Plan

Local agencies must develop an annual retention and outreach plan that involves all WIC staff to build and sustain caseload and improve delivery of service.

■ Local Agency Retention And Outreach Plan Components

Outreach is an active process, the Local Agency Retention and Outreach Plan should be continuously updated throughout the year, and available upon request. Refer to the template in Attachment 5.

- The purpose of the plan is to:
 - Inform high priority populations about the availability of program benefits.
 - Improve access to services and/or reducing barriers to participation.
 - Engage the community and increase program awareness.
 - Establish and/or maintain an outreach and/or referral network.
 - Improve customer service.
 - Advertise local agency WIC Program services including the Breastfeeding Peer Counseling Program.
 - Encourage continued program participation.
- Each local agency's Retention and Outreach Plan must include:
 - Goal(s): Identify agency specific priorities.
 - Identify the target audience: WIC category.
 - For highest priority groups, identify the specific local agency plans for retention and outreach.
 - For women and breastfeeding women as the target audience, identify the specific local agency plans for breastfeeding promotion and support.
 - Staff responsible: Name and position.
 - Method of outreach: Describe the strategies to be used, community partners to be engaged, and outreach tools/resources needed.
 - Place: Describe where the activity will take place.
 - Timeframe: Provide a timeframe for implementation and follow up.
 - Evaluation: Explain methods of evaluation.

■ Maintaining Documentation Of Retention And Outreach Activities

Local agencies must maintain documentation of all retention and outreach efforts including the who, what, when, and where for all activities and evaluation of the effort. Refer to Attachment 6: Outreach Log. Documentation should reflect the local agency's Retention and Outreach Plan. Documentation may include but is not limited to the following information:

▶ Print and Broadcast Media Releases (Required).

Retain a copy of all media releases (such as press releases, newspaper ads, radio and television public service announcements), including the following information:

- list of media organizations that received the release;
- a copy of the submitted media release;

- a copy of the printed or online media release with publication date(s); and
- a copy of the broadcast schedule for radio or television.

Establish and Maintain Collaborative Community Partnerships for Breastfeeding Promotion and Support (*Required*).

Establish and maintain collaborative partnerships for breastfeeding promotion and support within the community, particularly those that target or serve the WIC population. Partners could include local hospitals/birthing facilities, local breastfeeding coalitions, health care providers/systems, businesses, workplaces, faith-based organizations, schools and child care facilities. Maintain list of community partnerships and description of resources provided in the WIC Program Outreach Activity Log.

For a local agency that offers the Breastfeeding Peer Counseling Program (BFPC program), ensure relevant partners have knowledge and information on the BFPC program.

▶ Program Marketing Efforts (Print, Broadcast, Social Media and Public Advertising Campaigns.

These may include locally developed outreach materials and materials developed for public advertising campaigns: Retain copies of any materials the local agency has produced for outreach and public advertising (bus wraps, billboards, shopping carts, etc.). Describe the target audience and how these materials are used.

▶ Local Agency WIC Program Website.

Document changes made to the local agency's website to ensure it communicates current information and is participant friendly. Local agency WIC Program websites must include the full nondiscrimination statement or a link to it.

> Social Media.

Retain a copy of the local agency's plan to use social media including; who is responsible for maintaining the local WIC agency's social media marketing efforts and how your agency's social media presence is promoted and utilized.

▶ Caseload Management Strategies.

Describe procedures that are in place to track participation, facilitate continued program participation, and follow up with participants who miss appointments. Examples of these activities may include:

- appointment reminder calls;
- birthday card mailings;
- sending missed appointment letters to all missed appointments;
- evaluating appointment show rates; and
- managing the master calendar.

▶ Efforts to Build a WIC Outreach Network.

Maintain a list of agencies and organizations contacted for outreach. Describe agency staff's participation on community coalitions, advisory boards or in information sessions with potential partners.

▶ Community Outreach Activities that Increase Program Awareness.

Maintain a list of community events attended and describe how the WIC Program was represented and how efforts directed potential participants to apply for WIC.

▶ Efforts to Improve Customer Service and Increase Program Accessibility.

Describe any procedures in place to improve the participants' experience and accessibility to the program. Examples may include:

- new sites opened or being considered;
- assistance with transportation;
- extended hours of service; and
- staff training regarding customer service.

Established Referral Agreements.

Maintain a description of all referral agreements. Include the following information in the file for each referral agreements:

- name of group and their contact information;
- brief description of agreement, including copies of any Memorandum of Understandings (MOUs); and
- description of provisions to protect participant confidentiality.

Sample Memorandum of Understanding Template

Memorandum of Understanding

Between	
(Partner)	
and	
(Partner)	

This Memorandum of Understanding (MOU) sets the terms and understanding between the (partner) and the (partner) to (insert activity).

Background

(Why partnership is important)

Purpose

This MOU will (purpose/goals of partnership)

The above goals will be accomplished by undertaking the following activities: (List and describe the activities that are planned for the partnership and who will do what).

Reporting

(Record who will evaluate effectiveness and adherence to the agreement and when evaluation will happen)

Funding

(Specify that this MOU is not a commitment of funds)

Duration

This MOU is at-will and may be modified by mutual consent of authorized officials from (list partners). This MOU shall become effective upon signature by the authorized officials from the (list partners) and will remain in effect until modified or terminated by any one of the partners by mutual consent. In the absence of mutual agreement by the authorized officials from (list partners) this MOU shall end on (end date of partnership).

Civil Rights Assurances

All activities under this contract will be conducted in accordance with Title VI of the Civil Rights Act of 1964 (42 U.S.C.2000d et seq.), Title IX of the Education Amendments of 1972 (20 U.S.C. 1681 et seq.), Section 504 of the Rehabilitation Act of 1973 (29 U.S.C.794), Age Discrimination Act of 1975 (42 U.S.C. 6101 et seq.); Title II and Title III of the Americans with Disabilities Act (ADA) of 1990 as amended by the ADA Amendment Act of 2008 (42 U.S.C. 12131-12189) as implemented by Department of Justice regulations at (28 CFR Parts 35 and 36); Executive Order 13166, "Improving Access to Services for Persons with Limited English Proficiency." (August 11, 2000), all provisions required by the implementing regulations of the U.S. Department of Agriculture (7 CFR Part 15 et seq); and FNS directives and guidelines to the effect that no person shall, on the ground of race, color, national origin, age, sex (including gender identity and sexual orientation), or disability, be excluded from participation in, be denied the benefits of, or otherwise be subjected to discrimination under any program or activity for which Federal financial assistance is received for the administration of the WIC Program; and hereby gives assurances that it will immediately take measures necessary to effectuate this agreement. By providing this assurance, the contractor agrees to compile data, maintain records and submit records and reports as requested by the Community Nutrition Services Section to permit effective enforcement of the nondiscrimination laws, and to permit the Community Nutrition Services Section personnel during normal working hours to review and copy such records, books and accounts, access such facilities, and interview such personnel as needed to ascertain compliance with the non-discrimination laws. If there are any violations of this assurance, the Community Nutrition Services Section shall have the right to seek judicial enforcement of this assurance. This assurance is given in consideration of and for the purpose of obtaining any and all Federal financial assistance, grants, and loans of Federal funds, reimbursable expenditures, grant, or donation of Federal property and interest in property, the detail of Federal personnel, the sale and lease of, and the permission to use Federal property or interest in such property or the furnishing of services without consideration, or at a consideration that is reduced for the purpose of assisting the recipient, or any improvements made with Federal financial assistance extended to the Program applicant by USDA. This includes any Federal agreement, arrangement, or other contract that has as one of its purposes the provision of cash assistance for the purchase of food, and cash assistance for the purchase or rental of food service equipment or any other financial assistance extended in reliance on the representations and agreement made in this assurance. The contract may be renewed annually upon the mutual agreement of both parties. Any renewal shall be negotiated 30 days prior to the beginning of the contract period.

Contact Information

Partner name
Partner representative
Position
Address
Telephone
Fax
E-mail

Partner name	
Partner representative	
Position	
Address	
Telephone	
Fax	
E-mail	
_	
Date:	
(Partner signature)	
(Partner name, organization, position)	
_	
Date:	
(Partner signature)	
(Partner name, organization, position)	

Outreach Activity Guide for Local Agencies

The purpose of this guide is to provide local agencies with a variety of options for outreach activities. It is by no means a list of activities that local agencies *must* complete, but merely a broad list of ideas for outreach. Some activities may not be applicable to all individual local agencies. However, many of the ideas listed here may serve as a springboard for developing a local agency-specific outreach plan agency-specific outreach plan. As necessary, ensure information and materials are in languages the persons with LEP can understand and alternative formats that persons with disabilities can understand.

This checklist covers:

- Person-to-person outreach.
- Targeting specific groups, such as Head Start or Migrant organizations.
- Creating referral systems.
- Utilizing media.
- Increasing program accessibility.
- Potential partner organizations

Encourage person-to-person outreach.

- Ask participants to bring friends and family members who may qualify for WIC benefits. Provide written materials for them to give to a friend or relative.
- Host special contests like "Bring A Friend to WIC." The participant who refers the most eligible people to WIC in a specified time wins prizes that have been donated by local businesses.
- Hire WIC participants or volunteers to be outreach workers to recruit women from local communities.
- Remind participants of appointments ahead of time. Make special efforts to get women who missed appointments back, including making phone calls or mailing letters.

Target specific groups and families.

- Create targeted messages to include in the agency's annual media release. Target children to keep them on the program after one year of age.
- Create targeted messages for pregnant women to get them on the program as soon as possible.
- Seek out places where these target audiences may have a presence, such as churches, social
 services offices, doctor's offices, daycares, schools, and community organizations. Provide
 outreach material and training to staff for referral opportunities.

Create intra-agency referral systems.

• Ask local Medicaid staff if the local WIC agency may set up a table in their office once a

- week to make appointments while their clients wait. Provide literature for potential participants, as well as Medicaid staff. Then reciprocate; invite Medicaid staff to take applications at WIC offices.
- Care Management for At-Risk Children (CMARC), and Care Management for High-Risk Pregnant Women (CMHRP) workers routinely work with clients who may be WIC-eligible. Provide them with information and materials on WIC and discuss their role in getting potential eligible participants into WIC.
- Hold a brown bag or potluck lunch honoring staff in another department. Give a short presentation about WIC and thank them for working so closely with the local WIC agency.
- Provide an in-service or lunch and learn presentation on WIC to immunization staff, public health nurses, school lunch staff and/or school nurses, and community and migrant health workers.

Ask the medical community to refer.

- Meet with doctors who are Medicaid providers or manage large practices, such as obstetricians, pediatricians, and family practice physicians.
 - Explain the eligibility criteria, the benefits of the WIC Program, and how they can refer people to WIC.
 - Provide them with outreach materials and your agency's contact information.
- Share WIC information with childbirth educators, midwives, and maternity and childbirth centers.
- Ask local pharmacists to include WIC information with prenatal and Medicaid prescriptions.
- Talk about WIC with local hospital staff such as social workers, OB and emergency-room nurses and physicians, and administrators. Tell them about WIC and ask them to refer potential clients. Leave outreach materials with your address and telephone number. Some agencies perform in-hospital certifications to new mothers upon delivery.
- Talk with pediatricians, OB/GYN, and family practice physician's offices about the WIC Program. Provide WIC brochures, bookmarks, and WIC Program fact sheets so they can educate their clients about the WIC Program. Provide outreach posters to clinics. Use the sample outreach letter to physicians in your outreach efforts. Visit http://www.ncdhhs.gov/ncwic to utilize outreach resources.

Build community partnerships that include referral systems.

- Place a booth at a local store or shopping mall to explain WIC, who it serves, and how to make appointments. Ask permission from the store manager.
- Send information home with students who participate in the school lunch or summer feeding program.
- Create an in-school program for teen moms or develop a way to bring these young women to WIC regularly without missing school.
- Establish a relationship with local university and community college's student health services.
- Ask churches and other faith-based groups to spread the word about WIC. Make sure all churches in your area have WIC flyers or brochures for potential clients.

- Work with Head Start, childcare centers, Smart Start coalitions and other agencies that serve potential WIC applicants.
- Establish a WIC Growth Task Force for the community. Task Force members should include key leaders from the community who serve potential WIC clients, the medical community, and women who are WIC-eligible. Address infrastructure issues and better integration of community resources related to WIC growth.
- Join community coalitions or advisory boards in your community. Make known that you work for the WIC Program. Share information about WIC to let other board members know about the services the Program offers.
- Present WIC information to many different organizations, businesses, and clubs. Offer training to appropriate personnel to inform about WIC which includes a description of the WIC Program, eligibility criteria, the location of local agency and outlying sites (including addresses and telephone numbers), USDA Nondiscrimination Statement, and a contact person.
- Send thank-you notes to all who refer potential clients to WIC. Let them know they are performing an important community service.
- Talk to your public affairs officer about utilizing social media. Establish a Facebook page or Twitter account for your agency. Reach out to different social service organizations on these social media sites. Their participants may be potential participants for your program. Try to update or post to the social media site one time per week.

Produce print and broadcast media pieces.

- Put posters, flyers, or brochures where participants will be. Consider grocery stores, laundromats, childcare centers, resale and thrift shops, maternity shops, church fellowship halls, university student centers and employment offices. Please refer to Chapter 4 in the WIC Program Manual for information about the required non-discrimination statement.
- Use bus cards that travel targeted routes or billboards. They have worked well in many locations.
- Ask local newspapers, television, local cable access stations, and radio stations to play public service announcements and cover stories about your clinics. Get the WIC story in the news. If you expand your hours, open a Saturday clinic, or hire new staff, let people know. Emphasize that WIC is a nutrition program for working families! Make your clinics accessible to working families. Please refer to WIC Program Manual Chapter 10, Attachment 2 for more information about working with the media.

Make WIC user friendly and accessible.

- Provide waiting room toys or activities for children. Ensure a routine for cleaning the toys and the area where toys are kept.
- Minimize waiting time to get an appointment and during clinic visits.
- Encourage staff to attend customer service training at local community colleges
- Ask clients, "What time works best for you?" when scheduling return appointments
- Provide extended hours during lunch, the evening, early morning, or on the weekend.
- Increase the number of sites that offer WIC services.

- Recommend that participants use proxies to pick up food benefits.
- Refer participants to transportation resources.

Organizations for Outreach and Referral

- Community Care of North Carolina/Carolina ACCESS (Medicaid managed care network)
- Child Development Agencies
- Children's Developmental Services Agency (CDSA)
- Community Action Agencies
- Cooperative Extension: Expanded Food and Nutrition Education Program (EFNEP).
- Healthcare Services:
 - Care Management for At-Risk Children (CMARC)Family Planning
 - Immunization Services
 - Care Management for High-Risk Pregnant Women (CMHRP)Prenatal Care
 - Well Child Care
 - Pediatric Dental Offices
 - Physicians
 - Rural Health Centers
- Department of Social Services
 - Eligibility Intake Workers
 - Work First Counselors
 - Child Support Enforcement
 - Food and Nutrition Services
 - Medicaid Program NC Health Choice
- Domestic Violence Shelters
- Employment Security Commission
- Faith Based Organizations
- Farmers Markets
- Food Bank
- Food Pantries / Meal Programs
- Head Start
- Child Care Centers
- Health Maintenance Organizations (HMO's)
- Homeless Shelters
- Hospital Birth Center Staff
- Hospital Outpatient Clinics
- Housing Authorities
- Hunger Network / Food Security Organizations
- Indian Tribal Organizations
- Legal Services
- Low-Income Citizen Organizations
- Mental Health Centers
- Migrant and Seasonal Farmworker's Association

- Organizations that support breastfeeding women
- Substance Abuse Treatment and Counseling Centers
- Smart Start Partnerships
- Urban Indian Organizations
- University or community college student health center

(Blank Page)

Social Media

Social media collectively are websites and applications that enable users to create and share content or to participate in social networking. Social media can be a low-cost and effective communication tool for WIC Programs.

Social media integrates technology, social interaction, and content creation, to collaboratively connect online information. Through social media, people or groups can create, organize, edit, comment on, combine, and share content.

Social networking sites are online communities where people can interact with friends, family, coworkers, acquaintances, and others with similar interests. Most social networking sites provide multiple ways for their users to interact such as chat, email, video, voice chat, file sharing, blogging, and discussion groups.

Some popular social networking sites include:

Facebook

Facebook is a community in which individuals 'friend' others and share information about themselves, their activities, and their interests. Facebook users can upload photos, videos, send direct messages to other Facebook users, comment on what others have said, play games, support causes, and more. Security can be set so that anyone can see postings, or just friends, or friends of friends. Organizations or groups have "fans" rather than "friends."

- Utilizing social media is an inexpensive way to reach potential and existing participants.
- Post messages, upload pictures and videos for free.
- Facebook can help create a community. WIC participants on Facebook may feel they
 are part of the WIC community, and it may be further incentive to stay with the
 program.
- Examples for local agencies may include posting recipes, nutrition and/or breastfeeding information, clinic closures, sharing interesting information from other WIC/social service organizations and sharing community events.

• Twitter

Twitter is a micro-blog. Postings are called "tweets". Each one is limited to a set number of characters. Typically, postings include links to more information. The benefit of Twitter is that the user can quickly scan announcements to find those that are of interest. The user can click the link for more information.

 Examples for local agencies may include posting healthy recipes, clinic information, breastfeeding information, community information, and information about WIC partnership organizations.

• YouTube

YouTube is a video sharing website and can also be a way to provide outreach to the community. Establish a channel to upload videos for the public to view. Specific government pages can be created as well. Send the following information to government@youtube.com:

- The name of the government, government department, agency.
- The .gov website URL.
- The account name registered on YouTube (i.e., the YouTube username).
- The email address used to manage the account.
- The type of content to be posted.

Adopting social media into the local agency's WIC Program's Outreach plan is not for everyone. Staff and work time must be devoted to creating and posting content, monitoring site activity, and responding to site users. Consult with the local public affairs officer or designee for guidance on the use of social media.

Social Media Best Practices

- 1. Consult with the local public affairs officer or designee to obtain information and guidance on the county's social media policy.
- 2. Become familiar with multiple sites before deciding upon which one the local agency would like to use. There are hundreds of social networking sites available, each with distinct targets, purposes, and functions. Visit the sites to gain an understanding of the participants, the culture, and the functionality.
- 3. Consider the overall communications strategy and objectives. Before launching a page, make sure social networking activities mesh with the communication strategy and objectives.
- 4. Be thoughtful about resources. Ensure that adequate resources (time and staff) are available to support ongoing maintenance of the page to keep content fresh and fans engaged.
- 5. Provide engaging posts and communication material on the site. Incorporate videos, quizzes, games, images, and other materials to actively and repeatedly engage users.
- 6. Create a comment policy. Develop a policy that covers the response to inappropriate or derogatory comments.
- 7. Collect and store comments. Develop a system to archive comments.
- 8. Develop a promotion plan. Establish a promotion plan before launching the page; encourage fans to share and cross promote using other social media channels and web pages.

- 9. Develop an evaluation plan. Have an evaluation and metrics plan in place prior to launch to determine if efforts are successful. For example, it will be helpful to:
 - Determine how participation will be measured. Evaluation can include simple measures of user engagement (e.g., How many followers/fans/friends does the account have? How many users commented on recent posts?)
 - Take advantage of the analytic packages available on the social networking sites. These can be utilized to determine the number of people ("fans") participating in the activity and observe how users engage with the site. For example, Facebook Insights are available to users (administrator) who maintain a page for an organization. Facebook Insights allows the administrator to see demographic information and fan interactions with the page over time.

Be sure to check with the local agency's public affairs officer before utilizing any type of social media.

(Blank Page)

WIC OUTREACH: GUIDELINES FOR BUILDING MEDIA RELATIONS

WIC Outreach: Guidelines for Building Media Relations

One way to gain public awareness and support for the WIC Program is through local media – newspapers, radio and television. Working with the media can also help reach potential participants who may not be aware of the important services provided by WIC. Having good relationships with the media can markedly improve the effectiveness of using them for outreach purposes.

Local WIC agencies can facilitate establishing and maintaining positive relations with media personnel by remembering certain guidelines. This publication has been designed to outline several of these guidelines to assist agencies with media interactions. Although the topics in this publication were not written in the format of sequential steps, it might be helpful to consider them roughly in the order as they appear. Also, it is important to take into account any media rules and regulations specific to the local WIC agency. This includes any social media and internet usage. Be sure to check with the local public affairs officer before utilizing any type of social media.

As an overview, the guidelines briefly describe the following eight topics.

- Preparing a list of key media personnel
- Characteristics of a newsworthy story
- How and why to prepare a media kit
- How to build media relationships
- How to prepare a fact sheet
- How to write a news release
- Guidance for holding a news conference
- Tips for hosting media visits or interviews

Establish social media tools to help promote the local program. Social media sites include:

- Facebook
- Twitter
- YouTube

Refer to Attachment 3 for more information on incorporating social media into local agency outreach efforts.

Table of Contents

1.	Preparing a Media List	4
2.	What News is Newsworthy	5
3.	Preparing a Media Kit	6
4.	Meeting the Local Media	7
5.	Preparing a Fact Sheet	9
6.	Writing a News Release	.10
7.	Holding a News Conference	.11
8.	Hosting a Media Visit/Providing Interviews	.12
Ap	pendix A: Sample Press Release	.15
Αp	pendix B: Sample of WIC Advertisement	16

1. Preparing a Media List

Compile a list of the following local media. Organize each list by market served. Some publications or stations are appropriate for some types of news, but not all.

- Print Media newspapers, magazines, "shoppers" and other giveaways, and entertainment magazines
- Broadcast Media radio and television stations

News staff decides what is newsworthy based on what they believe interests or affects their audiences. In the list, include the names, titles, addresses, and telephone numbers of the following key players. Update the media list every four to six months.

- Editors (from city desk, city/county government, health, lifestyle) decide what goes into newspapers and edit the news.
- Reporters on relevant beats for the city/county government, health, lifestyle (at small papers, these might be the same person) write the stories.
- TV and radio producers decide who goes on shows/programs.
- News directors decide what goes on the air.
- Assignment editors decide what goes in the story. They are supervised by news directors.
- Public service directors review and decide which community groups, programs, or projects to promote. Serve as the publication's (or station's) liaison to the community.
- Post news stories to the local WIC Program's Facebook page or YouTube account.

2. What News is Newsworthy?

Before contacting the press to cover a story, there must be something newsworthy to say. Remember that the main objective for media coverage related to outreach is to raise public awareness of WIC and to increase WIC enrollment.

What is newsworthy?

- News that no one has ever said or heard before.
- Timely—yesterday's news is old news.
- Involves a public figure, celebrity, or well-known organization.
- Affects a large number of people.
- Has a human-interest angle. (Success stories with women and children always score high). Include pictures (with consent) and personal stories.
- Visual (for television and news photography).
- Centers on an event or happening.
- Is "good news" such as lower, statewide anemia rates that can be directly tied to WIC.
- Is a variation of a theme already receiving media attention.
- Accessible to the media—give location, time, and other important information.
- Interesting on what would otherwise be a slow news day.
- Unusual or ironic.

3. Preparing a Media Kit

Media kits are the primary tools used to attract the media. They provide media personnel with newsworthy and background information in a clear and concise fashion. Their specific purposes are:

- To start a conversation with reporters, editors, or radio/TV staff when making initial contact or requesting time on a talk show, airing of a PSA, or story coverage.
- To distribute at a media event, such as a press conference or charity drive.

Media kits usually consist of a 9" by 12" two-pocket folder and contain any or all of the following:

- News/press release (see page 10 Writing a News Release).
- Biographical sketch of the WIC director and/or other key personnel.
- Fact sheet (see page 9 Preparing a Fact Sheet).
- Photographs.
- Graphs and charts.
- Collateral and miscellaneous items.
- Contact information.

The outreach folder titled, "Outreach Partner Folder" (CNSS #0068) may provide a starting point for the media kit. Add the pertinent elements from the list above that support your story. Remove any inserts from the folder that may distract from the focus of your story.

4. Meeting the Local Media

It is a good idea to get to know the local reporters and editors. Learn what they consider newsworthy, who to call when there's a story idea, timing of deadlines, and other useful information. In return, reporters/editors learn about the local WIC agency and that it is a source of good story ideas and information about the WIC Program.

The local WIC agency should establish itself as friendly to the media, while remembering, that a reporter's job is to seek news. Answer their questions accurately and quickly and offer WIC services and expertise as a "background source" to provide information about public health programs, including WIC. Also, offer to direct questions about other public health issues to the appropriate health department personnel. The key to developing good media relationships is *availability* and *credibility*.

Consider the following tips when developing relationships with reporters.

- A reporter is never completely off duty. If something newsworthy is said, it could show up in the news.
- Offer to review any technical material for accuracy prior to publication or airing.
- Don't try to buy reporter's attention with gifts or flattery. Good reporters can't be bought.
- Don't tell reporters how to do their jobs or ask to see a story before it is printed.
- Don't expect reporters to think something is newsworthy just because the local WIC agency does.
- Don't play favorites among reporters by giving one reporter a story before the others. This may alienate too many people and get less coverage overall.

When making **initial contact** with media personnel, consider the following:

- Make an appointment for introductions with the appropriate reporter, editor, or the public service director, although this may be more difficult in a larger town. Mid to late morning is the best time to visit reporters and editors. They are *very* busy in the afternoons.
- Tell the reporter or editor about the WIC program and provide a media kit. Hand-deliver the media kit to the editor/s of the sections in which the information would best be publicized.
- Depending on time available, offer one or two story ideas for consideration.
- Leave business card with the local agency's name, phone number, and email address.

Once initial contact is made with local reporters and editors, it is important to establish an **ongoing relationship**. The best way to do this is through sending out periodic press releases and holding press conferences when there is important news. Be open to visits from the media.

When there is a story would be important to cover, consider the following steps:

- Identify the media personnel who handle the issue and send them a media kit.
- Call media personnel in advance of sending the information or place a follow-up call to make sure they received it. Fax the information immediately if they have not received it.
- After they have had time to review the information, touch base with the reporter or editor to determine their interest in placing a story.
- Do not hesitate to re-send the information if they have not received it or say they have not seen it.
- Refer to the CNSS resources entitled, "Tips for Talking with Reporters" and "Media Talking Points", both of which can be found on our website within the following document: WIC Outreach Guidelines For Building Media Relations, www.ncdhhs.gov/ncwic.

5. Preparing a Fact Sheet

Fact sheets should be included in media kits. They contain information about the WIC Program in general and about the project or clinic. The details on a fact sheet may depend on the focus of the press release or public service announcement (PSA). See the WIC outreach folder, "Outreach Partner Folder" (CNSS #0068), for information on the program. All fact sheets should contain the following:

- Name, location, hours, and services provided at the local WIC clinic, including any recent changes, agency's website and social media sites if any.
- Key dates for special events, such as walk-in blitz clinics.
- A brief summary of the WIC Program as well as its mission and successes. (Include Medicaid savings associated with the WIC Program.)
- Information about WIC services (i.e. nutrition education, WIC foods, referral to other health and community resources, and breastfeeding support), the importance of these services for good health, and the means by which participants obtain them.
- Statistics (e.g., number of participants served last month and any recent changes, amount of food dollars spent in the community last year, number of people potentially eligible for the WIC Program, etc.).
- Eligibility requirements for the WIC Program.
- The USDA Nondiscrimination Statement. (See the WIC Program Manual, Chapter 4.)
- Contact information including names, addresses, phone numbers as appropriate, and program's/health department's website.

6. Writing a News Release

News releases must be.....

- Timely News is now. Something that happened yesterday, last week, or last month is old news. If a story isn't timely, hold off. Do not develop a reputation for wasting reporters' time.
- Urgent Use interesting information and attention-grabbing facts to put the story in perspective.
- Brief and focused Length should be 1 ½ to 2 ½ pages maximum. Hook the assignment editor or reporter quickly, or they may lose interest and be less likely to cover the story. Isolate the message to be shared and make it clear.
- Important to people Tell the practical importance of the announcement. What impact will the news have on people's lives? Include a description of the WIC Program, eligibility criteria, location of the local agency (including addresses and telephone numbers), USDA Nondiscrimination Statement, and a contact person to handle future questions.
- Authoritative Quote appropriate experts.
- Easy to understand Use lay terms. Scrap bureaucratic, scientific, and medical terminology when possible. If such terms must be used, define it simply and concisely. Do not assume that non-health professionals understand terms that are commonplace in the healthcare world.
- Complete Begin by answering the six basic questions of journalism Who? What? Where? When? How? and Why? End with contact information.
- Formatted properly Put the subject of the press release and the contact person's name and telephone number at the top of the first page. If the press release takes more than one page, write "more" on the bottom of each sheet but the last one. For subsequent pages, repeat the contact person's last name, the topic and page number in the upper left corner. Avoid splitting sentences or paragraphs between pages, even if it means leaving excessive empty space. Type ### centered at the end on the last page. Remember to double-space the text (See Appendix A for a sample press release).
- Photo friendly Suggest photographic possibilities. Remember to obtain consent form/s when arranging a photo session. The media representative (newspaper, magazine, or TV station) will obtain his or her own consent forms for photos he or she takes.

NOTE: Remember to include the current nondiscrimination statement at the end of all press releases.

7. Holding a News Conference

News conferences follow a certain style. Remember to.....

- Open with a short statement, lasting no more than 30 to 60 seconds. State the reason for the news conference and give the basic story. The speaker should introduce oneself and explain why s/he is there.
- Introduce key speakers. Never have more than three speakers at a press conference.
- Don't be surprised by questions. Reporters are there to ask questions. It's their job. Be sure to allow plenty of time for questions and answers. Always answer honestly and directly. If the reply requires some thought, stop and take the time to think it through. Do not brush aside a reporter's question.
- Listen closely and respond to each question. If the answer is not known, do not speculate. Write down the question and the reporter's phone number and respond as soon as possible on that and other related information.
- Share media kits. Include vital facts or statistics, staff biographies, the text of the opening remarks.

Carefully select the location and time of the press conference. Consider:

- Location: Are the building and room easy to find?
- Timing: Is the time convenient for reporters? Mid to late morning is usually best to give reporters enough time to write their stories by deadline. Try to avoid a schedule conflict with other events.
- Parking: Is there enough?
- Space: Is the room large enough for all the reporters and their equipment?
- Electricity: Is there sufficient power for reporters' tape recorders, lighting, and sound equipment?

8. Hosting a Media Visit/Providing Interviews

When a news reporter asks to visit the WIC clinic and/or to interview the WIC Director,....

- Be prepared! Provide supplemental information such as media kits, fact sheets and research reports. Reporters may need the information to more fully understand the program. Prior to any interview, make a list of all possible questions (including negative) the reporter may ask and develop answers carefully. This will result in conveying the information correctly and concisely, helping to avoid damaging misstatements and making for a more effective spokesperson.
- Be accessible and accommodating. Have professional experts and program recipients available for interviews and photos. Meet reporters at the door and show them where to go. Offer information as requested.
- Know media deadlines. News crews have rigid daily deadlines. If they need something, they generally need it quickly. Mid to late morning is usually convenient for a media visit or interview.
- Be concise. When interviewed, speak in brief, focused sentences. Use layman's terms. Stick to the subject it's not necessary to say everything known, particularly if it involves proprietary or confidential information.
- Admit to bad news, if necessary but emphasize any positive aspects. Point out what has been done to rectify the negative. Use it as an opportunity.
- Never speak "off the record." Don't say anything that shouldn't be broadcast or printed.
- Don't say "no comment." It is perceived as an indication of guilt and/or dishonesty. Tell reporters that the information will be looked into and will get back to them. Ask for their deadline.
- Don't take reporters' insulting questions personally. It could be a tactic to get the speaker to react angrily. Stay calm and continue to make points rationally.
- Don't argue with reporters or lose one's temper. They're only doing their jobs.
- Make sure the exact question being asked is understood. Reporters don't always ask the right questions. Ask them to repeat the question if it's unclear.
- Be honest; it is much better than lying to a reporter. If the answer to a question isn't known, say so. Defer to another source or offer to find out and call with an answer as quickly as possible. Don't let reporters press for an answer.

• Above all, RELAX. Advise staff in advance when the media is coming. Ask them to act naturally and to cooperate.

Television Interviews

If the local health department receives coverage by a television station and they request an interview, remember to...

- Prepare by selecting "must air" points and stressing them in the interview. Write them out and be sure to watch the time so they all get said. Script the interviewer. Although they may not use all of it, it may help get some of the questions asked.
- First impressions are critical establish kindness and rapport. Smile and thank the interviewer; call the interviewer by name.
- Maintain eye contact with the interviewer the "crossover" moment between question and answer is critical to credibility on tough questions. To lose contact could indicate evasion, dishonesty, or anxiety.
- Speak up clearly and distinctly. Maintain an even pace to word delivery. Words should not slur together, nor go too fast or too slowly.
- Emphasize important words Go up the scale to a higher note. This is a good way to underscore major points. Then, take a slight pause to reinforce the importance of what has been said.
- Do not swivel or lean to one side in the chair. Sit fairly erect with a slightly forward tilt. This will help with energy levels and attentiveness.
- Keep answers short, simple, and free of unfamiliar jargon. Get to the conclusion first, and then explain. (e.g., Good nutrition results in having healthier babies with fewer developmental problems. WIC contributes to good nutrition by providing...)
- Work the organization name into answers, but make the interjections logical and unobtrusive (e.g., "We at the Monroe County Health Department believe...").
- Offer to bring appropriate visual materials that illustrate important points of discussion. Film or videotape clips are especially desirable
- Refer to "Tips for Talking with Reporters" and "Media Talking Points". These items are available on the Community Nutrition Services Section website at www.ncdhhs.gov/ncwic.

Radio and Telephone Interviews

Frequently radio interviews are conducted by telephone. When providing radio interviews, remember to.....

- Ask whether the interview is to be aired live, live-taped, or taped. Turn off any "noise" makers in the office. Cut other telephone calls. Close office door.
- To sound alert, sit up straight in the chair or stand up.
- Don't shout or whisper. Speak in normal tones over the telephone mouthpiece.
- Tilt mouthpiece slightly away from mouth to avoid "popping" or "hissing."
- Make sure there is a clear telephone line.
- Watch pauses. "Uh" sounds worse on radio than anywhere else. Silence is better.
- Avoid using numbers unless absolutely necessary. If numbers are needed, use rounded numbers.

Appendix A: Sample Press Release

Use agency letterhead

RELEASE: IMMEDIATE (or date, month, year, and time)

DATE: (date distributed)

Contact: (Name and telephone number of contact person for more information)

WIC PROGRAM PROVIDES ASSISTANCE FOR ELIGIBLE WOMEN, INFANTS, AND CHILDREN

(CITY) – WIC or the Special Supplemental Nutrition Program for Women, Infants and Children provides supplemental nutritious foods, nutrition education, breastfeeding support, and referrals to health care and community resources to participants. The WIC Program is available at (insert name and location of local WIC agency). You may apply for the WIC Program on (insert days of the week) from (insert times of day).

To be eligible a person must:

- Be a pregnant woman; a breastfeeding woman who has had a baby in the last 12 months; a
 woman who has had a baby in the last six months; an infant; or a child up to the fifth
 birthday;
- Reside in North Carolina;
- Meet income eligibility requirements: The gross annual household income cannot exceed
 185% of the Federal poverty income guidelines; All Medicaid, Food and Nutrition Services
 (food stamps) and Work First recipients meet the WIC income eligibility criteria; and
- Have an identified nutritional risk as determined by a health professional.

-MORE-

Page 2

WIC Program Provides Assistance

Contact: (Name and telephone number of contact person for more information)

For more information about WIC or to make an appointment please visit (*insert local agency name and location*) or call (*insert local agency phone number*). Or, visit www.ncdhhs.gov/ncwic.

This institution is an equal opportunity provider.

Appendix B: Sample of WIC Advertisements

Digital copies of the WIC advertisements in English and Spanish can be found on the Community Nutrition Services Section website at www.ncdhhs.gov/ncwic.





(Blank Page)

Agency Name Local Agency Retention and Outreach Plan

Assessment of Caseload:

Trends in Overall Participation

Participation 24 months ago	
Participation 12 months ago	
Participation 6 months ago	
Current Participation	
% of Base Caseload Currently Serving	
% of Population At Risk Currently Serving	

Trends in Participation by Category

	Pregnant Women	Fully Breastfeeding Women	Partially Breastfeeding Women	Postpartum Women
24 months ago				
12 months ago				
6 months ago				
Current				

	Fully Breastfeeding	Partially	Fully Formula	Children
	Infants	Breastfeeding Infants	Feeding Infants	
24 months ago				
12 months ago				
6 months ago				
Current				

ote any factors that may have contributed to the trends seen in participation:						

Strategic Retention and Outreach Plan

Goal: <u>Target WIC Services to Highest priority groups.</u>

Target Audience	Staff Responsible	Method(s)	Where	Timeline	Evaluation
and.					
ioal:					
Target Audience	Staff Responsible	Method(s)	Where	Timeline	Evaluation
ranger / taulerice	Stall Responsible	111001104(5)		Timemie	

Coale			
Goal:			

Target Audience	Staff Responsible	Method(s)	Where	Timeline	Evaluation

Agency Name WIC Program Outreach Activity Log

Date	Staff Responsible	Type of Contact	Organization Contact Information	Result(s)

Date	Staff Responsible	Type of Contact	Organization Contact Information	Result(s)

NC WIC Program Manual October 2021

Chapter 11 Vendor Management

Table of Contents

The WIC program food delivery system authorizes retail grocers and pharmacies to provide foods for Program participants. This chapter covers vendor policies and procedures related to authorizing and maintaining WIC vendors, transacting WIC food and cash-value benefits, vendor monitoring, and sanctioning vendors using a pattern-based vendor sanction system.

Section 1.	Authorizing WIC Vendors
	 Competitive Pricing and Price Limitations
	 Not-to-Exceed (NTE) Prices
	 Vendor eWIC Enablement and Certification
	 Responsibilities of Local WIC Agencies
	 Responsibilities of the State WIC Agency
Section 2.	Maintaining Vendor Status9
	 Required Vendor Forms
	 Annual Vendor Training
	 On-Site Monitoring
	 Customer Service
	 Customer Service Issues (Complaints) Regarding Vendors
	 Infant Formulas, Exempt Infant Formulas, and WIC-Eligible Nutritionals
	 Minimum Inventory
	 Cash Register System Updates
Section 3.	Store Changes
	 Store Ownership
	Vendor Name
	 Vendor Address
	 Store Manager
	 Vendor Ends WIC Agreement
Section 4.	Transacting WIC Benefits17
	 eWIC Transactions
	 The Approved Product List (APL)
	 Mapping Requirement for Fresh Produce
	 At the Check-Out Counter
	 Receipt of Purchase Requirements
	 Additional eWIC Transaction Requirements
	 Transacting Food Benefits at Free-standing Pharmacies
	 Payment to Vendors for eWIC Transactions
	 eWIC System Installation, Upgrades and Maintenance
	 Lost eWIC cards

	Equitable Treatment and In-Store PromotionsVendor Discounts and eWIC	
Section 5.	Vendor Routine Monitoring Routine Monitoring Monitoring Requirements Documentation Requirements	25
Section 6.	Vendor Sanction System Types of Violations Vendor Disqualification Vendor Claims	29
Section 7.	Appeals Reasons for an Appeal Filing an Appeal	31
	Customer Services Issue Form Local Agency Vendor Triage Form Minimum Lane Coverage Criteria Vendor Discounts Vendor Sanction System Participant Access Form	

Required Local Agency Written Policies and Procedures

• Local agencies must have a written policy addressing when they accept vendor applications. (Section 1, page 1)

Authorizing WIC Vendors

A vendor must be authorized before the vendor can transact WIC food or cash-value benefits. The vendor authorization process involves several steps and requires the vendor applicant, eWIC processor, local WIC agency, and State WIC Agency to work together. Once authorized, the vendor must comply with the vendor selection criteria throughout the agreement period, including any changes to the criteria. The State WIC Agency may reassess the vendor at any time during the agreement period and will terminate the vendor agreement if the vendor fails to meet the current vendor selection criteria.

Local WIC agencies must accept vendor applications at least one month every quarter. For instance, if a local WIC agency accepts vendor applications in March, it is not required to accept them again until June. Local WIC agencies must have a written policy addressing when they accept vendor applications.

■ Selection Criteria

Vendor applicants must meet selection criteria established by the United States Department of Agriculture (USDA) and the North Carolina WIC Program to become an authorized vendor. A vendor applicant must meet the following selection criteria:

- Sign a Vendor Agreement with the eWIC processor or a third-party processor that has been certified according to criteria established by the eWIC processor;
- Be eWIC capable and pass certification testing performed by the State WIC Program, when requested;
- Be an authorized Supplemental Nutrition Assistance Program (SNAP) vendor (free-standing pharmacies are exempt from this requirement). A vendor applicant shall not become authorized as a WIC vendor if the store is currently disqualified from SNAP or the store has been assessed a SNAP civil money penalty for hardship and the disqualification period that otherwise would have been imposed has not expired;
- Not use the acronym "WIC" or the WIC logo, including facsimiles thereof, in total or in part, in the official name in which the business is registered or in the name under which the store does business;
- Accurately complete the:
 - WIC Vendor Application;
 - WIC Price List or WIC Price List for Freestanding Pharmacies;
 - WIC Vendor Agreement or WIC Vendor Agreement for Free-standing Pharmacies, Above-50-Percent Vendor Self-Declaration Form or Cost Containment Exemption Form for Free-Standing Pharmacy Vendors; and
 - Vendor Site Survey;
- Maintain current shelf prices that do not exceed the not-to-exceed (NTE) price for each food within the vendor applicant's peer group;
- Pass a pre-authorization monitoring review conducted by the local WIC agency to determine whether the store has the required minimum inventory of supplemental foods;

- Maintain inventory within valid expiration dates;
- Attend or have a manager or other authorized store representative attend annual WIC Vendor Training. Ensure that the applicant's employees receive instruction in WIC Program policies, procedures and requirements;
- Mark the current shelf prices of all WIC supplemental foods clearly on the foods or have the prices posted on the shelf or display case at all times;
- Operate the store at a single, fixed location in North Carolina. The store must be located at the address indicated on the WIC vendor application and must be the site at which WIC supplemental foods are selected by the WIC customer;
- Be open throughout the year for business with the public at least six days a week, for at least 40 hours per week, between 8:00 a.m. and 11:00 p.m.;
- Provide to WIC customers only infant formula, exempt infant formula, and WIC-eligible nutritionals purchased directly from State-approved sources;
- Not have any owners, officers, or managers who are employed by, or who have a spouse, child or parent employed by the State or the local WIC Program serving the county in which the vendor applicant conducts business. An applicant also shall not have an employee who handles or transacts WIC food or cash-value benefits who is employed by, or has a spouse, child, or parent who is employed by the State or local WIC Program serving the county in which the vendor applicant conducts business. Such situations present a conflict of interest;
- Not have any owners, officers, or managers who in the last six years have been convicted of or had a civil judgment entered against them for any activity indicating a lack of business integrity. Such activities include, but are not limited to: fraud, antitrust violations, embezzlement, theft, forgery, bribery, falsification or destruction of records, making false statements, receiving stolen property, making false claims, and obstruction of justice;
- Not currently be disqualified from participation in the WIC Program. Additionally, the vendor applicant must not have an owner, officer, or manager that currently has or previously had a financial interest in a WIC vendor that was assessed a claim by the WIC Program and the claim has not been paid in full;
- Not be expected to operate as a predominantly WIC vendor (PWV), as determined by the State WIC Program;
- Excluding chain stores and stores under a WIC corporate agreement that have a separate manager on site for each store, not have an owner who holds a financial interest in any of the following: (1) another store that is disqualified from SNAP, or has been assessed a civil money penalty ("CMP") in lieu of the disqualification and the time period during which the disqualification would have run has not expired; or (2) another store that is disqualified from the WIC Program, or has been assessed a monetary or civil money penalty in lieu of the disqualification and the time period during which the disqualification would have run has not expired;
- Not submit false, erroneous, or misleading information in an application to become an

authorized WIC vendor or in subsequent documents submitted to the State or local WIC agency; and

Require an owner, manager, or other authorized store representative to complete training approved by the State WIC Program on eWIC procedures. The vendor must ensure that all cashiers and staff are fully trained on eWIC requirements, including training in the acceptance and processing of eWIC transactions.

NOTE: To maintain WIC vendor authorization, a vendor must redeem at least two thousand dollars (\$2,000) annually in WIC supplemental food sales at the store. A renewal applicant that has not redeemed at least two thousand dollars (\$2,000) annually in WIC supplemental food sales at the store cannot be reauthorized. Free-standing pharmacies are exempt from this requirement.

■ Competitive Pricing and Price Limitations

Federal regulations require State WIC Programs to establish competitive pricing and price limitations during vendor authorization. Competitive pricing considers the prices a vendor charges for supplemental foods compared to the prices charged by other authorized vendors for the same foods. Price limitations ensure that a vendor applicant maintains competitive prices as an authorized vendor. Competitive pricing and price limitations are selection criteria that must be met throughout the entire agreement period. Subsequent to authorization, a vendor must not increase their prices to levels which would make them ineligible for authorization.

The competitive pricing structure for the NC WIC Program has been updated to include seven (7) peer groups; however, free-standing pharmacies/ peer group 5, are not subject to cost containment regulations. Three of the established peer groups are statewide for the specified store type regardless of location. Geography is considered a factor for placement of a vendor in the remaining four peer groups. The following table provides a description of each vendor peer group.

Vendor Peer Groups

VENDOR PEER GROUPS			
PEER GROUP NUMBER	STORE TYPE	LOCATION	DESCRIPTION
5	Pharmacy	Statewide	Free-standing pharmacy that sells a limited variety of foods
6	Convenience Store	Statewide	Retailer with a limited assortment of grocery items
7	Mass Merchandiser	Statewide	Retailer that sells a wide variety of merchandise but also carries groceries and has store locations in most or all states
	Commissary	Statewide	Grocery store operated by the US Defense Commissary on a military base
8	Independent Grocery	Urban	Retailer that primarily sells groceries with fewer than 11 store locations
9	Independent Grocery	Non-Urban	Retailer that primarily sells groceries with fewer than 11 store locations
10	Regional Grocery Chain	Urban	Retailer that primarily sells groceries with at least 11 store locations and operates in 2 or more states
11	Regional Grocery Chain	Non-Urban	Retailer that primarily sells groceries with at least 11 store locations and operates in 2 or more states

The peer group for each vendor in peer groups 8-11 is determined using store type and geography. For example, a store that is classified as an independent grocery store located in a rural area will be placed in peer group 9. Geography is not a consideration for peer groups 5-7.

■ Not-To-Exceed (NTE) Prices

An NTE is established for most supplemental foods sold by vendors in peer groups 6-11. The NTE is set at 2 standard deviations above the average shelf price for most supplemental foods within a vendor peer group. The payment for a supplemental food cannot exceed the NTE calculated for the size and brand. The NTEs are established using redemption data obtained from the eWIC system. An NTE is calculated periodically for each UPC in the Approved Product List.

Formula prices depend on the type of formula. Contract standard milk and soy-based infant formulas have NTEs based on vendor redemption data. Exempt infant formulas and WIC-eligible nutritionals do not have NTEs but instead, payments are based on current shelf price.

A list of WIC-approved infant formulas, exempt infant formulas and WIC-eligible nutritionals is posted on the NC Community Nutrition Services Section website at www.ncdhhs.gov/ncwic and may also be obtained from your local WIC Program. Free-standing pharmacies can provide only exempt infant formula and WIC-eligible nutritionals.

■ Vendor eWIC Enablement And Certification

In order to process eWIC transactions, vendors must obtain and be certified to use the

appropriate Point of Sale (POS) terminal(s) and/or software. FIS, the North Carolina eWIC processor, is responsible for facilitating all vendor enablement and certification processes. Vendor applicants must contact FIS to obtain information and documents required for certification of the vendor's POS system and arrange for the setup of the equipment and/or software needed to process eWIC transactions in North Carolina, as applicable. To be authorized and maintain authorization as a North Carolina WIC vendor, all vendors/vendor applicants must have their POS system certified to accept eWIC by FIS or a third-party processor that has been certified according to criteria established by FIS. Failure to obtain certification or a stand-device provided by FIS during the time specified by the North Carolina WIC Program may result in termination of the vendor's WIC Vendor Agreement or denial of the vendor applicant's application. Vendors or vendor applicants in need of assistance with the certification process, including completion of contract documentation and set up of stand-beside devices, may contact FIS using the information listed below.

Retailer Helpdesk (available 24 hours a day, 7 days a week): 844-230-0836 Email Address: merchant.services.support@fisglobal.com

- Vendors that use stand-beside devices to complete eWIC transactions should also contact FIS for: Assistance with updating contract documentation;
- POS terminal and scanner training, troubleshooting and replacement; and
- Guidance on how to access the FIS Online Vendor Portal which provides vendors with redemption-related reports and a way to search the eWIC APL file for approved foods.

Vendors with multi-function systems should contact their third-party processor if they need assistance with the areas listed above. All vendors can contact FIS for assistance with transaction history, settlement information, disputes, and reconciliation procedures as well as support on system adjustments and resolution of out-of-balance conditions.

Please send eWIC policy-related questions to: MCWICVendorQuestions@dhhs.nc.gov. North Carolina WIC Program vendor staff will answer your questions promptly. Guidance regarding NC eWIC is also provided on the eWIC webpage for the Community Nutrition Services Section at www.ncdhhs.gov/ncwic.

■ Responsibilities Of Local WIC Agencies

Provide Orientation Training

Each local WIC agency must provide training to vendor applicants in their local service area. This training may be done individually or in a group; however, a Verification of Attendance form must be completed. Review information on the topics listed below. For additional information on these topics, refer to the current WIC Vendor Manual and to materials provided by the State WIC Agency for the annual vendor training.

Local WIC agency staff must provide training on topics:

- Purpose of the WIC Program,
- The responsibility of vendors for the actions of their employees,
- Vendor selection criteria.

- Proper handling of customer (participant) service issues (complaints),
- Proper transaction procedures, including procedures for transactions involving split tender,
- Not-to-exceed (NTE) prices,
- Use of compliance purchases to collect evidence of improper vendor procedures,
- Proper treatment of WIC customers,
- Description of vendor sanction system,
- Description of vendor complaint process,
- Recordkeeping requirements, including maintaining inventory records for 3 years or until all audits are complete,
- Claims procedures,
- Procedure for obtaining prior State WIC Agency approval to provide incentive items to WIC participants,
- Supplemental foods authorized by the State WIC Agency,
- Minimum varieties and quantities of supplemental foods that must be stocked,
- Obtaining infant formula only from sources included in the State WIC Agency's list of State-licensed infant formula wholesalers, distributors, retailers, and manufacturers registered with the U.S. Food and Drug Administration,
- Changes in program requirements since the last training,
- Vendor requests for technical assistance,
- Reauthorization,
- Reporting changes of ownership, location, or cessation of operations,
- Procedures for appeal/administrative review,
- WIC/SNAP sanction reciprocity and information sharing,
- Training employees,
- eWIC Policies and Procedures, and
- Provide each potential vendor with directions on how to access the current <u>WIC</u>
 <u>Vendor Manual</u>. A copy of the manual can be downloaded at
 https://www.ncdhhs.gov/ncwic.

Provide Application Forms

For all vendor applicants that will not be operating under a corporate agreement, local WIC agency staff must also:

- Provide an email form to the applicant, complete orientation training and refer applicant to the WIC Vendor Manual for instructions to complete applicant forms that will be sent via DocuSign. Refer to Chapter 1 for information on obtaining vendor forms from the Community Nutrition Services Section;
- Determine from the vendor when completed forms will be returned to the local WIC agency; and
- Provide a contact number for questions.

Review Completed Forms

Once the completed authorization forms are returned by the vendor to the local WIC agency via DocuSign. Local WIC agency staff must review the authorization forms for accuracy. Forms with any errors or inconsistencies should be returned to the vendor for

corrections, **prior** to submission to the State WIC Agency.

- Agreements should be reviewed for completeness, consistency and accuracy. *For example*: The store name must be consistently written on all of the forms submitted for authorization.
- Applications should be reviewed for completeness, consistency and accuracy. For example: If on page 1, ownership is marked as "individual" and page 3a is filled out with more than one owner, this inconsistency must be corrected.
- Price Lists should be reviewed for minimum variety and inventory requirements in addition to completeness, consistency and accuracy. If a vendor applicant has prices above the NTE for its assigned peer group, the State WIC Agency notifies the vendor applicant in writing. The vendor applicant is then given an opportunity to submit a revised WIC Price List within 30 days. If any of the vendor applicant's resubmitted prices exceed the NTE or the vendor does not resubmit prices within 30 days, the application is denied in writing. The applicant must wait 90 days from the date of the written denial to reapply for authorization.

Perform a Pre-Authorization Monitoring Visit

For each vendor applicant, staff must complete a pre-authorization monitoring visit of the store to determine if the vendor applicant meets WIC vendor requirements. A vendor applicant must pass the monitoring review to become authorized.

- Staff must use the Vendor Monitoring Form (DHHS 2925). For retail grocery vendor applicants, staff must complete sections II, III (review only), IV, and VI. For free-standing pharmacy vendor applicants, staff must complete sections I, II, III, and VI. Sections IV and V cannot be filled out since the vendor is not yet authorized to transact WIC food and cash-value benefits.
- The first pre-authorization monitoring visit is announced. Local WIC agency staff must set up a time to conduct the visit with the vendor applicant. If the vendor applicant fails the first monitoring visit, staff must:
 - advise the vendor applicant of the mandatory 90-day waiting period if they fail a second monitoring, and
 - re-monitor the vendor within two (2) weeks.
- The second pre-authorization monitoring visit is unannounced. If the vendor applicant fails a second time, staff must send all forms to the State WIC Agency (Attention: WIC Vendor Unit). The Vendor Unit will send a letter to the vendor applicant, with a copy to the local WIC agency, stating that the store cannot reapply for a period of 90 days from the date of the second monitoring visit.

Submit Vendor Authorization Forms to the State WIC Agency

Copies of all forms sent via DocuSign for each vendor will be sent <u>together in one</u> <u>packet</u> to the State WIC Agency after local WIC agency staff have reviewed and signed.

Items that will be included and sent via the DocuSign packet include:

- WIC Vendor Application (DHHS 3282)
- WIC Price List (DHHS 2766) or WIC Price List for Free-Standing Pharmacies (DHHS 2766-P)
 - Free-standing pharmacies are only required to submit a WIC Price List for Free-Standing Pharmacies (DHHS 2766-P) at authorization and when requested by the

State Agency. This is a specialized price list containing exempt infant formula and WIC-eligible nutritionals.

- WIC Vendor Agreement (DHHS 2768) or WIC Vendor Agreement for Free-standing Pharmacies (DHHS 2768-P)
- Above Fifty-Percent Vendor Self Declaration Form (retail grocery applicants) or Cost Containment Exemption Form for Free-standing Pharmacy Vendors (pharmacy applicants)
- Vendor Site Survey

Items the local WIC agency will need to mail to the State WIC Agency (Attention: WIC Vendor Unit):

- Pre-authorization Monitoring Report (DHHS 2925). The pre-authorization monitoring visit must be performed **prior** to submitting forms to the State WIC Agency
- Verification of Attendance form

For each vendor applicant that operates under a corporate agreement, include:

- WIC Vendor Application (DHHS 3282)
 - This is submitted through the Crossroads WIC Vendor Portal of the Crossroads computer system.
- Pre-authorization Monitoring Report (DHHS 2925)
 - The pre-authorization monitoring visit must be performed **prior** to submitting forms to the State WIC Agency.
- Verification of Attendance form

Assist the State WIC Agency with Vendor Appeals

• Disqualification or termination from the WIC Program. (see Chapter 14, Section 2).

■ Responsibilities Of The State WIC Agency

Provide Training

Each year, the State WIC Agency provides vendor training to local WIC agencies. Part of this training includes training materials that local WIC agencies should use to trainvendors.

Authorize Vendor Applicants

The State WIC Agency determines whether to approve a vendor after it receives the appropriate information from the local WIC agency.

• If a vendor applicant successfully meets the selection criteria to become a WIC vendor and completes the required forms, then the State WIC Agency will assign the vendor, through the local WIC agency, a unique vendor number. Once this number is assigned, State WIC Agency staff complete level 3 certification testing, if necessary, prior to authorization of the vendor. Only authorized vendors can transact WIC food benefits.

If the State WIC Agency denies the vendor applicant's application, the vendor can appeal the decision. Written communication from the State WIC Agency to the vendor will explain the appeal process. Refer to Section 7 and to Chapter 14 for more information on appeals.

Maintaining Vendor Status

As long as a vendor meets Program requirements, they may continue to be an authorized WIC vendor. Requirements for maintaining vendor status are further described in the WIC Vendor Manual (downloadable from www.ncdhhs.gov/ncwic).

■ Required Vendor Forms

Vendors must complete the following forms:

▶ WIC Vendor Agreement (DHHS 2768)

Each retail grocery vendor must sign an agreement with the local and State WIC agencies by the end of each agreement period of three (3) years, depending on when an applicant is approved by the WIC Program.

WIC Vendor Agreement for Free-Standing Pharmacies (DHHS 2768P)

Each free-standing pharmacy vendor must sign an agreement with the local and State WIC agencies, specifically for free-standing pharmacies, by the end of each agreement period of three (3) years, depending on when an applicant is approved by the WIC program.

WIC Vendor Application (DHHS 3282)

Each vendor must submit a full vendor application when it is required by the Community Nutrition Services Section.

WIC Vendor Information Update (DHHS 779)

Each vendor must submit a WIC Vendor Information Update Form to the local WIC agency by September 30 of each non-reauthorization year. During the three-year authorization cycle, at a minimum, an update form must be submitted before the second and third years of authorization. Vendors must also submit an update form any time there is a change in store information.

Agreement with eWIC Contractor or Approved Third-party Processor

Each vendor must sign an Agreement with the eWIC contractor or a third-party processor approved by the eWIC processor.

• WIC Price List (DHHS 2766)

Each vendor must submit a price list to the local WIC agency prior to authorization and when requested by the State WIC Agency.

WIC Price List for Free-standing Pharmacies (DHHS 2766P)

Free-standing pharmacy vendors are required to submit a price list to the local WIC agency prior to authorization and when requested by the State WIC Agency. This form is a specialized price list containing exempt infant formula and WIC-eligible nutritionals. Each list should note the highest price of each item on the day that the vendor signs it.

■ Annual Vendor Training

Local WIC agencies must offer at least two dates each for both the retail grocery and free-standing pharmacy annual training. This equates to a minimum of four annual vendor training dates per year. Vendors must attend annual training and may request additional training sessions at any time. Local WIC agencies must retain the "Verification of Attendance" form in each vendor's file. Local WIC agencies must also maintain a file of each annual vendor training which includes:

- The dates of annual training,
- A copy of correspondence announcing the training,
- ▶ The training agenda, and
- A copy of the module used for the annual training.

■ On-Site Monitoring

Vendors are required to allow local WIC agency staff to monitor their store. Refer to Section 5 for more information on vendor monitoring.

■ Customer Service

Vendors must offer WIC customers the same courtesies as offered to other customers. For instance, vendors:

- may not have a separate check-out line for WIC participants.
- must allow WIC customers to purchase any or all foods contained in the APL that are available on their food benefit balance on the date of the transaction.
- must charge WIC customers no more than the NTE (Not-to-Exceed) price for their peer group for WIC-approved foods.
- may not charge a WIC customer more for a WIC food than a non-WIC customer.
- must not require additional non-WIC purchases.
- may not approach WIC customers for payment of any amount by which a WIC transaction was reduced to the NTE. Therefore, vendors may not ask WIC customers for their names, addresses, or telephone numbers.
- may not offer incentive items to WIC customers that are not offered to non-WIC customers.

■ Customer Service Issues (Complaints) Regarding Vendors

Local WIC agencies should report significant customer service issues (complaints) about vendors to the Community Nutrition Services Section as soon as possible. The customer service issues may come from a variety of sources including WIC participants, WIC staff,

WIC vendors, and members of the general public. Depending on the nature of the issue, the Community Nutrition Services Section may target the vendors for investigation.

Customer Service Issues are submitted through Crossroads. A hard copy of the Customer Service Issues form is submitted to the Community Nutrition Services Section if the local WIC agency cannot resolve the issue. (See Attachment 1 for a sample of the Customer Service Issues Form.)

■ Infant Formulas, Exempt Infant Formulas, And WIC-Eligible Nutritionals

Vendors must purchase and provide to WIC customers infant formula from state-approved suppliers. A list of approved suppliers may be obtained at your local WIC agency or found at www.ncdhhs.gov/ncwic. Vendors must retain invoices, receipts, copies of purchase orders, and any other proofs of purchase for all WIC supplemental foods, including infant formula, which details at a minimum: the name of the seller and be prepared entirely by the seller without alteration by the vendor or on the seller's business letterhead; the date of purchase and the date the authorized vendor received the WIC supplemental food at the store if different from the date of purchase; and a description of each WIC supplemental food item purchased, including brand name, unit size, type or form, and quantity. Failure to retain and provide this purchase documentation upon request can lead to disqualification from the WIC Program.

■ Minimum Inventory

Vendors must maintain minimum inventory of WIC approved foods so participants can obtain their prescribed food benefits. This minimum inventory requirement does not apply to free-standing pharmacies. A table of specific minimum inventory requirements for vendors is displayed below.

Minimum Inventory For WIC Vendors

Food Item	Type of Inventory	Quantity
Milk	Whole fluid: gallon	2 gallons
IVIIIK	Skim/low-fat (1%) fluid: gallon	6 gallons
Cheese	1-pound package	2 packages
Cereals	2 types: whole grain (minimum package size 12 ounces)	6 packages total
Eggs	Grade A, large, white: one dozen size carton	2 dozen
Juices	Single strength: 48 ounce container 64 ounce container	4 containers 4 containers
Dried Peas/Beans	1-pound package	2 packages
Peanut Butter	16 to 18-ounce container	2 containers
Tuna	5 to 6-ounce container	6 containers
Bread/Tortillas	16-ounce loaf of bread or package of tortillas	2 loaves or 2 packages or 1 loaf and 1 package
Rice	14 to 16-ounce package	2 packages
Infant cereal	8-ounce box	6 boxes
Infant Fruits and Vegetables	3.5 to 4-ounce container 1 type of fruit and 1 type of vegetable	64 ounces
Infant formula	Milk-based powder: 11-14 ounce Soy-based powder: 11-14 ounce Brands must be the primary contract infant formulas	8 cans 4 cans
Fruits	14 to 16-ounce can: 2 varieties	10 cans
Vegetables (excludes beans in the dried peas & beans category)	14 to 16-ounce can: 2 varieties	10 cans

■ Cash Register System Updates

Vendors must adhere to the following requirements regarding Cash Register System Updates:

Maintain compliance with the eWIC Processor Vendor Agreement, the FNS EBT operating rules, standards and technical requirements, WIC Program Rules, and state and federal regulations, and statutes. Vendors must also maintain point of sale terminals used to support the WIC Program, in accordance to federal policy, as well as maintain a North Carolina eWIC processor certified in-store eWIC system that is available for WIC

redemption processing during all hours of operation.

- ▶ Vendors that use stand-beside device(s) to transact eWIC may decide to upgrade to an integrated system. In order to do that they must:
 - Inform the eWIC processor (FIS) before making **any** change, so that it can be determined if the system needs to be certified and testing can be performed to establish connectivity.
 - Inform the State WIC Agency so that level 3 certification testing can be performed prior to use of the system in the store.
- ▶ Testing performed with the eWIC processor for a new system that a vendor chooses to use does not supersede the level 3 certification testing that must be performed by the State WIC Agency. The state will still need to perform level 3 certification testing.
- ▶ These procedures also apply to vendors who alter the integrated system that they currently use or decide to use a different integrated system altogether.
 - Vendors must inform the State WIC Agency if their integrated cash register system will be altered or revised in any manner that impacts eWIC redemption. This is a requirement detailed in the Terms of Vendor Agreement. Failure to do so may result in the termination of their WIC Vendor Agreement.
- ▶ The State WIC Agency must grant final approval of the system before the new system is altered and/or used by vendors.

(Blank Page)

Store Changes

There are a variety of changes that vendors make which can affect their WIC authorization.

■ Store Ownership

A vendor must notify the local WIC agency or the State WIC Agency when the vendor ceases operation or the store ownership changes. The Vendor Agreement shall be null and void if the store ownership changes. The question of whether a change of ownership has occurred can sometimes be difficult to determine.

- An outright sale of a store constitutes a change of ownership, causing termination of the WIC Vendor Agreement.
- A simple change of corporate form without changes of ownership or personnel and done for legitimate purposes, does not constitute a change of ownership. In these cases, the vendor should sign a new agreement with the agency, keep its vendor number, and continue to transact WIC food and cash-value benefits.
- There are gray areas in which there may be questions regarding a change of ownership. For example, when some partners of a partnership leave and/or new partners join the partnership. In such cases, where there appears to be a "partial" change of ownership, it would be reasonable to evaluate how much impact the change will have on personnel or management. A significant impact on personnel or management may affect the integrity of the store's WIC operation. There can be many variations in this scenario. Local WIC agencies must contact the CNSS WIC Vendor Unit for guidance before making a determination.

■ Vendor Name

If a store's name changes but the owner(s) remain the same, then the vendor must notify the local WIC agency of the change and complete a NC WIC Vendor Information Update (DHHS-779). The local WIC agency must submit a copy of this form to the CNSS, Attention: WIC Vendor Unit.

■ Vendor Address

If a store changes location within three (3) miles, the vendor may keep their vendor identification number. The vendor must notify the local WIC agency of the change and complete a NC WIC Vendor Information Update (DHHS-779). The local WIC agency must submit a copy of this form to the CNSS, Attention: WIC Vendor Unit. Local WIC agency staff must also discuss location changes of greater than three miles with staff in the CNSS WIC Vendor Unit. A change in store location of more than three miles will require the completion of a new Vendor Application and Agreement.

Store Manager

If a store manager changes, the vendor must notify the local program of the change and complete a NC WIC Vendor Information Update (DHHS-779). The local WIC agency must submit a copy of this form to the CNSS, Attention: WIC Vendor Unit.

■ Vendor Ends WIC Agreement

Vendors may end their WIC Vendor Agreement at any time by providing written notice to the local WIC agency 30 days prior to ending WIC authorization.

Vendors should inform their customers of the date after which they will no longer transact WIC food and cash-value benefits. Local WIC agency staff should also post a notice in the WIC clinic area informing participants that the vendor is no longer WIC authorized.

Transacting WIC Benefits

■ eWIC Transactions

A transaction is the process by which a WIC customer presents an eWIC card containing food benefits to a vendor in exchange for authorized supplemental foods allowed by the WIC Program. The transaction must take place at the vendor's store. In other words, WIC customers (the participant, parent, guardian, proxy, or compliance investigators) must select the WIC supplemental food at the vendor's store. Under no circumstances is it acceptable for a vendor to ask a WIC customer for identification. In North Carolina, WIC customers are not required to provide ID when completing WIC transactions. Vendors who transact printed food instruments or cash-value vouchers or eWIC food/cash-value benefits issued by other states run the risk of not being paid.

Local WIC agencies should stress the importance of having all store personnel follow proper WIC procedures. This is the key to proper completion of WIC transactions. If proper procedures are not followed, personnel from the State or Local WIC Program may investigate and/or conduct routine monitoring of the store.

Authorized WIC vendors may not discriminate against WIC customers. For example, an authorized WIC vendor cannot create a separate checkout line for WIC customers.

Vendors must process eWIC transactions accurately, in a timely manner and in accordance with the terms of the North Carolina WIC Vendor Agreement, eWIC Processor Vendor Agreement, FNS EBT operating rules, standards and technical requirements, WIC Program Rules, and state and federal regulations, and statutes.

■ The Approved Product List (APL)

To appropriately configure an eWIC system to approve WIC supplemental foods for purchase, vendors must be provided with the approved product list also known as the APL. Updates are made to the APL to add new products, modify existing products and delete discontinued products, as necessary. Vendors with stand-beside devices will automatically have the APL programmed into the device when they receive it from the eWIC processor and will receive updates to the APL through automated downloads. To obtain the most updated APL, vendors with a stand-beside device must unplug and plug back in the device prior to performing eWIC transactions for the day. Regardless of the type of eWIC system used, vendors must ensure that the APL is downloaded to each eWIC device/outlet in their store at least once every 24 hours.

Vendors, manufacturers and wholesale suppliers may submit requests to update/add UPCs to the APL by completing the web-based *NC WIC Approved Product Registration Form*. This form and the *NC WIC Approved Foods Nutrition Criteria* can be found at www.ncdhhs.gov/ncwic. The *NC WIC Approved Foods Nutrition Criteria* should be reviewed before a UPC is submitted for approval.

■ Mapping Requirement for Fresh Produce

Fresh fruits and vegetables must be mapped to a corresponding product look-up (PLU) code in the North Carolina WIC APL file or to the standard generic PLU for produce (4469) or

organic produce (94469). This is a required process necessary to ensure that WIC customers can use their eWIC card to obtain fresh fruits and vegetables with their cash-value benefits. If mapping is not completed appropriately, produce which should be available for redemption with eWIC cash-value benefits will be denied when a WIC customer attempts to purchase it. If a WIC customer cannot purchase fresh produce with their cash-value benefits available on their eWIC card, then the vendor has failed to comply with eWIC processing requirements. Failure by a vendor to process eWIC transactions accurately may result in termination of the WIC Vendor Agreement.

■ At the Check-Out Counter

If the vendor uses a **stand-beside device** provided by the eWIC processor, the process is as follows:

- 1. The WIC customer must first separate WIC supplemental foods from foods which will not be included in the transaction. If a vendor chooses to use stand-beside device(s), items purchased with WIC benefits will be a separate transaction from non-WIC items purchased by the WIC customer.
- 2. The WIC customer then swipes the card through the device and enters their PIN to authorize the transaction If the system is not reading the card number when it is swiped, the card number may be manually entered by the WIC customer. The vendor must never manually enter the eWIC card number or enter the PIN for the WIC customer.
- 3. The vendor then scans the UPC or PLU code into the POS system for the approved supplemental food, fruit or vegetable presented for purchase by the WIC customer in the type and size available on the WIC customer's eWIC account. If the scanning device is not working, then the vendor can manually enter the correct UPC/PLU code. Foods presented for purchase that are not WIC-approved will be rejected by the system and cannot be deducted from the WIC customer's benefit balance.
- 4. Once the UPC/PLU code is scanned into the POS system, the vendor must scan the item into their cash register system to determine the price for the item. Then the vendor must enter the quantity transacted and item price into the POS system.
 - Steps 3 and 4 must be repeated for every approved supplemental food, fruit or vegetable presented for purchase by the WIC customer.
- 5. The vendor then enters any discounts which the WIC customer is eligible for into both systems.
- 6. The vendor calculates a total and then submits the transaction using the stand-beside device.
- 7. The vendor provides the WIC customer with a receipt printed from the stand-beside device which shows the items purchased and the remaining balance. The transaction is then completed/finalized in the store system.

If the vendor uses a multi-function (integrated) system, the process is as follows:

1. The vendor scans the UPC(s) and/or PLU codes for all items presented for purchase by the WIC customer, including the UPC/PLU codes for the supplemental foods, fruits or vegetables. If the scanning device is not working, then the vendor can manually enter the correct UPC(s)/PLU codes to complete the transaction. With integrated systems, it is not

necessary to separate items for purchase with eWIC benefits. Integrated systems are programmed to select the correct foods by UPC/PLU code and subtract them from the WIC customer's benefit balance. Also, foods presented for purchase that are not WIC-approved, will be rejected by the system and cannot be deducted from the WIC customer's benefit balance.

- 2. The WIC customer swipes the card through the card reader device and enters their PIN to authorize the transaction. This can be done at any time during the transaction. If the system is not reading the card number when it is swiped, the card number may be manually entered by the WIC customer. The vendor must never manually enter the eWIC card number or enter the PIN for the WIC customer.
- 3. The vendor's cash register system determines the items that will be applied to the eWIC card and then deducted from the customer's benefit balance.
- 4. The vendor applies all discounts for which the WIC customer is eligible.
- 5. The WIC customer reviews items and then confirms the amount.
- 6. The vendor then submits the transaction.
- 7. The vendor's cash register system receives the response and the remaining balance for the transaction (if any) is presented to be paid.
- 8. If there are remaining items, they must be paid for using another tender type (credit/debit, cash or SNAP).
- 9. The vendor provides the WIC customer with a receipt which shows the items purchased and the remaining benefit balance.

When a multi-tender transaction is performed, the WIC customer must swipe their eWIC card first before any other tender type is applied to ensure that the proper items are deducted from the WIC customer's benefit balance before another tender is used for the purchase.

NOTE: The transaction guidelines for integrated systems may vary slightly based on the POS system used. Vendors with integrated systems should refer to the guidance provided for their POS system for more comprehensive instructions on how to transact eWIC using their system.

■ Receipt of Purchase Requirements

The printed receipt provided to the WIC customer is a record of what was purchased at the vendor's store. Vendors must provide WIC customers with printed receipts in accordance with receipt requirements listed in the USDA, FNS, WIC EBT Operating Rules which can be accessed using the link below: <a href="https://fns-printed-customers.com/https:/

prod.azureedge.us/sites/default/files/wic/WICEBTTechnicalImplementationGuide2018.pdf

■ Additional eWIC Transaction Requirements

When performing eWIC transactions, the vendor must:

1. Provide to the WIC customer only the approved supplemental foods, fruits, and vegetables contained in the APL after it has been determined that the WIC customer has an available balance on the date of the transaction. The WIC customer is not required to get all of the supplemental foods available on their benefit balance or get the full dollar value of the cash-value benefits; however, a WIC customer may obtain more fruits and

vegetables than the full dollar value of the cash-value benefits if the WIC customer pays the difference. This is known as a split tender transaction. Tax may be charged on the amount that exceeds the value of the cash-value benefit if the excess amount is paid in cash or other methods accepted by the vendor, except for SNAP benefits;

- 2. Not scan codes from UPC codebooks or reference sheets;
- 3. Only transmit the current shelf price of all WIC-approved supplemental foods purchased in the correct sizes, quantities and the total dollar amount of all WIC-approved supplemental foods purchased;
- 4. Ensure that the checkout process for eWIC allows a reasonable degree of security for protecting the PIN used by the WIC customer;

■ Transacting Food Benefits at Free-standing Pharmacies

Authorized free-standing pharmacies can transact only food benefits issued for exempt infant formula and WIC-eligible nutritionals. Food benefits for authorized fruits and vegetables and any foods other than exempt infant formula and WIC-eligible nutritionals will not be paid to free-standing pharmacies. A list of these exempt infant formulas and WIC-eligible nutritionals can be found on the Community Nutrition Services Section web site at www.ncdhhs.gov/ncwic or obtained from the local WIC agency.

■ Payment To Vendors For eWIC Transactions

Vendors receive payment for all eWIC transactions processed in their store through an Automated Clearinghouse (ACH) system in which payments are directly deposited into their bank account. If a vendor submits an item price that is above the NTE, their payment will be decreased to the NTE amount for the item. Vendors are required to provide their bank account information to the eWIC processor, including any changes in bank information, to ensure payment for eWIC transactions.

■ eWIC System Installation, Upgrades and Maintenance

Vendors must also comply with the following policies regarding eWIC system installation, upgrades and maintenance:

- 1. Connect the vendor's in-store system for each eWIC device/outlet covered by the WIC Vendor agreement to the State's eWIC system at least once each 24-hour period to download reconciliation files and the North Carolina APL.
- 2. Maintain POS terminals used to support the WIC Program in accordance with the minimum lane coverage requirements (See Attachment 3) listed below:
 - a. Superstores and supermarkets: There will be one POS terminal for every \$11,000 in monthly WIC redemption up to a total of four POS terminals or the number of lanes in the location, whichever is less;
 - b. All other vendors: There will be one POS terminal for every \$8,000 in monthly redemption up to a total of four POS terminals, or the number of lanes in the location; whichever is less.
- 3. Maintain a North Carolina eWIC processor certified in-store eWIC system that is available for WIC redemption processing during all hours the store is open;
- 4. Request the North Carolina eWIC processor re-certify its in-store system if the vendor alters or revises the system in any manner that impacts the eWIC redemption or claims processing system after initial certification is completed. The following applies:

- a. If the eWIC system is reconfigured or modified by the vendor and/or other parties in such a way that the WIC in-store system no longer exhibits the required system accuracy, integrity or performance required and under which requirements the WIC in-store system was certified, the State will not accept a redemption;
- b. The vendor is liable for the costs of all recertification events needed to return the eWIC system for all eWIC devices/outlets covered by this agreement to full compliance with the State agency's system requirements. Failure to seek recertification when the vendor's system is altered/revised shall subject the vendor to the financial liabilities for all transactions processed
- 5. For vendors with integrated systems, obtain EBT card readers to support eWIC transactions within their store(s). The vendor must ensure that the EBT card readers they obtain meet all EBT and North Carolina EBT Processor requirements. The vendor must:
 - a. Purchase EBT card terminals that are capable of properly reading eWIC card transactions;
 - b. Ensure that the EBT terminal(s) will be supported by integrated software that is fully capable of supporting WIC in-lane transactions. The vendor's POS system must meet state certification requirements, including interoperability and North Carolina eWIC provider requirements, prior to being placed in operation to accept EBT transactions.
 - c. Acknowledge that the performance of maintenance, cost of maintenance and cost of future replacement of terminals is the vendor's sole responsibility;
- 6. Not charge to the North Carolina WIC Program:
 - a. any third-party commercial processing costs and fees incurred by the vendor from eWIC multi-function equipment. Commercial transaction processing cost and fees imposed by a third-party processor that the vendor elects to use to connect to the eWIC system of the state shall be paid by the vendor;
 - b. interchange fees related to eWIC transactions;
 - c. ongoing maintenance, processing fees or operational costs for vendor systems and equipment used to support eWIC unless the State agency determines the vendor is necessary for participant access.
- 7. Notify the WIC Program within 24 hours of any periods of time during which they do not maintain an Agreement with the state WIC Program's eWIC Processor or a third-party processor that has been certified according to criteria established by the state WIC Program's eWIC Processor.

■ Lost eWIC Cards

Should an eWIC card be found on the vendor's property and go unclaimed for 24 hours, the vendor must return the card to the local WIC agency as soon as possible. The vendor must not hold or use a WIC customer's eWIC card and PIN for any reason.

■ Equitable Treatment and In-Store Promotions

Federal WIC regulation 7 CFR 246.12(h)(3)(iii) requires WIC-authorized vendors to offer WIC customers the same courtesies that are offered to non-WIC customers. Per WIC Policy Memorandum from the USDA, dated February 7, 2014, WIC authorized vendors may not treat WIC customers differently from non-WIC customers by excluding them from in-store promotions. This means that WIC-authorized vendors must offer in-store promotions to WIC customers that are offered to non-WIC customers and cannot disallow the use of in-store promotions in WIC transactions that are allowed in non-WIC transactions. Similarly, WIC-

authorized vendors may not treat WIC customers differently by offering in-store promotions that are not offered to non-WIC customers. Failure to provide the same courtesies to WIC customers, as outlined above, is a violation of Federal WIC regulations, thereby constituting a vendor violation.

In-store promotions are defined collectively as incentive items, vendor discounts, and coupons. An incentive item is an item or service provided by a vendor to attract customers or encourage customer loyalty. Incentive items may include free beverages, foods, or baby products with the purchase of a certain WIC supplemental food. A vendor discount is defined as an in-store promotion that reduces the price or increases the quantity of a given product (see Attachment 4). A vendor discount may also result from the use of a coupon. The most common types of vendor discounts are as follows:

- ▶ Buy One, Get One Free (BOGO)
- Buy One, Get One at a Reduced Price
- Free Ounces Added to Food Item by Manufacturer (Bonus Size Items)
- ▶ Transaction Discounts
- Store Loyalty/Rewards Cards
- Manufacturers' Cents Off Coupons

Cash back is not permitted as a result of vendor discounts in any eWIC transaction.

Also, please note that although there are different types of vendor discounts that can be used, the WIC customer is not responsible for paying tax which results from the use of the vendor discount, e.g., the value of a coupon. In addition, as with any eWIC transaction, vendors should not return any change to the WIC customer.

Example: A WIC customer has a \$.50 discount coupon for a WIC approved cereal. The cashier should ring up the WIC foods and enter that total, less the \$.50, in the "Pay Exactly" box of the FI. Tax should not be charged nor change given to the WIC customer.

Value of WIC Item	Coupon Value	"Pay Exactly" Amount
\$9.80	.50¢	\$9.30

^{*}Definitions for the most common vendor discounts may be found in Attachment 4 of this chapter.

■ Vendor Discounts and eWIC

The USDA WIC EBT Operating Rules specify how vendors are to apply vendor discounts when processing eWIC transactions. The most frequent vendor discount encountered is the buy one, get one free (BOGO) promotion. This is a quantity discount that many vendors use statewide. In a true BOGO, the customer pays for one item and the second item is free. If this occurs when a WIC customer uses their eWIC card to transact benefits, the free item cannot

be deducted from the WIC participant's benefit balance or reported to the State agency. If a food item is advertised as "Buy one, get one free" with the disclosure that each item is sold for half the advertised price, both food items must be redeemed and deducted from the WIC customer's WIC benefits and must reflect an item price of half the advertised price in the transaction. It is very important that the disclosure be placed in all advertising relevant to the promotion. For more information regarding application of vendor discounts, review the USDA, FNS, WIC EBT Technical Implementation Guide at https://fns-prod.azureedge.us/sites/default/files/wic/WICEBTTechnicalImplementationGuide2018.pdf.

(Blank Page)

Vendor Routine Monitoring

The State WIC Agency is required by federal WIC regulation to monitor its vendors for compliance with WIC Program requirements.

■ Routine Monitoring

Routine monitoring is overt, on-site monitoring during which program representatives identify themselves to vendor personnel. Routine monitoring is conducted by the local WIC agency staff. The dates of monitoring visits are unannounced.

A routine monitoring visit includes, but is not limited to, the following:

- Review of infant formula invoices, receipts, copies of purchase orders, and any other proofs of purchase;
- Price checks: Verify that the current shelf prices of all WIC supplemental foods are marked on the foods or are posted on the shelf or display case at all times. Record the shelf price of all items reviewed as part of minimum inventory requirements;
- Treatment of WIC customers;
- Food items obtained: Determine if the vendor permits WIC customers to get non-WIC food items with WIC food benefits;
- Ensure that equipment used to transact eWIC is accessible to the WIC customer and meets minimum lane coverage criteria (refer to Attachment 3);
- Inventory of WIC supplemental foods: Determine if the vendor has the required minimum inventory of North Carolina approved WIC supplemental foods in the store for purchase;
- Quality (freshness): Verify that the WIC supplemental foods in the store for purchase are within the manufacturer's expiration date and ensure that the supplemental foods are fresh and of good quality;
- Verify that the vendor does not use the "WIC" acronym or logo in the store name, advertising, promotional literature, or on WIC supplemental food stickers, tags, or labels;
- Review of vendor procedures
 - Cashier procedure for eWIC transactions;
 - Cashier procedure for split tender transactions; and
 - Steps for reporting problem participants and eWIC transactions.
- Address any problems, comments, and questions expressed by the vendor. This is also an opportunity for the vendor to receive training.

If violations are found, the vendor must take steps to correct the violation(s), such as:

- Immediately stock in the store for purchase the required minimum inventory of WIC supplemental foods;
- Immediately remove expired WIC supplemental foods from the shelf; and
- Immediately mark the current shelf prices of all WIC supplemental foods on the foods or post the prices on the shelf or display case.

If violations are cited, the local WIC agency must re-monitor the vendor. Failure to correct violations cited during routine monitoring visits can lead to the disqualification of the vendor from the WIC Program.

■ Monitoring Requirements

Routine monitoring of all vendors

Local WIC agencies must monitor *each vendor* at least once every three (3) federal fiscal years as well as monitor at least one third (33.3%) of their vendors each federal fiscal year. The minimum number of vendors to be monitored is based on the number of active vendors in the service area on September 30 of each year. Therefore, the minimum number to be monitored can increase with the addition of new vendors during the year. *NOTE: A federal fiscal year begins on October 1st and ends on September 30th*.

Routine monitoring of new vendors

Once new vendors are authorized, local WIC agencies must monitor these vendors by the end of the federal fiscal year following the date of their authorization approval. Example: Vendor is authorized November 2023; a routine monitoring must be performed by September 30, 2025.

Follow-up monitoring when deficiencies are found

Local WIC agencies must perform a follow-up monitoring when deficiencies are identified during a monitoring visit. This follow-up monitoring must occur within twenty-one (21) days of the most recent monitoring visit with findings.

Monitoring at the request of the Community Nutrition Services Section (CNSS)

Local WIC agencies must monitor a vendor within seven (7) days of a request to do so by the CNSS WIC Vendor Unit.

Monitoring related to violations assessed and/or disqualifications

In addition to routine monitoring, local WIC agencies must perform an additional monitoring of any vendor in the next federal fiscal year who:

- has had two (2) or more violations assessed (same or different) in the previous federal fiscal year.
- has been disqualified from the program within the last three (3) years and is now participating.

■ Documentation Requirements

Local WIC agencies must document all monitoring visits on the WIC Vendor Monitoring Report form (DHHS 2925). Refer to the <u>WIC Vendor Manual</u> for a copy of this form. The WIC Vendor Monitoring Report form may be ordered from the CNSS using the CNSS Requisition form. The requisition form and the WIC Vendor Manual may also be downloaded from <u>www.ncdhhs.gov/ncwic</u>.

Upon completion of the monitoring visit, local WIC agencies should leave the <u>signed</u> pink copy of the report with the vendor. The monitoring results must be entered into the Crossroads system by the local WIC agency monitor. The white copy of the report should be sent to the CNSS, Attention: WIC Vendor Unit within two (2) business days of the visit. The yellow copy should be kept in the WIC vendor's file at the local WIC agency.

(Blank Page)

Vendor Sanction System

■ Types Of Violations

The North Carolina WIC Program sanction system is predominantly a pattern-based sanction system that requires disqualification of a vendor from the WIC Program for Program violations.

Federal and State-Established Violations

Program violations include both federal and state-established violations. The disqualification periods for federal violations range from one (1) year to permanent disqualification. A vendor's disqualification for federal violations may also jeopardize the vendor's Supplemental Nutrition Assistance Program (SNAP) authorization. The disqualification periods for state violations range from sixty (60) days to one (1) year and do not affect a vendor's SNAP authorization. Each violation has a required disqualification period for a specified number of occurrences. For example, two (2) occurrences of vendor overcharging within a twelve (12)-month period require a three (3)-year disqualification. In addition, three (3) occurrences of failure to stock the required minimum inventory within a twelve (12)-month period require a one hundred and eighty (180)-day disqualification. Please refer to the Vendor Sanction System (See Attachment 5) for the number of occurrences and the required disqualification period for each violation. The State WIC Agency will provide the vendor written notification of an initial violation that requires a pattern of occurrences to impose a disqualification, unless the State WIC Agency determines that notifying the vendor would compromise an investigation. This notice requirement does not apply to inventory audits and to violations that require disqualification after a single occurrence.

■ Vendor Disqualification

Disqualified vendors can no longer transact WIC food benefits and if provided with a standbeside device(s) to complete eWIC transactions, must return the devices to the eWIC contractor as soon as possible.

Prior to disqualifying a vendor, the State WIC Agency must consider whether it would result in inadequate participant access. In rare cases, the State WIC Agency and the local WIC agency might decide that disqualifying a vendor would cause undue participant hardship. The Participant Access Form (See Attachment 6) must be completed by local WIC agency staff for disqualifications based on undercover compliance buy investigations and inventory audits. The Participant Hardship Form (See Attachment 7) is used in disqualifications based on monitoring visits. In these situations, the State WIC Agency might elect to assess a civil money penalty rather than disqualify the vendor.

Vendors that have completed the disqualification period should contact their local WIC agencies if they wish to reapply. Reauthorization is not automatic. Vendor training is required and subject to the schedules of the local WIC agencies.

■ Vendor Claims

When the State WIC Agency determines the vendor has committed a vendor violation that affects payment to the vendor, the State WIC Agency will deny payment or assess a claim. The State WIC Agency has the authority to deny payment or assess a claim in the amount of the full purchase price of all food benefits affected by the vendor violation. Denial of payment or assessment of a claim may be based on violations detected through inventory audits, compliance buy investigations or any other means the State WIC Agency deems necessary to determine Program compliance. Denial of payment by the State WIC Agency or payment of a claim by the vendor for a vendor violation does not negate any other sanctions applicable to the vendor for the violation. For example, if a vendor is assessed a claim and disqualified, the vendor must pay the claim and be disqualified for the time period applicable to the violation committed. Vendors must reimburse the State WIC Agency in full or agree to a repayment plan with the State WIC Agency within thirty (30) days of written notification of a claim. If a vendor fails to reimburse the State WIC Agency in full or agree to a repayment plan within thirty (30) days of written notification of a claim, the WIC Vendor Agreement will be terminated. Vendor claims are not subject to appeal other than the opportunity to justify or correct as permitted by 7 CFR 246.12 (k)(3). Additionally, a vendor applicant cannot be authorized if any of the vendor applicant's owners, officers or managers currently has or previously had a financial interest in a WIC vendor that was assessed a claim by the WIC Program and the claim has not been paid in full.

Appeals

Vendors can appeal adverse actions taken by the State WIC Agency. Refer to Chapter 14 for additional information on the appeal process.

■ Reasons For An Appeal

Vendors can appeal a decision and receive a full administrative review for any one of the following reasons:

- Denial of authorization based on the vendor selection criteria for competitive pricing or for minimum variety and quantity of authorized supplemental foods or on a determination that the vendor is attempting to circumvent a sanction.
- Termination of an agreement for cause.
- Disqualification.
- Imposition of a fine or a civil money penalty in lieu of disqualification.
- Denial of authorization based on the vendor selection criteria for business integrity or for a current Supplemental Nutrition Assistance Program (SNAP) disqualification or civil money penalty for hardship.
- The application of the State Agency's vendor peer group criteria and the criteria used to identify vendors that are above-50-percent vendors or comparable to above-50-percent vendors.
- Denial of authorization based on the State Agency established vendor selection criterion if the basis of the denial is a WIC vendor sanction or a SNAP withdrawal of authorization or disqualification.
- Denial of authorization based on the State Agency's vendor limiting criteria.
- Denials of authorization because a vendor submitted its application outside the timeframes during which applications are being accepted and processed by the State WIC Program.
- Termination of an agreement because of a change in ownership or location or cessation of operations.
- Disqualification based on a trafficking conviction.
- Disqualification based on the imposition of a SNAP civil money penalty for hardship.
- Disqualification or a civil money penalty imposed in lieu of disqualification based on a mandatory sanction imposed by another WIC State Agency.
- A civil money penalty imposed in lieu of disqualification based on a SNAP disqualification.
- Denial of an application based on a determination of whether a vendor applicant is currently authorized by SNAP.

Vendors cannot appeal the following:

- The validity or appropriateness of the State Agency's vendor limiting criteria or vendor selection criteria for minimum variety and quantity of supplemental foods, business integrity, and current Supplemental Nutrition Assistance Program disqualification or civil money penalty for hardship.
- The validity or appropriateness of the State agency's selection criteria for competitive price, including, but not limited to, vendor peer group criteria and the criteria used to identify vendors that are Predominantly WIC Vendors (PWVs) or comparable to PWVs.
- The validity or appropriateness of the State WIC Agency's participant access criteria and the State WIC Agency's participant access determinations.
- The State WIC Agency's determination to include or exclude an infant formula manufacturer, wholesaler, distributor, or retailer from the list required.
- The validity or appropriateness of the State WIC Agency's prohibition of incentive items and the State WIC Agency's denial of a PWV's request to provide an incentive item to WIC customers.
- The State WIC Agency's determination whether to notify a vendor in writing when an investigation reveals an initial violation for which a pattern of violations must be established in order to impose a sanction.
- The State WIC Agency's determination whether a vendor had an effective policy and program in effect to prevent trafficking and that the ownership of the vendor was not aware of, did not approve of, and was not involved in the conduct of the violation.
- Denial of authorization if the State WIC Agency's vendor authorization is subject to the procurement procedures applicable to the State WIC Agency.
- The expiration of a vendor's agreement.
- Disputes regarding food benefit payments and vendor claims (other than the opportunity to justify or correct a vendor overcharge or other error).
- Disqualification of a vendor as a result of disqualification from SNAP.

■ Filing An Appeal

If a vendor appeals, the appeal must be filed within 30 days of receiving a Notice of Intent to Disqualify. The communication from the State WIC Agency will inform the vendor of their right to appeal and the procedure to do so. Vendors who have submitted a request for appeal are allowed to transact WIC food benefits during the appeal process.

WIC VENDOR MANAGEMENT CUSTOMER SERVICE ISSUES FORM

PURPOSE To report service issues about WIC vendor activity.

PREPARATION The Local WIC Agency staff must complete Section I of the form. It may be

faxed to the WIC Vendor Unit at 919-870-4895, sent by email to the following email address: NCWICVendorQuestions@dhhs.nc.gov, or mailed to the

following address:

WIC Vendor Unit

Community Nutrition Services Section Division of Child and Family Well-Being

1914 Mail Services Center

5601 Six Forks Road Raleigh, North Carolina 27699-1914

RETENTION AND DISPOSITION

This form must be retained in accordance with records retention requirements of the North Carolina Department of Cultural Resources and the North Carolina

Department of Health and Human Services.

WIC VENDOR MANAGEMENT CUSTOMER SERVICE ISSUES FORM

SECTION I: CUSTOMER SERVICE ISSUE DOCUMENTATION STAFF NAME: _____ TITLE: ____ _____ DATE: _____ AGENCY: ISSUE CREATION DATE: _____ INCIDENT DATE: TARGET RESOLUTION DATE: IS ISSUE CONFIDENTIAL? □Yes □No **ISSUE REPORTED BY:** ☐ Family/Participant Family ID ☐ WIC Staff User ID □ Vendor Vendor ID Comments____ □ Other ☐ Anonymous **ISSUE REPORTED ABOUT:** ☐ Family/Participant Family ID ☐ WIC Staff User ID □ Vendor Vendor ID ☐ Policy/Procedure Comments _____ Comments_____ ☐ Other ISSUE TYPE: **ASSIGNED TO:** ☐State WIC Agency □Local WIC Agency Name of Local Agency Name of Clinic _____ ☐ Clinic **DESCRIPTION OF ISSUE(S): SECTION II: RESOLUTION OF ISSUE(S):**



Family ID:	
Fransaction Date/Time:	Vendor Number/Name: Participant Statement
	·

Dependent on the participant complaint, please ask the participant following questions.

1. What was the brand(s), quantity, product size and item(s) you were trying to purchase?

Brand Name	Quantity	Product Size	ltem

2.	Please provide the UPC for the item(s) you were trying to purchase. Please include all digits starting with the number to the farthest left and ending with the number to the farthest right.
3.	Please describe the transaction (Only WIC items, mixed basket, etc.).
4.	Did you present yourself as WIC participant or state that you were using your WIC/eWIC card?
5.	Did the cashier verbally tell you the item(s) was not WIC approved or, as items were scanned, did the items not ring up as WIC approved?

Date: _____

6.	Did you use your <i>ebt</i> EDGE SM app to scan the item(s) to see if they were WIC approved prior to the transaction?		
7.	Ask the participant if they have their receipts. If so, please make copies and attach to the form. In the box below, please describe your initial findings after viewing the receipts and listening to the participant's statement.		

TIPS AND ADDITIONAL INFORMATION

- Please inform and strongly encourage participants to take pictures of the UPC for the item(s) in question.
- Please remind participants to contact the local agency during or immediately after the incident has occurred.
- Please inform participants to keep all receipts and bring the receipts to the clinic if they are reporting an issue that occurred at the store.
- Please send Local Agency Vendor Triage Forms to the following email address: <u>NCWICVendorQuestions@dhhs.nc.gov</u>.

Date: _____



(Blank Page)

Date: _____

MINIMUM LANE COVERAGE CRITERIA

Per the Terms of WIC Vendor Agreement, vendors must maintain Point of Sale (POS) terminals to support the WIC Program in accordance with the minimum lane coverage provisions of 7 C.F.R. 246. 12(z)(2) as shown below:

Superstores and Supermarkets

Number of Terminals	Monthly Redemption Threshold
1	\$0 - \$11,000
2	\$11,001 - \$22,000
3	\$22,001 - \$33,000
4	\$33,001 and above

All Other Vendors

Number of Terminals	Monthly Redemption Threshold
1	\$0 - \$8,000
2	\$8,001 - \$16,000
3	\$16,001 - \$24,000
4	\$24,001 and above



VENDOR DISCOUNTS

A vendor discount is an in-store promotion that reduces the price or increases the quantity of a given product. Please remember that per Federal regulations [7 CFR 246.12 (h)(3)(iii)], WIC-authorized vendors may not treat WIC customers differently by not extending the same vendor discounts to them that are extended to non-WIC customers. Similarly, WIC authorized vendors may not treat WIC customers differently by offering them vendor discounts that are not offered to non-WIC customers. Common vendor discounts are listed below:

Buy One, Get One Free (BOGO)

In this promotion, the WIC-authorized vendor sells one WIC food item and provides a second identical food item or a different item at no additional cost. For example, a vendor offers a free box of cereal with each box of cereal that is purchased. This is a quantity discount. Using a BOGO promotion allows WIC customers to get additional quantities of WIC foods or non-WIC items at no cost. If the free item in a BOGO promotion is a WIC food item, it should not be deducted from the participant's WIC benefits.

Buy One, Get One at a Reduced Price

In this promotion, the WIC vendor sells one WIC food item at full price and sells either a second identical WIC food item or a different food item at a reduced price. For example, a vendor offers a half-price box of cereal with each box of cereal that is purchased at regular price. A buy one, get one at a reduced-price promotion is a price discount. In a transaction that only includes WIC items, this discount type only applies when the second, reduced price item is a WIC food item and the WIC customer has the item in his or her benefits balance. In this case, the WIC Program would benefit from this vendor discount by being charged the lower price for the second box of cereal.

Free Ounces Added to Food Item by Manufacturer (Bonus Size Items)

In this promotion, a food manufacturer adds extra ounces to a product at no extra cost to the consumer. For example, instead of offering 16 ounces of cereal in a box, a manufacturer may temporarily offer a bonus size 18 ounce box of cereal at the same price. This promotion is a quantity discount. When a bonus size item is purchased by a WIC customer, the vendor should redeem the WIC food instrument or cash-value voucher as if the original size (16 ounce) item were purchased.

Transaction Discounts

In this type of promotion, the WIC vendor applies a fixed amount discount or a discount percentage to the total dollar amount of the purchase. For example, the offer may be for \$10 off or 10% off when \$50 or more in groceries are purchased. A transaction discount is a price discount on the total purchase. In a transaction that only includes WIC items, the Program would benefit from the vendor discount being applied to the transaction.

Store Loyalty/Rewards Cards

WIC-authorized vendors may provide a card or token that provides additional vendor discounts for frequent or regular customers. WIC customers are not required to use loyalty/rewards cards, nor are WIC-authorized vendors required to scan a "dummy" card for WIC customers who do not have their own cards. Store loyalty/rewards cards may provide a variety of quantity and/or price discounts. These vendor discounts should be processed by vendors as outlined above, according to type.

Manufacturers' Cents Off Coupons

Manufacturers' cents off coupons allow customers to purchase certain items at a lower price. For example, a coupon may offer a price discount of 50 cents off a box of cereal. In a transaction that only includes WIC items, the value of the coupon would be applied to the WIC transaction, thus benefiting the Program.

NOTE: Cash back is not permitted as a result of vendor discounts in any WIC transaction. Also, although there are different types of vendor discounts that can be used, the WIC customer is not responsible for paying tax which results from the use of the vendor discount, e.g., the value of a coupon. In addition, as with any WIC transaction, vendors should not return any change to the WIC customer.

If you have any questions related to vendor discounts, please contact your Local WIC Agency.

VENDOR SANCTION SYSTEM

FEDERAL MANDATORY VENDOR SANCTIONS

	VIOLATIONS	DISQUALIFICATION PERIOD
A.	A vendor criminally convicted of trafficking in food benefits or selling firearms, ammunition, explosives, or controlled substances (as defined in 21 USC 802) in exchange for food benefits. A vendor is not entitled to receive any compensation for revenues lost as a result of such violation.	Permanent
В.	One (1) occurrence of buying or selling food benefits for cash (trafficking) or one occurrence of selling firearms, ammunition, explosives, or controlled substances (as defined in 21 USC 802) in exchange for food benefits.	6 years
C.	One (1) occurrence of the sale of alcohol or alcoholic beverages or tobacco products in exchange for food benefits.	3 years
D.	Claiming reimbursement for the sale of an amount of a specific supplemental food item which exceeds the store's documented inventory of that supplemental food item for six or more days within a 60-day period. The six or more days do not have to be consecutive days within the 60-day period. Failure or inability to provide records or providing false records required under 10A NCAC 43D.0708 (24) for an inventory audit shall be deemed a violation of 7 C.F.R.246.12 (I)(1)(iii)(B) and 10A NCAC 43D.0710 (a)(1).	3 years
E.	Two (2) occurrences of vendor overcharging within a 12-month period.	3 years
F.	Two (2) occurrences within a 12-month period of receiving, transacting or redeeming food benefits outside of authorized channels, including the use of an unauthorized vendor or an unauthorized person.	3 years
G.	Two (2) occurrences within a 12-month period of charging for supplemental food not received by the WIC customer.	3 years
H.	Two (2) occurrences within a 12-month period of providing credit or non-food items, other than alcohol, alcoholic beverages, tobacco products, cash, firearms, ammunition, explosives, or controlled substances as defined in 21 USC 802, in exchange for food benefits.	3 years
I.	Three (3) occurrences within a 12-month period of providing unauthorized food items in exchange for food benefits, including charging for supplemental foods provided in excess of those listed on the food benefit balance.	1 year
J.	2 nd sanction, excluding sanctions for trafficking convictions and SNAP disqualifications.	Double sanctions
K.	3 rd sanction, excluding sanctions for trafficking convictions and SNAP disqualifications.	Double sanctions and No CMP option
L.	Disqualification from SNAP	Same length of time as the SNAP disqualification and may begin at a later date than the SNAP disqualification

STATE VENDOR SANCTIONS

	VIOLATIONS	DISQUALIFICATION PERIOD
A.	Two (2) occurrences within a 12-month period of discrimination on the basis of WIC participation as referenced in 10A NCAC 43D.0708 (31).	1 year
В.	Three (3) occurrences within a 12-month period of failure to properly transact WIC food benefits by manually entering the EBT card number or entering the PIN into the POS instead of the WIC participant, scanning the UPC or PLU codes from UPC codebooks or reference sheets when completing a WIC participant's EBT transaction, not entering the correct quantity and item price or not providing the WIC participant with a receipt that shows the items purchased and the participant's remaining food benefit balance.	1 year
C.	Three (3) occurrences within a 12-month period of requiring a cash purchase to transact WIC food benefits.	1 year
D.	Three (3) occurrences within a 12-month period of contacting a WIC customer in an attempt to recoup funds for food benefits or contacting a WIC customer outside the store regarding the transaction or redemption of WIC food benefits.	270 days
E.	Three (3) occurrences within a 12-month period of failure to provide program-related records referenced in 10A NCAC 43D.0708 (24) when requested by WIC staff, except as provided in 10A NCAC 43D.0708 (24) and 10A NCAC 43D.0710 (a)(1) for failure or inability to provide records for an inventory audit.	180 days
F.	Three (3) occurrences within a 12-month period of failure to provide the information referenced in 10A NCAC 43D.0708 (25) when requested by WIC staff.	180 days
G.	Three (3) occurrences within a 12-month period of failure to stock the minimum inventory specified in 10A NCAC 43D.0708 (17).	180 days
Н	Three (3) occurrences of failure to make EBT point of sale equipment accessible to WIC customers to ensure that EBT transactions are completed in accordance with Rule .0708	180 days
I.	Three (3) occurrences within a 12-month period of failure to comply with minimum lane coverage criteria required by 7 CFR 246.12(z)(2) and Rule .0708(20)(c).	90 days
J.	Three (3) occurrences within a 12-month period of stocking WIC supplemental foods outside of the manufacturer's expiration date.	90 days
K.	Five (5) occurrences within a 12-month period of failure to submit a WIC Price List as required by 10A NCAC 43D.0708 (26).	90 days
L	Three (3) occurrences within a 12-month period of failure to allow monitoring of a store by WIC staff.	90 days
M.	Three (3) occurrences within a 12-month period of failure to mark the current shelf prices of all WIC supplemental foods on the foods or have the prices posted on the shelf or display case.	60 days
N.	Five (5) occurrences within a 12-month period of requiring the purchase of a specific brand when more than one WIC supplemental food brand is available.	60 days

North Carolina Department of Health and Human Services
Division of Child and Family Well-Being/Community Nutrition Services Section/WIC Vendor Unit
1914 Mail Service Center, 5601 Six Forks Road, Raleigh, NC 27699-1914
Tel: 919-707-5800 Fax: 919-870-4818

PARTICIPANT ACCESS FORM

COUNTY:		DATE:
WIC DIRECTOR:		HEALTH DIRECTOR:
VENDOR:		LOCAL AGENCY CONTACT:
WIC VENDOR #:		PHONE #:
DATE VENDOR SIGNED MOST CURRENT AGREEMENT:		
1.	ARE ANY WIC VENDORS WITHIN ONE MILE OF T DOCUMENT THE DISTANCE.	THE HEALTH DEPARTMENT? IF SO, LIST AND
2.	IF THIS VENDOR IS IN THE CITY LIMITS, WHAT VENDOR? (THIS MAY INCLUDE VENDORS TO DOCUMENT THE DISTANCE	
3.	IF THIS VENDOR IS OUTSIDE THE CITY LIMITS, WOF THIS VENDOR? (THIS MAY INCLUDE VENDOR DOCUMENT THE DISTANCE	
4.	ARE THERE ANY GEOGRAPHIC BARRIERS TO US OF THIS FORM? IF SO EXPLAIN.	ING STORES LISTED IN QUESTION 'S #1,2,OR 3

(Blank Page)

North Carolina Department of Health and Human Services Division of Child and Family Well-Being Community Nutrition Services Section /WIC Vendor Unit 1914 Mail Service Center, 5601 Six Forks Road, Raleigh, NC 27699-1914

Tel: 919-707-5800 Fax: 919-870-4818

PARTICIPANT HARDSHIP FORM

CO	UNIY:	DATE:
WI	C DIRECTOR:	HEALTH DIRECTOR:
VE	NDOR:	LOCAL AGENCY CONTACT:
WI	C VENDOR #:	PHONE #:
DA	TE VENDOR SIGNED MOST CURRENT AGREE	EMENT:
1.	ARE ANY WIC VENDORS WITHIN ONE MILE OF T DOCUMENT THE DISTANCE.	THE HEALTH DEPARTMENT? IF SO, LIST AND
2.	IF THIS VENDOR IS IN THE CITY LIMITS, WHAT VENDOR? (THIS MAY INCLUDE VENDORS TO DOCUMENT THE DISTANCE.	
3.	IF THIS VENDOR IS OUTSIDE THE CITY LIMITS, WOF THIS VENDOR? (THIS MAY INCLUDE VENDOR DOCUMENT THE DISTANCE.	WHAT VENDORS ARE WITHIN SEVEN (7) MILES RS THAT CROSS COUNTY LINES) LIST AND

(Blank Page)

Chapter 12 Fiscal Management

Table of Contents

This chapter describes policies and procedures for fiscal management of the WIC program. It addresses a variety of areas including budgets, allowable expenditures, the acquisition and disposition of equipment, and procedures around the purchase, rental, or renovation of property.

Section 1.	 WIC Program Budget WIC Budgets Breastfeeding Peer Counseling Program (BFPC program) Budget Expenses Applicable to More than One Budget Non-Approved Expenses Documentation of Budgeted Expenditures 	1
Section 2.	Personnel Costs	5
	 Direct Service Time 	
	 Administrative Staff Time 	
Section 3.	Non-Personnel and Shared Program Costs Duplicating Printing Telephone Internet Service Provider Office Supplies Janitorial Services, Maintenance, Utilities Equipment Clinic Costs Associated with Hemoglobin or Hematocrit Test Indirect Costs	7
Section 4.	Program Incentive Items Reasonable and Necessary Costs Outreach Nutrition Education Breastfeeding Promotion and Support Ordering Nutrition Education Items	9
Section 5.	Equipment Obtaining Approval to Purchase Fixed Assets Inventory Disposing of Surplus Equipment	13

Section 6.	 Purchase, Rental, or Renovation of Property
Section 7.	Foreign Language Translators and Interpreters for the Hard of Hearing21 Foreign Language Translators Interpreters for the Hard of Hearing
Section 8.	Audits and Legal Expenses 23 Allowed Expenses Non-Allowable Expenses

Attachments

Attachment 1. Equipment Disposal Form

Attachment 2. WIC Budget Page

Attachment 3. Allowable Costs for Breastfeeding Peer Counseling Programs

Websites for Additional Information

- 7CFR 3016.32 and 7CFR 3016.36, https://www.gpo.gov/fdsys/pkg/CFR-2012-title7-vol15-part3016.pdf
- 2 CFR 225: Cost Principles for State, Local and Indian Tribal Governments, https://www.govinfo.gov/app/details/CFR-2013-title2-vol1/CFR-2013-title2-vol1-part225
- https://ncadmin.nc.gov/divisions/purchase-contract
- http://www.catiweb.org/
- http://www.ncdhhs.gov/dsdhh/directories.htm
- https://www.ncdhhs.gov/ncwic

WIC Program Budget

Funding for the WIC Program goes from the United States Department of Agriculture (USDA) to the Community Nutrition Services Section (CNSS) within the NC Department of Health and Human Services. The CNSS pays all WIC Program food costs directly and reimburses local agencies monthly for their program operation costs. The CNSS uses a per participant funding formula to establish the funding allocations for local agencies. Based on their total allocation, local agencies must submit a projected annual budget for each program activity. Budgets for local agencies are submitted with their WIC Agreement Addendum and budgets for non-local agencies are submitted prior to their contract being developed for the next contract period.

■ WIC Budgets

The four program activities included as part of the WIC grant include:

- General Administration: This budget includes direct costs associated with overhead or management costs and shall be less than 10% of the overall budget. Examples of approved costs covered by general administration funds includes:
 - accounting and bookkeeping (i.e., preparation of budget and expenditure reports)
 - payroll and personnel systems maintenance
 - administrative records maintenance (i.e., miscellaneous administrative records related to the WIC program)
 - fraud prevention
 - audit and legal services (refer to Section 8)
 - theft insurance
 - vendor activities, including training and monitoring
- Client Services: This budget includes costs involved in delivering food and other client services and benefits. This is typically the largest of the activity budgets. Examples of approved costs covered by client services funds includes:
 - personnel costs (i.e., salary and fringe benefits) for WIC eligibility determination and certification (and all related activities such as pulling records, documentation)
 - conducting/participating in surveys or studies evaluating WIC's impact on participants
 - coordinating with other social, health care services
 - issuing and explaining food benefits
 - outreach
 - referrals to other social, health care services
 - supplies discarded after a single use (such as laboratory supplies)
 - translators/interpreters
 - medical equipment (scales, measurement devices, hematological equipment)
 - participant notifications including the client's rights and responsibilities

- Nutrition Education: This budget includes costs that relate directly to nutrition education and must represent at least 20% of the total WIC Program budget. Examples of approved costs covered by nutrition education funds includes:
 - personnel costs (i.e., salary and fringe benefits) for the provision of nutrition education
 - planning and conducting nutrition education
 - producing materials for participant education
 - purchasing equipment and supplies for nutrition education
 - staff training
- **Breastfeeding Promotion and Support**: This budget includes costs that relate directly to promoting and supporting breastfeeding. Local agencies are required to budget a minimum amount in this program activity annually. Agencies are notified of the threshold when they receive notification of their grant award. Refer to Chapter 9 for information on breastfeeding program management activities. Examples of approved costs covered by breastfeeding funds includes:
 - personnel costs (i.e., salary and fringe benefits) for breastfeeding education, promotion, and support activities
 - planning, conducting educational & support activities to promote breastfeeding
 - training staff including breastfeeding peer counselors and sponsoring breastfeeding training events in the community
 - purchasing educational materials and resources for clients, lending libraries, and health professionals
 - establishing breastfeeding rooms in the local agency for WIC participants
 - supporting breastfeeding peer counselor program activities
 - purchasing breastfeeding support supplies limited to:
 - multi-user electric breast pumps *
 - single-user electric breast pumps *
 - single-user manual breast pumps*
 - collection kits*

- supplemental feeding devices
- breast shells
- nipple shields
- breast pads
- *Breast pumps are medical equipment and require prior approval from the CNSS.
- **WIC Budget Page**: Once the WIC Agreement Addenda has been initiated and the budget for the local agency has been established, the Local Agency may request to move funds across the categories meeting the threshold requirements, as indicated above. The WIC Budget Page, Attachment 2, is utilized for these revisions.

■ Breastfeeding Peer Counselor (BFPC) Program Budget

The Breastfeeding Peer Counseling Program is supported by a separate grant, which has unique requirements. This budget includes costs associated directly with the implementation, expansion and maintenance of a breastfeeding peer counselor program. Refer to Chapter 9, Section 6 for information on the breastfeeding peer counselor program. Examples of approved costs covered by breastfeeding peer counselor program funds include:

Personnel costs (i.e., salary and fringe benefits) for peer counselors and designated breastfeeding peer counselor managers,

- Participation in breastfeeding peer counselor program related training activities,
- Travel specific to breastfeeding peer counselor program activities,
- Operational costs necessary to support breastfeeding peer counselors such as cell phones, pagers, answering machines, and office equipment,
- Other expenses directly related to developing or expanding activities to sustain a breastfeeding peer counselor program.

Refer to Attachment 3: Allowable Costs for Breastfeeding Peer Counseling Programs for additional guidance.

NOTE: While WIC Breastfeeding Promotion and Support Activity budget funds can be used to support Breastfeeding Peer Counselor Program activities, BFPC Program funds cannot be used to support expenses related to core WIC functions including attendance at training or meetings unrelated to BFPC program; purchase of breastfeeding aids (i.e., manual and electric breast pumps, nipple shields, supplemental feeding devices); development or purchase of participant nutrition and breastfeeding education materials; and any other expenses unrelated to activities of the BFPC program.

■ Expenses Applicable to More Than One Budget

Expenses may apply to one or more budget. Examples of expenses that may apply to multiple budgets are listed below. Refer also to Section 3 for information on cost sharing.

- Communications (phone, internet)
- Personnel time (salaries & benefits)
- Postage/shipping
- Printing/duplicating
- Utilities
- Office supplies
- Space rental/purchase (refer to Section 6)
- Travel expenses
- Subcontracted services (such as temporary personnel, interpreter service, breast pump rental programs, etc). Refer to Chapter 3 for information on sub-contracts and for a model sub-contract. Subcontracts require prior approval from the Community Nutrition Services Section. To obtain approval, a memo requesting approval along with a copy of the proposed contract for services should be sent to the Regional Nutrition Consultant.

Petty cash. Petty cash is not a cost item per se, but rather a method of disbursing funds. Local agencies must keep standard records for all petty cash expenditures and assign the expenditure to the appropriate activity budget.

■ Non-Approved Expenses

The following list provides examples of non-approved WIC Program expenses but is <u>not</u> all inclusive.

- State and local sales tax.
- Interest and finance charges.
- Buildings & facilities depreciation/use allowances that the federal government has paid for or rental of building/facilities space in public buildings.
- Legal expenses imposed by local government's chief legal officer or for prosecution of claims against the federal government. Refer to Section 8 for more information on legal expenses.
- Breastfeeding supplies such as topical creams, ointments, hydrogel dressings, vitamin E and other medicinal items, foot stools, infant pillows, nursing clothing. Refer to the previous discussion of allowable breastfeeding support supplies and to Chapter 9, Section 6 for additional information.
- Expenses associated with employee professional organizations such as fees for professional exams or individual membership dues in professional organizations.
- Food, beverages, flowers, and entertainment for any kind of training event or meeting or for participants unless used in the context of the provision of nutrition education. Note: alcoholic beverages are never approved expenses.

■ Documentation of Budgeted Expenditures

Local agencies must maintain documentation for reported expenditures. Records must be available to state and federal auditors/monitors for three years after the last date of activity (e.g., revised expenditure report) or until all audits for the time-period are closed. Refer to Attachment 2, WIC Budget Page. Records must be clear enough that auditors can easily find and understand them later, even if the original staff is no longer there to answer questions (refer to the 2 CFR 225: Cost Principles for State, Local and Indian Tribal Governments - https://www.govinfo.gov/app/details/CFR-2013-title2-vol1/CFR-2013-title2-vol1-part225).

Personnel Costs

There are two kinds of personnel time that can be supported with WIC funds, time spent in providing direct program services and time spent in providing general administration of the program.

■ Direct Service Time

Direct service time is time spent performing program activities directly related to budgets. Local agencies must document expenditures for personnel costs and report expenditures to the appropriate budget.

The first step in documenting WIC personnel expenditures for each budget is to calculate the amount of time that agency personnel spend in direct service in each of the budgets. This documentation is usually maintained through employee daily time sheets or logs of how they spend their time.

Sample Daily Time Sheet for an Individual

Name/T	itle:	Month:					
Day WIC General Administration		WIC Client Services	WIC Nutrition Education	WIC Breastfeeding			
Total Hours							
Employee's Signature:							
Supervi	Supervisor's Signature:						

The second step in documenting WIC personnel expenditures for each budget is to multiply the percentage of time that each employee spends on each service by his/her salary and fringe. Calculate this dollar figure for all agency employees who spent direct time in WIC and add up the figures. The total is the actual cost of each service to the Program for a set time. In most agencies, these calculations are completed through a spread sheet software package.

■ Administrative Staff Time

There are two acceptable methods to distribute the cost of local agency administrative staff (i.e. staff that provide support to the WIC Program but do not provide direct program services). Whichever method the local agency selects, it must retain time documentation for at least three years after the last date of activity or until audit requirements are satisfied.

- **Direct time:** Administrative staff members may distribute direct time spent in WIC activities to the appropriate WIC budget on their time sheets.
- Allocation of time: Administrative staff members may distribute their time in proportion to the direct time given by WIC direct service staff if the same method is being applied across all program budgets in the agency <u>and</u> their job function effects/impacts all programs.

Non-Personnel and Shared Program Costs

There are several non-personnel costs associated with running a local WIC Program. Often times, non-personnel costs are shared across multiple programs. When allocating shared non-personnel costs to several different programs or other cost centers, it is important to allocate costs in a manner which will produce equitable and reasonable charges to each program. Methodology for determining the WIC Program's share of expenses follows.

Duplicating

These costs apply to photocopy services done in-house.

Per copy based on log or usage meter

■ Printing

These costs apply to print jobs that are done by an outside agency or business.

Per job

■ Telephone

These costs include phone and fax services.

- Long Distance phone log of calls or phone cards assigned to employee
- Local calls percent of local call bill based on the number of extensions
- Cell phones that are shared across programs- log of calls by user/program

■ Internet Service Provider

Number of extensions

■ Office Supplies

These costs include typical supplies used on a daily basis such as paper, pens, pencils, sticky notes, as well as office furniture that is not considered equipment. Refer to Section 5 for additional information about equipment.

Actual cost to WIC

■ Janitorial Services, Maintenance, Utilities

These costs are allocated based on a per square foot basis assigned to each program.

 $\frac{\text{WIC sq. ft}}{\text{total sq. ft}}$ X Total cost of space = % of cost that the WIC Program pays

■ Equipment

These costs apply to equipment that is shared across programs. Refer to Section 5 for additional information about equipment.

Prorated share of cost relative to use

■ Clinic Costs Associated with Hemoglobin or Hematocrit Test

These costs apply to the costs associated with a hematocrit or hemoglobin blood test. A local agency may establish a per procedure cost for a hemoglobin or hematocrit test based on the average cost of personnel time and/or the cost of disposable (expendable) supplies used. The established per procedure cost must be updated on an annual basis. To determine total billing costs, this per procedure cost is then multiplied against the number of individuals who receive a hemoglobin or hematocrit for WIC Program services, as documented through a participant log. Local agencies may not charge the WIC Program a clinic cost for a participant if the agency also receives third-party reimbursement for the same service to the participant (for example, child health, maternal health, or Medicaid).

■ Indirect Costs

Indirect costs are defined as costs which are incurred for a common or joint purpose benefiting more than one cost objective (program).

- Local health departments cannot bill WIC for an Indirect Cost Rate.
- Non-local WIC Programs (i.e., those not administered by a local health department) must provide a copy of their current indirect cost rate approval from the cognizant federal agency if the cost is charged to WIC.

Program Incentive Items

Program incentive items refer to a class of goods, usually of a nominal value, that are given to applicants, participants, potential participants, or persons closely associated with the WIC Program (such as staff) for purposes of outreach, nutrition education, or breastfeeding promotion and support. Program incentive items are allowable only if they are considered to be reasonable and necessary costs that promote the specific program purposes of outreach, nutrition education, or breastfeeding promotion as defined below.

■ Reasonable and Necessary Costs

Program incentives must be obtained at a reasonable cost. Furthermore, agencies should carefully consider the public perception of program funds spent on items even when the connection to outreach, nutrition education, or breastfeeding promotion is clear.

Reasonable costs

- provide the program a benefit generally commensurate with the costs incurred,
- are consistent with the costs of similar items from other vendors,
- are a priority expenditure relative to other demands on available administrative resources.
- have a proven or intuitive positive outreach or nutrition education impact.

Necessary Costs

- are incurred to carry out essential program functions, and
- cannot be avoided without adversely impacting program operations.

Examples of Non-Allowable Items:

- celebratory items, or items designed primarily as staff morale boosters, generally for the personal use of the staff, with minimal public display;
- items of nominal value which have no outreach, breastfeeding, or nutrition education message;
- any program incentive item intended for persons who are not participants, potential
 participants or their parents/guardians, or for persons with no connection to the WIC
 Program, such as staff and cooperating agency representatives; and
- items not of nominal value such as diaper bags, infant slings, or ponchos (regardless of any nutrition education, outreach, or breastfeeding promotion messages). These items would not meet the "reasonable and necessary" test.

■ Outreach

Outreach refers to promotional efforts to encourage and increase participation in the WIC Program. Outreach efforts must be consistent with the goals of the WIC Program. Outreach may be a local or a statewide effort, directed at increasing the number of participants at a local agency or reaching a group of potential participants who are unaware of the WIC Program or unsure how to access it.

Requirements for Outreach Incentive Items. Program incentive items for outreach

should:

- contain a WIC-specific message that targets the potentially eligible population,
- normally be seen in public,
- include an approved nondiscrimination statement on publications or other printed material that also include any program information (refer to Chapter 4),
- have value as outreach devices that equal or outweigh other uses,
- include WIC contact information such as the local agency name, address and/or telephone number,
- constitute (or show promise of) an innovative or proven way of encouraging WIC participation, and
- be reasonable and necessary costs.
- **Examples of allowable outreach incentive items** include t-shirts, buttons, bibs, toothbrushes, pens, cups or other items of nominal value with reasonable opportunity for public display that contain a WIC promotional message.

■ Nutrition Education

Nutrition Education means "individual or group education sessions and the provision of information and educational materials designed to improve health status, achieve positive change in dietary and physical activity habits, and emphasize relationships between nutrition, physical activity and health, all in keeping with the individual's personal, cultural, and socioeconomic preferences".

- **Requirements for Nutrition Education Incentive Items.** Program incentive items for nutrition education should:
 - be targeted to participants,
 - include an approved nondiscrimination statement on publications or other printed material that also include any program information (refer to Chapter 4),
 - have a clear and useful connection to WIC nutrition education messages,
 - convey enough information to be considered educational or be utilized by participants to reinforce nutrition education contacts,
 - have value as nutrition education aids that equal or outweigh other uses,
 - be distributed to the audience for which the items were designed, and
 - be reasonable and necessary costs.
- **Examples of allowable nutrition education incentive items** include calendars that contain important nutrition education and physical activity messages and refrigerator magnets with nutrition education messages.

■ Breastfeeding Promotion and Support

Breastfeeding promotion and support means strategies, initiatives, and services to encourage and increase the initiation and support the duration of breastfeeding among WIC participants. Note: Breastfeeding aids are a distinct and separate class of allowable costs and should not be considered incentive items. Refer to Chapter 9 for information on allowable breastfeeding aides.

- Requirements for Breastfeeding Promotion and Support Incentive Items. Program incentive items for breastfeeding promotion and support should:
 - include an approved nondiscrimination statement on publications or other printed material that also include any program information (refer to Chapter 4),
 - have a clear and useful connection to promoting and supporting breastfeeding among current WIC participants,
 - either convey information that encourages and supports breastfeeding in general, informs participants about the benefits of breastfeeding, or offers support and encouragement to women to initiate and continue breastfeeding,
 - have value as breastfeeding promotion and support items that equal or outweigh other uses,
 - be distributed to the audience for which the items were designed, and
 - be reasonable and necessary costs.
- **Examples of allowable breastfeeding promotion and support incentive items** include t-shirts, buttons or other items of nominal value with a breastfeeding promotion or support message (e.g., "Breast Fed is Best Fed").

■ Ordering Nutrition Education Items

A complete list of available materials can be found on the Community Nutrition Services Section's Requisition Form available on the NC WIC Program website.

(Blank Page)

Equipment

Under WIC Program policy, defined procedures must be followed to purchase and manage equipment.

■ Obtaining Approval to Purchase

Local Agencies must obtain written approval from the Community Nutrition Services Section (CNSS) <u>before</u> they buy:

- Items that are tangible in nature, have a life longer than one year, and have an acquisition cost of \$500 or more (including like items that when put together have a value of \$500).
- Any medical equipment (i.e., scales, measurement devices, breast pumps, hematological equipment) regardless of cost.
- Any computer equipment (including software) regardless of cost. Computer accessories, such as keyboards and monitors, do not require approval.

It takes approximately ten working days to obtain approval from CNSS for an equipment purchase. Non-Information Technology (IT) equipment purchases greater than \$25,000 and IT equipment purchases greater than \$99,000 must be approved in advance by USDA. Requests requiring USDA approval will be reviewed and if recommended by CNSS to USDA. USDA approval requires three quotes and will add another sixty days to the approval process time period. To request review and approval from CNSS to purchase equipment, email a request to: NSBPurchasing@dhhs.nc.gov.

Information that must be included in the written request for approval to purchase includes:

- Name and contact information (direct phone and email address) of the person making the request,
- Indication that you have followed the procedures outlined in 7CFR 3016.32 and 3016.36,
- Description of the equipment,
- Justification of need, and
- Quote(s) (first determine if the item is or is not on state contract).
 - Item is on State Contract. Local agencies are encouraged to purchase items that are on state contract through statewide term contract vendors.
 - For Non-IT Equipment (including medical equipment): visit https://ncadmin.nc.gov/government/procurement/statewide-term-contracts to find the current list of non-IT statewide term contracts.

- For IT Equipment: visit https://it.nc.gov/resources/statewide-it-procurement/statewide-it-contracts to find the current list of statewide IT term contracts.
- Contract versus non-contract vendor
 - > contract item from a contract vendor: submit with request for approval the state contract item number, a description of the item including the cost, and attach a quote from the contract vendor.
 - > contract item from a non-contract vendor: submit with request for approval the contract price, a quote from the non-contract vendor for the exact item on state contract plus shipping/handling fees, and justification for why the purchase is being requested from a non-contract vendor.
- Item is Not on State Contract. If the item is not on state contract, submit at least two quotes including shipping/handling fees. The quotes submitted must be for the exact same item and specifications.
- Item is from a Sole-Source Vendor. If the item can be purchased from only one source, submit the quoted price including shipping/handling fees, a justification for why the purchase is being requested from a sole-source, a quote and a sole-source memo from the vendor.

■ Fixed Assets Inventory

Local Agencies are responsible for maintaining a fixed asset inventory including but not limited to a description, cost, serial number, local agency assigned asset tag number, and date of purchase for each item purchased with a value of \$500 or more. The local agency shall make the inventory available to the state agency upon request.

■ Disposing of Surplus Equipment

Local agencies wishing to surplus equipment that is listed on their fixed asset inventory must submit a completed Equipment Disposal Form (refer to Attachment 1). Completed forms should be sent to the CNSS at NSBFixedAssetsSurplus@dhhs.nc.gov.

The CNSS reviews and submits local agency requests to surplus to State Surplus for approval. After a request is approved by State Surplus, the local agency will receive a copy of the labels identifying each piece of equipment to be disposed. The labels should be placed on a visible area of equipment. For example, if the equipment is a monitor, the label should be placed in the top right-hand corner above the screen. For a computer, the label should be placed on the right corner of the computer. State Surplus will provide contact information and site drop-off information for the local agency to use to make an appointment before equipment drop-off.

There are several options available to local agencies for the disposal of equipment. Each option requires local agency staff to sign the equipment disposal form verifying that the items have been taken or destroyed. A copy of the signed form must be sent to the CNSS at <a href="https://www.nsertsubschape.com/nsertsu

Surplus Off-Site. The local agency must arrange per State Surplus instruction the delivery of equipment to the State Surplus Property Agency in Raleigh, NC within 40

days of receiving property labels. Property labels for equipment not received by State Surplus within 45 days will expire and will not be accepted by State Surplus. This option requires a set and confirmed appointment for equipment drop-off.

- All equipment must be delivered **by appointment** to the main warehouse at: Highway 54 West, 6501 Chapel Hill Road, Raleigh, NC. To make an appointment for delivery of computer equipment, contact State Surplus at 919-854-2160.
- Once arrangements are made for equipment to be delivered, local agency staff must:
 - take the completed Equipment Disposal form received from the CNSS and the equipment to the State Surplus site,
 - sign the Equipment Disposal form once the items have been received by authorized State Surplus personnel, and
 - email a copy of the signed form to <u>NSBFixedAssetsSurplus@dhhs.nc.gov</u> and retain a copy for local agency records.
- **Surplus On-Site**. There are three on-site equipment surplus options. All options require the submission of a separate digital photo for each actual item to be surplused. The photos must be submitted as a JPEG file and titled with the line # and serial number (if applicable). The .JPEG file size must not exceed 1024 KB.
 - 1. Agency Negotiated Sale. On-site transfer of assets from the local agency to another government, local, or municipal office. To request the on-site transfer of items, submit the equipment disposal form to CNSS at NSBFixedAssetsSurplus@dhhs.nc.gov.
 - Once arrangements are made by CNSS, State Surplus will contact the local agency staff indicated on the form to coordinate the Sale of Equipment.
 - 2. Landfill Disposal. On-site disposal of equipment by the local agency. To request the landfill disposal of item(s), submit the equipment disposal form to CNSS at NSBFixedAssetsSurplus@dhhs.nc.gov.
 - Once approval has been obtained by State Surplus, CNSS will contact the local agency staff indicated on the form.
 - **3. Public Sale.** On-site surplus of equipment at the local agency via the public sale of items through public bidding coordinated by the NC Department of Administration. To request information about this process, contact NSBFixedAssetsSurplus@dhhs.nc.gov.
 - Once arrangements are made by CNSS, State Surplus will contact the local agency staff indicated on the form to coordinate the Sale of Equipment.

(Blank Page)

Purchase, Rental, or Renovation of Property

A local agency must have prior approval before spending WIC funds on the purchase, rental, or renovation of any property. Written requests for approval should be sent to the Regional Nutrition Consultant with the necessary information as outlined below. Once the Regional Nutrition Consultant reviews the concept of the proposed purchase, rental, or renovation, they will forward the request to the Deputy Director of the State agency for approval to expend WIC funds. Written notification will then be sent to the local agency from the state agency. The local agency should allow three weeks to process requests under \$5,000 and sixty days to process requests in excess of \$5,000.

■ Buildings And Facilities Rental

If a local agency rents property on a yearly basis, it must obtain approval only when there is a rent increase or other terms of the contract change. Written requests for renting a building or space in a building must include:

- Justification of need.
- Name and location of lessor,
- Location of site to be rented,
- Total number of square feet to be rented and the annual cost per square foot,
- Total monthly and annual rent cost and what the rent includes (for example utilities, maintenance),
- Comparison of cost to prevailing local cost for comparable space,
- Date when rental payments will begin,
- Statement of how the agency will use the space,
- Statement of handicap accessibility, and
- A copy of the proposed lease agreement.

■ Building Alterations and Renovations

Alterations and renovations include such things as partitions, walls, windows and doors (but not maintenance or repair). Written requests for alterations/renovations to a publicly owned building must include:

- A description of rearrangements and/or alterations, including a floor plan and/or diagram,
- Two or more written estimates of the cost of the work (bids) which itemize materials, labor, and other costs,

- An estimated beginning and ending date,
- If more than one funding source will share the cost of rearrangements/alterations, a detailed description of how fair proration of the cost is determined (Refer to Section 3 for information on shared program costs), and
- A statement that the local agency purchased the item following 7CFR 3016 requirements and other state and/or local procurement procedures.

Once the renovations/alterations are complete, staff must inform Community Nutrition Services Section (CNSS) of the final cost. A written explanation must be included if the final price is more than 10% higher than the initial estimate, and/or the agency did not choose the contractor with the lowest cost estimate.

■ USDA Approval of Expenses Exceeding \$5,000

Purchasing and renovating real property are capital expenses. Any purchase or repair of property in excess of \$5,000 must be approved in advance by USDA. In general, USDA recommends renting property rather than purchasing it. Requests received by the Regional Nutrition Consultant in excess of \$5,000 will be forwarded by the CNSS to USDA. Criteria used by USDA to decide to evaluate requests are outlined below. These criteria should be considered when staff is writing requests for approval.

Rental and/or Renovation of a Building/Facility

- Is the landlord willing to renovate or repair the building?
- Has the agency gotten at least three bids of the proposed renovation or repair?
- Has the agency considered whether there might be another site that does not require renovation? Also, determine the cost of the alternative site.
- Has a recent program review recommended the proposed site as prepared for renovation or repair?
- Will the proposed renovation or repair address unsafe clinic conditions?
- For publicly owned property, has the local agency agreed to repay the federal government for the non-depreciated value of the renovation/repair if the WIC Program vacates the facility?
- For privately owned property, has the landlord agreed to either:
 - extend the lease until the WIC Program receives full benefit from the renovation?
 or
 - amend the lease to refund the local agency for the portion of the renovation cost from which the local agency has received no benefit?

Purchase of a Building/Facility

- Is it necessary to locate the site in the proposed area?
- Has the agency tried to locate state or local government-owned or donated space in the proposed area?
- Could the agency rent space in the proposed area?
- Has the agency compared the cost of the proposed site with alternative sites?

- Could the agency expand nearby sites or buy a mobile site?
- Has the agency agreed to be responsible for contacting the CNSS and USDA for disposition instructions if the WIC program moves?

Additional Information Required When Purchasing or Renting a Building/Facility

• Determining Absence of Other Funding

– Are there state and/or local funds available to fund the proposed expense? If so, why are WIC funds being requested?

• Selecting the Site

- Is the proposed site centrally located in the area that it will serve?
- Is the proposed site near a hospital and/or local health agency? Has access to public transportation been considered?
- Is the proposed site large enough to house enough staff and equipment for the expected number of participants?
- Will the proposed site provide easy access for pregnant women, children, and handicapped persons?
- Can the proposed site handle the program's security needs, e.g., locked storage?
 Will this entail any additional costs?
- Can the proposed site handle the program's wiring needs, e.g., telephone lines, electrical outlets? Will this entail any additional costs?
- Would it be less expensive to rent a comparably sized space over a five-year period? The U.S. Department of Housing & Urban Development (HUD) maintains statistics about nationwide rental properties and their costs.
- Can you easily adapt the proposed site into a clinic setting (i.e., appropriate space for lab services, hand washing capabilities)?

• Determining WIC's Fair Share of Costs:

- What programs or offices will the space house?
- How are you calculating each party's fair share of the projected cost?

(Blank Page)

Foreign Language Translators and Interpreters for the Hard of Hearing

Local agencies can use WIC Program funds to pay for foreign language translators and interpreters for the hard of hearing. However, they may <u>not</u> use WIC funds to pay an applicant/participant's family member to translate or interpret.

All sub-contracts for interpreter services must be approved in advance by the Regional Nutrition Consultant. Refer to Chapter 3 for additional information on subcontracts.

■ Foreign Language Translators

Public health agencies have an obligation to ensure that persons with limited English proficiency (LEP) have meaningful and equal access to benefits and services. Language assistance should provide for effective communication between the service provider and the LEP person so as to facilitate participation in, and meaningful access to WIC Program services.

Agencies and providers have a number of options for providing oral language assistance. Which option to use will depend on a variety of factors including the frequency of need and size of the population(s) being served. Examples of the options available include:

- hiring bilingual staff for patient and client contact positions;
- hiring staff interpreters;
- using translator help lines; and/or
- contracting for interpreter services

For information about foreign language translators and interpreters, go to website for the Carolina Association of Translators and Interpreters at http://www.catiweb.org/

■ Interpreters For The Hard Of Hearing

Local agencies should use WIC Program funds for certified or assessed interpreters. Pay interpreters directly, based on their skill level. The Division of Services for the Deaf and Hard of Hearing recommendations for interpreter service are found on their web site: http://www.ncdhhs.gov/dsdhh/directories.htm

(Blank Page)

22

Audits and Legal Expenses

There may be times that a local agency will need to cover audit and/or legal expenses.

■ Allowable Expenses

The WIC Program is allowed to pay for some expenses associated with audits. These expenses include

- the WIC Program's prorated portion of expenses for a local agency's overall audit, and
- audits that Community Nutrition Services Section requires in place of an USDA audit.

■ Non-Allowable Expenses

The WIC Program is not allowed to pay for certain audit and legal expenses including:

- direct charges for audits (other than those that Community Nutrition Services Section requires),
- legal services furnished by the local government chief legal officer, and
- legal expenses for prosecuting claims against the federal government.

(Blank Page)



Equipment Disposal (Check the appropriate boxes)*

Division of Child and Family Well Being Community Nutrition Services Section

Equipment Disposal Form

Use this form to request the disposal of equipment that is no longer useful or damaged. Once all applicable fields have been completed, email the form to NSBFixedAssetsSurplus@dhhs.nc.gov. Please complete this fillable document electronically. For additional information see WIC Manual Chapter 12 Section 5. * Required field for initial form submission

Upon approval, NC DOA State Surplus Property Agency will issue surplus labels or approval (Landfill Disposal). The labels will be mailed to the Agency via Courier or USPS. Landfill Disposal approval will be provided to the requestor via email. Once the equipment is disposed of as approved, the approved request must be signed to certify disposal and emailed to NSBFixedAssetsSurplus@dhhs.nc.gov to provide verification of the completed disposal.

Chec	k if Equipment is	s IT Equipment (e	e.g., computer, copier, printer, multifu	nction device	, etc.)	
☐ Surp	lus (Must be take	en to State Surpli	us Warehouse)			
☐ Agen	cy Negotiated S	ale**				
_ •	fill Disposal/Tras					
	ite Surplus (Publ					
		,				
of each	item. The image:	s MUST be of the	requests, the NC DOA State Surplus e physical item and attached to the en al number (if applicable).			
Equip	ment Detail (เ	use additiona	Il page if necessary)*			
Item #	Fixed Asset # (if applicable)*	Serial # (if applicable)*	Description (Include Model #)*	Photo Included	Acquisition Date*	Acquisition Cost*
1						
2						
3						
4						
5 6						
7						
8						
9						
10						
Reque Agency	stor Informat	tion*			Date:	
•	sted By:		Phone:	Email:		
Agency	Approver:					
	Pr	int Name	Signature			Date
	vals (Commu Approver:	inity Nutrition	n Services Section Use ONLY)		
	P	rint Name	Signature			Date
Receiv Docum		Submitted	Approved:			
Verific Dispos		osal as Appr	oved			
2.5500		int Name	Signature			Date

Nutrition Services Branch Equipment Disposal Form



Community Nutrition Services Section Equipment Disposal Form

Equipment Detail Additional Page

Equipr	nent Detail A	dditional Pag	ge				
Item	Fixed Asset #	Serial #		Photo		Acquisition Date*	Acquisition
#	(if applicable)	(if applicable)	Description (Include Model #)*	Inclu		Date*	Cost*
11							
12							
13				Г			
14							
15					1		
16				<u> </u>			
17							
18					7		
19					1		
20							
21				<u> </u>			
22				 	+		
23				 	+		
24				╁	╅		
				<u> </u>	+		
25				 	_		
26				-	╅—		
27					_		
28					+		
29				<u> </u>	3		
30				<u> </u>			
31				<u> </u>			
32				<u> </u>			
33							
34							
35							
36							
37							
38							
39							
40							
41							
42							
43							
44							
45				Ī			
46				Ī			
47				1 7			
48				Ī			
49				1 7	1		
50				╅	1	1	
51				 	1		
52				+ +	1		
53				╁	=		
54				+ +	+		
55				╁	+	+	
55				╁	=		
56				 	_		
57				├	=		
58				 			
59				 	_	1	
60							

North Carolina Department of Health and Human Services Division of Child and Family Well-Being Community Nutrition Services Section

WIC PROGRAM

Agency Name:				
Contact Person Name:				_
Contact Information Phone / Email:				
		Revis	sion applies to:	
				tember Allocation
			October – iv	lay Allocation
			STAT	TE USE ONLY
	Amount			
	Amount		FRC	FRC
5403 Client Services				
9403 Chefft Services				_
5404 Nutrition Education				
Minimum Amount \$)				
5405 General Administration				
Maximum Amount \$)				
5400 Proportion ding Promotion				
5409 Breastfeeding Promotion (Minimum Amount \$)				
Total				
Total				
Instructions for completing budge This form may be reproduced and	Jet revisions: I used to submit bud	get revisions. Wh	nen submitting budg	et revisions, show the
amount of funds being increased of Place a zero as the total to show	or decreased in the an	nount column for the	he respective activity	/ (ex. +1000 or -1000).
September 1st for the allocation per	iod of June 1st through	n September 30 th , a	and May 1st for alloc	ation period of October
1 st through May 31st. This form s	hould be emailed to	NSB.Contracts@	dhhs.nc.gov.	
Signature of Local Agency Di	rector		Date	
Signature of Local Finance O	fficer		Date	
Signature of State WIC Opera	ations Manager		Date	

North Carolina Department of Health and Human Services Division of Child and Family Well-Being Community Nutrition Services Section

(Blank Page)

Allowable Costs for Breastfeeding Peer Counseling Programs

The primary purpose of Breastfeeding Peer Counseling (BFPC) program funds is to provide a direct peer counselor to pregnant and breastfeeding WIC participants for breastfeeding support services. The chart below identifies allowable costs for the BFPC program. The use of BFPC program funds for expenditures that are not supported by the WIC Breastfeeding Model for Peer Counseling are not authorized.

Costs that are not allowable under the BFPC program may be permissible within the general WIC budget.

Home on Comitee	Allamakla	Nick Allessable	Camananta
Item or Service	Allowable	Not Allowable	Comments
Describe Considerated Considerate	Costs	Costs	
Durable Goods and Space	1		
Furniture, desktop	X		
computers/laptops/tablets, and office			
equipment used to provide peer			
counseling services and training.			
Phone lines, internet service,	Х		
cell/smartphones, pagers and answering			
machines for contacts between peer			
counselors and mothers.			
Portable baby scales to weigh infants			
outside of the WIC clinic or scales		X	
marketed for pre- and post-			
breastfeeding weight checks.			
Space and lease costs for peer	Х		
counselors to provide services.			
Incentives and Educational Materials to	Promote Brea	stfeeding	
Breastfeeding educational materials		Х	
for mothers.			
Breast pumps and breastfeeding		Х	
aids for mothers.			
Breastfeeding supplies for	Х		See Chapter 9, section 5 for more
demonstration purposes by peer			information on allowable
counseling staff.			breastfeeding supplies for
			participants.

Allowable Costs for Breastfeeding Peer Counseling Programs

Item or Service	Allowable	Not Allowable	Comments
	Costs	Costs	
Incentive items distributed to WIC		X	
participants to encourage			
breastfeeding. (e.g., breast pumps,			
breastfeeding aids, breastfeeding promotion and support incentive			
items, written materials, etc.)			
Personnel and Compensation Salaries and compensation for	X		BFPC funds may be used to pay for
peer counseling staff: peer	^		DBE time if a peer counselor refers a
counselors, Peer Counselor			WIC mother to a DBE for problems
Program Managers (PCPM), and			that are outside of the peer
WIC Designated Breastfeeding			counselor's scope of practice. The
Experts (DBE).			DBE may be compensated using BFPC
			funds if the mother continues to be
			supported by the peer counselor and
			remains part of the peer counselor's
			caseload.
			BFPC funds cannot be used to
			disproportionately hire WIC DBEs
			versus peer counselors.
Salaries and compensation for	X		Costs must be allocated between the
dual-role staff. (e.g., part- time	^		two positions held. BFPC funds may
WIC Nutrition Assistant and part-			be used for the portion of time spent
time peer counselor or part-time			as peer counselor or the DBE.
CPA and part- time DBE)			•
			See Chapter 9, Section 7 for additional
			information on dual-role peer
			counselors.
Father-to-Father Breastfeeding		Х	
Support Group, or a breastfeeding			
support group that is open to the			
public.			
Breastfeeding Support Groups.	Х		PC/DBE staff hours may be covered
(i.e., in-person, hybrid, or virtual)			for monitoring and engaging in a
			Breastfeeding Support Group that
			provides breastfeeding support
			services to WIC participants only.

Allowable Costs for Breastfeeding Peer Counseling Programs

Item or Service	Allowable	Not Allowable	Comments		
	Costs	Costs			
Recruitment of peer counselors and related staff.	X				
Milk Banks/Depots.		Х			
Drop-In Breastfeeding Groups.	Х		BFPC/DBE time may only be used for supporting WIC participants.		
Staffing and expenses related to WIC Peer Counselor support to WIC breastfeeding hotlines and call centers.	X		BFPC funds may be used to fund peer counselors or for other expenses related to the hotline/call center (e.g., rent, phone service, equipment, etc.) for any portion of those expenses that are for the purpose of a WIC peer counselor providing WIC participant contacts through the hotline/call center.		
Staff Training and Resources					
Travel for WIC State- required training of peer counselors/DBE and peer counseling staff/managers.	X				
Travel for home and hospital visits to WIC participants by peer counseling staff.	Х				
Attendance at a state/national breastfeeding conference.		Х			
Continuing education for DBEs.	Х		Training must relate to servicing peer counseling programs (e.g., mentoring, serving as a referral, etc.)		
Breastfeeding resources for peer counseling staff to use. (e.g., training materials for peer counselors)	Х				
Breastfeeding resources for WIC staff not related to peer counseling.		Х			

Allowable Costs for Breastfeeding Peer Counseling Programs

Item or Service	Allowable	Not Allowable	Comments
	Costs	Costs	
Certified Lactation Counselor (CLC) or		X	
International Board Certified Lactation			
Consultant (IBCLC) training, coursework, exam, renewal, or membership fees.			
Peer Counseling Program Advertising an	nd Promotion		
Media outreach. (e.g., bus placards,	X		Allowed for directly recruiting peer
paid social media and digital ads to			counselors or informing WIC
advertise BFPC programs)			participants about the PC program, as
			a WIC breastfeeding benefit.
Media outreach that promotes		Х	
breastfeeding in general, but not			
specifically BFPC programs.			
Name badges, buttons and similar low-	Х		
cost items that identify peer counselor			
staff.			
Pamphlets and similar materials to	Х		
promote the peer counseling program.			
Miscellaneous			
Indirect costs related to the BFPC	Х		
Program. (e.g., personnel, accounting,			
or information technology services,			
etc.)			
Second nutrition education contacts.		Х	
Childcare.		Х	
Cribs or other materials and equipment		Х	
for infants of peer counselors who bring			
their babies to work.			
Monitoring and tracking (e.g., contacts,	Х		Evaluation studies may not be paid for
referrals, training, etc.) of program			using BFPC funds.
effectiveness.			
Peer counseling services to non-WIC		Х	
participants.			
Breastfeeding coalitions		Х	

Chapter 13 Records Retention

Table of Contents

This chapter provides guidance on the requirements for retaining and disposing of WIC Program records.

- North Carolina Department of Natural and Cultural Resources -- Records Retention and Disposition Schedule for Local Health Departments
- North Carolina Department of Health and Human Services (DHHS) Records Retention and Disposition Schedule for Grants

Records Retention And Disposition Schedule

WIC Program records must be retained in accordance with records retention requirements of the North Carolina Department of Natural and Cultural Resources and the North Carolina Department of Health and Human Services.

Prior to disposing of any records associated with the WIC Program, staff must confirm they are in compliance with the latest retention requirements. Once it is confirmed the required retention time is met, staff should shred all confidential documents. Documents that do not mention participants' name or other confidential material may be shredded or recycled/discarded.

■ North Carolina Department of Natural and Cultural Resources - Records Retention And Disposition Schedule For Local Health Departments

The North Carolina Department of Natural and Cultural Resources, Division of Archives and Records, Government Records Section provides and administers records management services to state government agencies, local government agencies, and state-supported institutions of higher education in North Carolina in accordance with *General Statutes* 121 and 132 and the mandate provided in these laws for the preservation of the historical record of this state.

Local government program schedules can be accessed as the following internet address: https://archives.ncdcr.gov/government/local. The retention schedule applies to all documents found in a local health department and is updated periodically. Local government record retention schedules must be used in conjunction with the North Carolina Department of Health and Human Services (DHHS) records retention schedule for grants to determine more specifically when staff may dispose of WIC Program administrative records.

■ North Carolina Department of Health And Human Services (DHHS) - Records Retention And Disposition Schedule For Grants

The DHHS Records Retention and Disposition Schedule for Grants is updated regularly (one to two times each year). Financial and programmatic records, supporting documents, statistical records, and all other records pertinent to a Federal award, of which the WIC Program is one, must be retained in accordance with this schedule.

There are two DHHS documents related to records retention of which staff should be aware:

- Records Retention and Disposition Schedule Background and Contact Information: provides an overview of the records retention and disposition schedule; and
- Records Retention and Disposition Schedule Spreadsheet: provides detailed information about which state fiscal year records have been approved for disposition and which records must be retained.

These documents can be found at the DHHS Office of the Controller website at: https://www.ncdhhs.gov/about/administrative-offices/office-controller/records-retention.

Chapter 14 Administrative Appeals

Table of Contents

Administrative appeals allow applicants/participants, local agencies, and WIC-authorized vendors to appeal decisions made by either the Community Nutrition Services Section or by a local agency that affect their present or future participation in WIC. This chapter describes the types of decisions that may be appealed; who may appeal those decisions; procedures for appealing those decisions; denial or dismissal of hearing requests; and hearing official requirements and duties.

Section 1.	Participant Fair Hearings
	 Notification of the Right to a Fair Hearing
	 Request for a Fair Hearing
	 Denial or Dismissal of a Request for a Fair Hearing
	 Continuation of WIC Program Benefits During An Appeal
	 Notice and Scheduling of the Fair Hearing
	 Hearing Officer
	 Hearing Procedure
	 Hearing Decision
Section 2.	Contested Case Hearings
	 Notification of Action and the Right to a Contested Case Hearing
	 Request for an Appeal
	 Continuation of Responsibilities
	 Hearing Officer
	 Contested Case Hearing Procedure
	 Local Agency Responsibilities during a Vendor Contested Hearing

Participant Fair Hearings

A "fair hearing" is the informal dispute resolution process through which an applicant or participant may appeal a state or local agency action which results in a claim against the individual for repayment of the cash value of improperly issued benefits, the individual's denial of participation in WIC, or the individual's disqualification from the WIC Program. Refer also to Chapter 6 for information on participant notifications, participant abuse, and recovery of funds.

It is a federal requirement that applicants/participants be informed of their right to a fair hearing.

■ Notification Of The Right To A Fair Hearing

- Fair Hearing Posters. Local agencies must display a "fair hearing" poster where it may be read by those who receive WIC services. It may also be displayed in group or individual nutrition education areas. Posters can be ordered from the Community Nutrition Services Section using the CNSS requisition (refer to Chapter 1 for ordering information).
- **Written/Oral Notification of the Right to a Fair Hearing.** Local staff are required to inform every current and potential WIC participant of their right to a fair hearing:
 - in writing at the time of application;
 - in writing whenever the applicant/participant is determined ineligible;
 - in writing at the time of assessment of a claim for repayment of the cash value of improperly issued Program benefits; and
 - in writing, not less than 15 days before the suspension or disqualification of a participant during a certification period (except for disqualification for failure to pick up supplemental foods or food instruments).

The written notification of fair hearing must include:

- a statement of the right to a fair hearing;
- an explanation of how to request a fair hearing, including the time frame for appeal;
- who may represent the individual; and
- the civil rights statement.
- **Documentation of Notification of the Right to a Fair Hearing.** Local agencies must document the giving of this notification (oral or written) in the WIC Crossroads System (Refer to the WPM Chapter 6D Certification/Participation-Participation Notification for guidance on documenting notifications).

■ Request For A Fair Hearing

The request for a fair hearing may be made by the individual affected by the action or by the individual's parent, caretaker, or any other person acting on their behalf.

Who Can Receive a Fair Hearing Request? The request for a fair hearing may be

accepted by any of the following individuals:

- Local Agency. The local health director and the WIC director are both authorized to accept a request for a fair hearing. Other staff members who receive such a request shall provide assistance by immediately forwarding the request to a person authorized to accept the request.
- Community Nutrition Services Section. The Head of the Community Nutrition Services Section (who is also the State WIC Director) is authorized to accept a request for a fair hearing. If the applicant/participant makes the request of Community Nutrition Services Section staff other than the state WIC Director, the staff member must inform the state WIC Director immediately. Contact information is:

State WIC Director Community Nutrition Services Section 5601 Six Forks Road 1914 Mail Service Center Raleigh, NC 27699-1914 Telephone 919-707-5800

Time Frame of Request. The request for a fair hearing must be made within 60 days from the date the applicant or participant is properly served with notice of the adverse action.

Documentation of Request.

- Written Requests. If the original request is made in writing to the local agency, the individual receiving the request shall retain a photocopy and send the original to the Community Nutrition Services Section immediately.
- Verbal Requests. If a verbal request is received, the individual receiving the request shall document the request in writing, retain a photocopy of the request, and immediately send the original to the Community Nutrition Services Section. The documentation must include at a minimum:
 - the applicant's or participant's name;
 - the name of the individual making the request along with their mailing address, telephone number, and relation to the applicant or participant;
 - the date of the request;
 - the cause for the request; and
 - the name, title, and signature of the person writing the documentation.

■ Denial Or Dismissal Of A Request For A Fair Hearing

The Community Nutrition Services Section may deny or dismiss a request for a fair hearing only if:

- The local or State agency attorney should be consulted to ensure that proper service of notice has been made;
- The request is not received within 60 days of the date of proper service of the notice of the adverse action:

- The request is withdrawn in writing by the individual or their representative;
- The request is verbally withdrawn by the individual or the parent, caretaker, or any other person acting on their behalf during conversation with the agency official. Within 10 days of this verbal withdrawal request, the State WIC Director shall send a letter to the individual and the local WIC agency summarizing the events which lead to the withdrawal of the request. This letter shall include notification of the individual's right to reinstate the request for a fair hearing if the request to reinstate is made within 60 days of proper service of notice of the adverse action;
- The individual or the individual's parent, caretaker, or any other person acting on their behalf fails to appear at the scheduled hearing unless the failure to appear was due to circumstances beyond the control of the individual or the individual's representative;
- The request is made in reference to the tailoring of the food package;
- The initial action assessing a claim for the cash value of improperly issued Program benefits or denying participation or disqualifying from the program has been reversed by the local WIC agency or the state agency, resulting in the provision of program benefits to the individual; and/or
- The individual has been denied participation by a previous hearing and cannot provide evidence that circumstances relevant to Program eligibility have changed in such a way as to justify a hearing.

■ Continuation Of WIC Program Benefits During An Appeal

- When benefits can be continued. WIC Program benefits shall be continued during appeal when the request for a hearing is received within 15 days of proper service of notice of one the following adverse actions:
 - disqualification from the program for abuse during a certification period; or
 - determination of ineligibility during a certification period due to a change in residential eligibility or in income eligibility (due to a mid-certification reassessment).

When benefits are continued during an appeal, the individual shall continue to receive benefits until an adverse hearing decision is reached or the certification period expires, whichever occurs first. The local or State agency attorney should be consulted to ensure that proper service of notice has been made.

- **When benefits cannot be continued**. WIC Program benefits shall <u>not</u> be continued when a fair hearing is requested:
 - more than 15 days after the date of proper service of notice of the adverse action;
 - the local or State agency attorney should be consulted to ensure that proper service of notice has been made:
 - by individuals who are denied benefits at the initial or subsequent determination of WIC eligibility if the previous certification period has expired; and/or
 - by applicants/participants who are or who become categorically ineligible.

■ Notice And Scheduling Of The Fair Hearing

Within 10 days of being properly served with notice of the request for a fair hearing, the Community Nutrition Services Section must notify the party requesting the hearing and the local WIC agency in writing that a request for a hearing has been received.

The Community Nutrition Services Section must hold a hearing within three (3) weeks of the request at a place and time that is convenient for the individual requesting the hearing. Written notice of the hearing must be given to everyone involved at least 10 days in advance of the hearing.

The notice to the applicant/participant shall include a stamped envelope with the return address of the Community Nutrition Services Section with a request that it be returned indicating whether the time and place for the hearing is satisfactory. If the arrangements are not satisfactory, the Community Nutrition Services Section shall set a new time and date for the hearing. If a response is not received at least 24 hours prior to the time proposed for the hearing, it will be assumed that the time and place are satisfactory.

The written notice shall contain:

- A simplified explanation of the procedure for the hearing;
- A statement of the date, hour, place, and nature of the hearing;
- A reference to the particular sections of the statutes and rules involved; and
- A short and plain statement of the factual allegations.

■ Hearing Officer

The Director of the Division of Child and Family Well-Being shall designate a representative who did not participate in taking the action under appeal to be the hearing officer. The hearing officer shall:

- Preside over the informal proceeding;
- Ensure that all relevant issues are considered;
- Request, receive and insert into the hearing record all evidence determined to reach a decision;
- Conduct the meeting in accordance with due process and ensure an orderly hearing;
- Order, if relevant and necessary, an independent medical assessment or professional evaluation for the applicant/participant from a source mutually satisfactory to all parties to the hearing; and

Issue a decision.

■ Hearing Procedure

The applicant/participant, the State WIC agency, and the local WIC agency may have witnesses. Any party to the hearing may:

- Be assisted or represented by an attorney or other person;
- Examine, prior to and during the hearing, the documents and records presented to support the action under the appeal;
- Present any oral or documentary evidence and arguments;
- Question or refute any testimony or other evidence; and
- Submit evidence to establish pertinent facts and circumstances in the case.

The individual requesting the hearing, or their representative shall have the right to request a continuance if they notify the hearing officer by telephone or in writing at least 48 hours before the original hearing date. If the individual requesting the hearing or the representative fails to attend the scheduled hearing or fails to request a continuance from the hearing officer by telephone or in writing at least 48 hours before the original hearing date, the individual waives any right to a hearing and the original action of the agency shall become final unless the failure to attend the hearing without requesting a continuance was due to circumstances beyond the control of the individual or the individual's representative.

■ Hearing Decision

The fair hearing decision shall be made by the hearing officer and shall be based only on the oral and documentary evidence presented at the hearing and applicable state statutes and rules and federal laws and regulations and shall be made a part of the hearing record by the hearing officer.

- Notification of the Decision. The hearing officer shall notify in writing the applicant/participant or their designated representative, the local WIC agency, and the Community Nutrition Services Section of the decision within 45 days from the date of the request for the hearing.
- Impact of Decision. The decision shall be binding on the local WIC agency.
 - If the decision is in favor of the applicant/participant and benefits were denied or discontinued, benefits shall begin within two business days after issuance of the decision.
 - If the decision concerns disqualification and is in favor of the agency, as soon as administratively feasible, any continued benefits shall be terminated as decided by the hearing official.
 - If the decision is regarding repayment of benefits and is in favor of the agency, the agency shall resume its efforts to collect the claim.

- Report of Hearing. The hearing officer shall prepare a recording of testimony and exhibits, or an official report containing the substance of what transpired at the hearing which, together with all papers and requests filed in the proceeding and the written fair hearing decision, shall constitute the exclusive hearing record. All hearing records shall be retained.
- Appeal Rights. When the decision of the fair hearing is communicated to the applicant/participant, the communication will include information on any further appeal rights available to the applicant/participant.

Contested Case Hearings

In certain situations, the State WIC Program may decide to take adverse action against a vendor or local agency. In some cases, this action may be appealed by the vendor or local agency.

■ Notification Of Action And The Right To A Contested Case Hearing

If the Community Nutrition Services Section decides to take action against a WIC vendor or local WIC agency or attempts to disqualify a vendor or local WIC agency, it will send a letter to that vendor or local agency describing the reason(s) for the action being taken, the effective date of the action, and his/her right to a Contested Case Hearing, if applicable. The Community Nutrition Services Section will provide information in the letter about how to file a petition for a Contested Case Hearing with the Office of Administrative Hearings (OAH). Information about the Office of Administrative Hearings can be found at: http://www.ncoah.com/

■ Request For An Appeal

- **Vendor Appeals.** Vendors may request a contested hearing for a variety of State agency actions. Refer to Chapter 11 for more information on vendor appeals. The vendor who is appealing to the OAH must file the petition within 30 days after proper service of the notice of the action being contested. The vendor must also serve a copy of the petition on the Office of General Counsel for the Department of Health and Human Services.
- Local Agency Appeals. Local agencies may request a contested hearing for three reasons; denial of a local agency's application, disqualification of a local agency, and any other adverse action that affects a local agency's participation. The local agency appealing to the OAH must file the petition within 30 days after proper service of the notice of the action being contested. A copy of the petition must also be served on the Office of General Counsel for the Department of Health and Human Services.

■ Continuation Of Responsibilities

An appeal shall not relieve the authorized WIC vendor or local agency that is permitted to continue Program operations while its appeal is in process from the responsibility of continued compliance with the terms of any written agreement or contract with the state or local agency and WIC Program rules, regulations, and law.

■ Hearing Officer

The hearing officer for Contested Case Hearings is an administrative law judge assigned to the case by the Office of Administrative Hearings, a fully independent office within the North Carolina state government. The administrative law judge makes the final decision on each case.

■ Contested Case Hearing Procedure

Contested Case Hearings are conducted in accordance with Article 3, Chapter 150B, of the North Carolina General Statutes and the Rules of the Office of Administrative Hearings, Hearing Division. A party may represent himself or be represented by an attorney at the

hearing. A party may offer testimony and other evidence relevant to the case. The administrative law judge issues a written final decision that is sent to all of the parties. The written final decision contains any further appeal rights available to the parties.

- Local Agency Responsibilities During A Vendor Contested Hearing
 Local agencies have several responsibilities in regard to vendor contested case hearings.
 They must:
 - provide information requested by the State agency or the attorney;
 - testify at a contested case hearing if asked; and
 - keep in touch with Community Nutrition Services Section about the progress of a contested case hearing.

Chapter 15 Monitoring/Auditing

Table of Contents

The purpose of this Chapter is to provide information about required State Agency monitoring. Local Agency self-assessments, and audit activities.

Section 1.	State Agency Monitoring of Local Agencies
Section 2.	Local Agency Self-Assessment
Section 3.	Audits
Attachments Attachment 1.	 WIC Program Monitoring Tool Part I. Administrative Services Review Part II. Nutrition Services Review Appendix 1: WIC Client Observation Appendix 2: WIC Record Review (Pregnant and Postpartum Women) Appendix 3: WIC Record Review (Infants and Children) Appendix 4: Breastfeeding Supplies Appendix 5: WIC Record Review (Breastfeeding Peer Counselor Contacts) Appendix 6: WIC Policy Checklist

State Agency Monitoring Of Local Agencies

Each local agency WIC program must be monitored by the State Agency at least once every two federal fiscal years.

■ Components Of Local Agency Monitoring

At a minimum, monitoring of local agencies must include a review of management practices, the certification process, nutrition education, participant services, civil rights compliance, procedures to ensure accountability, financial management systems, and food delivery systems as well as a review of vendor training and vendor monitoring. The monitoring process includes a review of administrative and clinical records and documents, an observation of activities, and interviews with staff.

■ Monitoring Visit

- Monitoring Review Team. A monitoring review team is usually comprised of two staff members from the Community Nutrition Services Section (CNSS): a Regional Nutrition Consultant (RNC) and a central office staff. Sometimes there may be an additional team member.
- Monitoring Tool. A standard tool is completed by the team during a local agency WIC Program monitoring visit. Refer to Attachment 1 for the WIC Program Monitoring Tool, also available on www.ncdhhs.gov/ncwic.
- Site Selection. For local agencies with more than one site, CNSS makes every effort to vary the site monitored from one monitoring cycle to the next. Local agencies with more than five full time sites will have at least two sites monitored during each monitoring visit. These sites will vary from one monitoring cycle to the next.
- **Dates of the Monitoring.** The dates of a monitoring visit are established by the RNC in conjunction with the local agency staff. The dates are usually established three to four months before the monitoring visit is to occur and are confirmed in writing by the RNC. The monitoring process usually lasts for three days but may be shorter or longer depending on the size of the local agency and the types of services and programs provided.

■ Report Of Monitoring Findings

- **Exit Conference.** At the conclusion of the monitoring visit, a report of findings is presented orally during an exit conference with local agency staff. There are two types of outcomes that may result from a WIC Program monitoring.
 - *Suggestion* is a recommendation that the review team believe will further enhance WIC Program services. They do not require a written response.
 - *Finding* reflects non-compliance with program regulations, rules and policies and require a written corrective action plan (CAP).

Written Report. Within 30 days of the completion of the monitoring visit, the local agency will receive a written report of findings, which includes strengths, suggestions and findings. These reports are addressed to the local agency Director or designee, with a copy sent to the local agency WIC Director or designee.

■ Local Agency Response To Report Of Findings And Corrective Action Plan

Local agencies with cited findings are given 30 days from the date of the monitoring report of findings to submit a detailed CAP to the monitoring review team. The CAP must reflect activities the local agency will implement within six months of the monitoring event to permanently correct the cited findings indicated in the report.

- The CAP must include:
 - specific actions the local agency will take to correct each cited finding
 - a timetable for implementation of the identified actions
 - any additional information requested in the report of findings
- Submission of the CAP:
 - written on local agency letterhead
 - emailed to monitoring review team members at the email addresses indicated on the cover memo of the report of findings
 - include a cover memo on local agency letterhead signed by the local agency Director or by his/her designee.

■ Approval Of The Local Agency Corrective Action Plan

Once the monitoring review team receives the CAP from the local agency, the team will respond in writing to the local agency Director, his/her designee (if applicable) and the WIC Director or designee within 15 days as to whether the CAP is approved as written or if revisions are required to more fully address findings noted in the report.

- If the CAP is accepted as written, a CAP acceptance letter will be emailed to the local agency Director and the WIC Director.
- If the CAP needs to be revised, within 15 days of receiving the CAP, the monitoring review team will have a conference call with the WIC Director to discuss needed changes.
 - Within 15 days of the conference call, the RNC will email the WIC Director a written summary of the agreed upon changes. The WIC Director will have 15 days from the date of the written summary to email a revised CAP to the review team with a cover memo on local agency letterhead and signed by the Agency Director. Within 15 days of receipt of this correspondence, the RNC will email written approval of the CAP or other correspondence if additional changes are required. If a designee is used, the local agency Director must be copied on the correspondence.

■ Corrective Action Plan Implementation And Monitoring Close-Out

Prior to the monitoring review team closing-out a monitoring event, the local agency must fully implement the approved CAP to the satisfaction of the review team and with the intent of permanently correcting cited findings. Within six months of the monitoring event, the RNC will conduct a visit with the local agency to review the documentation and implementation status of each activity within the approved CAP. Within 15 days of the visit confirming CAP implementation, the RNC will email written correspondence to the local agency indicating that the monitoring event is closed. If the CAP has not been implemented or is not satisfactorily effective, further correspondence will occur requiring additional actions from the local agency.

■ Confidentiality Of Applicant/Participant Information

During all monitoring events, all applicant and participant information, which includes any written, electronic or verbal communication, must be maintained in a confidential manner by the monitoring review team. (See Chapter 16)

Local Agency Self-Assessment

Each local agency must complete a Local Agency Self-Assessment (LASA) of program operations in years in which they are not being monitored by the State Agency.

■ Components Of Local Agency Self-Assessment

The local agency self-assessment reviews management practices, the certification process, nutrition education, civil rights compliance, procedures to ensure accountability, financial management systems, and food delivery systems. This process includes a review of administrative and clinical records and documents, an observation of activities, and interviews with staff.

■ Local Agency Self-Assessment Event

Community Nutrition Services Section (CNSS) Responsibilities. Each year, CNSS will prepare a schedule of LASA events. The schedule will include the agencies required to complete a self-assessment and the timeframe in which the self-assessment must occur.

One month before each assigned event, CNSS will email a self-assessment packet with LASA Introduction Letter to the local agency Director or designee and WIC Director or designee for the LASA event. This packet will include reports and other information required to complete the self-assessment along with a copy of the tool used to complete the self-assessment.

- Local Agency Responsibilities. When designated for a self-assessment, the local agency must:
 - schedule time (usually two to four days) within the designated timeframe to complete the self-assessment;
 - decide on the approach to use and which staff will be directly involved in completing the self-assessment; and
 - complete the self-assessment using the tools in the emailed packet.
- Monitoring Tool. A standard tool is completed by the local agency during the LASA event. Refer to Attachment 1 for the WIC Program Monitoring Tool or the WIC Program Digital Monitoring Tool on www.ncdhhs.gov/ncwic.
- Site Selection. Local agencies with more than five full time sites must assess at least two sites which should vary from one self-assessment cycle to the next. Other local agencies with more than one site are encouraged to review all sites during the self-assessment, but at a minimum, should vary the site reviewed from one self-assessment cycle to the next.
- **Dates of the LASA Event.** The required month of the LASA event is established by CNSS. The local agency has 30 days to complete the LASA event.

■ Report Of Findings And Corrective Action Plan

- Written Report. Within 30 days of the completion of the LASA event, the local agency must develop a written report of findings, which includes strengths, suggestions and findings with program regulations, rules and policies and develop a specific corrective action plan (CAP) for each finding of non-compliance.
 - *Suggestion* is a recommendation that will further enhance WIC Program services. They do not require a written response.
 - *Finding* reflects non-compliance with program regulations, rules and policies and require a written corrective action plan (CAP).

■ Local Agency Response To Report Of Findings And Corrective Action Plan The expectation of the State Agency is that the CAP reflects activities the local agency will implement within six months of the self-assessment to permanently correct cited findings.

- The CAP must include:
 - specific actions the local agency will take to correct each cited finding
 - a timetable for implementation of the identified actions
- Submission of the report of findings and CAP:
 - written on local agency letterhead
 - emailed to CNSS staff as identified on the LASA Introduction Letter
 - include a cover memo on local agency letterhead signed by the local agency Director or designee.

■ Approval Of The Local Agency Corrective Action Plan

Once the assigned CNSS staff receive the report of findings and CAP from the local agency, the assigned CNSS staff member will respond in writing to the local agency Director or designee and the WIC Director or designee within 15 days as to whether the CAP is approved as written or if revisions are required to more fully address the findings noted in the report.

- If the CAP is accepted as written, a LASA CAP acceptance letter will be emailed to the local agency Director and WIC Director.
- If the CAP needs to be revised, within 15 days of receiving the CAP, the assigned CNSS staff member will have a conference call with the WIC Director to discuss needed changes.
 - Within 15 days of the conference call, the CNSS staff member will email the WIC Director a written summary of the agreed upon changes. The WIC Director will have 15 days from the date of the written summary to email a revised CAP to the CNSS staff member with a cover memo on local agency letterhead and signed by the local agency Director. Within 15 days of receipt of this correspondence, the CNSS staff member will email written approval of the CAP or other correspondence if additional changes are required. If a designee is used, the local agency Director must be copied on the correspondence.

Prior to the close-out of a LASA event, the local agency must fully implement their approved CAP to the satisfaction of the State Agency and with the intent of permanently correcting cited findings. Within six months of the LASA event, the assigned CNSS staff member will contact the WIC Director to review the documentation and implementation status of each activity within the approved CAP. This may be completed by either conference call or an onsite visit at the local agency. Within 15 days of the contact confirming CAP implementation, the CNSS staff member will email written correspondence to the local agency indicating the LASA event is closed. If the CAP has not been implemented or is not satisfactorily effective, further correspondence will occur requiring additional actions of the local agency.

■ Confidentiality Of Applicant/Participant Information

During all monitoring events, all applicant and participant information, which includes any written, electronic or verbal communication, must be maintained in a confidential manner by the monitoring review team. (See Chapter 16)

■ Retention Of Self-Assessment Paperwork

For each self-assessment event, the local agency must retain on file in accordance with DHHS Office of the Controller: a copy of the written report of findings, the CAP, documentation of CAP implementation (i.e., training agenda and date), all correspondence with the CNSS about the self-assessment including the close-out letter, and all of the local agency working papers. Refer to Chapter 13 Records Retention and Disposition Schedule. The completeness of this paperwork will be reviewed during the next State Agency monitoring of the local agency. Refer to Section 1 for information on State Agency monitoring of local agencies.

Audits

An audit of a local agency is an independent investigation into the agency's financial operations, including its compliance with federal laws and regulations. WIC Programs can be audited in two ways:

■ Mandated Audits

All local agencies are required to have an annual audit performed in accordance with the Uniform Administrative Requirements, Cost Principles, and Audit Requirements for Federal Awards 2 CFR 200. The audit report shall be submitted to the Local Government Commission (LGC) by the County Administration (if single county health department) or the District Health Department or Public Health Authority (if so organized) within six months following the close of the contract. If the Contract entity is a non-governmental entity, such entity is subject to the provisions of G.S. 143-6.2. Additionally, any non-governmental entity except a for-profit corporation is subject to the provisions of 2 CFR Part 200. Audit requirements in §200.501 state a non-Federal entity that expends \$750,000 or more during the non-Federal entity's fiscal year in Federal awards must have a single or program-specific audit conducted for that year in accordance with the provisions of this part.

Audit findings referred to the DHHS Controller's Office by LGC will be investigated and findings verified by the DHHS Controller's Office staff with assistance of the Division of Child and Family Well-Being Program staff.

■ Periodic Federal Audits

Federal audits may occur at the request of USDA.

Local Agency:	Department of Health and Human Services
Dates of Review:	Division of Child and Family Well-Being Community Nutrition Services Section
Review Team:	
Site(s) Reviewed:	

WIC Program Monitoring Tool
Part I: Administrative Services Review
Table of Contents

1. Application Process & Transfer of Certification

- Applications & processing standards
- Physical presence
- Proof of identity & residence
- Income eligibility
- Rights & responsibilities
- Proxies
- Participant transfers
- Program accessibility
- National Voter Registration

2. Electronic Benefit Transfer

- Issuance of eWIC card and food benefit issuance
- Client education on use of eWIC card
- Documentation of issuance

3. Security and Accountability

- Separation of staff duties
- Access to Crossroads
- Security
- Issuance, inventory, and storage of nutritional products

4. Vendor Management

- Vendor training
- Vendor files
- Vendor monitoring
- Conflict of Interest
- Confidential vendor information

5. Civil Rights

- Nondiscrimination statement and fair hearing notice
- Required notifications
- Required posters
- Applicants/participants with limited English proficiency (LEP)
- Race/Ethnicity information
- Annual civil rights training

6. Caseload Management

- Annual media release
- Outreach and retention plan
- No-show information

7. Fiscal Management

- Sub-contracts
- Program expenditures
- Cost allocation plan
- Equipment purchases
- Fixed assets

8. Policies & Procedures Management

- WIC Program manual
- Local agency Plan of Alternate Operating Procedures
- Local agency self-assessment

Review Area	Reviewers Notes	Status**
1.1. Does the local agency follow required procedures for processing applications for the WIC Program?		
Minimum Standard: When an applicant contacts the local WIC office by phone or comes in and asks for WIC services, the applicant must be given an appointment within processing standards. If the appointment is outside of processing standards for the applicant's category, staff must document the reason the appointment is outside the processing standard. Applicants who miss their appointment to complete the eligibility determination, must receive notification of the missed appointment. Pregnant women must receive this notification within 10 days. All other WIC categories must receive this notification of the missed appointment within 15 days. (WPM Chapters 6A and 6D) Local agencies must have a written policy for handling applications within processing standards when specific appointments are not given such as in open access scheduling systems or when walk-ins are allowed. (WPM Chapter 6A) Method of Review:		
 Review the records of five (5) individuals from the Detail Initial Certification Appointments Made Outside of Processing Standards report using Table 1.1 to document findings. Include at least three (3) women in the sample, if possible. 		
• Ask staff for next available appointment for a pregnant woman, infant, child, breastfeeding, or postpartum woman.		
 Interview staff about their procedures for processing applications. 		
 Review local agency's written policy for handling applications within processing standards when specific appointments are not given such as in open access scheduling systems or when walk-ins are allowed. 		

Table 1.1: Processing Standards

Using the Detail Initial Certification Appointments Made Outside of Processing Standards report, choose five (5) records (include three women if possible). Review appropriate Crossroads screens (i.e. family demographics/participant list, certification summary, family appointments, journal of transactions re: notices) to assure correct procedures are being followed for pending applications.

being followed for perfuning applications.	1	2	3	4	5
1. Family ID					
2. WIC Category					
3. Date created (family demographics screen)					
4. Days past processing standards					
5. Reason appointment is outside of processing standards					
6. Scheduled appointment date / or walk-in policy					
7. Documentation of F/U for missed appointmentsRequired for all categories					

Code for Table: \checkmark =Present M=Missing NA=Not Applicable I=Incomplete

** N/A=Not Applicable 3=Satisfactory NC WIC Program Local Agency Monitoring Tool

Review Area	Reviewers Notes	Status**
1.2 Is physical presence of applicants/participants noted and documented at each certification (initial and subsequent)?		
 Minimum Standard: At each initial certification and each subsequent certification applicants/participants must be physically present. Physical presence or an allowable exception must be documented in Crossroads. (WPM Chapter 6A) Method of Review: Observe physical presence for 3-5 clients using Appendix 1, item 3 to document findings. Link findings of observations with those from the record review. 		
1.3 Is proof of identification and proof of residence reviewed and documented according to guidelines?		
 Minimum Standard: Proof of Identification and proof of residence must be reviewed and documented at every certification and for participants transferring into the program. (WPM Chapter 6A) Method of Review: Observe screening of proof of identification and proof of residence for 3-5 applicants using Appendix 1, items 5-6 to document findings. 		
1.4 Is income eligibility screened and documented according to guidelines?		
Minimum Standard: Income must be screened and documented at each certification in accordance with program policy. (WPM Chapter 6B) Method of Review:		
Observe income screening and review documentation for 3-5 applicants using Appendix 1, item 8 to document findings. If possible, include at least one full income screening (i.e., individual is not adjunctively income eligible). Interview staff about agency's procedure for determining income eligibility in various situations including adjunctive, full income screening and lack of proof.		
1.5 Do applicants/participants read the rights and responsibilities for program participation (or have staff read and explain to them) and then sign?		
Minimum Standard: At each initial and every subsequent certification, staff must make the applicant/participant aware of the rights and responsibilities of program participation and in such a way that accommodates the language and literacy needs of the client. The applicant/participant must sign and date the rights and responsibilities indicating their understanding of them. (WPM Chapter 6D) Method of Review: Observe 3-5 certifications using Appendix 1, item 9 to document findings.		

Review Area	Reviewers Notes	Status**
1.6 Does staff offer the participant/parent/guardian/caretaker the opportunity at each certification to appoint a proxy for pick-up?		
Minimum Standard: Staff must offer the participant/parent/guardian/caretaker the opportunity at each certification to appoint a proxy for issuance of food benefits. (WPM Chapter 8) Method of Review: Observe 3-5 certifications using Appendix 1, item 10 to document findings.		
1.7 Does the local agency assist clients with transfer into and out of the agency?		
 Minimum Standard: Local agencies must ask clients at certification about plans to move during the certification period and issue a Verification of Certification (VOC) to participants/caretakers/guardians who plan to move out-of-state. A VOC, the Crossroads system, or telephone verification may be used when accepting transfers. If transfers are not enrolled on a walk-in basis, they should be enrolled within a time to avoid a break in the provision of benefits to which a transfer is entitled. Is the "Are You Moving" poster (dated 3/2023, English & Spanish versions) prominently displayed where it can be read by those who receive WIC services? (WPM Chapter 6E) Method of Review: Observe 3-5 certifications using Appendix 1, item 11 to document findings. Interview staff about procedures for transferring participants into and out of the agency and, if possible, observe a client requesting transfer into or out of the agency. View locations(s) of posters. Interview staff regarding use of posters in satellite clinics. 		
1.8 Does the local agency make program services more accessible for individuals who are employed, attend school, live in a rural area, and/or have transportation problems?		
Minimum Standard: The WIC Program is required to make program services more accessible for applicants/participants who are employed, attend school, live in a rural area, and/or have transportation problems. There are a variety of approaches to increase accessibility including scheduling appointments at the individual's convenience and extending clinic hours. (WPM Chapter 10) Method of Review: Interview staff about how the agency makes WIC services accessible to client. Review clinic appointment schedules.		

Review Area	Reviewers Notes	Status**
1.9 Is the National Voter Registration Act (NVRA) being implemented in accordance with program policy?		
Minimum Standard: The WIC Program is required to ask applicants/participants/parents/guardians/caretakers the NVRA question at the time of application for program benefits, subsequent certification, or a change in residential address or name. Applicants, participants, parents, guardians, and caretakers must be offered the Voter Registration Application Form and complete and sign a Voter Registration Preference Form. Completed Voter Registration Applications must be sent along with the NVRA Agency Transmittal Form to the county Board of Elections office. Copies of the submitted NVRA Agency Transmittal Form and the original NVRA Preference Form must be maintained on file in a confidential manner by the local agency. (WPM Chapter 6A, Section 7) Local agencies must have a written policy that identifies the NVRA Point Person position and alternate NVRA Point Person position responsible for the management and retention of the NVRA Agency Transmittal Forms, Voter Registration Preference Forms, and Voter Registration Applications. The NVRA poster (dated 5/2021, English & Spanish versions) must be prominently displayed where it may be read by those who receive WIC services. (WPM Chapter 6A)		
 Method of Review: Observe 3-5 certifications using Appendix 1, item 7 to document findings. Interview staff about the procedure for completing the requirements of the NVRA. Observe staff offering the opportunity to register to vote by asking the following question using the EXACT wording stated: "If you are not registered to vote where you live now, would you like to apply to register to vote here today?", by offering the voter registration application and by providing the preference form. View location(s) of posters. Interview staff regarding use of posters in satellite clinics. Review local agency's written NVRA policy. 		

2. Electronic Benefit Transfer

Review Area	Reviewers Notes	Status**
2.1 Does the local agency comply with policy for issuance of eWIC card and food benefits issuance?		
 Minimum Standard: The eWIC card may only be issued to the participant, parent/guardian 1, 2, or caretaker but never a proxy. If family requests during remote services, an initial eWIC card may be issued and then mailed to the family with clear documentation in the record. Local agencies may issue food benefits when clients are not physically present only for reasons specified in program policy. (WPM Chapter 8) Method of Review: Observe issuance to 3-5 participants using Appendix 1, item 15 to document findings. Interview staff about procedures used for mailing an initial eWIC card. Interview staff about procedures used for issuing benefits when a cardholder is not physically present. Review documentation of a sample of issuance occurrences using the Food Benefits List screen of selected participants. 		
2.2 Are clients educated on how to use the NC eWIC card at the initial certification or when first issued the eWIC card? Minimum Standard: Staff must educate clients on the use of the NC eWIC card, food and cash value benefits, store coupons, authorized vendors and how to access their benefit balance, purchase history and account information. (WPM Chapter 8) Method of Review: Observe issuance to 3-5 participants using Appendix 1, item 15 to document findings. Interview staff about how they educate new and existing clients on use of the NC eWIC card, food and cash value benefits, store coupons and authorized vendors. Do staff use the eWIC brochure to educate clients on selecting a PIN and the shopping guide for educating about selecting WIC approved foods?		

2. Electronic Benefit Transfer

Review Area	Reviewers Notes	Status**
2.3 Are proxies asked to read or have read to them the rights and responsibilities at time of food benefit issuance?		
Minimum Standard: A proxy must read or have read to them the rights and responsibilities as stated per program policy at time of food benefit issuance. The signature obtained of food benefits issuance indicates the proxy understands the rights and responsibilities related to the WIC Program. (WPM Chapter 8) Method of Review: Interview staff on the procedures for issuing food benefits to a proxy.		

3. Security and Accountability

Review Area	Reviewers Notes	Status**
3.1 Does the local agency ensure separation of duties? When separation of duties cannot be achieved, does the local agency follow their written policy?		
Minimum Standard: There must be a separation of duties among local agency staff so that the same person does not complete both income eligibility determination and medical or nutritional risk for the same participant. Local agencies must have a written policy that addresses the strategy used when separation of duties is not possible. (WPM Chapter 1) Method of Review: Interview staff about procedures they use when staff is limited. Review the Separation of Duties Log for the past 12 months. Review the local agency's Separation of Duties policy.		
3.2 Do staff protect access to the Crossroads system and communicate with participants in a confidential and secure manner if using a texting/digital platform?		
Minimum Standard: Local agency staff must log out of the Crossroads system when away from their work-station and must never share NCID and/or passwords. (WPM Chapter 16) Any texting/digital communication to a participant must be communicated in a confidential and secure manner and documented in Crossroads. (WPM Chapter 6A) Method of Review:		
 Observe staff practices. Interview staff about practices they use to secure access to the Crossroads system. Review Local Agency Texting/Digital Platform Policy. 		
3.3 Does the local agency utilize a secure method for storing NC eWIC cards?		
Minimum Standard: The local agency is responsible for keeping NC eWIC cards in a locked storage area when not in use. (WPM Chapter 8) Method of Review: View secure storage areas and interview staff about security measures practiced for NC eWIC cards.		

3. Security and Accountability

Review Area	Reviewers Notes	Status**
3.4 Are formulas and WIC-eligible nutritionals received from manufacturers, other local agencies, authorized vendors or wholesalers maintained in a secure location following food safety practices and issued and inventoried according to program requirements? Is all returned formula from participants properly disposed of according to NC WIC Program policy?		
Minimum Standard: All products received from the manufacturers, other local agencies, authorized vendors or wholesalers must be maintained in a secure storage area following food safety practices until issued. Staff must maintain an ongoing inventory and at least complete quarterly inventory (February, May, August, November) of all formulas/medical foods received from CNSS and document issuance/disposition of inventoried products. All returned formula products from participants, out-of-date products, and damaged products should be disposed of in a timely and appropriate manner. (WPM Chapter 7) Method of Review: Observe storage area of formulas/nutritionals. Check expiration date of products in stock.		
 Review formula inventory logs, physical inventory of formulas/WIC-eligible nutritionals received from the manufacturer per CNSS order and the formula disposal log. Compare product in inventory with amount documented in Crossroads. If included in the monitoring packet of products shipped to the agency from CNSS, compare the inventory to the report(s). Interview staff on the procedure for receiving and issuing products ordered from CNSS (products received are added into inventory, products are issued using the Formula Wizard, packing slips are provided to CNSS within 24 hours of receipt). Interview staff about the formula disposal process. 		

Review Area	Reviewers Notes	Status**
4.1 Is documentation of the last annual vendor training on file?		
Minimum Standard: Documentation of the last annual vendor training including correspondence announcing the training with two dates offered, the training agenda, and a copy of the module used for the training, must be kept on file. (WPM Chapter 11) Method of Review: Review vendor training file.		
4.2 Is required documentation of vendor management activities on file?		
Minimum standard: The WIC Vendor Agreement is a three-way contract between a Vendor, the State WIC agency, and the local WIC agency. Each vendor's file must include copies of the following forms: 1. Vendor Application 2. Vendor Agreement 3. Price Lists (new vendors only as of 10/1/18) 4. Information Update form (non-reauthorization years) 5. Verification of Attendance forms 6. Above 50% Vendor Self-Declaration Form or Cost Containment Exemption Form as indicated in Table 4.2.		
The specific forms required to be in each vendor's file are contingent upon corporate or non-corporate vendor status. Additionally, non-corporate free-standing pharmacy vendors must have a Cost Containment Exemption Form in their file while non-corporate retail vendors must have an Above 50% Vendor Self-Declaration Form in their file. Refer to the most recent Vendor Agreement for the dates of authorization. Local agencies must have a written policy addressing when they accept vendor applications. (WPM Chapter 11)		
 Method of Review: Review a sample of five (5) vendor files using Table 4.2 to document findings. Include both corporate and non-corporate vendors in the sample. Review the local agency's policy addressing the acceptance of vendor applications. 		

Table 4.2: Vendor Files

Review 5 vendor files (include both corporate and non-corporate vendors to ensure required documentation of vendor management activities).

	October 1, 2024 - September 30, 2027 Reauthorization Period		Non-Reauthorization Year Annually		Annually				
Vendor Name/Number	Vendor Agreement	Vendor Application	Above 50% Vendor Self- Declaration*	Cost- Containment Exemption	Vendor Information Update	Crossroads Vendor Portal Application	Verification of Attendance	Price List	Monitoring Reports
	(non-corporate)	(all vendors)	(non-corporate)	(non-corporate free-standing pharmacy)	(non-corporate)	(corporate)	(all vendors)	only as of 10/1/18) (noncorporate)	(all vendors)
1.									
2.									
3.									
4.									
5.									

Code for Table: N/A=Not Applicable ✓=Present M=Missing I=Incomplete

Review Area	Reviewers Notes	Status**
4.3 Are vendors monitored in accordance with program policy?		
 Minimum Standard: Local agencies must document all monitoring visits on the Vendor Monitoring Report form (DHHS 2925) and must complete the following monitoring activities: (WPM Chapter 11) Monitor each vendor at least once every three federal fiscal years, as well as monitor at least one third (33.3%) of their vendors each federal fiscal year (October 1 - September 30). Monitor new vendors by the end of the federal fiscal year following the date of their authorization approval. Perform a follow-up monitoring within 21 days of the date of a monitoring visit in which findings were identified. Monitor vendors that have had two (2) or more violations assessed (same or different) in the previous federal fiscal year or have been disqualified from the program within the last three (3) years and are now participating. Monitor a vendor within seven (7) days of a request to do so by the CNSS WIC Vendor Unit. Method of Review: Review the vendor monitoring status report included in the local agency monitoring packet and discuss with staff. It is an automatic finding if the agency has any vendor(s) reported as being out-of-compliance with vendor monitoring requirements. The local agency CAP must state how the non-compliance occurred for each vendor listed, how the non-compliance will be resolved, and what steps will be taken to assure future compliance with vendor 		
monitoring requirement(s). If the local agency can prove they completed the vendor monitoring as required, the agency must submit this proof immediately to the CNSS WIC Vendor Unit. Interview staff about the tracking system used by the agency to determine when a vendor needs to be monitored and when the activity is completed.		

Review Area	Reviewers Notes	Status**
4.4 Has the local WIC agency assured that there is no conflict of interest between a vendor/vendor applicant and/or an employee of said vendor/vendor applicant and the State WIC agency or the local WIC agency?		
 Minimum Standard: Vendor/Vendor Applicants shall not have any owner(s), officer(s), or manager(s) who are employed, or who have a spouse, child, or parent who is employed by the State WIC program or the local WIC program serving the county in which the vendor conducts business. A vendor/vendor applicant also shall not have an employee who handles or transacts WIC food benefits or cash-value benefits who is employed or who has a spouse, child, or parent who is employed by the state WIC program or local WIC program serving the county in which the vendor/vendor applicant conducts business. (WPM Chapter 11 and Terms of Vendor Agreement) Method of Review: Interview local agency WIC Director regarding the possibility of conflict of interest with any vendor/vendor applicants and local WIC agency staff. 		

Review Area	Reviewers Notes	Status**
4.5 Has the local WIC agency assured that confidential vendor information is only shared with appropriate entities?		
Minimum Standard: Confidential vendor information is any information about a vendor (whether it is obtained from the vendor or another source) that individually identifies the vendor, except for vendor's name, address, telephone number, website/e-mail address, store type, and authorization status. Except as otherwise permitted by this section, the State agency must restrict the use or disclosure of confidential vendor information to: Persons directly connected with the administration or enforcement of the WIC Program or SNAP who the State agency determines have a need to know the information for purposes of these programs. These persons may include personnel from its local agencies and other WIC State and local agencies and persons investigating or prosecuting WIC or SNAP violations under Federal, State, or local law. Persons directly connected with the administration or enforcement of any Federal or State law or local law or ordinance. Prior to releasing the information to one of these parties (other than a Federal agency), the State agency must enter into a written agreement with the requesting party specifying that such information may not be used or redisclosed except for purposes directly connected to the administration or enforcement of a Federal, or State law; and A vendor that is subject to an adverse action, including a claim, to the extent that the confidential information concerns the vendor subject to the adverse action and is related to the adverse action. At the discretion of the State agency, all authorized vendors and vendor applicants regarding vendor sanctions which have been imposed, identifying only the vendor's name, address, length of the disqualification or amount of the civil money penalty, and a summary of the reason(s) for such sanction provided in the notice of adverse action. Such information may be disclosed only following the exhaustion of all administrative and judicial review, in which the State agency has prevailed, regarding the sanction imposed on the subject vendor, or th		
 Method of Review: Interview local agency WIC Director regarding the procedures followed to ensure that confidential vendor information is only disclosed to the appropriate entities. 		

Review Area	Reviewers Notes	Status**
5.1 Do all locally developed print materials, internet sites, print and electronic media announcements that describe the WIC Program include the current nondiscrimination policy statement?		
Do locally developed letters/notifications related to program eligibility include the nondiscrimination statement and the fair hearing notice?		
 Minimum Standard: The current nondiscrimination statement must appear on locally printed publications; print, television and radio announcements; and local websites whenever they describe the WIC Program and are intended for public information, public education, or public distribution. The nondiscrimination statement on the WIC program website should not be translated using an automated translation method software. If any locally developed notices are used to inform the applicant/participant of his/her eligibility, the notices must present the nondiscrimination statement and the right to a fair hearing statement in a language that the WIC applicant can understand. (WPM Chapter 4 and 14) Method of Review: Review the local agency website and locally printed WIC publications. Review copies of all submitted and published media releases, scripts and broadcast schedules for radio and television media releases. If applicable, review locally developed notices used to inform applicants/participants of eligibility status. 		
 5.2 Do applicants/participants receive required notifications according to program policy? Minimum Standard: Clients must receive required notifications and there must be documentation in the Crossroads record of the client receiving the notification. Required notifications include: application ineligibility, North Carolina WIC Program Notice, missed initial certification appointment and missed subsequent certification appointment. For families who speak languages other than English or Spanish, a multilingual tagline notice accompanies every required program notice (WPM Chapter 6D). Method of Review: Review documentation of notices in Crossroads using the records that were accessed for the clinical review and document findings on Appendix 2 and 3, Item 5. Determine if the multilingual tagline notice is readily available where services are provided and ensure provision of the multilingual tagline notice with every program notice as appropriate. 		

Review Area	Reviewers Notes	Status**
5.3 Has the local agency assured civil rights compliance according to federal requirements?		
 Minimum Standard: Local agencies must operate in compliance with civil rights nondiscrimination guidelines that are outlined to receive federal funds. The USDA "And Justice for All" poster (dated 5/2022) and the "Fair Hearing" poster (dated 3/2023 or 10/2024, English & Spanish versions) must be prominently displayed where it may be read by those who receive WIC services. The local agency must not deny an individual the right to file a complaint of discrimination and must provide complainants with guidance about how to file a complaint and/or assistance with completing and filing the complaint form. (WPM Chapter 4 and Chapter 14) Method of Review: View location(s) of posters. Interview staff regarding use of posters in satellite sites. Interview staff about how they handle civil rights complaint(s) of discrimination of the is an automatic finding if/when the agency has unreported discrimination complaint(s). See NC DHHS Civil Rights Grievance Procedure and Chapter 4 for Civil Rights complaint procedures. 		
5.4 Is the local agency taking reasonable steps to ensure applicants/participants with limited English proficiency (LEP) have meaningful access to WIC? Minimum Standard: Programs and services supported in whole or part with federal		
funds must provide qualified interpretation services at no charge to non-English speaking clients and those with LEP. (The Consolidated Agreement is located at https://www.dph.ncdhhs.gov/consolidated-agreement-fy-24 -		
25/download?attachment). Qualified bilingual staff and written materials in primary languages of client base are other indicators of reasonable effort to serve clients with LEP. (WPM Chapter 4)		
Method of Review: Review records of at least 15 clients using Appendix 2 & Appendix 3 to document findings. Record selection should include five (5) each of women, infants & children. Five (5) records should include participants receiving exempt infant formulas or WIC-eligible nutritionals. Assess documentation of language assistance services (interpretation and translated materials) provided to people with LEP.		
 Interview staff about efforts to provide language assistance LEP/non-English speaking clients. Review availability of qualified interpreters and/or bilingual staff. 		
 Determine whether staff utilize a participant's family, friends, and children as interpreters rather than a qualified interpreter. 		
 Determine whether written materials and nutrition education resources are translated into the most frequently encountered LEP languages. 		

Review Area	Reviewers Notes	Status**
 Determine whether staff record and track the language assistance services provided at the point of contact with clients with LEP. View location of ADA/LEP (6/2023) poster that notifies people with disabilities and people with LEP about the availability of free communication assistance in a language and alternate format that they can understand. 		
5.5 Is staff collecting race/ethnicity information from clients in a manner that complies with Federal guidelines?		
 Minimum Standard: Local Agencies must ensure that ethnicity and race data is collected and documented for all individuals at the time of initial application for WIC Program services. Before collection, it must be explained and the applicant understands that the collection of this information is voluntary, kept confidential, and solely for the purpose of determining the State's compliance with Federal civil rights laws and has no effect on the determination of their eligibility to participate in the program. Self-identification by the applicant is the preferred method of obtaining ethnicity and race information. The applicant may select one ethnicity, but multiple race categories. If an applicant declines to self-identify, staff must inform the applicant that another method will be used to collect this information, including visual identification. (WPM Chapter 4) Method of Review: Observe 3-5 participants being certified using Appendix 1, item 4 to document findings. Interview staff about procedures they routinely use to collect ethnicity/race data. 		
 5.6 Do all staff receive annual civil rights training? Minimum Standard: All staff who interact with program applicants/participants and their supervisors must participate in annual civil rights training which addresses the USDA required content areas. (WPM Chapter 4) Method of Review: Review the training materials used for most recent annual training session(s). Review documentation of staff having completed the training. Interview staff about how they apply their civil rights training. 		
5.7 Does the local agency provide necessary reasonable modifications and auxiliary services to ensure equal opportunity access and equally effective communication for individuals with disabilities? Minimum Standard: The local agency is required to make reasonable modifications in policies, practices, and procedures when necessary to ensure they do not discriminate against individuals with disabilities accessing WIC. The local agency also is required to provide necessary auxiliary aids and services for applicants,		

^{**} N/A=Not Applicable 3=Satisfactory NC WIC Program Local Agency Monitoring Tool

Review Area	Reviewers Notes	Status**
participants, and their companions with disabilities to ensure equally effective communication. Local agencies must give primary consideration to the requested auxiliary aid or service and to provide the requested aid or service unless another equally effective aid or service is available or unless a fundamental alteration or undue financial burden will occur if the requested aid or service is provided. In this case, contact the WIC Director. Method of Review: Review the records of at least 15 clients using Appendix 2 & Appendix 3 to document findings. Record selection should include five (5) each of women, infants & children. Five (5) records should include participants receiving exempt infant formulas or WIC-eligible nutritionals. Access documentation of reasonable modifications or auxiliary aids and services provided to individuals with disabilities. Interview staff about the type(s) of the types of auxiliary aids and services available in the local agency and the process for documentation. Ask staff if the local agency allows use of non-qualified interpreter (family member, friend, etc.) and if so, if it complies with the NCDHHS Policy on Meaningful Access for Individuals with Limited English Proficiency and Equal Opportunity Participation for Individuals with Disabilities. Determine whether staff record and track the reasonable modifications and auxiliary aids and services provided at the point of contact with clients and companions with disabilities.		

6. Caseload Management

Review Area	Reviewers Notes	Status**
6.1 Does the agency submit the required annual media release publicizing the availability of WIC and program benefits?		
Minimum Standard: On an annual basis, each local agency must send a media release or general advertisement to relevant print and/or broadcast media in English and frequently encountered languages as necessary. The announcement must include WIC eligibility criteria, program benefits, locations of the local agency, and USDA nondiscrimination statement. The local agency must maintain documentation of the media release that includes a copy of the submitted media release and a copy of the printed media release or a copy of the broadcast schedule for radio or television. (WPM Chapter 10) Method of Review:		
 Review documentation and content of the submitted and published annual media release. 		
6.2 Does the local agency have the Local Agency Retention and Outreach Plan on file for the current year?		
Minimum Standard: Local agencies must develop an annual outreach plan to build and sustain caseload and improve delivery of service. At a minimum, the Local Agency Retention and Outreach Plan must include the agency's plans to target services to the highest priority groups and the plans for breastfeeding promotion and support for pregnant and breastfeeding women. (WPM Chapter 10) Method of Review: Review the current annual outreach plan (WPM Chapter 10, Attachment 5).		
6.3 Does the agency maintain documentation of all agency retention and outreach efforts?		
 Minimum Standard: Local agencies are required to maintain documentation (electronic or hard copy) of all retention and outreach efforts. Documentation of outreach efforts should include information on program marketing efforts (print, social, and media releases), caseload management strategies, efforts to build community partnerships, activities to increase program awareness, efforts to improve customer service and increase program accessibility and established referral arrangements. (WPM Chapter 10) Method of Review: Review WIC Program Outreach Activity Log (Attachment 6) and compare it to the local agency Retention and Outreach Plan. Ensure the outreach efforts include who, what, when, where and the evaluation of efforts are documented. 		
 Ensure the goals are related to the target audience. Interview staff regarding the WIC Program Outreach activity results as relates to the Strategic Retention and Outreach Plan Goals. 		

6. Caseload Management

Review Area	Reviewers Notes	Status**
6.4. Does the local agency monitor no-show rates and use this information when evaluating program operations?		
Minimum Standard: Local agencies must monitor no-show rates monthly. Local agency staff must evaluate current practices and implement strategies to reduce no-show rates. (WPM Chapter 10) Method of Review: Review two months of no-show rates in the master calendar. Interview appropriate staff on what strategies are used to reduce no-show rates.		

7. Fiscal Management

Review Area	Reviewers Notes	Status**
 7.1 Have all sub-contracted services received prior approval from the Regional Nutrition Consultant? Minimum Standard: Prior to being signed, all sub-contracts (new or renewal) must be approved in writing by the local agency's Regional Nutrition Consultant. (WPM Chapter 3) Method of Review: Compare the date each agreement was initiated or renewed with the date it was approved by the Regional Nutrition Consultant. 		
 7.2 Does the local agency account for WIC Program expenditures according to program requirements? Minimum Standard: The local agency must maintain documentation that supports expenditures, billing expenditures to the appropriate activity budget including a separate activity budget for Breastfeeding Peer Counseling Program expenditures and assuring that expenditures are allowed under program policy. Unless jointly purchased, all items purchased by the WIC Program must be used solely by WIC. (WPM Chapter 12) Method of Review: Review one month of expenditure records and supporting documentation and review time sheets of all staff (including non-WIC staff) charging time to the WIC Program. If dual role peer counselor, review time sheet and share percentage of documented time to over the one month of expenditures with State staff member monitoring the nutrition portion. Interview staff about process used to manage WIC Program expenditures including the coding of purchases to activity budgets. 		
 7.3 Does the local agency's cost allocation plan to determine WIC expenditures comply with WIC Program policy? Minimum Standard: The local agency must use an acceptable method to determine cost sharing between programs. Common sources of shared expenses include but are not limited to:		

** N/A=Not Applicable 3=Satisfactory NC WIC Program Local Agency Monitoring Tool

2=Suggestion

7. Fiscal Management

Review Area	Reviewers Notes	Status**
7.4 Was prior approval obtained for any purchase within the past 2 years of equipment greater than \$500 and of any medical equipment, computers, and computer accessories (including software)?		
 Minimum Standard: All purchases of equipment costing greater than \$500, medical equipment, and computers/computer accessories (including software) must have prior approval. Within 60 days of the date of approval to purchase equipment, the local agency must submit to CNSS a written report of the purchase of equipment with an acquisition cost of \$500 or more. (WPM Chapter 12) Method of Review: Interview staff about the process for purchases which require CNSS approval. Review correspondence requesting the purchase of equipment (with WIC funds) within the past two years and review subsequent correspondence for each purchase reporting its acquisition. 		
7.5 Does the local agency manage their WIC fixed assets in accordance with program policy? Minimum Standard: Local agency staff must maintain a list of fixed assets that were purchased with local WIC funds. Staff must submit completed Equipment Disposal Forms to CNSS for equipment being surplused. (WPM Chapter 12) Method of Review: Interview staff about the process of maintaining inventory of fixed assets purchased with local WIC funds. View the locally maintained fixed asset inventory list, ensuring that all purchases of fixed assets with local WIC funds appear on the list. Interview staff about the process they use to surplus equipment including the submission of equipment disposal forms to CNSS.		

8. Policies and Procedures Management

Review Area	Reviewers Notes	Status**
8.1 Are the North Carolina WIC Program Manual and local agency policies current and readily available to local agency staff?		
 Minimum Standard: The WIC Director is responsible for ensuring that all copies of the WIC Program Manual are maintained with the most current information. The WIC Director is also responsible for ensuring that staff is aware of changes in WIC Program policy and procedures. Local agency policies must be readily available to staff. Local agency policies should be signed by the WIC Director (and any other staff per agency protocol) and dated. Policies should be reviewed at least every two years and updated as needed. (WPM Chapter 1) Method of Review: Review copy(ies) of WIC Program Manual to see if they are current. Interview staff about their access to and use of the WIC Program Manual and local agency policies. Interview WIC Director about protocol for local agency policy development and review. 		
8.2 Does the local agency have a plan of alternate operating procedures, formerly the local agency disaster policy?		
Minimum Standard: At a minimum, the local agency must develop, revise, and maintain a written plan of alternate operating procedures consistent with local and State operations. (WPM Chapter 1) Method of Review:		
 Interview staff about how they serve participants in the event of a disaster situation. Review the local agency plan of alternate operating procedures. 		

8. Policies and Procedures Management

Review Area	Reviewers Notes	Status**
8.3 Does the agency conduct a local agency self-assessment of the WIC Program operations in accordance with program policy?		
 Minimum Standard: Each local agency must complete a self-assessment of program operation in years in which they are not being monitored by CNSS. Staff must write a report of any findings that reflect non-compliance with program regulations, rules and policies and a specific corrective action plan (CAP) for each finding of non-compliance. For each self-assessment, the local agency must retain on file a copy of the written report of findings and CAP, correspondence from the CNSS Nutrition Program Consultant or Regional Nutrition Consultant, documentation of CAP implementation, and all the working papers. (WPM Chapter 15) Method of Review: Interview staff about the process they use to complete the local agency self-assessment. Review report of findings, the CAP, correspondence, and all working papers from most recent local agency self-assessment. 		

End of Part I: Administrative Services Review

Local Agency:	
Dates of Review:	
Review Team:	
Site(s) Reviewed:	

Department of Health and Human Services Division of Child and Family Well-Being Community Nutrition Services Section

WIC Program Monitoring Tool Part II: Nutrition Services Review Table of Contents

9. Nutrition Assessment

- Documentation of nutrition assessment
- Risk assessment for nutrition eligibility
- Anthropometric equipment and weighing & measuring technique
- Required medical documentation

10. Plan of Nutrition Care

- Documentation of an individualized care plan
- Standards of documentation
- Food package prescription

11. Nutrition Education

- Frequency and documentation of nutrition education contacts
- Education resources and required topics
- Mini-lessons
- Group education

- Local agency practices
- Breastfeeding training for WIC staff
- Inventory & issuance of breastfeeding supplies
- Breastfeeding peer counseling program

9. Nutrition Assessment

Review Area	Reviewers Notes	Status**
Review Area	Reviewers Notes	Status
9.1 Are required nutrition assessments completed for each certification period?		
Minimum Standard: A nutrition assessment conducted by a CPA must be completed for each applicant/participant at the initial certification and at each subsequent certification. For both infants and breastfeeding women, an additional nutrition assessment is required five to seven months after birth/delivery. For children, an additional nutrition assessment is required five to seven months after certification.		
To complete a nutrition assessment, staff must collect and assess the following information per program guidelines: Anthropometric Clinical Eco-social Biochemical Dietary & Physical Activity Staff must organize, integrate, and synthesize the information gathered during the nutrition assessment process and write a brief statement which summarizes the findings of the nutrition assessment, including problems and potential problems. Staff are required to document the nutrition assessment in the Crossroads system. Local agencies must have a written protocol for immunization screening and referral. (WPM Chapter 6C) Method of Review: Observe 3-5 individuals being certified using Appendix 1, item 13 to document findings. Review the records of at least 15 clients using Appendix 2 & Appendix 3 to document findings. Record selection should include five (5) each of women,		
 infants & children. Five (5) records should include participants receiving exempt infant formulas or WIC-eligible nutritionals. Review local agency policy regarding immunization screening and referral. 		
9.2 Are all eligible nutrition risk criteria for each participant identified and are		
criteria being used correctly?		
Minimum Standard: All eligible risk criteria are identified and documented in each participant's record. Nutrition risk criteria must be used in accordance with how each criterion is defined. (WPM Chapter 6C) Method of Review:		
 Observe 3-5 individuals being certified using Appendix 1, item 14 to document findings. 		
Review records of at least 15 clients using Appendix 2 & Appendix 3 to document findings. Record selection should include five (5) each of women, infants & children. Five (5) records should include participants receiving exempt infant formulas or WIC-eligible nutritionals.		

9. Nutrition Assessment

Review Area	Reviewers Notes	Status**
9.3 Does staff use correct procedures for weighing and measuring infants, children, and women on maintained equipment?		
 Minimum Standard: Standard techniques for weighing and measuring individuals must be used. All staff, who weigh and measure participants, must be trained on standard procedures. (WPM Chapter 6C) Method of Review: Observe at least one (1) infant, one (1) child, and one (1) woman being weighed and measured using Appendix 1, item 12 to document findings. When applicable, observe more than one (1) staff weighing and measuring. Interview staff to determine protocol/procedure for staff training. 		
9.4 Does staff make sure the scales are tested and maintained annually based on policy?		
Minimum Standard: Weighing and measuring equipment must meet specifications outlined by the State. Scales must be tested by the NC Department of Agriculture annually and inaccurate scales must be removed from service until they can be calibrated, repaired, or replaced. (WPM Chapter 6C) Method of Review: Check stadiometers for accuracy of height (i.e. placement on the wall). View all scales in agency. Review receipt for annual test of scales. Interview staff to determine the protocol for testing of scales and the process used to determine if a scale needs to be repaired or replaced.		

9. Nutrition Assessment

Review Area	Reviewers Notes	Status**
9.5 When required, is medical documentation obtained for exempt infant formula, WIC-eligible nutritionals and whole milk per policy guidelines?		
 Minimum Standard: Medical documentation which meets policy requirements is required for a participant to receive a food package with an exempt infant formula or WIC-eligible nutritional or whole milk. The prescription must be scanned into the participant's Crossroads record. (WPM Chapter 7) Method of Review: Review medical documentation records of at least five (5) clients receiving exempt infant formula, WIC-eligible nutritionals using Appendix 2 and Appendix 3 to document findings. Review medical documentation found in the record review of any prescribed food package modifications using Appendix 2 and Appendix 3 to document findings. Interview staff to determine whether the correct policy and procedures are being followed when issuing exempt infant formula and WIC-eligible nutritionals. Interview staff to determine if the correct process is being followed when a formula has been changed or if a medical document needs to be clarified. 		

10. Plan of Nutrition Care

Review Area	Reviewers Notes	Status**
10.1 Is an individualized Plan of Care documented for each client using standardized documentation practices?		
 Minimum Standard: Based on the summary of nutrition problems and potential problems, staff must work with the participant to establish a plan of care. The required components are: goals, nutrition education, breastfeeding support, food prescription, and follow-up. There must be a written list of standard abbreviations or outside publications used by staff when documenting in the records. Local agencies must use standard procedures for correcting documentation errors. (WPM Chapter 6C) Method of Review: Observe 3-5 individuals being certified using Appendix 1, item 14 to document findings. Review records of at least 15 clients using Appendix 2 & Appendix 3 to document findings. Record selection should include five (5) each of women, infants & children. Five (5) records should include participants receiving exempt infant formulas or WIC-eligible nutritionals. Review standard list of abbreviations or outside publication used by the agency. Review procedures for documentation (coordinate with findings from record review & review of administrative documents such as logs). 		
10.2 Does the local agency maintain referral sources, refer as needed and document in the Care Plan?		
 Minimum Standard: Local agencies must maintain a current list of local health and mental health referral resources for diagnosis and treatment of maternal depression. Local agencies must maintain a current list of local counseling and treatment resources for substance abuse and make this list available to all pregnant, breastfeeding and postpartum women participating in WIC. (WPM Chapter 5) Individuals not currently participating in Medicaid but who appear to be income eligible shall be referred to Medicaid. (WPM Chapter 6C) Staff are required to document all referrals in the care plan. Method of Review: Observe & document 3-5 individuals being certified using Appendix 1, item 14. Review records of at least 15 clients using Appendix 2 & Appendix 3 to document findings. Record selection should include five (5) each of women, infants & children. Five (5) records should include participants receiving exempt infant formulas or WIC-eligible nutritionals. Review list of local health and mental health resources. Review list of local resources for substance use counseling and treatment. Review documentation of referrals in the care plan. Interview staff about the process for referrals, ensuring that required Medicaid referrals are made. 		

10. Plan of Nutrition Care

Review Area	Reviewers Notes	Status**
10.3 Is the food package being prescribed in accordance with program policy?		
 Minimum Standard: A CPA must prescribe the food package at each certification including when modifications to the food package are requested or required. (WPM Chapter 7) Method of Review: Observe 3-5 individuals having a food package prescribed to them using Appendix 1, item 15 to document findings. Review records of at least 15 clients using Appendix 2 & Appendix 3 to document findings. Record selection should include five (5) each of women, infants & children. Five (5) records should include participants receiving exempt infant formulas or WIC-eligible nutritionals. 		

11. Nutrition Education

Review Area	Reviewers Notes	Status**
11.1 Do local agencies make available the required number of nutrition education contacts per certification?		
 Minimum Standard: During each certification period: At least two nutrition education contacts must be made available to pregnant and postpartum women and infants certified at greater than 6 months of age. One nutrition education contact must be made available for every three months of participation to infants certified at less than 6 months of age, to breastfeeding women certified through one year postpartum, and to children. If the client refuses to participate in nutrition education, the refusal must be documented. (WPM Chapter 5) Method of Review: Review records of at least 15 clients using Appendix 2 & Appendix 3 to document findings. Record selection should include five (5) each of women, infants & children. Five (5) records should include participants receiving exempt infant formulas or WIC-eligible nutritionals. 		
11.2 Is nutrition education accurate, relevant, and appropriate for the needs of the participants?		
Minimum Standard: The content of and method used to provide nutrition education must be accurate and relevant to the participant's age, nutritional needs, interests, household situation, cultural preferences, language spoken and any special considerations the participant might have such as being a migrant; being homeless; having vision, hearing or learning impairments; and/or having LEP. (WPM Chapter 5) Method of Review:		
 Observe 3-5 educational sessions with participants using Appendix 1, item 15 to document findings. Review records of at least 15 clients using Appendix 2 & Appendix 3 to document findings. Record selection should include five (5) each of women, infants & children. Five (5) records should include participants receiving exempt infant formulas or WIC-eligible nutritionals. Review nutrition education resources used by staff for accuracy, relevancy, and appropriateness. 		

11. Nutrition Education

Review Area	Reviewers Notes	Status**
11.3 Do participants receive education on required topics based on participant category?		
 Minimum Standard: Women must receive verbal and written information on the five (5) required education topics at least once during their WIC participation. All parents/caretakers of infants and children participating in the WIC Program must receive information about the dangers of substance abuse at least once during the infant's/child's WIC participation, preferably at the initial certification. (WPM Chapter 5) Method of Review: Review written educational materials of the required topics used by local agencies. Review records of at least 15 clients using Appendix 2 & Appendix 3 to document findings. Record selection should include five (5) each of women, infants & children. Five (5) records should include participants receiving exempt infant formulas or WIC-eligible nutritionals. 		
 Minimum Standard: Mini-lessons can be provided by a CPA or trained, non-CPA staff. Mini lessons must be developed by a CPA and have a written outline on file which includes the target audience; one educational objective; information to be communicated, and a copy of any educational handout. Local agencies that use non-CPA staff to provide mini lessons must have a written policy for doing so as outlined in the local agency policy regarding mini lessons. (WPM Chapter 5) Method of Review: Observe at least two mini-lessons, if used as a routine method of providing nutrition education to low-risk clients. Review mini-lessons for required components and to confirm a CPA developed them. Review documentation that management support staff and/or non-CPA staff was trained to provide mini-lessons, including date of training. Review local agency policy regarding mini lessons. 		

11. Nutrition Education

Review Area	Reviewers Notes	Status**
11.5 Are class outlines on file when group education is provided?		
Minimum Standard: Agencies that conduct group education must have class outlines with required components: target audience, objectives, outline of presentation, and educational materials/activities used. Outlines should be reviewed periodically and updated as needed to assure they are relevant and accurate. (WPM Chapter 5) Method of Review: Review class outlines for required components, relevancy and accuracy. Observe a group class, if available.		

Review Area	Reviewers Notes	Status**
12.1 Does the local agency promote & support breastfeeding?		
Minimum Standard: There must be:		
 A designated individual, who meets training requirements, serving as the 		
breastfeeding coordinator to manage breastfeeding promotion and support		
activities within the agency.		
 A positive clinic environment which endorses exclusive breastfeeding as the 		
normal method of infant feeding and ensures that women have access to		
breastfeeding promotion and support activities during the prenatal and		
postpartum periods.		
 Practices are followed to ensure families feel comfortable nursing within the 		
agency and are informed of the availability of private space for nursing upon		
request. (WPM Chapter 9)		
 The maintenance of a breastfeeding support phone line with 24/7 message 		
capability and messages are regularly checked and responded to within two		
(2) business days.		
 A written policy for breastfeeding consultation and referral for WIC staff when 		
staff encounter breastfeeding situations outside their scope of practice. This		
plan must be reviewed at a minimum of once a year or as changes occur,		
dated at time of update. (WPM Chapter 9)		
Participation of the WIC Director, Breastfeeding Coordinator, Peer Counselor		
Program Manager, and WIC Designated Breastfeeding Expert(s) in quarterly		
community engagement meetings as offered by the regional WIC Lactation		
Area Training Center for Health (LATCH). Method of Review:		
 Interview designated breastfeeding coordinator and staff about procedures they use to support a breastfeeding friendly clinic environment and 		
maintenance of internal and external partnerships to support breastfeeding.		
Observe signage encouraging breastfeeding in the clinic and notifying that a		
private space is available. Ask a minimum of two WIC staff (other than the		
WIC Director, Breastfeeding Coordinator, Peer Counselor Program Manager)		
to direct you to the clinic's private space.		
 Call the advertised breastfeeding support line. Confirm that it is answered, if 		
not check for message capability. Ask for a trained staff member to show you		
how to check the message system.		
Observe offices, waiting areas, classrooms, and any other place where WIC		
participants may spend time to assess if the clinic environment supports		
breastfeeding. Review educational materials and incentive items that are		
displayed in the clinic or provided to WIC participant/applicants to ensure that		
they do not promote any food or supply that limits breastfeeding (i.e. formula		
bottles, pacifiers, etc.) Observe clinic to ensure that all formula education		
materials related to formula, bottles, nipples, and pacifiers are kept out of view		
of participants.		
 Analyze the integration of breastfeeding as routine part of clinic services. 		
Observe staff and participant interactions to assure the breastfeeding is		

Review Area	Reviewers Notes	Status**
 presented positively and as the standard infant feeding method. Confirm with the Regional Lactation Trainer that all required local agency staff have regularly attended the quarterly community engagement meetings. Interview each: a processing assistant, a peer counselor (if applicable), a CPA, and a WIC-designated breastfeeding expert about the location of the consultation and referral policy and the referral process when a breastfeeding situation requires consultation and referral. Review the local agency consultation and referral policy. 		
 12.2 Do new WIC staff receive task-appropriate training in breastfeeding promotion and support as part of their orientation and ongoing training? Minimum Standard: All WIC staff who provide direct services to WIC participants/applicants and their supervisors receive task-appropriate breastfeeding orientation to breastfeeding promotion and support activities and annual continuing education on breastfeeding as defined by State policy. Staff completion of orientation for new employees, students, volunteers, and contractors to task-appropriate breastfeeding promotion and support activities. Staff participation in task-appropriate annual continuing education on breastfeeding. Method of Review: Verify documentation of required WIC Breastfeeding Support curriculum training for all current staff. Verify documentation of required annual breastfeeding continuing education for all WIC staff for the two previous fiscal years. Verify documentation of required quarterly continuing education sessions for WIC Designated Breastfeeding Experts for the two previous fiscal years. 		

		0 4 4 state
Review Area	Reviewers Notes	Status**
12.3 Does the local agency maintain inventory of breastfeeding supplies in accordance with program policy?		
 Minimum Standard: The system must demonstrate current inventory, status, and maintenance of both required and optional breastfeeding supplies. Returned multi-user breast pumps must be checked immediately upon return and cleaned by WIC staff within one business day of their return. Staff must reconcile the amount on hand of each type of breastfeeding supply with the inventory records in the Crossroads system. This reconciliation should be done quarterly. For purposes of the multi-user electric and pedal pumps, staff must assure the items are accounted for by being in the agency, on loan to a participant, or out-of-commission (e.g., damaged, lost, stolen). Method of Review: Review the agency inventory for each required and optional (if available) breastfeeding supply and reconcile the inventory with the quantity available in the agency. Interview staff about the process for checking and cleaning returned pumps before adding back to inventory. Review cleaning logs to ensure pumps are cleaned within one business day of their return. Review Quarterly Breastfeeding Supplies Inventory (February, May, August, and November). 		
 2.4 Does the local agency issue breastfeeding supplies in accordance with program policy? Minimum Standard: All clinics must maintain a minimum inventory of required breastfeeding aids or demonstrate that participants have access to the required breastfeeding aids without additional burden on the participant. Breastfeeding participants are eligible for breastfeeding supplies based on the completion of a breastfeeding assessment conducted by a competent professional authority or WIC-designated breastfeeding expert. All clinics must have one or more staff members who have completed the Community Nutrition Services Section (CNSS) training requirements for pump issuance available at each clinic. Participants must receive the minimum education and follow-up required for breastfeeding supply issuance. (WPM Chapter 9) Method of Review: Interview the WIC staff to ensure that the local agency issues breastfeeding supplies to eligible WIC participants. Observe at least 1 issuance of a breastfeeding supply, if possible. 		

Review Area	Reviewers Notes	Status**
 Use the Breast Pump Issuance Detail Report to identify 2-3 multi-user electric pumps that have been issued and review the corresponding records of participants who were issued the multi-user electric breast pumps using Appendix 4 to document findings. Use the detail report of non-serialized products to identify 3-5 single-user breastfeeding supplies and review the corresponding records of participants who were issued a single-user breastfeeding supply using Appendix 4 to document findings. Include at least two single-user electric breast pumps. 		
12.5 Does the local agency's Breastfeeding Peer Counseling Program meet the WIC Breastfeeding Model Components for Peer Counseling?		
 Minimum Standard: Designate a Peer Counselor Program Manager Peer counselors have regular, systematic contact with their supervisor. Peer counselor(s) operates within their required scope of practice. Training of local peer counselors and peer counseling management. Timely access to a WIC Designated Breastfeeding Expert for assistance with problems outside peer counselor scope of practice. Method of Review: Conduct an interview with the Peer Counselor Program Manager and review their most recent performance plan template. Ensure that the roles and responsibilities detailed in the template align with those outlined in Chapter 9, Section 7 of the Peer Counselor Program guidelines. If using a standardized performance plan, review the most recent plan to confirm that the Peer Counselor Program Manager was appropriately assessed based on their specific responsibilities. Verify that the Peer Counselor Program Manager has been allocated sufficient time to fulfill their role functions effectively. According to USDA recommendations, a minimum of 0.25 Full-Time Equivalence (FTE) should be allocated for the supervision of every three (3) to five (5) peer counselors. Review the "Breastfeeding Peer Counselor Monthly Report" and "Monthly Breastfeeding Activities Report" from Crossroads for the previous three (3) months. Assess that the peer counselor and their supervisor have dedicated and consistent meetings to review reports to debrief on their contacts, address questions, formulate solutions to challenges, and provide support and guidance. The reports must be complete and verify completion of spot checks to five (5) contacts. It is recommended that each report provide at least one (1) comment of praise. Interview the Peer Counselor Program Manager and Peer Counselor (s) and review the job description and/or performance plan to assure that responsibilities and roles of the peer counselor align w		

Complete Review Items 12.5–12.7 Only for Local Agencies Using USDA Funds to Support a Breastfeeding Peer Counseling Program (BFPC Program)

Review Area	Reviewers Notes	Status**
that there is sufficient staffing of peer counselors. According to the Agreement Addendum, there should be a minimum of 1.0 FTE for every 1,000 pregnant and breastfeeding participants. Confirm completion training of peer counselors in Level 1 & 2 of the WIC Breastfeeding Curriculum prior to the provision of peer counselor services. Verify certificates of completion of the following trainings within one year of hire for Peer Counselor Program Managers: WIC Breastfeeding Curriculum Staff Roles: Peer Counselor Management, Peer Counselor Care Plan, and DBE Boot Camp (WIC Breastfeeding Curriculum Level 4). Verify regular attendance by peer counselors and peer counselor program managers in the Breastfeeding Peer Counseling Quarterly Continuing Education for the previous eight (8) offerings. If peer counselors are dual-role, review job description and time sheets to ensure that adequate time is dedicated to the Breastfeeding Peer Counseling Program consistent with their job description.		
12.6 Do peer counselors complete breastfeeding care plans for required contacts for women enrolled in the breastfeeding peer counseling program?		
Minimum Standard: Peer counselors must create a care plan that organizes the information gathered during the prenatal or postpartum contact and write a brief statement which summarizes the findings and plans to support participant's breastfeeding goals. The peer counselor is required to document in the Breastfeeding Peer Counselor Care Plan section in the Crossroads system.		
 The Peer Counselor Care Plan must include the following information: Breastfeeding education and support documentation is accurate, relevant and appropriate to meet the needs(s) of the participant. Topics discussed are within the peer counselors' scope of practice. Appropriate client referrals. Appropriate plans for follow-up. 		
 To assess whether women enrolled in the breastfeeding peer counselor program are receiving the requirement number of contacts, review the following: A Breastfeeding Peer Counseling Program Letter of Agreement must be signed by the participant and by the WIC staff person completing the enrollment. Women enrolled prenatally must receive their initial contact within 30 days. A pregnant woman must receive a second prenatal contact between 37 and 38 weeks of the expected delivery date. 		

Review Area	Reviewers Notes	Status**
 Breastfeeding women must receive two contacts in the first week post-delivery and one contact weekly for the remainder of the first month post-delivery. (WPM Chapter 9) Method of Review: Review five (5) records of participants who have received breastfeeding peer counselor services through at least the first month post-delivery using Appendix 5 to document findings. 		
 12.7 Does the local agency provide consistent and quality breastfeeding peer counseling program services in accordance with program policy? Minimum Standard: A written policy outlining the local agency's service delivery model that ensures the provision of consistent and quality breastfeeding peer counseling program services. Peer counselors must receive adequate supervision to ensure operation within the scope of practice. The service delivery model must be evaluated for effectiveness. (WPM Chapter 9) Method of Review: Review one month of record reviews or spot checks conducted by the peer counselor program manager. Interview the local agency's peer counselor program manager on how the peer counselor receives adequate supervision and how the service delivery model addressing evaluating the effectiveness of the peer counselor communication with enrolled participants. Interview WIC staff about the local agency Service Delivery Model Policy. Review the local agency Service Delivery Model Policy. 		

End of Part II: Nutrition Services Review

Nondiscrimination Statement

In accordance with federal civil rights law and U.S. Department of Agriculture (USDA) civil rights regulations and policies, this institution is prohibited from discriminating on the basis of race, color, national origin, sex (including gender identity and sexual orientation), disability, age, or reprisal or retaliation for prior civil rights activity.

Program information may be made available in languages other than English. Persons with disabilities who require alternative means of communication to obtain program information (e.g., Braille, large print, audiotape, American Sign Language), should contact the responsible state or local agency that administers the program or USDA's TARGET Center at (202) 720-2600 (voice and TTY) or contact USDA through the Federal Relay Service at (800) 877-8339.

To file a program discrimination complaint, a Complainant should complete a Form AD-3027, USDA Program Discrimination Complaint Form which can be obtained online at: https://www.usda.gov/sites/default/files/documents/ad-3027.pdf, from any USDA office, by calling (866) 632-9992, or by writing a letter addressed to USDA. The letter must contain the complainant's name, address, telephone number, and a written description of the alleged discriminatory action in sufficient detail to inform the Assistant Secretary for Civil Rights (ASCR) about the nature and date of an alleged civil rights violation. The completed AD-3027 form or letter must be submitted to USDA by:

1. mail:

U.S. Department of Agriculture
Office of the Assistant Secretary for Civil Rights 1400 Independence Avenue, SW Washington, D.C. 20250-9410;

2. fax:

(833) 256-1665 or (202) 690-7442; or

3. email:

Program.Intake@usda.gov

This institution is an equal opportunity provider.

Appendix 1: Client Observation

Client Observation: Observe 3–5 individuals as they move through the process of applying for WIC and/or being certified or subsequently certified and of receiving program benefits. Observe at least one woman, one infant, and one child, if possible.

Agency and Site Reviewed:	
Dates:	_Reviewer(s):

	1	2	3	4	5
Family ID					
1. Date of birth					
2. Date of certification being reviewed					
3. Client is physically present					
Ethnicity & race data explained & collected (initial application only)					
5. Proof of ID viewed & documented					
Proof of residence viewed & documented					
7. National Voter Registration Act (NVRA) completed					
 NVRA question asked using exact wording 					
 Voter Registration Application provided 					
Preference form provided					
8. Income eligibility determined					
 Proof of income/adjunct income eligibility viewed and documented 					
 Income eligibility determined correctly and "application ineligibility" notice issued if over income. 					
9. Rights & Responsibilities					
 Read and signed by participant 					
10. Proxy offered					
11. Transfer documentation assessed					
 Asked if client has plans to move during certification period 					
 VOC issued to migrants and those who indicate plans to move 					
Language assistance services and/or reasonable modifications, auxiliary aids & services determined and documented					

NC WIC	PRAGR	$\Delta M M \cap$	NITORING	TOOL

Appendix 1: Client Observation

NOTES:	

CODE: N/A=Not Applicable ✓=Present M=Missing I=Incomplete/Inaccurate

- " 18	1	2	3	4	5
Family ID					
Anthropometric measurements done according to standard procedures					
 Scales zeroed prior to obtaining weight 					
 Infants weighed in dry diapers 					
Children and women weighed in light clothing & w/out shoes					
 Heights measured w/out shoes 					
14. Nutrition assessment completed					
 Anthropometric/Biochemical/ Clinical/Diet & Physical Activity/ Eco-social 					
 Summary of nutrition status completed 					
 All eligible nutrition risk codes identified and assigned correctly 					
15. Plan of care developed and food package prescribed					
 Goal(s) reflected client input 					
 Accurate, relevant and appropriate nutrition education and breastfeeding support provided 					
 Appropriate client referrals, including breastfeeding referrals are made and documented 					
 Food package prescribed 					
Plans for follow-up noted					
16. Food benefits issued					
Proof of identity viewed					
eWIC card issued					
 Appropriate food package issued 					
 Appropriate breastfeeding supplies issued or offered. 					
Client signature captured					
 Explanation of how to: use NC eWIC card select WIC approved foods 					
 (initial eWIC card issuance) Next issuance appointment made such that all entitled benefits are provided 					
Required notifications given (multilingual tagline notice)					

NC WIC	ΔΜ ΜΩΝ	ITORING '	וחחד

Appendix 1: Client Observation

DTES:	

CODE: N/A=Not Applicable ✓=Present M=Missing I=Incomplete/Inaccurate

Appendix 2. WIC Record Review (Pregnant, Breastfeeding & Postpartum Women)

Agency and Site Reviewed:							
Dates: Reviewer(Dates: Reviewer(s):						
1. Client Identifying Information	1	2	3	4	5		
Family ID							
Date of birth							
EDD							
Date of delivery	1						
Date of certification being reviewed							
Ethnicity & Race							
Proof of ID							
Proof of Residence							
Income Eligibility							
Rights & Responsibilities							
Proxy							
Documentation of language assistance services and/or reasonable modifications, auxiliary aids & services							
2. Nutrition Assessment							
Physically present							
Anthropometric			_				
 Prenatal: pre-pregnancy BMI, weight & height, prenatal weight gain chart Postpartum: pre-pregnancy BMI, weight & 							
height, total wt. gain in pregnancy							
Biochemical (hgb/hct)							
Clinical/Health History/Disease Status							
Pregnancy history							
Eco social							
Diet & Physical Activity Required Medical Documentation (exempt infant formula/ WIC-eligible nutritionals or whole milk)							
Summary of nutrition/breastfeeding status							
Nutrition risk criteria/code(s) correctly identified							

Appendix 2. WIC Record Review (Pregnant, Breastfeeding & Postpartum Women)

NOTES:	

CODE: N/A=Not Applicable ✓=Present M=Missing I=Incomplete/Inaccurate

Appendix 2. WIC Record Review (Pregnant, Breastfeeding & Postpartum Women)

3. Plan of Nutrition Care

Goal(s) identified								
Nutrition education accurate, relevant								
and appropriate to meet need(s)								
Required education topics								
importance of nutrition								
 breastfeeding 								
substance use								
folic acid								
 immunizations for children 								
Appropriate client referral(s), including breastfeeding support, peer counselors, and breastfeeding experts for complex breastfeeding situations. Appropriate food package prescribed and/or breastfeeding supplies offered, if eligible Appropriate food benefits issued								
Appropriate plans for follow-up								
4. Frequency of Nutrition Educatio Required # of contacts Client refusal of nutrition education is documented	n							
5. Notifications (To be completed and re	ported a	s part of r	nonitorin	a item 5.2)			
Required notifications given				g				

Appendix 2. WIC Record Review (Pregnant, Breastfeeding & Postpartum Women)

NOTES:			

Appendix 3. WIC Record Review (Infants)

Agency and Site Reviewed:						
Dates: Review	ver(s):					
1. Client Identifying Information	1	2	3	4	5	
Family ID			1	1		
Date of birth						
Date of certification being reviewed						
Ethnicity & Race						
Proof of ID						
Proof of Residence						
Income Eligibility						
Rights & Responsibilities						
Proxy						
Documentation of language assistance services and/or reasonable modifications, auxiliary aids & services						
2. Nutrition Assessment		T		T		
Physically present		<u> </u>		<u> </u>		
Anthropometric						
■ Growth charts						
■ Birth weight/length (to 24 mos of age)				<u> </u>		
Parental BMI				<u> </u>		
Biochemical (hgb/hct)						
Clinical/Health History/Disease Status				<u> </u>		
■ Immunizations				<u> </u>		
Eco social		<u> </u>		<u> </u>		
Diet & Physical Activity				<u> </u>		
Required medical documentation (exempt infant formula/ WIC-eligible nutritionals or whole milk)						
Summary of nutrition status						
Nutrition risk criteria/code(s) correctly identified						

NC WIC	PROGRAM	MONITOR	SING TOOL

Appendix 3. WIC Record Review (Infants)

NOTES:	

CODE: N/A=Not Applicable ✓=Present M=Missing I=Incomplete/Inaccurate

Appendix 3. WIC Record Review (Infants)

3. Plan of Nutrition Care

Goal(s) identified								
Nutrition education accurate, relevant and appropriate to meet need(s)								
Required education topic								
Substance abuse for parents/caretakers*								
Appropriate client referral(s)								
Appropriate food package prescribed								
Appropriate food benefits issued								
Appropriate plans for follow-up								
4. Frequency of Nutrition Educat	ion							
Required # of contacts Client refusal of nutrition education is documented								
5. Notifications (To be completed and	reported a	as part of r	nonitoring	g item 5.2)		•	
Required notifications given								

^{*} Required once

\mathbf{N}	WIC	PROGRAM		LUDING .	$F \cap \cap I$
INL	VVIC	PRUMBAN	<i>y</i> i ivit jiyi i		1 ()()1

Appendix 3. WIC Record Review (Infants)

NOTES:	

Agency and Site Reviewed:					
Dates: Review	ver(s):				
1. Client Identifying Information	1	2	3	4	5
Family ID					!
Date of birth		1			
Date of certification being reviewed					
Ethnicity & Race		1		 	
Proof of ID		1			
Proof of Residence		1			<u> </u>
Income Eligibility		1			
Rights & Responsibilities					
Proxy					
Documentation of language assistance services and/or reasonable modifications, auxiliary aids & services					
2. Nutrition Assessment					
Physically present		1			
Anthropometric					
■ Growth charts		1			1
■ Birth weight/length (to 24 mos of age)		1			
Parental BMI		1		 	<u> </u>
Biochemical (hgb/hct)	1	1			
Clinical/Health History/Disease Status	1	1			
Immunizations		1			
Eco social	1	1			
Diet & Physical Activity		1		 	
Required medical documentation (exempt infant formula/ WIC-eligible nutritionals or whole milk)					
Summary of nutrition status		l			1
Nutrition risk criteria/code(s) correctly identified					
3. Plan of Nutrition Care					
Goal(s) identified					
Nutrition education accurate, relevant and appropriate to meet need(s)					
Required education topic					
Substance abuse for parents/caretakers*					
Appropriate client referral(s)					
Appropriate food package prescribed					
Appropriate food benefits issued					
Appropriate plans for follow-up					

NC WIC	PROGRAM	MONITOR	SING TOOL

Appendix 3. WIC Record Review (Children)

NOTES:	

CODE: N/A=Not Applicable ✓=Present M=Missing I=Incomplete/Inaccurate

Appendix 3. WIC Record Review (Children)

4. Frequency of Nutrition Education

······································							
Required # of contacts Client refusal of nutrition education is documented							
5. Notifications (To be completed and reported as part of monitoring item 5.2)							
Required notifications given							

^{*} Required once

NC WIC	PROGRAM	MONITOR	SING TOOL

Appendix 3. WIC Record Review (Children)

NOTES:	

CODE: N/A=Not Applicable ✓=Present M=Missing I=Incomplete/Inaccurate

Dates: Reviewer(s):			
Multi-User Electric Pumps	1	2	3
Family ID			
Serial number			
Date pump was issued to participant			
Participant eligible for a multi-user electric pump (yes/no)			
The care plan detail includes a breastfeeding assessment completed by competent professional authority or a WIC designated breastfeeding expert documenting reason and type of pump			
Completed loan agreement/release of liability			
Documentation confirms that the staff member issuing the breastfeeding supplies has completed all required education for pump issuance including ensuring a proper fit.			
Documentation of issuance in record (date of issuance, item(s) issued and reason(s) for issuance)			
Documentation of follow-up (within 72 hours of issuance)			
Documentation of adherence to the process for overdue multi-user pumps (within the timeframes)			
Documentation shows evidence of pump cleaned within one (1) business day of return			

NOTES:	

Single-User Breastfeeding Supply Items	Single User Electric Pump		Single User Manual Pump	Nipple Shield	Supplemental Feeding Device	
Family ID						
Date supply was issued to participant						
Participant eligible for the supply (yes/no)						
Completed release of liability						
The care plan detail includes a breastfeeding assessment completed by competent professional authority or a WIC designated breastfeeding expert (DBE) documenting need and type of supply. (Nipple shields and supplemental feeding devices breastfeeding assessment may be completed only by a DBE.)						
Documentation confirms that the staff member issuing the breastfeeding supplies has completed all required training for supply including ensuring a proper fit. (Nipple shields and supplemental feeding devices may only be issued by only a DBE.)						
Documentation of issuance in record (date of issuance, item(s) issued and reason(s) for issuance)						
Documentation of follow-up (within 72 hours of issuance and follow-up as needed.)						

NC:	WIC	PROGRAM	MONITORING TOOL
110		FINOGRAM	

Appendix 4: Breastfeeding Supplies

NOTES:	

Agency and Site Reviewed:					
Dates: Review	ver(s):				
a. Identifying Information	1	2	3	4	5
Family ID					
EDD					
Delivery date					
b. BFPC Program Enrollment					
Date of signed BFPC Program Letter of					
Agreement					
c. Prenatal Contacts*					
Date of required contact					
Breastfeeding education and support is					
accurate, relevant and appropriate to meet	i e				
need(s)					
Appropriate topics discussed					
Appropriate participant referral(s)					
Appropriate plans for follow-up					
d. 1 st Week Post-Delivery Contacts**					
Date of required contact					
Breastfeeding education and support is					
accurate, relevant and appropriate to meet	t				
need(s)					
Appropriate topics discussed					
Appropriate participant referral(s)					
Appropriate plans for follow-up					
e. 2 nd through 4 th Weeks Post-Deliver	y Contacts***				
Date of required contact					
Discussed topics					
Appropriate topics discussed					
Appropriate participant referral(s)					
Appropriate plans for follow-up					

^{*}First prenatal contact is required within 30 days of BFPC program enrollment; second contact is required between 37 and 38 weeks gestation prior to the expected delivery date **Two (2) contacts within the 1st week post delivery

^{***}One (1) contact is required weekly for 2nd through 4th weeks post-delivery

NOTES:	

Use this checklist to track if each required policy has been addressed by the local agency.

	Administrative S	Services Policies
1.	General Program	Operation
		Local agencies must have a written policy that addresses the strategy used when separation of duties is not possible. The policy must identify a designated staff that will monitor and review certification record. (WPM Chapter 1)
		Local agencies must develop, revise, and maintain a written Plan of Alternate Operating Procedures consistent with local and State operations by September 30, 2025; previously called the Local Agency Disaster Policy. (WPM Chapter 1)
2.	Application Proce	ess and Transfer of Certification
		Local agencies must have a written policy for handling applications within processing standards when specific appointments are not given such as in open access scheduling systems or when walk-ins are allowed. (WPM Chapter 6A)
		Local agencies must have a written policy that identifies the Point Person position and alternate Point Person position responsible for the management and retention of the NVRA Agency Transmittal Forms, Voter Registration Preference Forms, and Voter Registration Applications. (WPM Chapter 6A)
3.	Security and Acco	ountability
		Local agencies must have a written policy guiding the clear expectations for secure communication when using a texting or digital platform in the provision of WIC Program services and conversation between staff and applicants/participants. (WPM Chapter 6A)
4.	Vendor Manageme	ent
		Local agencies must have a written policy addressing when they accept vendor applications. (WPM Chapter 11)
5.	Program Outreach	1
		Local agencies must develop an annual outreach plan to build and sustain caseload and improve delivery of service. The Local Agency Retention and Outreach Plan must include the agency's plans to target services to the highest priority groups. (WPM Chapter 10)

Use this checklist to determine if each required policy has been addressed by the local agency.

	Nutrition Services Policies			
1.	Nutrition Assessment			
	Local agencies must have a written protocol for immunization screening and referral. (WPM Chapter 6C)			
2.	Nutrition Education and Counseling			
	Local agencies that use non-CPA staff to provide mini lessons must have a written policy. (WPM Chapter 5)			
	Local agencies that provide group education must have written class outlines on file. (WPM Chapter 5)			
3.	Breastfeeding Promotion and Support			
	Local agencies must have a policy for breastfeeding consultation and referral for WIC staff. The policy must identify the point of contact, contact information, and contact method for each breastfeeding situation based on the WIC staff role as well as a list of both local and non-local resources available to WIC Participants. Refer to Attachment 1 for a consultation and referral policy template. (WPM Chapter 9)			
	Local agencies that administer a Breastfeeding Peer Counseling Program (BFPC) funded in whole or part with WIC program funds must have a written policy outlining the local agency's service delivery model that assures the provision of consistent and quality BFPC program services. (WPM Chapter 9)			

Chapter 16 Confidentiality

Table of Contents

This chapter details the WIC confidentiality policy, circumstances when confidential information may be released, child abuse and neglect reporting, and responding to subpoenas and search warrants. All NC WIC Programs are housed in health agencies subject to HIPAA regulations. Consult with your local HIPAA compliance officer with any questions not covered in this chapter.

Section 1.	 Confidentiality of Applicant and Participant Information Confidential Applicant and Participant Information Permitted Uses and Disclosures of Confidential Information Without Applicant/Participant Authorization Uses and Disclosures of Confidential Information Requiring Applicant/Participant Written Authorization 	1
Section 2.	Confidentiality of Vendor Information	5
Section 3.	Subpoenas and Search Warrants Responding to Subpoenas Responding to Search Warrants	7

(Blank Page)

Confidentiality of Applicant/Participant Information

Each local agency is responsible for assuring the confidentiality of applicant/participant information. Refer to 7 C.F.R. § 246.26 for the requirements governing the confidentiality of applicant and participant information. For guidance on confidentiality not covered in this chapter, contact your local agency HIPAA officer.

■ Confidential Applicant/Participant Information

Confidential applicant and participant information is any information about an applicant or participant, whether it is obtained from the applicant or participant, another source, or generated as a result of WIC application, certification, or participation, that individually identifies an applicant or participant and/or family member(s). Applicant or participant information is confidential, regardless of the original source.

■ Permitted Uses and Disclosures of Confidential Information Without Applicant/Participant Authorization

WIC purposes

- Ongoing administration or enforcement of the WIC Program. The use and disclosure of confidential applicant/participant information is restricted to persons directly connected with the ongoing administration or enforcement of the WIC Program whom the State agency determines have a need to know the information for WIC Program purposes. These persons may include but are not limited to:
 - Personnel in the state's local WIC agencies;
 - Personnel in other WIC State or local agencies;
 - Persons under contract with the State agency to perform research regarding the WIC Program;
 - Persons investigating or prosecuting WIC Program violations under federal, state or local law;
 - Comptroller General of the United States; and

a need to know the information for WIC Program purposes.

- United States Department of Agriculture Food and Nutrition Services. Applicant or participant authorization is not required for sharing confidential applicant or participant information between state or local agencies for the prevention or detection of multiple WIC enrollments (dual participation) or for the transfer of participants between state or local agencies. However, the confidential information must be shared only with staff directly connected with the administration or enforcement of the WIC Program whom the agency determines has
- Transfer of Certification. The state and/or local agency may release information to WIC agencies for Verification of Certification (VOC) for the transfer of participants as described in Chapter 6E.
- **Dual Participation.** Local agencies may need to share certain applicant/participant information to prevent and detect dual participation (simultaneous participation in more than one WIC Program). The information may be shared between local agencies within North Carolina and with other state and local agencies. Again, staff must ensure that the confidential applicant/participant information is shared with person(s)

directly connected with the administration or enforcement of the WIC Program who have a need to know the information for WIC Program purposes. Refer to Chapter 6F: Certification and Participation: Program Abuse by Participants, Section 2: Dual Participation for additional information.

Non-WIC Purposes

The use and disclosure of confidential applicant or participant information by the WIC State Agency or its local agencies in the administration of its other programs that serve persons eligible for the WIC Program or to other public organizations for use in the administration of their programs that serve persons eligible for the WIC Program is prohibited, unless a written agreement meeting the requirements of 7 C.F.R. § 246.26(h) has been executed and approved by the Chief State Health Officer and identified in the WIC State Plan.

Child Abuse and Neglect Reporting

North Carolina law requires that any person or institution who has cause to suspect that any juvenile is abused, neglected, or dependent, or has died as the result of maltreatment, report the case of that juvenile to the Director of the Department of Social Services (DSS) in the county where the juvenile resides or is found. Therefore, WIC staff may release confidential applicant and participant information without the applicant or participant's authorization. Refer to N.C.G.S. § 7B-301 related to how to release information about abuse, neglect, dependency, or death due to maltreatment.

Initiating a report of suspected child abuse, neglect, dependency, or death due to maltreatment for the purpose of complying with North Carolina's child abuse reporting law, N.C.G.S. § 7B-301, is separate and distinct from disclosing confidential information in response to a request from DSS for information to substantiate a third party report of abuse, neglect, dependency, or death due to maltreatment. Our State law, N.C.G.S. § 7B-302, requires an agency or individual to provide DSS, upon request, access to confidential information to the extent permitted by federal law and regulations. The federal WIC confidentiality regulation does not expressly address the disclosure of confidential information in response to a request from DSS for information to substantiate a third party report. Therefore, it appears that the general federal prohibition against the use or disclosure of confidential information would apply to such disclosures and that a written authorization or a court order would be required to disclose confidential information to substantiate a third party report of abuse, neglect, dependency, or death due to maltreatment. Local agencies should always consult with their legal counsel when such requests are received and review each request on a case-by-case basis.

WIC staff must document in the applicant/participant record the information reported to DSS and when and to whom the information was given.

Subpoenas and Search Warrants

Refer to Section 3 for information on responding to requests for confidential applicant and participant information through a subpoena or search warrant.

Release of Aggregate Information for Program Evaluation Studies

The confidentiality provision does not prohibit the Community Nutrition Services Section and local agencies from releasing non-identifying applicant/participant information in aggregate or summary form.

Applicant/Participant Requests Information

The State or local agency must provide applicants and participants access to all information they have provided to the WIC Program. In the case of an applicant/participant who is an infant or child, the access may be provided to the parent or guardian of the infant or child, assuming that any issues regarding custody or guardianship have been settled. However, the State or local agency does not need to provide access to any other information in the file or record such as staff assessments of the applicant or participant's condition or behavior, unless required by Federal, State or Local law or unless the information supports a State or local agency decision being appealed. Refer to Chapter 14 for information on administrative appeals.

■ Uses and Disclosures of Confidential Information Requiring Applicant/Participant Written Authorization

Release of Information Form

For all other uses and disclosures, the state or local agency may disclose confidential applicant and participant information to individuals or entities only if the affected applicant or participant has signed a release form authorizing disclosure which specifies the information to be disclosed, the individual or entity to whom the information may be disclosed, a prohibition on re-disclosure of the information by the receiving individual or entity without further written authorization, and the duration of the authorized disclosure (e.g. expires on a specific date or upon a specific event or condition).

Third Party Requests for Confidential Applicant/Participant Information

The state or local agency must permit applicants and participants to refuse to sign a release form based upon a third party's request for confidential information and must notify the applicants and participants that signing the form is not a condition of eligibility and that refusing to sign the form will not affect the applicant or participant's application or participation in the WIC Program. Release forms authorizing disclosure to private physicians or other health care providers may be included as part of the WIC application or certification process. All other requests for applicants or participants to sign voluntary release forms must occur after the application and certification process is completed.

Any release form should include the information described above under "Release of Information Form."

(Blank Page)

Confidentiality Of Vendor Information

The State agency must restrict the use or disclosure of confidential vendor information to:

- Persons directly connected with the administration or enforcement of the WIC Program or SNAP who the State agency determines have a need to know the information for purposes of these programs. These persons may include personnel from its local agencies and other WIC State and local agencies and persons investigating or prosecuting WIC or SNAP violations under Federal, State, or local law;
- Persons directly connected with the administration or enforcement of any Federal or State law or local law or ordinance. Prior to releasing the information to one of these parties (other than a Federal agency), the State agency must enter into a written agreement with the requesting party specifying that such information may not be used or re-disclosed except for purposes directly connected to the administration or enforcement of a Federal, or State law; and
- A vendor that is subject to an adverse action, including a claim, to the extent that the confidential information concerns the vendor subject to the adverse action and is related to the adverse action.
- At the discretion of the State agency, all authorized vendors and vendor applicants regarding vendor sanctions which have been imposed, identifying only the vendor's name, address, length of the disqualification or amount of the civil money penalty, and a summary of the reason(s) for such sanction provided in the notice of adverse action. Such information may be disclosed only following the exhaustion of all administrative and judicial review, in which the State Agency has prevailed, regarding the sanction imposed on the subject vendor or the time period for requesting such review has expired.

(Blank Page)

Subpoenas and Search Warrants

■ Responding to Subpoenas

A subpoena is a written directive for information to be provided by an individual or entity. Generally, a subpoena directs the named individual or entity representative to appear at a designated time and place, often with certain records, and give information on a topic about which the individual or entity is knowledgeable. There are two basic types of subpoenas: a subpoena directing an individual or entity to attend and give testimony at a trial, hearing or deposition (a witness subpoena); and a subpoena to produce documents (a subpoena *duces tecum*), which directs the named individual or entity to appear and produce documents. Sometimes the two subpoenas are combined and the named individual or entity is asked to testify and to produce documents. Although a subpoena is issued and signed by a clerk of court, judge, magistrate or attorney, the subpoena is merely a request for information and is NOT a court's ruling that the information must be released. A subpoena requires a response and must not be ignored, but it does not require the immediate surrender of information.

Upon receipt of a subpoena, the local agency must use the following procedures:

- Immediately notify the Community Nutrition Services Section (CNSS) through your Regional Nutrition Consultant.
- Consult with legal counsel for the local agency and determine whether the information requested is in fact confidential and prohibited from being used or disclosed.
- If necessary, the local agency's legal counsel may consult with the State agency's legal counsel as to how to proceed. This communication should be legal counsel to legal counsel only.
- If it is determined that the information is confidential and prohibited from being used or disclosed, the local agency's legal counsel will determine how to proceed based on the type of subpoena received. Such procedures may include contacting the subpoenaing party and convincing the party to withdraw the subpoena after explaining the confidential nature of the requested information, serving written objections to the subpoena, or moving to quash the subpoena.
- If a court orders the release of confidential information after being informed of the confidential nature of the requested information and of the federal regulatory prohibition against its use or disclosure, seek to limit the disclosure by:
 - Providing only the specific information requested in the subpoena and no other information; and
 - Limiting to the greatest extent possible the public access to the confidential information disclosed.
- Maintain in the file a copy of the subpoena and any other documentation pertaining to the release of the confidential information, such as a court's order requiring release of the confidential information and any agreement or order limiting disclosure of the

information.

■ Responding to Search Warrants

A search warrant is a court order and process directing a law-enforcement officer to search designated premises, vehicles, or persons for seizing designated items and accounting for any items so obtained to the court which issued the warrant. A search warrant may be issued by a clerk of court, magistrate, or judge, and must be executed by the law-enforcement officer within 48 hours from the time of issuance. A warrant not executed within 48 hours is void. A search warrant, unlike a subpoena, requires compliance at the time the search warrant is served by the law enforcement officer.

Upon receipt of a search warrant, the local agency must use the following procedures:

- Immediately notify the local agency's legal counsel. If you are unable to contact your legal counsel prior to having to respond to the search warrant, contact your legal counsel as soon as possible after responding to the search warrant.
- Immediately notify the Community Nutrition Services Section (CNSS) through your Regional Nutrition Consultant.
- Carefully review the search warrant for the following: that the warrant has been signed by the clerk of court, magistrate or judge; that the warrant is being executed by the officer within 48 hours of issuance by the clerk, magistrate or judge [a warrant is void if not executed within 48 hours]; and the items/information being sought in the search warrant.
 - Note: North Carolina law requires that before entering the premises, the officer executing a search warrant must give appropriate notice of his or her identity and purpose to the person in apparent control of the premises to be searched. Also, before undertaking any search or seizure pursuant to the warrant, the officer must read the warrant and give a copy of the warrant application and affidavit to the person in apparent control of the premises to be searched. The scope of the search may be only such as is authorized by the warrant and is reasonably necessary to discover the items specified in the warrant.
- Comply with the search warrant, providing <u>only</u> the specific items/information described or designated in the search warrant. The officer must write and sign a receipt that lists the items taken and leave the receipt with the local agency.
- Inform the officer(s) serving the search warrant that the information being sought is confidential and seek to limit the disclosure by:
 - Providing only the specific information requested in the search warrant and no other information; and
 - Limiting to the greatest extent possible the public access to the confidential information disclosed.

Maintain in the file a copy of the search warrant application, affidavit(s), signed receipt for any seized items, and any other documentation pertaining to the search warrant.

Chapter 17 Information Services

Table of Contents

This chapter describes the Information Services procedures related to the Crossroads WIC information system required to support local agency program activities. It introduces Crossroads setups, user access, Customer Service Desk support, and system security.

Section 1.	Basic PC Setup and Crossroads Connectivity Guide	1
	 Crossroads PC Specifications 	
	■ Internet Connection Requirements	
	 Network Bandwidth 	
	 External Static IP Address 	
	 Unsupported Products and Environments 	
	 Add URL to Trusted Sites 	
	 Installation of Hardware 	
	 Basic Crossroads Connection Diagram 	
	 Connectivity For New Sites, Site Moves, And Other Site Changes 	
Section 2.	Crossroads User Access	7
	 NCID Administration, User IDs, And Passwords 	
	 User Access 	
	 Logging Into Crossroads 	
Section 3.	Community Nutrition Services Section Customer Service Desk Hours of Operations and Method of Contact Support Provided	9
Section 4.	System Security Reporting Security Threats	.11
Section 5.	Connecting Remotely To Crossroads	13

(Blank Page)

Basic PC Setup and Crossroads Connectivity Guide

Crossroads is the proprietary, web-based management information system (MIS) designed and used for WIC operations including client services and vendor management. Crossroads requires initial setup before it can utilized.

■ Crossroads PC Specifications

The **minimum** PC specifications recommended for Crossroads compatibility as listed below apply to desktop and laptop computers.

- Operating System: Windows 10 Pro. Crossroads has not been updated to support Windows 11. The Windows 11 update is anticipated to be released in 2024.
- Pentium 4 Dual Core Processor or higher
- ► X64 (64 bit) architecture
- 8 GB Minimum RAM (At least 256 MB of free RAM over the OS and installed Software)
- ▶ 20 GB minimum disc space
- ▶ 10 Mbps or faster network connection
- Net Framework v 4.7.2 or later.
 - You may download the latest .Net Framework at: https://dotnet.microsoft.com/download/dotnet-framework/net472
- Adobe Acrobat Reader 8.0 or higher
- Adobe Flash 10.0 or higher
- Microsoft Office 2016 or higher for printing reports
- Graphics Card: dedicated hardware-based processor that supports DirectX 9c or higher with a minimum of 512 MB dedicated to Video RAM
- Recommended display resolution 1280 by 900 or better
- USB 2.0 or higher
- Desktop should be left at default settings

■ Internet Connection Requirements

A slow internet connection impacts application performance. Recognizing this, Crossroads requires a minimum internet connection speed of 10 Megabits per second (Mbps).

■ Network Bandwidth

Optimum performance in Crossroads requires a minimum bandwidth of 1 Mbsp per user downstream and 256 Kilobits (Kbps) per user upstream.

• Bandwidth: the amount of data that can flow in a given time measured by Kbps.

- Downstream: the rate at which data can be *received* over an internet connection.
- Upstream: the rate at which data can be *sent* over an internet connection

To determine if your site has adequate network bandwidth:

- Consider all users on the same network
- Conduct a speed test at your site
 - Access this free test that requires no application download or Flash: https://www.bandwidthplace.com/speedtest
 - Results should be a minimum of 1 Mbps per user for the clinic site.
 - Example: if there are 20 users, the speed test should display a minimum of 20 Mbps download and 5.12 Mbps upload speed for the site.

■ External Static IP Address

Local agencies connect to Crossroads via an External Static IP Address provided by their Internet Service Provider (ISP) that must be added to the State network. Without this connection, an agency will not be able to access Crossroads.

At the setup of a new site or when a site moves or changes an existing IP address or ISP, local IT support must notify the Community Nutrition Services Section (CNSS) Customer Service Desk (CSD) to avoid losing Crossroads connectivity. Once reported to the CSD, processing IP address requests may take approximately three to five business days to complete.

■ Unsupported Products And Environments

Functionality issues could arise as a result of using devices and environments that are not supported by the State as a platform for Crossroads. Local agencies that choose to use unsupported devices and environments are solely responsible for making them work and supporting them. The following are *not* currently supported by the State:

- Apple/MAC Products
- Tablets
- Microsoft Edge Browser
- Mobile Environments
- Virtual Environments
- Windows 11

■ Add URL To Trusted Sites:

Add the Crossroads Production URL to the trusted sites in Windows: https://*.ncdhhs.gov

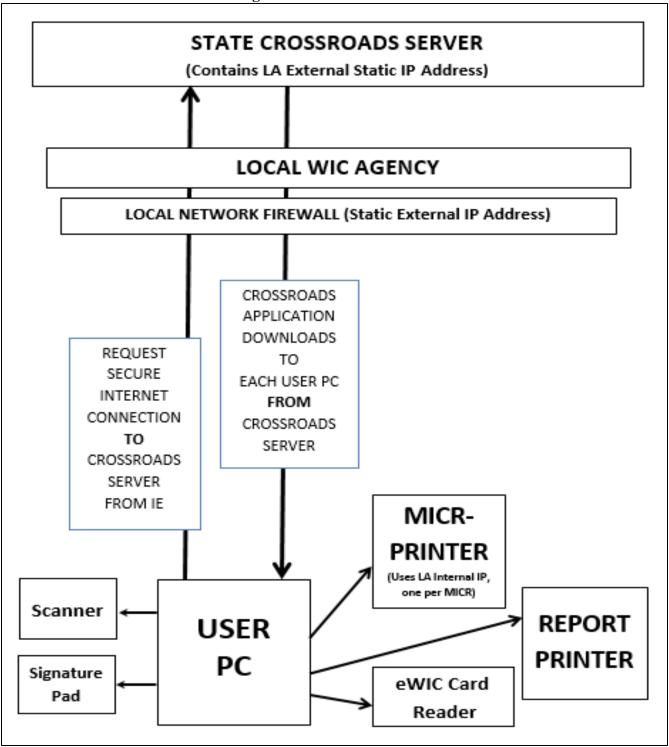
■ Installation Of Hardware

- Document Scanner
 - Brother Image Center Scanner ADS-2000
- Signature Pad

- Topaz Signature Pad
 - https://www.sigpluspro.com/sigplus/index.html
- eWIC Card Reader
 - ID TECH MiniMag Magnetic Stripe Reader that requires no drivers for setup
 - https://www.troygroup.com/support/Printer-drivers.aspx
- Report Printer

A report printer must be set as the default printer on each PC workstation for Crossroads to be able to print notices or reports.

■ Basic Crossroads Connection Diagram



■ Connectivity For New Sites, Site Moves, And Other Site Changes

Local WIC Directors initiate requests through their Regional Nutrition Program Consultant (RNC). The RNC routes approved requests to the CSD of CNSS. For new or moved site Crossroads connections, allow a minimum of three to five business days from the time of submission of the approved form to the CSD to the date of connectivity.

Upon receipt of the approved form, the CSD will:

- Communicate with the local IT support
- Ship equipment as approved by the RNC, if needed, including:
 - Document Scanners
 - Signature Pads
 - eWIC Card Readers
 - eWIC Card Stock

Crossroads User Access

Access to the Crossroads system requires a User ID, a password of appropriate length and complexity to meet information security requirements, and a role applicable to the work performed in the system.

■ NCID Administration, User IDs, And Passwords

NCID Administration

WIC Programs administered in Local Health Departments have North Carolina Identity Management "NCID" Administrators that assign User IDs and passwords to local agency staff. The Community Nutrition Services Section (CNSS) Customer Service Desk (CSD) staff serve as the NCID Administrators for the Contracted local agencies.

• User IDs

Crossroads uses the NCID username as the User ID. Your NCID Administrator will provide you with a User ID.

Passwords

When your NCID username is assigned, you will also be assigned a temporary NCID password that you will need to change before accessing Crossroads.

■ User Access

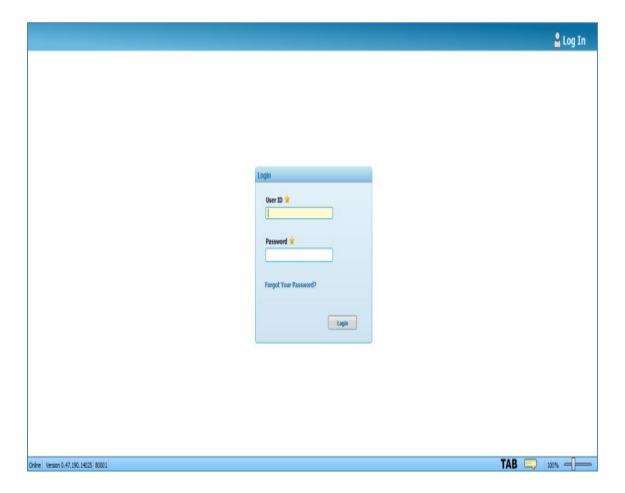
- User Access Request forms are completed for new access, modifications, and deletions, and are sent to the CSD for provisioning.
 - User Access Requests for local agency staff are approved by the WIC Director.
 - User Access Request for a local agency WIC director is approved by the Local Health Director.
- User Roles are assigned based on the work local agency staff will perform.
- User access security audits are conducted by CNSS annually for state staff and local WIC agencies.
- The Active Authorized User Report with all User IDs authorized to access a clinic's Crossroads data is sent annually to each WIC Director through the Local Health Director. Agencies are requested to review, modify and/or deactivate access as applicable by the requested deadline.

■ Logging Into Crossroads

Crossroads URL for first time access: https://crossroads-wic.ncdhhs.gov/app/crossroads.clinic.app.application. After first access, use the Crossroads-Standalone icon that will appear automatically on the user Desktop.

Log In Screen

The Log In screen is the first screen displayed when Crossroads is successfully downloaded from the URL. The Log In screen validates a user's credentials and, if a valid NCID User ID and password combination is supplied, allows the user to access Crossroads.



Successful Log In

If the User ID and Password values are successfully validated, the system begins loading, and a success message is displayed.



Community Nutrition Services Section Customer Service Desk

The Customer Service Desk (CSD) is housed within the Information Services Unit of the Community Nutrition Services Section (CNSS). The CSD provides technical support to end users of the Crossroads system. The local agency staff should contact the CSD for technical questions, assistance with Crossroads processes, or if there is an error message that is not understood.

■ Hours Of Operation And Method Of Contact

- The CSD days and hours of operation are:
 - Monday through Friday 7:30 am through 5:30 pm
- The CSD can be contacted by any of the following methods:
 - Telephone: 919.707.5795
 - Fax: 919.870.4863
 - Email: <u>CNS.CustomerService@dhhs.nc.gov</u>
 - Office Address: 5601 Forks Rd. Raleigh, NC 27609
 - Mailing address:
 1914 Mail Service Center Raleigh, NC 27699-1914

■ Support Provided

- **Technical Assistance.** Technical assistance is available to local agency staff that use the Crossroads system to administer the WIC program.
- **Equipment Review.** CSD provides technical review of requests for new computers, laptops, accessories, and peripherals to ensure Crossroads compatibility.
- **Equipment Inventory Maintenance and Replenishment.** CSD processes requests for document scanners, signature pads, eWIC card readers, and eWIC card stock.
- User Access. CSD reviews requests and updates to add, modify or delete Crossroads access.
- **Business Continuity Support.** CSD supports continuation of food benefits issuance when local agencies are unable to access the Crossroads system.
- Local Network. The CSD works with local agency staff to the extent possible to enable Crossroads access; however, the CSD cannot resolve technical issues within a local network. It is critical for local agency staff to contact local IT support for assistance with local network issues.

Note: The CSD cannot assist with interpreting WIC policy or respond to WIC policy questions. Local agency staff should contact their Regional Nutrition Consultants with all policy questions.

System Security

Local agencies are supported by IT resources that employ proactive measures to help prevent, respond to and recover from information technology infections that create a threat to system security. Malicious infections are inserted into a system, usually covertly, with the intent of compromising data, applications or operating systems. Infections not only cause adverse impacts to the agencies operations but depending on the breadth of the infection, could propagate to other systems on the State network. Impacted agencies are often advised to disable all ports and services to prevent the spread of the infection.

■ Reporting Security Threats

In the event an information technology security threat occurs, the impacted agency should immediately:

- Notify the CNSS Customer Service Desk (CSD) at 919.707.5795
 - The CSD will gather information and escalate to State technical staff
 - State technical staff will escalate the incident, as necessary, to the Division of Health and Human Services Privacy and Security Office (DHHS-PSO)
- If access to Crossroads is not available, the local agency should:
 - Implement the Business Continuity Plan (Chapter 1, Attachment 5)
- The CSD will coordinate communications between the agency, State technical staff, and the DHHS-PSO until the agency is cleared to access Crossroads.

Connecting Remotely To Crossroads

Some local WIC agencies have a need to access Crossroads from locations outside of the clinic site such as from other supporting agencies, mobile clinics, or home offices. Remote access to Crossroads requires a secure connection to the State network firewall and a Static External IP Address. Guidance in this section addresses these requirements for the local WIC agency when connecting remotely to Crossroads.

■ Connecting Remotely To Crossroads

Setting up and operationalizing remote connections requires coordination, process management and technical support between the local WIC agency, local WIC agency's IT resources, and the Community Nutrition Services Section.

The local IT must identify and approve equipment and infrastructure available for the local agency to ensure a successful connection. Some options for remote connections include:

Virtual Private Network

• The User connects with an internet connection through a Virtual Private Network (VPN). This type of connection uses the clinic site's existing Static External IP Address already approved in the State network firewall to remotely establish a secure connection to Crossroads.

MiFi Hotspot

- The User establishes a secure connection to Crossroads using a MiFi hotspot device with Static IP configuration.
 - The device's Static IP address would be provided to the CNSS Customer Service Desk, who would request it be added to the State network firewall.
 - Once the IP address is added to the firewall, users can connect to Crossroads remotely through this device.
 - Note: The addition of a new Static IP address to the State network firewall can take from three to five business days.

The CNSS Customer Service Desk will support local WIC agencies to the extent possible for connecting remotely to Crossroads; however, local WIC agencies must first work with their local IT support to set up and operationalize remote connections.

North Carolina WIC Program Manual



NC Department of Health and Human Services Division of Child and Family Well-Being Community Nutrition Services Section www.ncdhhs.gov/nc-wic-cacfp

This institution is an equal opportunity provider.

North Carolina WIC Program Manual