



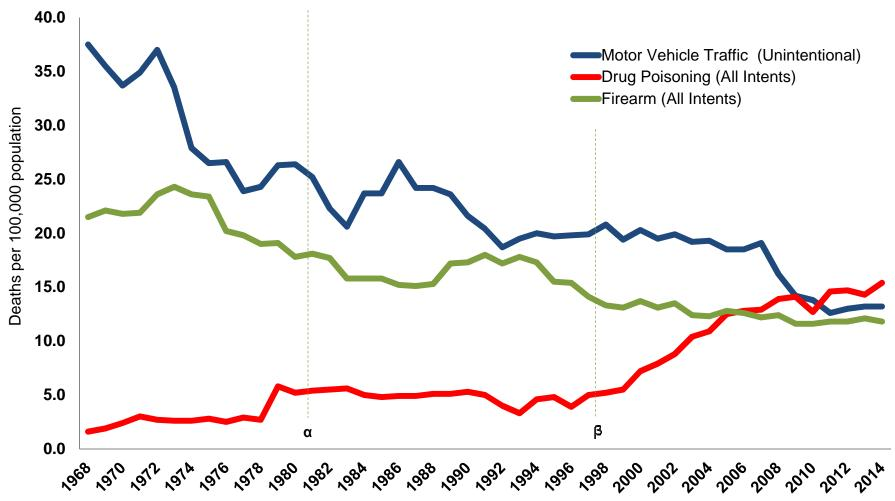
September 30, 2016

# Medication and Drug Overdoses in North Carolina: Data Update



#### **Death Rates\* for Three Selected Causes of Injury**

North Carolina, 1968-2014



Year

 $\alpha$  - Transition from ICD-8 to ICD-9

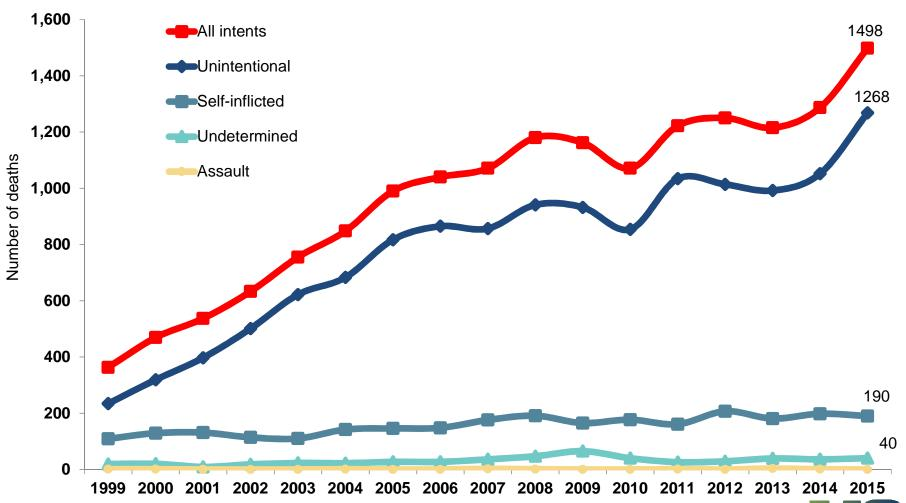
 $\beta$  – Transition from ICD-9 to ICD-10

\*Per 100,00, age-adjusted to the 2000 U.S. Standard Population National Vital Statistics System, http://wonder.cdc.gov, multiple cause dataset Source: Death files, 1968-2014, CDC WONDER Analysis by Injury Epidemiology and Surveillance Unit



#### **Medication or Drug Overdose Deaths by Intent**

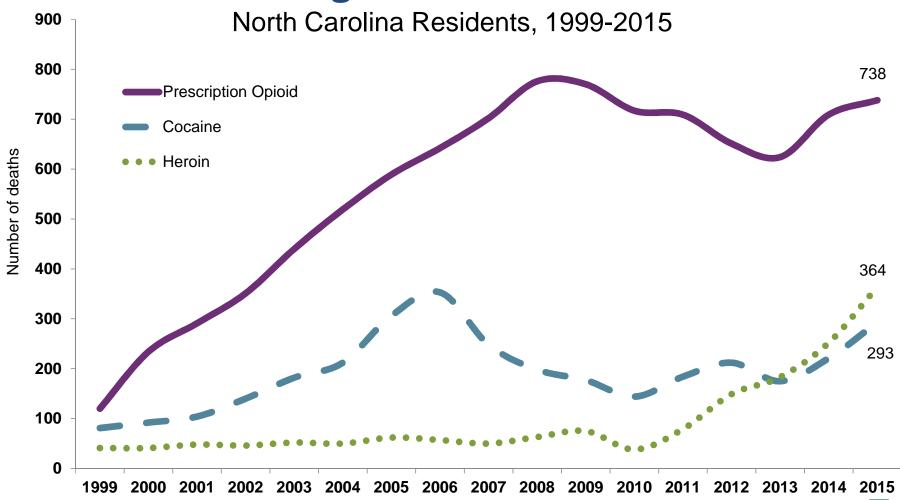
North Carolina Residents, 1999-2015



Source: N.C. State Center for Health Statistics, Vital Statistics-Deaths, 1999-2015 Analysis by Injury Epidemiology and Surveillance Unit Medication or drug overdose: X40-X44, X60-X64, Y10-Y14, X85



### Substances Contributing to Medication or Drug Overdose Deaths



Source: N.C. State Center for Health Statistics, Vital Statistics-Deaths, 1999-2015 Analysis by Injury Epidemiology and Surveillance Unit

### The Good



# NC's Statewide Standing Order for Naloxone

- June 20, 2016, Gov. McCrory signed legislation authorizing state health director to issue statewide standing order for naloxone.
- Dr. Randall Williams signed a statewide standing order for:
  - -Persons who are at risk
  - -Family member or friend of a person at risk
  - -Persons who are in the position to assist



### NaloxoneSaves.Org: Home Page

#### NaloxoneSaves.Org

Providing information to pharmacies and the public about North Carolina's statewide standing order for naloxone



#### FOR NALOXONE DISPENSERS

My pharmacy wants to participate in the standing order



#### NALOXONE USER SURVEY

I recently used naloxone

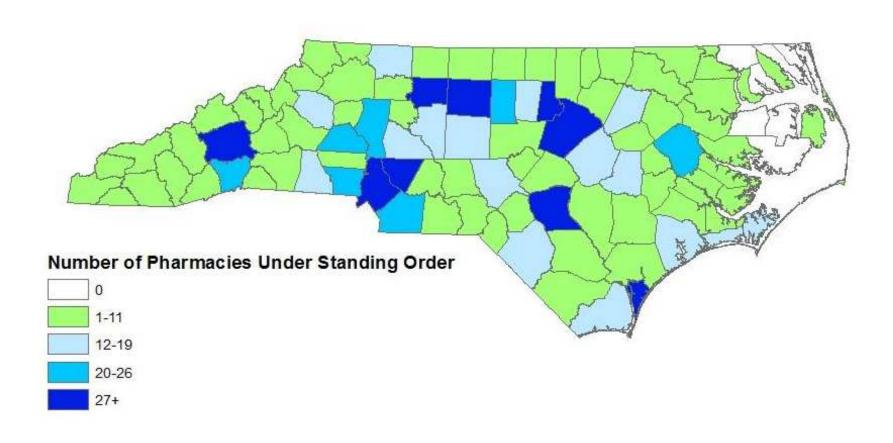


### GENERAL INFORMATION

I am looking for more information about naloxone



### Number of Pharmacies under Standing Order by County Sept 2016 (N=1,327)

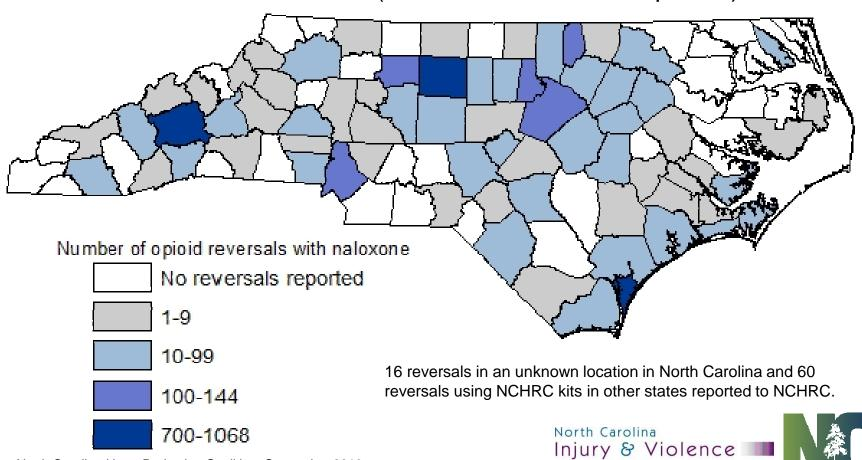


Source: North Carolina Injury and Violence Prevention Branch UNC Injury Prevention and Research Center (IPRC), September 2016 Analysis: Injury Epidemiology and Surveillance Unit



# Number of Opioid Overdose Reversals with Naloxone Reported by the North Carolina Harm Reduction Coalition by County

8/1/2013 - 8/31/2016 (4,384 total reversals reported)



Source: North Carolina Harm Reduction Coalition, September 2016 Analysis: Injury Epidemiology and Surveillance Unit

PREVENTION Branch

### Law Enforcement Carrying Naloxone by County

As of August 31, 2016 (53 Counties, 122 Agencies)

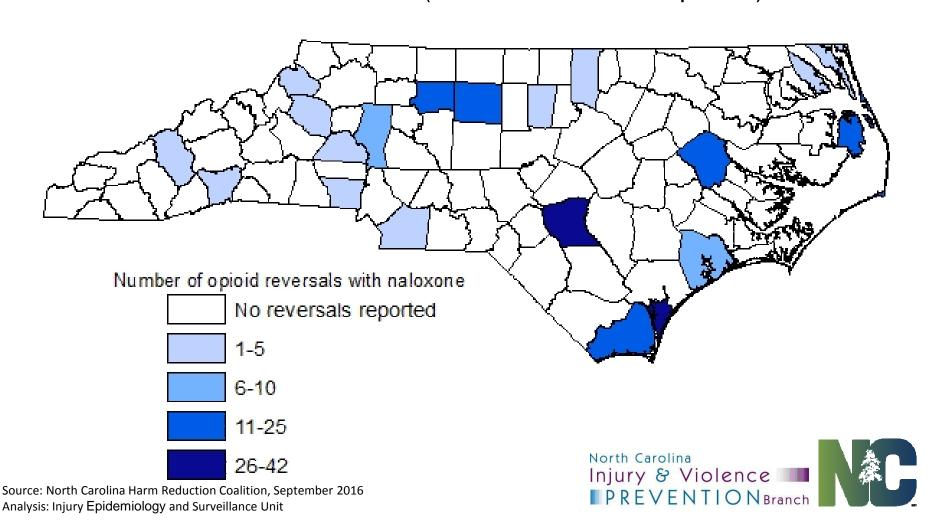


Source: North Carolina Harm Reduction Coalition, September 2016 Analysis: Injury Epidemiology and Surveillance Unit



## Number of Opioid Overdose Reversals with Naloxone Reported by NC Law Enforcement

1/1/2015 - 8/31/2016 (186 total reversals reported)



### **CDC Prevention for States (PfS)**

Move toward universal PDMP Implement or improve opioid prescribing registration and use interventions for insurers, health systems, or pharmacy benefit managers. This Make PDMPs easier to use and includes: access Prior authorization. Move toward a real-time PDMP prescribing rules, academic Expand and improve proactive detailing, CCPs, PRRs, reporting Enhance adoption of Conduct public health surveil opioid prescribing with PDMP quidelines Community or Enhance and Health System Maximize **PDMPs** Interventions Prevention for States Program **COMPONENTS** Rapid Response State Policy Evaluation **Projects** Allow states to move on quick. Build evidence base flexible projects to respond to for policy prevention

changing circumstances on the

capitalize on new prevention

ground and move fast to

opportunities.

Injury & Violence PREVENTION Branch

strategies that work

like pain clinic laws

and regulations, or

naloxone access laws

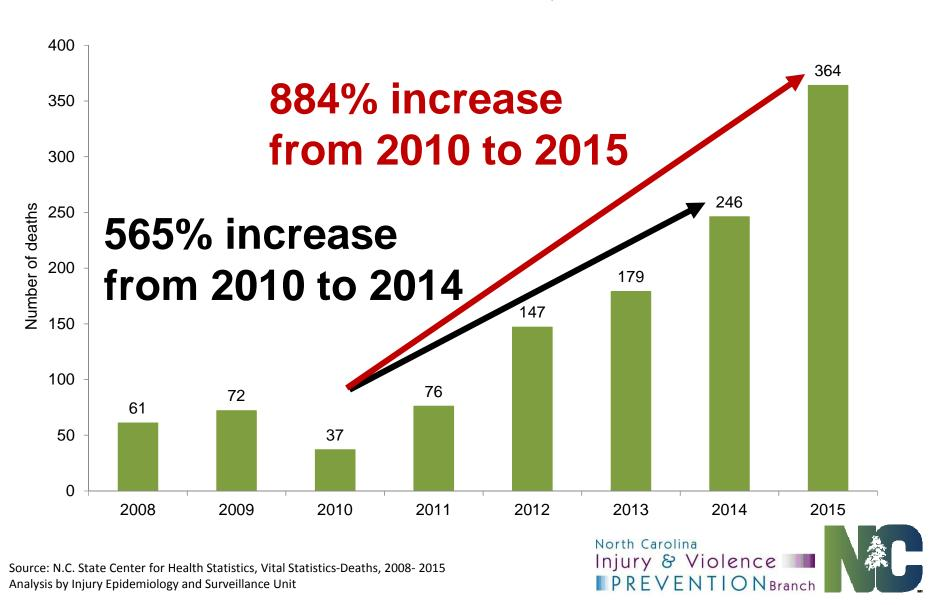


### The Bad



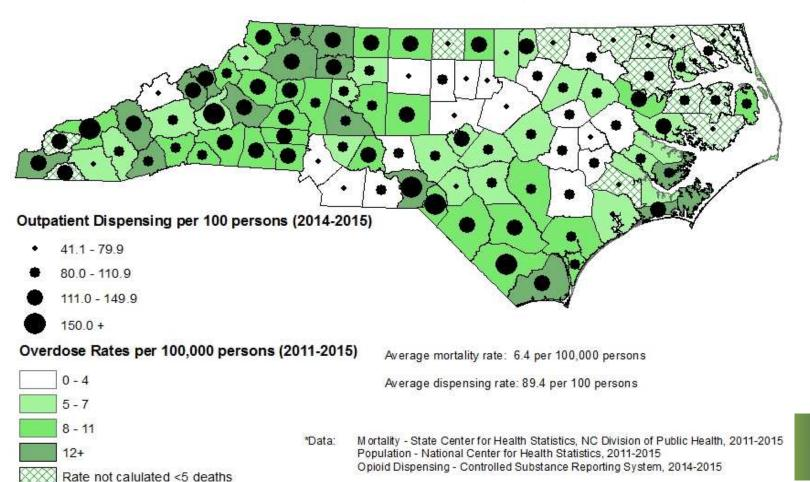
#### **Heroin Deaths**

North Carolina Residents, 2008-2015



# Rate of Unintentional/Undetermined Prescription Opioid Overdose Deaths and Rate of Outpatient Prescriptions Dispensed for Opioids

North Carolina Residents, 2011-2015

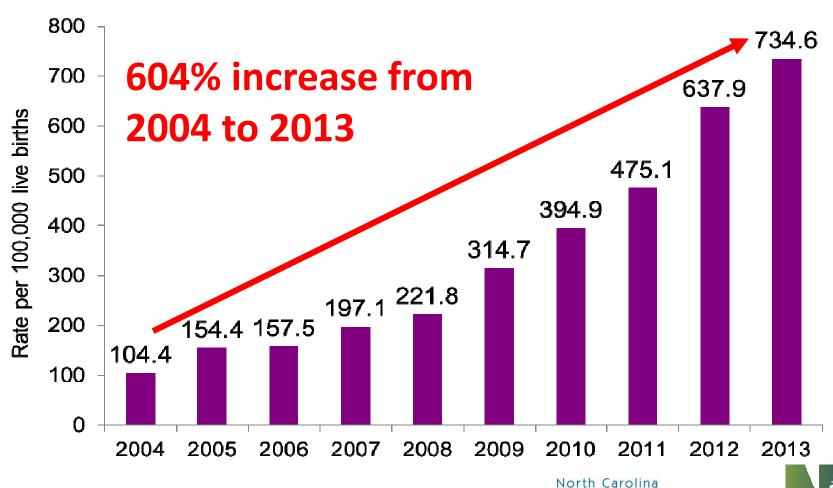


# The Ugly



### Rate of Hospitalizations Associated with Drug Withdrawal in Newborns

North Carolina Residents, 2004-2013

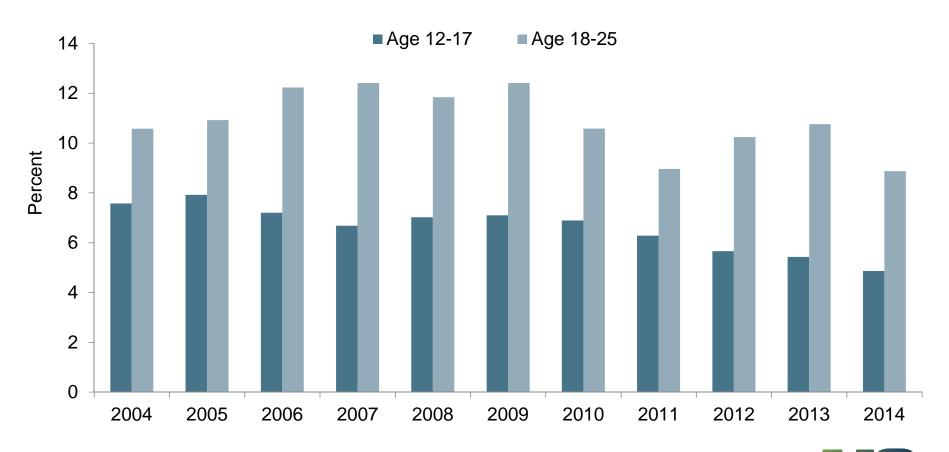


Source: N.C. State Center for Health Statistics, 2004-2013 Analysis: Injury Epidemiology and Surveillance Unit Injury & Violence

PREVENTION Branch

## Percent Non Medical Use of Pain Relievers During Past Year among Adolescents and Young Adults

North Carolina, 2004-2014

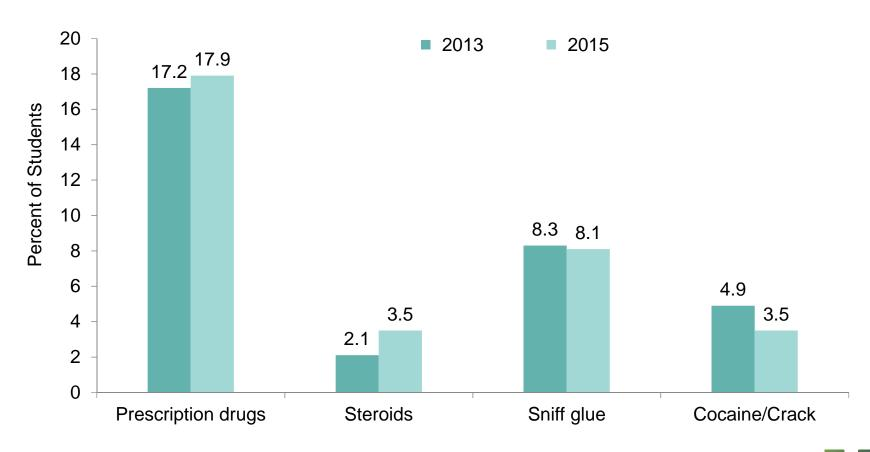


Source: National Survey on Drug Use and Health (NSDUH), SAMHSA Analysis: Injury Epidemiology and Surveillance Unit

North Carolina
Injury & Violence
PREVENTION Branch

## Self-reported Lifetime Use of Drugs among High School Students

North Carolina HS Students, 2013 & 2015



Source: NC Youth Risk Behavioral Survey (YRBS), 2013-2015 Analysis: Injury Epidemiology and Surveillance Unit



### ¿Preguntas?

### Scott Proescholdbell, MPH

Injury and Violence Prevention Branch NC Division of Public Health Scott.proescholdbell@dhhs.nc.gov

www.injuryfreenc.ncdhhs.gov

