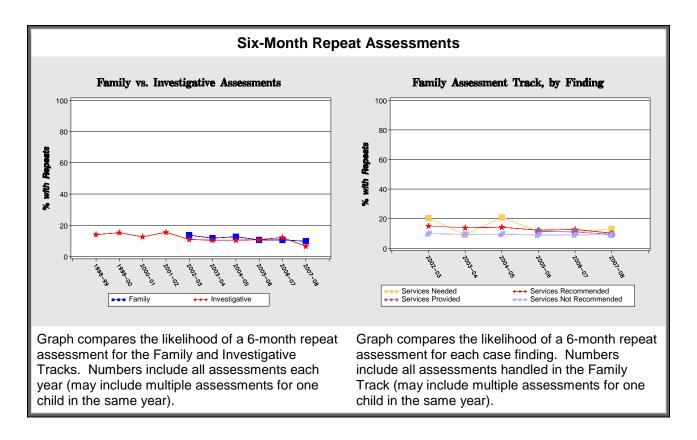
# **Guilford County** 2008

## **MRS Evaluation Fact Sheet**

#### **Child Safety**

	Fiscal Year			Mean Pre-MRS 98-99 thru 00-01		Mean MRS 05-06 thru 07-08		% Change		
	98-99	00-01	05-06	07-08	County	10 Cnty	County	10 Cnty	County	10 Cnty
Rate of Assessments <sup>1</sup>	44.7	42.7	44.0	44.9	44.5	55.1	43.4	57.6	-2.5	4.7
Rate of Substantiations <sup>2</sup>	14.6	12.2	7.2	7.1	13.8	19.0	7.2	12.4	-48.2	-34.5
Rate of Substantiated Abuse <sup>3</sup>	0.8	1.0	0.9	0.8	0.9	1.9	0.9	1.2	-1.1	-37.6
6 Month Repeat Assessment Rate <sup>4</sup>	13.1	12.2	9.8	8.6	13.2	15.2	9.7	13.3	-26.9	-12.7
6 Month Repeat Substantiation Rate⁵	6.7	7.3	4.1	2.8	6.8	7.9	3.7	6.4	-46.6	-18.8

Note: MRS was initiated in the 10 pilot counties in August 2002.



<sup>&</sup>lt;sup>1</sup> Rates are per 1,000 children residing in county.

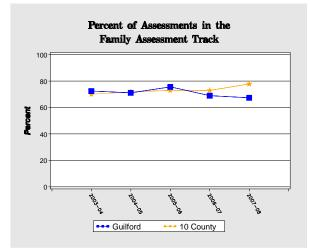
<sup>&</sup>lt;sup>2</sup> Substantiations include findings of Services Needed.

<sup>&</sup>lt;sup>3</sup> Abuse always includes substantiations of "Abuse and Neglect."

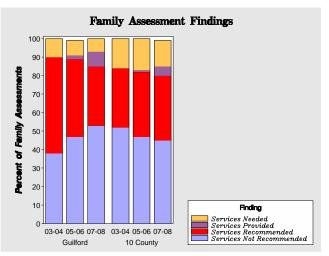
<sup>&</sup>lt;sup>4</sup> Repeat Assessment is defined as a child who is involved in more than one accepted report within 6 months.

<sup>&</sup>lt;sup>5</sup> Repeat Substantiation is defined as a child who has a substantiated report within 6 months of another substantiated report.

### Family Assessment Track



Percentage of assessments assigned to the Family Assessment Track. Graph compares select county to the average of the 10 pilot counties from fiscal year 2003-2004 to 2007-2008.



Breakdown of findings within the Family Assessment Track for fiscal years 2003-2004, 2005-2006, and 2007-2008 as compared to the average of the 10 pilot counties.

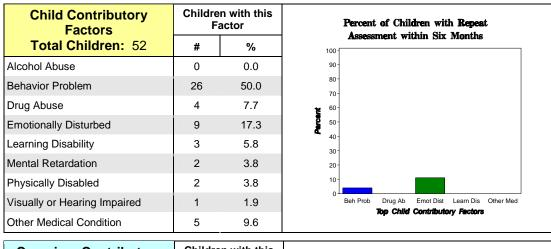
## Timeliness of Response and Time to Case Decision

	Fiscal Year			Mean Pre-MRS 98-99 thru 00-01		Mean MRS 05-06 thru 07-08		% Change		
	98-99	00-01	05-06	07-08	County	10 Cnty	County	10 Cnty	County	10 Cnty
% On-time Response <sup>6</sup>										
Overall	88.6	87.7	90.2	88.3	88.2	91.6	88.7	92.4	0.7	0.8
Reports of Neglect	89.6	87.8	90.2	88.1	88.6	92.0	88.5	92.6	-0.2	0.7
Reports of Abuse	82.3	87.2	90.5	89.2	85.4	90.0	90.1	91.3	5.5	1.4
% On-time Case Decision <sup>7</sup>										
Overall	67.1	63.4	53.2	42.8	67.7	71.4	49.2	60.5	-27.3	-15.2
Family Assessment Track	-	-	59.1	48.9	-	-	56.2	66.7	-	-
Investigative Track	-	-	36.9	31.6	-	-	34.5	44.0	-	-

<sup>&</sup>lt;sup>6</sup> On-time Response is calculated as response within 24 hours for reports of Abuse, and within 72 hours for reports of Neglect.

<sup>&</sup>lt;sup>7</sup> On-time Case Decision is calculated as decision made within 30 days for pre-MRS and Investigative Track assessments, and within 45 days for Family Track assessments.

#### Primary Contributory Factors for Fiscal Year 2007-2008



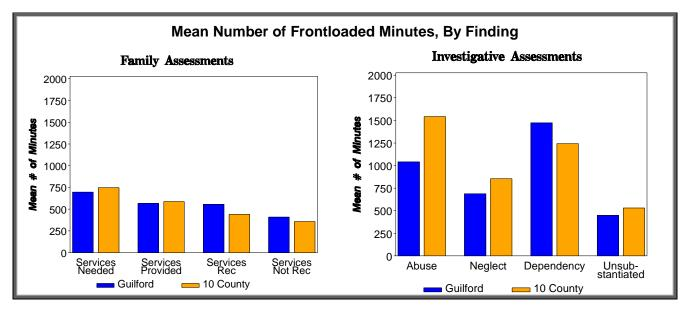
Caregiver Contributory Factors		en with this actor	Percent of Children with Repeat			
Total Children: 127	#	%	Assessment within Six Months			
Alcohol Abuse	25	19.7	90 -			
Drug Abuse	39	30.7	80 -			
Emotionally Disturbed	21	16.5	70 - • 60 -			
Lack of Child Development Knowledge	27	21.3	60 - 50 - 40 -			
Learning Disability	2	1.6	30 -			
Mental Retardation	2	1.6	20-			
Physically Disabled	1	0.8				
Visually or Hearing Impaired	1	0.8	Alc Ab Drug Ab Emot Dist Lack Know Other Med Top Caretaker Contributory Factors			
Other Medical Condition	12	9.4				

Household Contributory Factors		en with this actor	Percent of Children with Repea	
Total Children: 75	#	%	Assessment within Six Months	
Domestic Violence	34	45.3	100 - 90 - 80 - 70 -	
Financial Problem	17	22.7	60- 50- 40-	
Inadequate Housing	14	18.7	30- 20- 10-	
Public Assistance	10	13.3	Dom Viol Fin Prob Inad Hous Pub A <b>Top Household Contributory Factor</b>	

Tables highlight the percentage of children with a finding of Substantiated or Services Needed with a Primary Contributory Factor recorded in 2007-2008. Contributory Factors are separated into categories depending on whether the factor is specific to the child, caregiver or household. Note that 78.9% of assessments with findings of Substantiated or Services Needed were NOT assigned any Primary Contributory Factors. Therefore, the data above may not be representative of the entire population. Repeat Assessment is defined as a child who received a finding of Substantiated or Services Needed with an identified Contributory Factor during fiscal year 2007-2008 and who was involved in another accepted report within 6 months of the substantiated report. The % reflects percentage of children with a given Contributory Factor who had a Repeat Assessment.

Guilford County - 2008

### Frontloading Services and Other Information for Fiscal Year 2007-2008



#### Status of Data Collection and Reporting

- A total of **5546** assessments were reported to the Central Registry.
- Of these, **5406** assessments (**97.5%**) were reported through the web-based Multiple Response Database.
- So, 140 assessments (2.5%) reported to the Central Registry were NOT registered in the Multiple Response Database.
- Of the 5406 assessments reported to both the Central Registry and the Multiple Response Database, 41.6% included some information about MRS services that were needed, referred or provided.
- For the assessments with some MRS services information, 31.0% of the reported services were referred and/or provided with no indication of the service being needed.

Of the assessments with reported services, the top 5 identified service needs in the select county accounted for 52.7% of all identified service needs.							
Top 5 needs, and how successfully they were referred or provided:							
	#	% Referred	% Provided				
Individual Counseling	502	64.1	39.4				
Family Counseling	370	60.8	31.1				
Day Care	280	72.9	81.4				
Case Planning/Case Management		54.2	50.8				
Substance Abuse Treatment	225	72.9	27.1				

MRS Services Needed, Referred, and Provided

Comparison of Blended v. Not Blended 210/215 Cases							
	% of Children With a Repeat Assessment	Mean # of Minutes of Frontloaded Services					
Blended	9.6	757.8					
Team Blended	8.3	750.0					
Not Blended	12.6	745.5					

Data combined for all 10 pilot counties. Includes all assessments with transfer information.