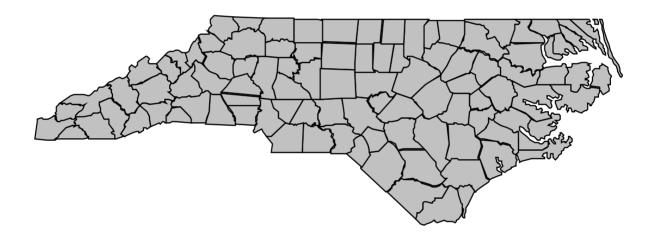
North Carolina Department of Health and Human Services Division of Mental Health, Developmental Disabilities, and Substance Abuse Services

SFY 2020 Performance Contract With Local Management Entities - Managed Care Organizations Report/Data Submission Requirements

Fourth Quarter Report April 1, 2020 - June 30, 2020



Prepared by

North Carolina Department of Health and Human Services
Division of Mental Health, Developmental Disabilities, and Substance Abuse Services
Quality Management Section
3004 Mail Service Center, Raleigh, NC 27699-3004
(919) 733-0696

ContactDMHQuality@dhhs.nc.gov

August 2020





Introduction

This is the **Fourth Quarter Report** for SFY 2019-2020 under the Performance Contract between the LME-MCOs and NC DHHS.

This report tracks LME-MCO performance (timeliness, completeness, accuracy) in submitting required data/reports to the Division of MH/DD/SAS. Some requirements are quarterly while others are semi-annual or annual requirements. For reasons of economy, only those requirements with a report due in the current quarter are included in this report.

The tables on the following pages list the report schedule, provide the performance requirements, and show LME-MCO performance for the current quarter. Data submission/report requirements that have been met are depicted with a star (*) in the standard met column for each report. If the requirement was not met, this column will be blank, and the element that caused the standard not to be met will be shaded red. Graphs at the end show each LME-MCO's overall performance compared with the state average over the past three state fiscal years on meeting reports and data submission requirements.

Overall, the LME-MCOs met 96 percent of the nine report submission requirements and 97 percent of the ten data submission requirements measured this quarter. Three LME-MCOs met all 19 report and data submission requirements this quarter. Three LME-MCOs met 18 of the 19 report and data submission requirements this quarter. One LME-MCOs met 17 of the 19 report and data submission requirements this quarter.

Items that are marked "N/A" on the Summary of Performance matrix indicate reports or data submission requirements that do not apply to a specific LME-MCO.



Map of LME-MCOs and the Counties they Serve

Questions or Concerns

If staff of an LME-MCO have questions about any of the individual requirements or believe that information contained in this report is in error, they should contact their LME-MCO liaison within 30 days of the report date. The LME-MCO liaison will assist in getting answers to questions and/or having errors corrected. The Division will publish a revised report at the time of the next quarterly report if corrections are necessary due to Division errors.

SFY 2020 Performance Contract Report/Data Submission Requirements Fourth Quarter Report

Table of Contents

	Page
Introduction	2
Table of Contents	3
Report Schedule	4
Summary of LME-MCO Performance	5
Report/Data Submission Requirements	
Quarterly Reports	
1. Monthly Financial Reports	6
2. Substance Abuse/Juvenile Justice Initiative Quarterly Report	7
3. Work First Initiative Quarterly Reports	8
4. Traumatic Brain Injury (TBI) Services Quarterly Report	9
5. Quarterly Complaints Report	10
6. Client Data Warehouse (CDW) - Admissions	11
7. Client Data Warehouse (CDW) - ICD-9 Diagnosis	12
8. Client Data Warehouse (CDW) - Unknown Data (Admissions)	13
9. Client Data Warehouse (CDW) - Unknown Data (Discharges)	14
10. Client Data Warehouse (CDW) - Identifying and Demographic Records	15
11. Client Data Warehouse (CDW) - Drug of Choice	16
12. Client Data Warehouse (CDW) - Episode Completion Records (SA Clients)	17
14. NC Treatment Outcomes and Program Performance System (3-Month Update)	18
15. NC Treatment Outcomes and Program Performance System (6-Month Update)	19
16. NC Treatment Outcomes and Program Performance System (12-Month Update)	20
Semi-Annual Reports	
17. System of Care Report	21
18. SAPTBG Compliance Report	22
Annual Reports	
19. National Core Indicators (NCI) Consents and Pre-Surveys	23
20. Traumatic Brain Injury (TBI) Services Annual Report	24
LME-MCO Trend Graphs	
Percent of Report and Data Submission Requirements Met Each Quarter From SFY2014 To Current Quarter	25
Performance Contract Reports/Data Requirements	32
1 0110111101100 001111101 1/000113/Data Muuli Cilicitta	~_

SFY 2020 Performance Contract Report Schedule

The table below shows which requirements will be reported by quarter*

Requirement	1st Qtr Nov 30	2nd Qtr Feb 28	3rd Qtr May 30	4th Qtr Aug 30
1. Monthly Financial Reports	Х	Х	Х	Х
2. Substance Abuse/Juvenile Justice Initiative Quarterly Report	Х	Х	Х	Х
3. Work First Initiative Quarterly Reports	Х	Х	Х	Х
4. Traumatic Brain Injury (TBI) Services Quarterly Report	Х	Х	Х	Х
5. Quarterly Complaints Report	Х	Х	Х	Х
6. Client Data Warehouse (CDW) - Admissions	Х	Х	Х	Х
7. Client Data Warehouse (CDW) - Diagnosis Record	Х	Х	Х	Х
8. Client Data Warehouse (CDW) - Unknown Data (Admissions)	Х	Х	Х	Х
9. Client Data Warehouse (CDW) - Unknown Data (Discharges)	Х	Х	Х	X
10. Client Data Warehouse (CDW) - Identifying and Demographic Records	Х	Х	Х	X
11. Client Data Warehouse (CDW) - Drug of Choice	Х	Х	Х	X
12. Client Data Warehouse (CDW) - Episode Completion Record (SA Clients)	Х	Х	Х	X
13. NC Treatment Outcomes and Program Performance System (Initial)	R	eport un	der revisi	on
14. NC Treatment Outcomes and Program Performance System (3-Month Update)	Х	Х	Х	X
15. NC Treatment Outcomes and Program Performance System (6-Month Update)	Х	Х	Х	X
16. NC Treatment Outcomes and Program Performance System (12-Month Update)	Х	Х	Х	X
17. System of Care Report		Х		X
18. SAPTBG Compliance Report		Х		Х
19. National Core Indicators (NCI) Consents, Pre-Surveys, and Mail Surveys				Х
20. Traumatic Brain Injury (TBI) Services Annual Report				Х

^{*}The dates listed for the quarterly reports are the scheduled dates for the Division to publish the Performance Contract Report. For this to happen, LME-MCO required reports are due to the Division's Report Contact/Requirement Sponsor by the due date indicated on the report (typically the end of the month prior to publishing), and the Report Contact/Requirement Sponsor's reports are due to the Division's Quality Management Section by the 15th of the month indicated above.

SFY 2020 Performance Contract Report/Data Submission Requirements Summary Of Performance Fourth Quarter Report April 1, 2020 - June 30, 2020

							R	eport Sul	omission N	l easures					Data Submission Measures											
LME-MCO	o Number	Total M.	Submission Measures *	Submission Measures Met	"Onthly Financial Report	2. SA/JJ Initiative Quarterly Report	3. Work First Initiative Quarterly Ren.	4. TBI Services Quarteru.	5. Quarterly Complaints	6. CDW. Admission.	17. System of Care Queen	18. SAPTBG Compliance	19. National Core Indicators Marical Survey	s / s	Number of Data Submission	Total Number of D.	Percent of Data Submit	7. CDW - Diagnosis Ro-	8. CDW - Unknown Data	9. CDW - Unknown Data	10. CDW - Identifying and	11. CDW - Drug of Ct.	12. CDW - Episode		15. NC TOPPS - 6 Month	16. NC TOPPS - 12 Month Update
Alliance Health	10	10	100	% 🖈		*	*	*	*	*	*	*	*	*	9	9	100%	*	*	*	*	*	*	*	*	*
Cardinal Innovations Healthcare Solutions	9	10	90	% ★	.	*	*	*	*	*	*	*		*	9	9	100%	*	*	*	*	*	*	*	*	*
Eastpointe	10	10	100	% 🔺	. .	*	*	*	*	*	*	*	*	*	9	9	100%	*	*	*	*	*	*	*	*	*
Partners Behavioral Health Management	9	10	90	% ★	.	*		*	*	*	*	*	*	*	9	9	100%	*	*	*	*	*	*	*	*	*
Sandhills Center	10	10	100	% 🔺	. .	*	*	*	*	*	*	*	*	*	9	9	100%	*	*	*	*	*	*	*	*	*
Trillium Health Resources	10	10	100	% 🛊		*	*	*	*	*	*	*	*	*	7	9	78%	*	*	*	*	*	*			*
Vaya Health	10	10	100	% ★	. .	*	*	*	*	*	*	*	*	*	9	9	100%	*	*	*	*	*	*	*	*	*
STATEWIDE - Number			97	% 7		7	6	7	7	7	7	7	6	7			97%	7	7	7	7	7	7	6	6	7
STATEWIDE - Percent				100.	0% 100	0.0%	85.7%	100.0%	100.0%	100.0%	100.0%	100.0%	85.7%	100.0%				100.0%	100.0%	100.0%	100.0%	100.0%	100.0%	85.7%	85.7%	100.0%

- * This column shows the total number of report submission measures that apply this quarter. Some requirements are quarterly while others are semi-annual or annual requirements.
- ★ Indicates the LME-MCO met the performance standard for the measure.
- Percents that are highlighted green indicate the LME-MCO met the performance standards for at least 65% of the measures in the respective category (e.g. report submission and/or data submission).

 Meeting the performance standards for at least 65% of the measures is one of the factors considered in LME-MCO monitoring decisions.
- N/A Indicates measures that were not applicable this quarter.

1. Monthly Financial Reports

<u>Performance Requirement</u>: LME-MCO submits all required monthly financial reports in acceptable format, completeness, and accuracy by the 20th of the month (or next business day if the due date is a weekend or holiday) following the month covered by the report. For example, the financial report covering the month of Jan is due by Feb 20.

SFY 2020 Standard:

Reports are accurate, complete, and received by the due date.

	MAR Report	Due 4/20/20	APR Report	Due 5/20/20	MAY Report	Due 6/22/20	
LME-MCO	Date Received ²	Accurate, Complete	Date Received ²	Accurate, Complete	Date Received ²	Accurate, Complete	Standard Met ¹
Alliance Health	4/20/20	Yes	5/19/20	Yes	6/22/20	Yes	*
Cardinal Innovations Healthcare Solutions	4/20/20	Yes	5/20/20	Yes	6/12/20	Yes	*
Eastpointe	4/20/20	Yes	5/18/20	Yes	6/3/20	Yes	*
Partners Behavioral Health Management	4/20/20	Yes	5/19/20	Yes	6/18/20	Yes	*
Sandhills Center	4/17/20	Yes	5/13/20	Yes	6/11/20	Yes	*
Trillium Health Resources	4/20/20	Yes	5/20/20	Yes	6/19/20	Yes	*
Vaya Health	4/20/20	Yes	5/19/20	Yes	6/22/20	Yes	*

Number and Percent of LME-MCOs that met the Performance Standard:

7 (100%)

- 1. ★ = Met the Performance Contract Standard.
- 2. Red shading indicates reports that are not received by the due date or are not accurate and complete.

2. Substance Abuse/Juvenile Justice Initiative Quarterly Reports

<u>Performance Requirement</u>: LME-MCO submits a quarterly SA/Juvenile Justice Initiative Report by the 20th of the month following the end of the quarter (or next business day if the due date is a weekend or holiday).

SFY 2020 Standard:

All reports are accurate and complete and are received no later than 10 days after the due date.

		4th	Qtr Report Due 7/20	/20				
LME-MCO	Juvenile	Detention	JJSAMH P	JJSAMH Partnership				
	Date Received ²	Accurate And Complete	Date Received ²	Accurate And Complete	Standard Met ¹			
Alliance Health	7/10/20	Yes	7/10/20	Yes	*			
Cardinal Innovations Healthcare Solutions	7/20/20	Yes	7/15/20	Yes	*			
Eastpointe			7/4/20	Yes	*			
Partners Behavioral Health Management			7/10/20	Yes	*			
Sandhills Center	7/6/20	Yes	7/15/20	Yes	*			
Trillium Health Resources	7/10/20	Yes	7/10/20	Yes	*			
Vaya Health	N/A ⁵	Yes	7/20/20	Yes	*			

Number of Percent of LME-MCOs that Met the SFY2020 Standard:

7 (100%)

- 1. ★ = Met the Performance Contract Standard. N/A = Not Applicable this quarter.
- 2. Reports that are not complete or that were received >10 days after the due date are shaded red.
- 3. Reports with *Italicized* dates and yellow shading were received within 10 days after the due date.
- 4. Reports that are shaded gray do not have a program and do not have a reporting requirement.
- 5. Vaya Health did not submit a JD Report. They have not had a provider since 10/21/19. In the hiring process.

3. Work First Initiative Quarterly Reports

<u>Performance Requirement</u>: LME-MCO submits a quarterly Work First Initiative Report by the 20th of the month following the end of the quarter (or next business day if the due date is a weekend or holiday).

SFY 2020 Standard:

All reports are accurate and complete and are received no later than 10 days after the due date.

	Fourth Quarter	Rep	oort Due 7/20/20	,
LME-MCO	Date Received ²	3	Accurate And Complete	Standard Met ¹
Alliance Health	7/20/2020	✓	Yes	*
Cardinal Innovations Healthcare Solutions	7/9/2020	✓	Yes	*
Eastpointe	7/9/2020	✓	Yes	*
Partners Behavioral Health Management	7/16/2020	✓	No	
Sandhills Center	7/13/2020	✓	Yes	*
Trillium Health Resources	7/14/2020	✓	Yes	*
Vaya Health	7/14/2020	✓	Yes	*

Number and Percent of LME-MCOs that met the SFY 2020 Standard:

6 (85.7%)

Notes:

- 1. ★ = Met the Performance Contract Standard.
- 2. Dates that are shaded red indicate reports received >10 days after the due date.

Dates with yellow shading are within 10 days after the due date.

3. \checkmark = An extension was granted.

SFY 2020 Performance Contract Data/Report Submission Requirements Fourth Quarter Report

April 1, 2020 - June 30, 2020

4. Quarterly Traumatic Brain Injury (TBI) Services Report

Performance Requirement: LME-MCO submits all required Traumatic Brain Injury (TBI) Services reports in acceptable format by the following due dates (or next business day if the due date is a weekend or holiday):

- First quarter report = Dec 31.
- Second quarter report = Mar 31.
- Third quarter report = Jun 30.
- Fourth quarter report = Aug 31.
- Annual report = Jul 31.

SFY 2020 Standard:

Reports are accurate, complete, and received by the due date.

LME-MCO		31	rd Qtr Report Due 6/30/20	
LIVIE-IVICO	Date Received ²	3	Accurate, Complete	Standard Met ¹
Alliance Health	6/3/20		Yes	*
Cardinal Innovations Healthcare Solutions	6/30/20		Yes	*
Eastpointe	6/3/20		Yes	*
Partners Behavioral Health Management	6/30/20		Yes	*
Sandhills Center	6/30/20		Yes	*
Trillium Health Resources	6/30/20		Yes	*
Vaya Health	6/30/20		Yes	*

Number and Percent of LME-MCOs that met the Performance Standard:

7 (100%)

- 1. ★ = Met the Performance Contract Standard.
- 2. Red shading indicates reports that are not received by the due date or are not accurate and complete.
- 3. \checkmark = An extension was granted.

5. Quarterly Complaints Report

<u>Performance Requirement</u>: LME-MCO submits all required Complaints reports in acceptable format by the following due dates (or next business day if the due date is a weekend or holiday):

- First quarter report = Nov 15.
- Second quarter report = Feb 15.
- Third quarter report = May 15.
- Fourth quarter report = Aug 15.

SFY 2020 Standard:

Reports are accurate, complete, and received by the due date.

LME-MCO		4th Qtr Report Due 8/17/20	
LIVIE-IVICO	Date Received ²	Accurate, Complete	Standard Met ¹
Alliance Health	8/13/20	Yes	*
Cardinal Innovations Healthcare Solutions	8/13/20	Yes	*
Eastpointe	8/14/20	Yes	*
Partners Behavioral Health Management	8/10/20	Yes	*
Sandhills Center	8/13/20	Yes	*
Trillium Health Resources	8/14/20	Yes	*
Vaya Health	8/13/20	Yes	*

Number and Percent of LME-MCOs that met the Performance Standard:

7 (100%)

- 1. ★ = Met the Performance Contract Standard.
- 2. Red shading indicates reports that are received before the quarter has ended, not received by the due date, or are not accurate and complete.

6. Client Data Warehouse (CDW) Admissions

<u>Performance Requirement</u>: LME-MCO submits required CDW record types by the 15th of each month. Submitted admission records (record type 11) are complete and accurate.

The table below shows the number of admissions for which data was submitted to the CDW as of July 31, 2020.

LME-MCO	Facility Code	APR	MAY	JUN	Fourth Quarter Adm SFY2020	Fourth Quarter Adm SFY2019	Monthly Average SFY2020	Monthly Average SFY2019
Alliance Health	23141	428	452	551	1,431	1,788	477	596
Cardinal Innovations Healthcare Solutions	13121	1,740	1,548	466	3,754	6,117	1,251	2,039
Eastpointe	43081	265	223	283	771	1,179	257	393
Partners Behavioral Health Management	13114	419	491	517	1,427	1,796	476	599
Sandhills Center	33031	676	681	778	2,135	3,212	712	1,071
Trillium Health Resources	43071	1,058	1,116	859	3,033	5,056	1,011	1,685
Vaya Health	13010	479	509	555	1,543	2,766	514	922
TOTAL ADMISSIONS	5,065	5,020	4,009	14,094	21,914	4,698	7,305	

Data that are shaded are incomplete or appear to be inaccurate (e.g.<100 or <40% of the prior year's quarter total).

7. Client Data Warehouse (CDW) Diagnosis Records

<u>Performance Requirement</u>: LME-MCO submits required CDW record types by the 15th of each month. Open clients who are enrolled in a benefit plan and receive a billable service will have a completed diagnosis in CDW within 30 days of the beginning date of service (1 quarter lag time is allowed for submission). A missing diagnosis is defined as DHHS not being able to secure a diagnosis from a service claim (NCTRACKS or Medicaid) or a Record Type 13.

The table below shows the percentage of clients admitted during the prior quarter (January 1, 2020 - March 31, 2020) with a diagnosis completed within 30 days of beginning date of service.

SFY 2020 Standard:

90% of open clients who are enrolled in a target population and receive a billable service have a diagnosis in CDW within 30 days of beginning service.

LME-MCO	Number of Admissions	Number Missing Diagnosis	Number Completed within 30 days	Percent With Records Completed Within 30 Days ²	Standard Met ¹
Alliance Health	1,953	58	1,895	97%	*
Cardinal Innovations Healthcare Solutions	6,560	0	6,560	100%	*
Eastpointe	1,167	1	1,166	100%	*
Partners Behavioral Health Management	1,932	1	1,931	100%	*
Sandhills Center	3,000	0	3,000	100%	*
Trillium Health Resources	5,241	0	5,241	100%	*
Vaya Health	2,298	0	2,298	100%	*
TOTAL	22,151	60	22,091	100%	*

Number and Percent of LME-MCOs that met the SFY 2020 Standard:

7 (100%)

- 1. ★ = Met the Performance Contract Standard.
- 2. Percentages less than 90% are shaded red.

8. Client Data Warehouse (CDW) 'Unknown' Value In Mandatory Fields (Admissions)

Performance Requirement: LME-MCO submits required CDW record types by the 15th of each month. Mandatory fields contain a value other than 'unknown' and Living Arrangement contains a value other than 'unknown' or 'other'.

The table below shows the percentage of clients admitted during the prior quarter (January 1, 2020 - March 31, 2020) where all mandatory data fields contain a value other than 'unknown' and Living Arrangement contains a value other than 'unknown' or 'other'.

SFY 2020 Standard: 90% of all mandatory data fields for the prior quarter contain a value other than 'unknown' and Living Arrangement contains a value other than 'unknown' or 'other'.

LME-MCO	Admission Records	County	Race	Ethnicity	Gender	Marital Status	Education	Employment	Veteran Status	Family Income	Family Size	Arrests 30 Days	Health Med Ins	Primary Language	Attendance Self Help	Standard Met ¹
Alliance Health	1,953	100%	100%	100%	100%	100%	100%	100%	100%	100%	100%	100%	100%	100%	100%	*
Cardinal Innovations Healthcare Solutions	6,560	100%	100%	100%	100%	100%	100%	100%	100%	100%	100%	100%	100%	100%	100%	*
Eastpointe	1,167	100%	100%	100%	100%	100%	100%	100%	100%	100%	100%	100%	100%	100%	100%	*
Partners Behavioral Health Management	1,932	100%	100%	100%	100%	100%	100%	100%	100%	100%	100%	100%	100%	100%	100%	*
Sandhills Center	3,000	100%	100%	100%	100%	100%	100%	100%	100%	100%	100%	100%	100%	100%	100%	*
Trillium Health Resources	5,241	100%	100%	100%	100%	100%	100%	100%	100%	100%	100%	100%	100%	100%	100%	*
Vaya Health	2,298	100%	100%	100%	100%	100%	100%	100%	100%	100%	100%	100%	100%	100%	100%	*
TOTAL	22,151	100%	100%	100%	100%	100%	100%	100%	100%	100%	100%	100%	100%	100%	100%	*

Number and Percent of LME-MCOs that met the SFY 2020 Standard:

7 (100%)

- 1. ★ = Met the Performance Contract Standard.
- 2. Percentages less than 90% are shaded red.

9. Client Data Warehouse (CDW) 'Unknown' Value In Mandatory Fields (Discharges)

<u>Performance Requirement</u>: LME-MCO submits required CDW record types by the 15th of each month. Mandatory fields contain a value other than 'unknown' and Living Arrangement contains a value other than 'unknown' or 'other'.

The table below shows the percentage of clients discharged during the prior quarter (January 1, 2020 - March 31, 2020) where all mandatory data fields contain a value other than 'unknown' and Living Arrangement contains a value other than 'unknown' or 'other'.

SFY 2020 Standard:

90% of all mandatory data fields for the prior quarter contain a value other than 'unknown' and Living Arrangement contains a value other than 'unknown' or 'other'.

LME-MCO	Discharge Records	Discharge Reason	Employment Status	Arrests Prior 30 Days	Referral To	Living Arrangement	Attendance Self Help	Standard Met ¹
Alliance Health	74	100%	100%	100%	100%	100%	100%	*
Cardinal Innovations Healthcare Solutions	3,375	100%	99%	100%	100%	100%	100%	*
Eastpointe	199	100%	100%	100%	100%	100%	100%	*
Partners Behavioral Health Management	1,078	100%	100%	100%	100%	100%	100%	*
Sandhills Center	2,225	100%	100%	100%	100%	100%	100%	*
Trillium Health Resources	2,979	100%	100%	100%	100%	100%	100%	*
Vaya Health	1,676	100%	100%	100%	100%	100%	100%	*
TOTAL	11,606	100%	100%	100%	100%	100%	100%	*

Number and Pct of LME-MCOs that met the SFY 2020 Standard:

7 (100%)

- 1. ★ = Met the Performance Contract Standard.
- 2. Percentages less than 90% are shaded red.

10. Client Data Warehouse (CDW) Identifying and Demographic Records

<u>Performance Requirement</u>: LME-MCO submits required CDW record types by the 15th of each month. Open clients who are enrolled in a benefit plan and receive a billable service will have a completed identifying record (record type 10) and a completed demographic record (record type 11) in CDW within 30 days of the beginning date of service on the paid claims record.

The table below shows the percentage of clients admitted during the prior quarter (January 1, 2020 - March 31, 2020) with an identifying record and demographic record completed within 30 days of the beginning date of service.

SFY 2020 Standard:

90% of open clients who are enrolled in a benefit plan and receive a billable service have completed identifying and demographic records within 30 days of the beginning date of service.

LME-MCO	Number of Claims ³	Number Missing Records	Number Completed within 30 days	Percent With Records Completed Within 30 Days ²	Standard Met ¹
Alliance Health	12,083	41	12,042	100%	*
Cardinal Innovations Healthcare Solutions	22,349	342	22,007	98%	*
Eastpointe	8,324	4	8,320	100%	*
Partners Behavioral Health Management	9,061	13	9,048	100%	*
Sandhills Center	10,729	0	10,729	100%	*
Trillium Health Resources	16,150	79	16,071	100%	*
Vaya Health	14,433	3	14,430	100%	*
TOTAL	93,129	482	92,647	99%	*

Number and Percent of LME-MCOs that met the SFY 2020 Standard:

7 (100%)

- 1. ★ = Met the Performance Contract Standard.
- 2. Percentages less than 90% are shaded red.
- 3. Only includes NCTRACKS claims.

11. Client Data Warehouse (CDW) Drug Of Choice Data

<u>Performance Requirement</u>: LME-MCO submits required CDW record types by the 15th of each month. A drug of choice record (record type 17) is completed within 90 days of the beginning date of service for clients enrolled in any of the benefit plans: ASCDR, ASTER, ASWOM, CSSAD and ASOUD.

The table below shows the percentage of open clients in the designated benefit plans (January 1, 2020 - March 31, 2020) with a drug of choice record completed within 90 days of the beginning date of service.

SFY 2020 Standard: 90% of open clients in the designated benefit plans have a drug of choice record completed within 90 days.

LME-MCO	Number of Claims ³	Number Missing Records	Number Completed within 90 days	Percent With Records Completed Within 90 Days ²	Standard Met ¹
Alliance Health	2,579	90	2,489	97%	*
Cardinal Innovations Healthcare Solutions	4,486	65	4,421	99%	*
Eastpointe	1,588	13	1,575	99%	*
Partners Behavioral Health Management	2,206	1	2,205	100%	*
Sandhills Center	1,444	1	1,443	100%	*
Trillium Health Resources	3,681	81	3,600	98%	*
Vaya Health	3,494	0	3,494	100%	*
TOTAL	19,478	251	19,227	99%	*

Number and Pct of LME-MCOs that met the SFY 2020 Standard:

7 (100%)

Notes:

- 1. ★ = Met the Performance Contract Standard.
- 2. Percentages less than 90% are shaded red.
- 3. Only includes NCTRACKS claims.
- 4. Effective 12/20/18, the completion period changed from 60 to 90 days.

Key To Benefit Plan Abbreviations

ASCDR – Adult Substance Abuse IV Drug Communicable Disease Risk

ASTER – Adult Substance Abuse Treatment Engagement and Recovery

ASWOM - Adult Substance Abuse Women

CSSAD - Child with SA Disorder

ASOUD – Adult Substance Opioid Use Disorder

12. Client Data Warehouse (CDW) Episode Completion (Discharge) Record - Substance Abuse Clients

<u>Performance Requirement</u>: LME-MCO submits required CDW record types by the 15th of each month. An episode completion (discharge) record (Record Type 12) is completed for all Substance Abuse consumers who have had no billable service for at least 90 days. This report separately focuses on **Substance Abuse clients** who are identified for reporting to TEDS (Treatment Episodes Data System).

The table below shows the percentage of Substance Abuse clients admitted since October 1, 2006, when this measure began, who during the prior quarter (January 1, 2020 - March 31, 2020) have had a billable service, administrative activity, or if neither occurred for at least 90 days, have submitted an episode completion record.

SFY 2020 Standard:

90% of Substance Abuse clients admitted since October 1, 2006, who have had no billable service, administrative activity, or if neither occurred for at least 90 days, have an episode completion record.

LME-MCO	Number of Clients Admitted Since October 1, 2006	Number <u>without</u> Appropriate Activity or an Episode Completion Record ³	Number <u>with</u> Appropriate Activity or an Episode Completion Record ⁴	Percent <u>with</u> Appropriate Activity or an Episode Completion Record ²	Standard Met ¹
Alliance Health	462	2	460	100%	*
Cardinal Innovations Healthcare Solutions	2,014	45	1,969	98%	*
Eastpointe	386	3	383	99%	*
Partners Behavioral Health Management	512	20	492	96%	*
Sandhills Center	412	2	410	100%	*
Trillium Health Resources	1,443	35	1,408	98%	*
Vaya Health	766	1	765	100%	*
TOTAL	5,995	108	5,887	98%	*

Number and Pct of LME-MCOs that met the SFY 2020 Standard:

7 (100%)

- 1. ★ = Met the Performance Contract Standard.
- 2. Percentages less than 90% are shaded red.
- 3. Number without a billable service or administrative activity for at least 90 days, and an Episode Completion Record was not submitted.
- 4. Number with a billable service, administrative activity, or if neither occurred for at least 90 Days, an Episode Completion Record was submitted.
- 5. Effective 12/20/18, the completion period changed from 60 to 90 days.

14. NC Treatment Outcomes and Program Performance System (NC-TOPPS) 3 Month Update Assessments

<u>Performance Requirement</u>: The LME-MCO, through providers, will collect outcomes information on its consumers following sampling methods and reporting schedules for the instrument being used. The instrument used will depend on the type of consumer. The NC-TOPPS is required for all MH/SA consumers ages six and older and shall be entered in the web-based system within 30 days of completion of the assessment as specified in the NC-TOPPS Implementation Guidelines. An update assessment must be completed within two weeks before or after the required update month (e.g. 3-months, 6-months, 12-months, 18-months, etc). All update assessments shall be complete and accurate. The DMH/DD/SAS shall annually sample consumers with initial assessments to determine the timeliness and accuracy of 3-month update assessments. The 3-month update assessments shall be administered between 76 and 104 days after the initial assessment. To ensure accuracy and completeness, the updates reported below were for initial assessments that occurred 6 months ago¹.

SFY 2020 Standard:

90% of the expected update forms are received and are timely.

	Expected # of	Red	ceipt	Timel		
LME-MCO	Expected # of Update Instruments	# of Update Assessments Received	% of Expected Assessments Received ³	# of Update Assessments Received On-Time	% of Expected Assessments Received On-Time ³	Standard Met ²
Alliance Health	1,303	1,292	99.2%	1,269	97.4%	*
Cardinal Innovations Healthcare Solutions	1,959	1,904	97.2%	1,835	93.7%	*
Eastpointe	1,151	1,150	99.9%	1,150	99.9%	*
Partners Behavioral Health Management	1,331	1,270	95.4%	1,205	90.5%	*
Sandhills Center	1,196	1,191	99.6%	1,156	96.7%	*
Trillium Health Resources	1,771	1,591	89.8%	1,484	83.8%	
Vaya Health	1,435	1,423	99.2%	1,385	96.5%	*
Totals	10,146	9,821	96.8%	9,484	93.5%	*

Number and Percent of LME-MCOs that met the SFY 2020 Standard:

6 (85.7%)

- 1. Based on initial assessments that occurred Oct Dec 2019.
- 2. ★ = Met the Performance Contract Standard.
- 3. Percentages less than 90% are shaded red.

15. NC Treatment Outcomes and Program Performance System (NC-TOPPS) 6 Month Update Assessments

<u>Performance Requirement</u>: The LME-MCO, through providers, will collect outcomes information on its consumers following sampling methods and reporting schedules for the instrument being used. The instrument used will depend on the type of consumer. The NC-TOPPS is required for all MH/SA consumers ages six and older and shall be entered in the web-based system within 30 days of completion of the assessment as specified in the NC-TOPPS Implementation Guidelines. An update assessment must be completed within two weeks before or after the required update month (e.g. 3-months, 6-months, 12-months, 18-months, etc). All update assessments shall be complete and accurate. The DMH/DD/SAS shall annually sample consumers with initial assessments to determine the timeliness and accuracy of 6-month update assessments. The 6-month update assessments shall be administered between 166 and 194 days after the initial assessment. To ensure accuracy and completeness, the updates reported below are for initial assessments that occurred 9 months ago¹.

SFY 2020 Standard:

90% of the expected update forms are received and are timely.

	Expected # of	Red	ceipt	Timel		
LME-MCO	Update Instruments	# of Update Assessments Received	% of Expected Assessments Received ³	# of Update Assessments Received On-Time	% of Expected Assessments Received On-Time ³	Standard Met ²
Alliance Health	1,304	1,299	99.6%	1,277	97.9%	*
Cardinal Innovations Healthcare Solutions	2,022	1,981	98.0%	1,934	95.6%	*
Eastpointe	1,431	1,431	100.0%	1,431	100.0%	*
Partners Behavioral Health Management	1,295	1,264	97.6%	1,236	95.4%	*
Sandhills Center	1,335	1,333	99.9%	1,324	99.2%	*
Trillium Health Resources	1,770	1,653	93.4%	1,581	89.3%	
Vaya Health	1,537	1,517	98.7%	1,482	96.4%	*
Totals	10,694	10,478	98.0%	10,265	96.0%	*

Number and Percent of LME-MCOs that met the SFY 2020 Standard:

6 (85.7%)

- 1. Based on initial assessments that occurred Jul Sep 2019.
- 2. ★ = Met the Performance Contract Standard.
- 3. Percentages less than 90% are shaded red.

16. NC Treatment Outcomes and Program Performance System (NC-TOPPS) 12 Month Update Assessments

<u>Performance Requirement</u>: The LME-MCO, through providers, will collect outcomes information on its consumers following sampling methods and reporting schedules for the instrument being used. The instrument used will depend on the type of consumer. The NC-TOPPS is required for all MH/SA consumers ages six and older and shall be entered in the web-based system within 30 days of completion of the assessment as specified in the NC-TOPPS Implementation Guidelines. An update assessment must be completed within two weeks before or after the required update month (e.g. 3-months, 6-months, 12-months, 18-months, etc). All update assessments shall be complete and accurate. The DMH/DD/SAS shall annually sample consumers with initial assessments to determine the timeliness and accuracy of 12-month update assessments. The 12-month update assessments shall be administered between 351 and 379 days after the initial assessment. To ensure accuracy and completeness, the updates reported below were for initial assessments that occurred 15 months ago¹.

SFY 2020 Standard:

90% of the expected update forms are received and are timely.

	Expected # of	Red	eipt	Timel		
LME-MCO	Update Instruments	# of Update Assessments Received	% of Expected Assessments Received ³	# of Update Assessments Received On-Time	% of Expected Assessments Received On-Time ³	Standard Met ²
Alliance Health	1,611	1,603	99.5%	1,597	99.1%	*
Cardinal Innovations Healthcare Solutions	2,417	2,356	97.5%	2,328	96.3%	*
Eastpointe	1,177	1,176	99.9%	1,176	99.9%	*
Partners Behavioral Health Management	1,170	1,152	98.5%	1,145	97.9%	*
Sandhills Center	1,407	1,404	99.8%	1,400	99.5%	*
Trillium Health Resources	1,638	1,556	95.0%	1,535	93.7%	*
Vaya Health	1,604	1,591	99.2%	1,559	97.2%	*
Totals	11,024	10,838	98.3%	10,740	97.4%	*

Number and Percent of LME-MCOs that met the SFY 2020 Standard:

7 (100%)

- 1. Based on initial assessments that occurred Jan Mar 2019.
- 2. ★ = Met the Performance Contract Standard.
- 3. Percentages less than 90% are shaded red.

17. System of Care

<u>Performance Requirement</u>: LME-MCO submits a semi-annual System of Care Report by the 31st of the month following the end of the 2nd and 4th quarters (or next business day if the due date is a weekend or holiday).

SFY 2020 Standard:

All reports are accurate and complete and are received no later than 7 days after the due date.

	4th Qtr Repo	rt Due 7/31/20	,		
LME-MCO	Date Received ²	Complete	Standard Met ¹		
Alliance Health			N/A		
Cardinal Innovations Healthcare Solutions	This report has been accordance with the N	This report has been waived this quarter in			
Eastpointe	DMH/DD/SAS COVID		N/A		
Partners Behavioral Health Management	flexibility policy.		N/A		
Sandhills Center					
Trillium Health Resources			N/A		
Vaya Health					

Number and Percent of LME-MCOs that met the SFY 2020 Standard:

N/A

Notes:

- 1. ★ = Met the Performance Contract Standard.
- 2. Dates that are shaded red indicate reports received >7 days after the due date.

Dates with yellow shading are within 7 days after the due date.

18. SAPTBG Compliance Report

<u>Performance Requirement</u>: The LME-MCO shall submit a semi-annual SAPTBG Compliance Report by the 20th of the month (or next business day if on a holiday or weekend) following the end of the semi-annual period. Reports are accurate and complete and show at least 48 hours of Synar activity for the period.

SFY 2020 Standard:

All reports are accurate and complete, show 48 hours of Synar activity, and are received no later than 10 days after the due date.

	Enc	of Year Report Due 7/2	0/20	1
LME-MCO	Date Received ²	Accurate and Complete	48 Hours Of Synar Activity ²	Standard Met ¹
Alliance Health	7/20/20	Yes	Yes	*
Cardinal Innovations Healthcare Solutions	7/20/20	Yes	Yes	*
Eastpointe	7/20/20	Yes	Yes	*
Partners Behavioral Health Management	7/15/20	Yes	Yes	*
Sandhills Center	7/16/20	Yes	Yes	*
Trillium Health Resources	7/15/20	Yes	Yes	*
Vaya Health	7/17/20	Yes	Yes	*

Number and Percent of LME-MCOs that met the SFY 2020 Standard:

7 (100%)

- 1. ★ = Met the Performance Contract Standard.
- Dates received more than 10 days after the due date and Synar Activities < 48 hours are highlighted red.
 Dates received within 10 days after the due date are highlighted yellow.

19. National Core Indicators (NCI) Consents And Pre-Surveys

<u>Performance Requirement</u>: The LME-MCO, through providers, will submit a consent form and a pre-survey for each person selected to participate in the NCI project within the specified timeframes. The LME-MCO will also submit information needed for the mailed survey. All submissions are complete.

SFY 2020 Standard:

75% of the pre-surveys, consents, and mail survey information are received by the due date and complete.

	Timeliness o	f Submission	Completeness	d / # Expected)		
LME-MCO	Pre-Surveys & Consents ²	Mailed Surveys ²	# Received	# Expected	% Complete ²	Standard Met ¹
Alliance Health	Received On-Time	Received On-Time	110	110	100.0%	*
Cardinal Innovations Healthcare Solutions	Received On-Time	Received On-Time	104	150	69.3%	
Eastpointe	Received On-Time	Received On-Time	56	65	86.2%	*
Partners Behavioral Health Management	Received On-Time	Received On-Time	80	80	100.0%	*
Sandhills Center	Received On-Time	Received On-Time	79	75	105.3%	*
Trillium Health Resources	Received On-Time	Received On-Time	118	115	102.6%	*
Vaya Health	Received On-Time	Received On-Time	68	65	104.6%	*
Totals			615	660	93.2%	

Number and Percent of LME-MCOs that met the SFY 2020 Standard:

6 (85.7%)

- 1. ★ = Met the Performance Contract Standard.
- 2. Surveys not received on-time and percentages less than 75% are shaded red.

SFY 2020 Performance Contract Data/Report Submission Requirements Fourth Quarter Report

April 1, 2020 - June 30, 2020

20. Annual Traumatic Brain Injury (TBI) Services Report

<u>Performance Requirement</u>: LME-MCO submits all required Traumatic Brain Injury (TBI) Services reports in acceptable format by the following due dates (or next business day if the due date is a weekend or holiday):

- First quarter report = Dec 31.
- Second quarter report = Mar 31.
- Third quarter report = Jun 30.
- Fourth quarter report = Aug 31.
- Annual report = Jul 31.

SFY 2020 Standard:

Reports are accurate, complete, and received by the due date.

LME-MCO		4	Annual Report Due 7/31/20	
LIME-IMCO	Date Received ²	3	Accurate, Complete	Standard Met ¹
Alliance Health	7/24/20		Yes	*
Cardinal Innovations Healthcare Solutions	7/30/20		Yes	*
Eastpointe	8/19/20		Yes	*
Partners Behavioral Health Management	8/14/20		Yes	*
Sandhills Center	8/17/20		Yes	*
Trillium Health Resources	7/27/20		Yes	*
Vaya Health	7/31/20		Yes	*

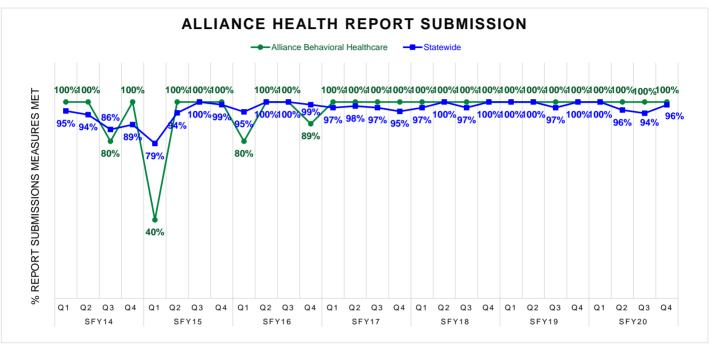
Number and Percent of LME-MCOs that met the Performance Standard:

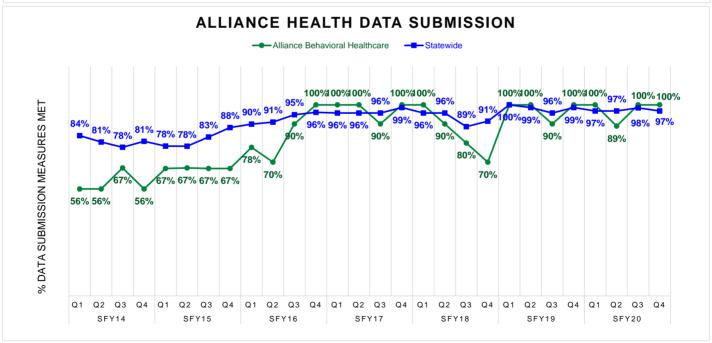
7 (100%)

- 1. ★ = Met the Performance Contract Standard.
- 2. Red shading indicates reports that are not received by the due date or are not accurate and complete.
- 3. \checkmark = An extension was granted.



Percent of Report and Data Submission Requirements Met SFY2014 - SFY2020 Q4



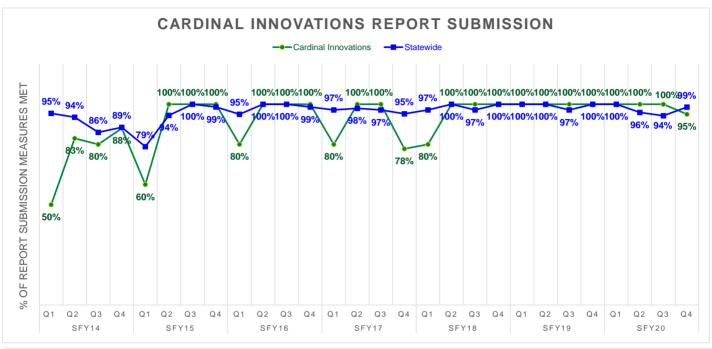


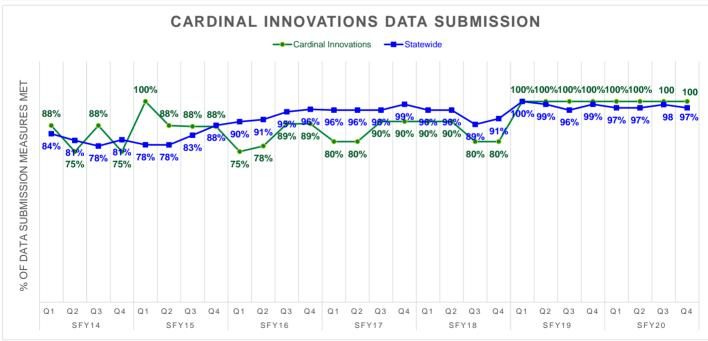
These graphs show Alliance Behavioral Healthcare's overall performance compared with the state average (timeliness, completeness, accuracy) on submitting reports and data to the Division of MH/DD/SAS each quarter for the time period indicated as required by the DHHS - LME-MCO Performance Contract. Reporting requirements are attached to this report. The first set of graphs shows the percentage of report submission measures that were met, and the second set of graphs shows the percentage of data submission measures that were met.





Percent of Report and Data Submission Requirements Met SFY2014 - SFY2020 Q4



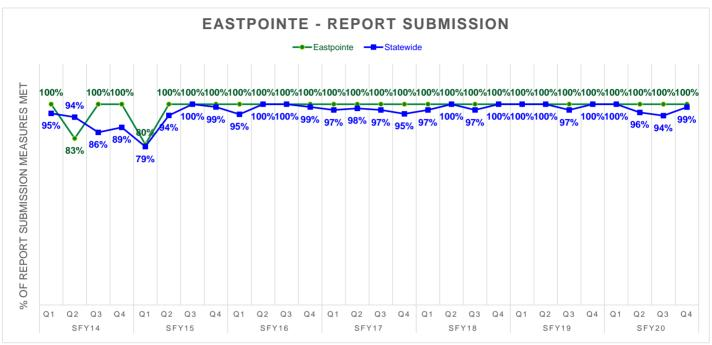


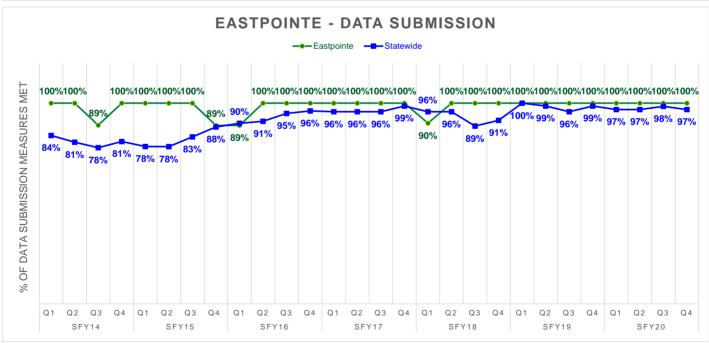
These graphs show Cardinal Innovations' overall performance compared with the state average (timeliness, completeness, accuracy) on submitting reports and data to the Division of MH/DD/SAS each quarter for the time period indicated as required by the DHHS - LME-MCO Performance Contract. Reporting requirements are attached to this report. The first set of graphs shows the percentage of report submission measures that were met, and the second set of graphs shows the percentage of data submission measures that were met.





Percent of Report and Data Submission Requirements Met SFY2014 - SFY2020 Q4



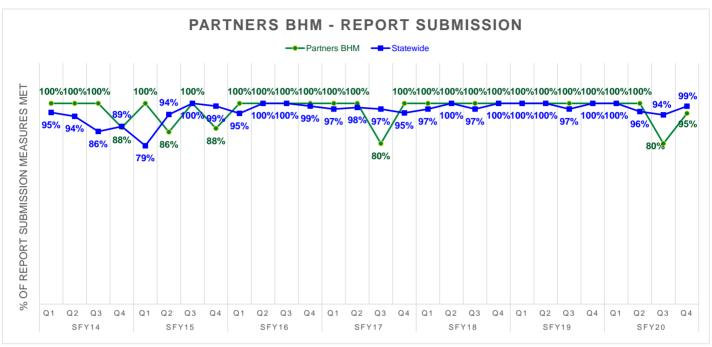


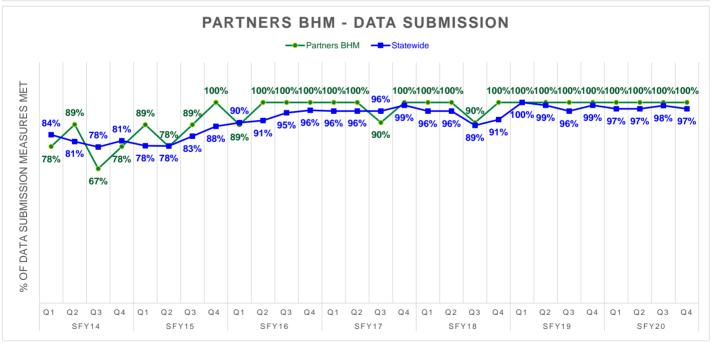
These graphs show Eastpointe's overall performance compared with the state average (timeliness, completeness, accuracy) on submitting reports and data to the Division of MH/DD/SAS each quarter for the time period indicated as required by the DHHS - LME-MCO Performance Contract. Reporting requirements are attached to this report. The first set of graphs shows the percentage of report submission measures that were met, and the second set of graphs shows the percentage of data submission measures that were met.





Percent of Report and Data Submission Requirements Met SFY2014 - SFY2020 Q4



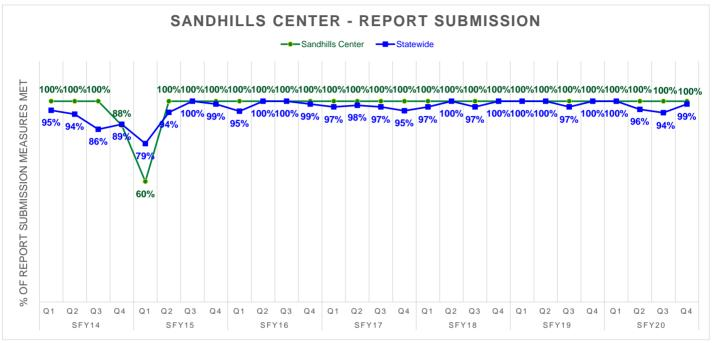


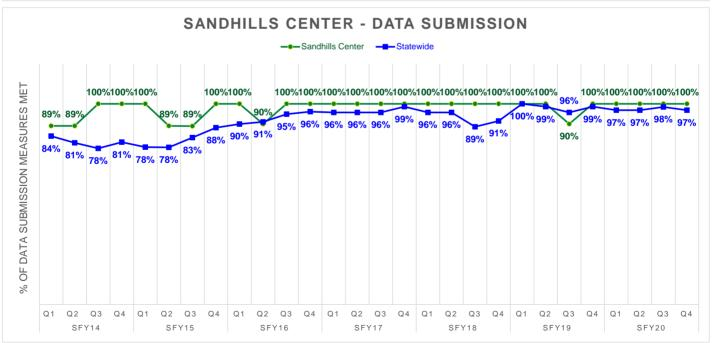
These graphs show Partners Behavioral Health Management's overall performance compared with the state average (timeliness, completeness, accuracy) on submitting reports and data to the Division of MH/DD/SAS each quarter for the time period indicated as required by the DHHS - LME-MCO Performance Contract. Reporting requirements are attached to this report. The first set of graphs shows the percentage of report submission measures that were met, and the second set of graphs shows the percentage of data submission measures that were met.





Percent of Report and Data Submission Requirements Met SFY2014 - SFY2020 Q4



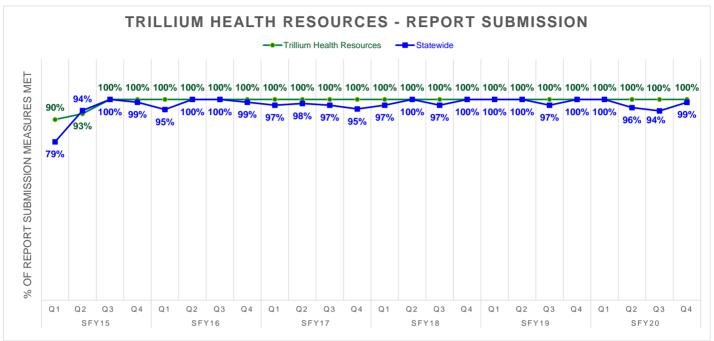


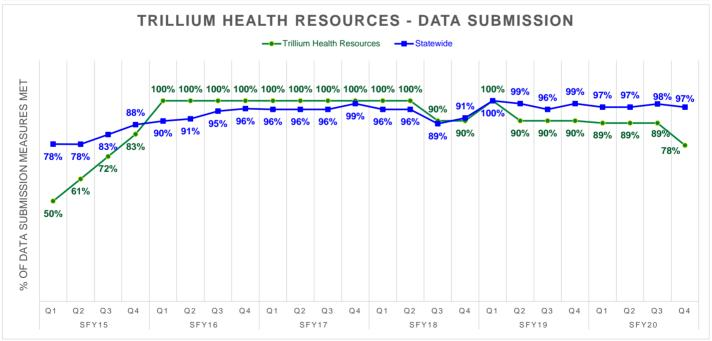
These graphs show Sandhill Center's overall performance compared with the state average (timeliness, completeness, accuracy) on submitting reports and data to the Division of MH/DD/SAS each quarter for the time period indicated as required by the DHHS - LME-MCO Performance Contract. Reporting requirements are attached to this report. The first set of graphs shows the percentage of report submission measures that were met, and the second set of graphs shows the percentage of data submission measures that were met.





Percent of Report and Data Submission Requirements Met SFY2014 - SFY2020 Q4



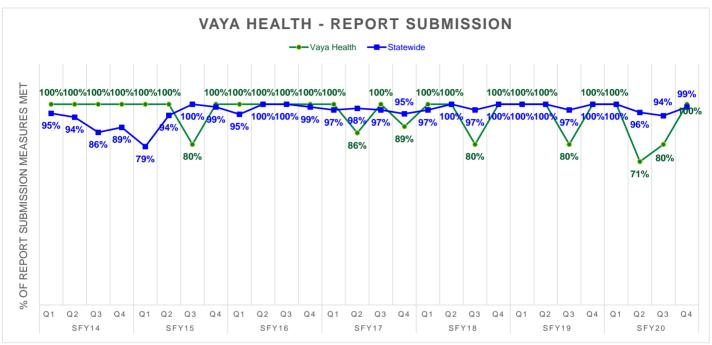


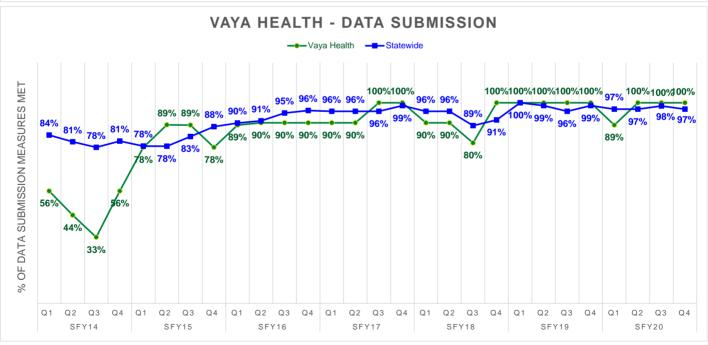
These graphs show Trillium Health Resources's overall performance compared with the state average (timeliness, completeness, accuracy) on submitting reports and data to the Division of MH/DD/SAS each quarter for the time period indicated as required by the DHHS - LME-MCO Performance Contract. Reporting requirements are attached to this report. The first set of graphs shows the percentage of report submission measures that were met, and the second set of graphs shows the percentage of data submission measures that were met. Data for SFY2015 represents the average of ECBH and CoastalCare the year prior to their merger to form Trillium Health Resources.





Percent of Report and Data Submission Requirements Met SFY2014 - SFY2020 Q4





These graphs show Vaya Health's overall performance compared with the state average (timeliness, completeness, accuracy) on submitting reports and data to the Division of MH/DD/SAS each quarter for the time period indicated as required by the DHHS - LME-MCO Performance Contract. Reporting requirements are attached to this report. The first set of graphs shows the percentage of report submission measures that were met, and the second set of graphs shows the percentage of data submission measures that were met.



Reports and Data Monitored in the Quarterly Performance Contract Data/Report Submission Requirements Report							
Requirement	DMH/DD/SAS Report Contact	LME Actions	Reporting Schedule	Guidelines & Reports	Legislative citation for the requirement to collect the information or Allocation letter.	Description of how DMH staff uses the information.	Who uses the summary information/report.
Monthly Financial Reports	Jay Dixon (919) 715-2051 Jay.Dixon@dhhs.nc.gov	LME submits all required monthly financial reports in acceptable format, completeness, and accuracy by the 20th of the month (or next business day if the due date is a weekend or holday) following the month covered by the report.	Monthly	Audits for all LME's are required to go to the Local Government Commission for Review and Approval.	Financial Status Report required by APSM 75 1, T10:14C.1102, report requested by the DHHS Controller's Office.	The data is monitored to determine County funding provided to the LME/MCO. The data is monitored to determine if revenues are exceeding expenditures. It also assists the budget office in determining whether an LME needs some level of financial monitoring.	Budget Office
Substance Abuse/Juvenile Justice Initiative Quarterly Report	Ruby Brown-Herring 919-715-2771 Ruby BrownHerring@dhhs.nc.gov	LME-MCO submits a quarterly SA/Juvenile Justice Initiative Report by the 20th of the month following the end of the quarter (or next business day if the due date is a weekend or holiday). All reports are accurate and complete and are received no later than 10 days after the due date.	Quarterly	Monthly Reports are submitted electronically at: https://uncg.qualtrics.com/SE/?SID=SV_eE7EAp3eCOVqeBD&RID=MLRP_e9B5sBU39wccUKN&Q_CHL=email Reports available on DMH/DD/SAS website: http://www.jjsamhp.org/publications/	NC General Statute 122C-115.4	Report is submitted to federal office as part of block grant reporting	DMHDDSAS Office; NCDHHS Secretary's Office
Work First Initiative Quarterly Reports	Melissa Godwin (919) 962-6426 melissa.godwin@dhhs.nc.gov	LME-MCO submits a quarterly Work First Initiative Report by the 20th of the month following the end of the quarter (or next business day if the due date is a weekend or holiday). All reports are accurate and complete and are received no later than 10 days after the due date.	Quarterly	Website under re-construction.	NC General Statute 108A-25.2; G.S. 108A-29.1; NC DSSFNS 290	Report is submitted to federal office as part of block grant reporting and to State DSS for legislative reporting.	DMHDDSAS Office; NCDHHS Secretary's Office; NC Legislature; NC Division of Social Services
TBI Services Quarterly & Annual Reports	Scott Pokorny (919) 715-2255 Scott.Pokorny@dhhs.nc.gov	LME-MCO submits all required Traumatic Brain Injury (TBI) Services reports in acceptable format by the following due dates (or next business day if the due date is a weekend or holiday): • 1st quarter report = Dec 31. • 3rd quarter report = Jun 30. • 4nnual report = Jul 31.	Quarterly & Annually	Recent reports are not available on the web but are available upon request.	NC Senate Bill 704 and TBI specific allocatio	Information is used to report data to the Brain Injury Advisory Council and to monitor performance of the use of services.	DMHDDSAS Leadership. Brain Injury Advisory Council
LME-MCO Quarterly Complaints Report	Glenda Stokes (919) 715-3197 Glenda.Stokes@dhhs.nc.gov	LME-MCO submits all required Complaints reports in acceptable format by the following due dates (or next business day if the due date is a weekend or holiday): • Ist quarter report = Nov 15. • 2nd quarter report = Feb 15. • 3nd quarter report = May 15. • 4th quarter report = Aug 15.	Quarterly	Reports can be found at: http://www.ncdhhs.gov/mhddsas/statspublications/Forms/index.htm#formsIme	NC General Statute 122C-115.4. 10A NCAC 27G .0609	Looks at LME performance trends. Summary of LME-MCO activities reported concerning complaints and consumer rights.	DMHDDSAS Central Office and NC Medicaid
Client Data Warehouse (CDW) Admissions Client Data Warehouse (CDW) Diagnosis Record Client Data Warehouse (CDW) Unknown Data (Admissions) Client Data Warehouse (CDW) Unknown Data (Discharges) Client Data Warehouse (CDW) Identifying & Demographic Records Client Data Warehouse (CDW) Drug of Choice Client Data Warehouse (CDW) Drug of Choice Client Data Warehouse (CDW) Episode Completion Record (SUD Clients)	Madhavi Gannem (919) 715-2468 madhavi.gannem@dhhs.nc.gov	LME-MCO submits required CDW record types by the 15th of each month. Submitted admission records (record type 11) are complete and accurate. LME-MCO submits required CDW record types by the 15th of each month. 90% of open clients who are enrolled in a benefit plan and receive a billable service will have a completed diagnosis in CDW within 30 days of the beginning date of service (1 quarter lag time is allowed for submission). A missing diagnosis is defined as DHHS not being able to secure a diagnosis from a service claim (NCTRACKS or Medicaid) or a Record Type 13. LME-MCO submits required CDW record types by the 15th of each month. 90% of all mandatory fields contain a value other than 'unknown' or 'other'. LME-MCO submits required CDW record types by the 15th of each month. 90% of all mandatory data fields for the prior quarter contain a value other than 'unknown' or 'other'. LME-MCO submits required CDW record types by the 15th of each month. 90% of open clients who are enrolled in a benefit plan and receive a billable service will have a completed identifying record (record type 10) and a completed demographic record (record type 11) in CDW within 30 days of the beginning date of service. LME-MCO submits required CDW record types by the 15th of each month. 90% of open clients who are enrolled in a benefit plan and receive a billable service will have a completed identifying record (record type 10) and a completed demographic record (record type 11) in CDW within 30 days of the beginning date of service. LME-MCO submits required CDW record types by the 15th of each month. 90% of open clients enrolled in any of the benefit plans: ASCDR, ASTER, ASWOM, CSSAD and ASOUD have a drug of choice record (record type 17) completed within 60 days of the beginning date of service for at least 60 days. 90% of Substance Abuse clients admitted since October 1, 2006, who have had no billable service for at least 60 days. 90% of Substance Abuse clients admitted since October 1, 2006, who have had no billable service or	Monthly	CDW Reporting Requirements Manual website: http://www.ncdhhs.gov/mhddsas/statspublications/Publications/CDW/cdwtechspecsv1.12.p df Reports available on DMH/DD/SAS website: http://www.ncdhhs.gov/mhddsas/providers/CDW/index.htm	NC General Statute 122C-115.4, APSM 70-1 CDW Reporting Requirements Manual	Report is submitted to federal office as part of block grant reporting	DMHDDSAS Central Office; NCDHHS Secretary's Office; NC Legislature; Federal Reporting
NC-TOPPS Update Interviews	Jennifer Bowman, (919) 715-2358 Jennifer.Bowman@dhhs.nc.gov	LME-MCOs are responsible for assuring that service providers conduct Initial and Update Interviews at appropriate intervals with consumers who qualify for NC-TOPPS. 90% of expected 3-month, 6-month, and 12-month update forms are received within ± 2 weeks of the required update month.	Quarterly	NC-TOPPS Guidelines and Dashboard is available on DMH/DD/SAS website: http://www.ncdhhs.gov/mhddsas/providers/NCTOPPS/index.htm	NC General Statute 122C-115.4.	Report is submitted to federal office as part of block grant reporting	DMHDDSAS Office; NC Medicaid; NCDHHS Secretary's Office; NC Legislature; Federal Reporting
System of Care Report	Terri Grant (919) 715-2447 Terri Grant@dhhs.nc.gov	LME-MCO submits a semi-annual System of Care Report by the 31st of the month following the end of the 2nd and 4th quarters (or next business day if the due date is a weekend or holiday). All reports are accurate and complete and received no later than 7 days after the due date.	Semi-annually	SOC information: http://www.ncdhhs.gov/mhddsas/services/serviceschildfamily/index.htm	NC General Statute 122C-115.4.	Data is used in the System of Care Year end Activity report. In addition the data is reported as a part of the MH Block Grant	DMHDDSAS Leadership; Internal staff.
Banart Compliance	DeDe Severino (919) 715-2281 Dede.Severino@dhhs.nc.gov	The LME-MCO shall submit a semi-annual SAPTBG Compliance Report by the 20th of the month (or next business day if on a holiday or weekend) following the end of the semi-annual period. Reports are accurate and complete and show at least 48 hours of Synar activity for the period and are received no later than 10 days after the due date.	Semi-annually	The SAPTBG Compliance Report template available on DMH/DD/SAS website: http://www.ncdhhs.gov/mhddsas/statspublications/Forms/index.htm#formslme SAMHSA Synar report includes NC data:SAMHSA Synar report includes NC data: http://www.samhsa.gov/prevention/2011-Annual-Synar-Report.pdf	NC General Statute 122C-115.4	Aggregate data from the report is submitted to federal office as part of block grant reporting	DMHDDSAS Office; NCDHHS Secretary's Office

06/01/2020

	Reports and Data Monitored in the Quarterly Performance Contract Data/Report Submission Requirements Report									
Requirement	DMH/DD/SAS Report Contact	LME Actions	Reporting Schedule	Guidelines & Reports	Legislative citation for the requirement to collect the information or Allocation letter.	Description of how DMH staff uses the information.	Who uses the summary information/report.			
	LaToya Chancey, (919) 715-2256	The LME-MCO, through providers, submit a consent form and a pre- survey for each person selected to participate in the NCI project within the specified timeframes. The LME-MCO will also submit information needed for the mailed survey. All submissions are complete. 75% of the pre-surveys, consents, and mail survey information are received by the due date and are complete.	Annually - Fourth Quarter	DM/DD/SAS-Community Policy Management Section annually sends correspondence to LMEs explaining the NCI process and what is required (e.g. database, consent forms, presurveys, refusal forms, and names and addresses of legal guardians/family members). For reports go to the National Core Indicator website: http://www.nationalcoreindicators.org/	NC Coperal Statute 122C 115.4		DMHDDSAS Office; NC Medicaid; NCDHHS Secretary's Office; Office of Disability and Health; NC Legislature; Federal Reporting.			