TIPS FOR COMMUNICATION In a Medical Office Setting



Don't put obstacles in front of your face. Make sure the person you're speaking with can see your face. Lipreading adds 30-40% better understanding of speech.



Use a tablet or computer to type in specific questions, directions for visual text support. Use captioning tools to present what you are saying visually and in real time.

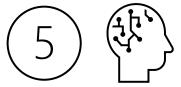


Take your time to speak and do not shout, especially if the person is wearing hearing aids. Ask questions to make sure they understand what you are saying.



Provide written instructions if you are asking the person to do

something specific. These instructions will be a guide after your meeting. Ask the person how to best talk to them so they can understand you.



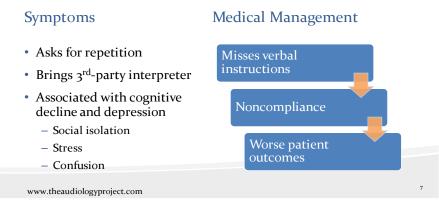
For better understanding, ensure that you are in a quiet location (no

machines running or other conversations in the background) when you are speaking. Get the attention of the person before telling them something.



North Carolina Building Our Largest Dementia (NC BOLD) Infrastructure Project

Consequences of Hearing Loss



A Confounding Factor



¹ For a valid, objective hearing screening, go to <u>www.theaudiologyproject.com/hearscreenusa</u>

Vision, Audition & Cognition (2023)

http://nebula.wsimg.com/58a83bdb9099fe1d47f1559f284e7b9a?AccessKeyI d=847BD6B27AE76DDDF701&disposition=0&alloworigin=1

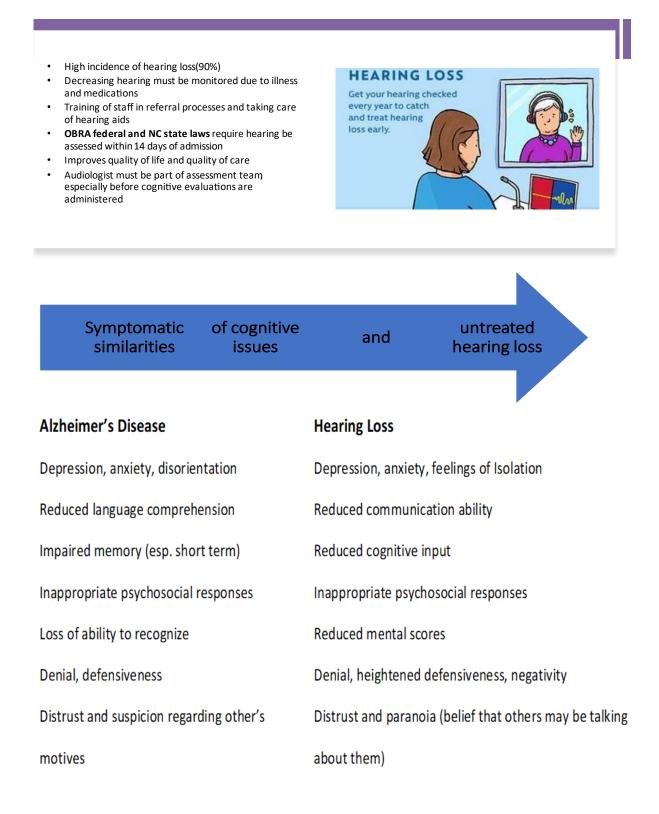
Perspectives and Review in Cognition and Audition (2023)

https://hearingreview.com/inside-hearing/blogs/january-2023-cognitionand-audition-meet-the-authors-with-editorial-highlights

Beyond the Audiogram (ASHA 2022): Whole Brain Hearing And Listeninghttp://nebula.wsimg.com/994fa6868e243b0ae198fbb98bef2e44?Ac cessKeyId=847BD6B27AE76DDDF701&disposition=0&alloworigin=1



Role of Audiology in Nursing Homes





North Carolina Building Our Largest Dementia (NC BOLD) Infrastructure Project