North Carolina Department of Health and Human Services Division of Mental Health, Developmental Disabilities, And Substance Abuse Services



NC- NC Treatment Outcomes and **Program Performance System**

NC-TOPPS Outcomes Report July 1, 2014 – June 30, 2015

Prepared by

Quality Management Section Division of Mental Health, Developmental Disabilities, and Substance Abuse Services North Carolina Department of health and Human Services 3004 Mail Services Center, Raleigh, NC 27699-3004 (919) 733-0696

ContactDMHQuality@dhhs.nc.gov





NC-TOPPS began as a pilot study funded through a 1997 federal Center for Substance Abuse Treatment (CSAT) grant. North Carolina was one of 14 States that received the CSAT grant. This initiative was a partnership between the federal government and grantees to prepare States for development of a system to monitor and evaluate substance abuse treatment services. Based on information gathered during the pilot period lasting approximately two years, the State's Division of Mental Health, Developmental Disabilities and Substance Abuse ("the Division") transitioned the pilot program into an on-going data collection, feedback and planning system. NC-TOPPS later became a statewide system for all publicly funded substance use disorder services. Assessment instruments were built on research findings and field practice. Individual assessment items were discussed and agreed upon by participating programs and State substance abuse services staff.

In the spring of 2004, the Division decided to expand the NC-TOPPS web-based data collection system into the mental health arena. A participatory, collaborative and consensus-building process, similar to the process used for substance abuse assessments, was established involving mental health providers, Local Management Entities, researchers and consumers to develop and improve measures for mental health. On July 1, 2005, NC-TOPPS became the statewide method of collecting information necessary for accountability, quality improvement and tracking outcomes for consumers of the State's substance abuse and mental health treatment services.

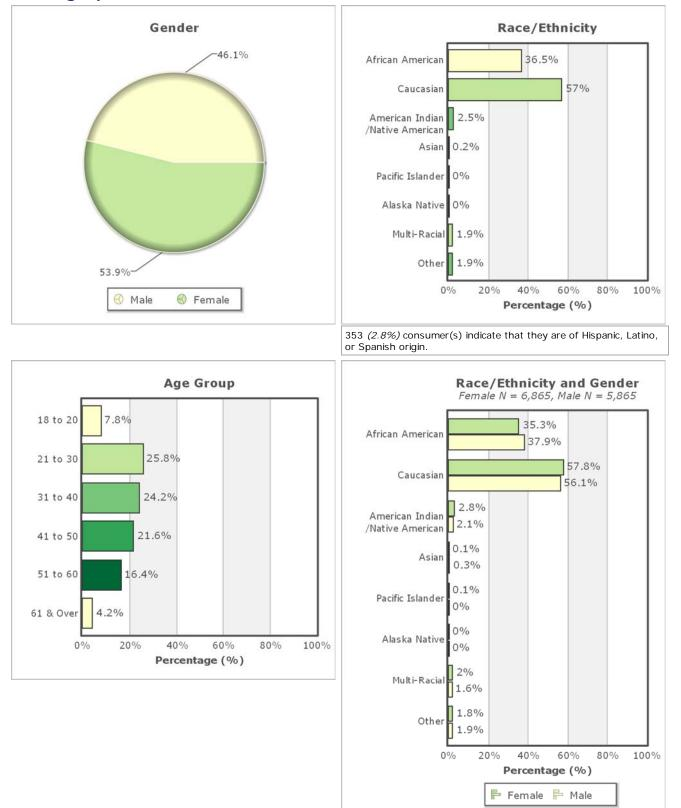
Interview information provides one method for collection of the Division's consumer functional outcomes data. Consumer functional outcomes data are the Division's source of information to monitor the impact of services. These data are also used to respond to departmental, legislative, and federal reporting requirements. NC-TOPPS accountability measures based on outcomes along with other performance measures are used for both the Community Mental Health Services Block Grant Program and the Substance Abuse Prevention and Treatment Block Grant Program reporting. In addition, the system provides data to meet SAMHSA's reporting requirements for the National Outcome Measures (NOMs) and the Treatment Episode Data System (TEDS) data as requested.

This report is comprised of six sections with demographic and outcome data for adults, adolescents and children receiving publicly-funded services for mental health conditions and/or substance use disorders from July 1, 2014 through June 30, 2015. NC-TOPPS interviews are required for 100% of consumers ages six and older who receive qualifying services from a publicly-funded source (NC-TOPPS Guidelines Version 13.0 July 2017, page 7). Qualifying services include periodic services such as psychotherapy, individual, family or group therapy; community based services; facility based day services; opioid services; residential services, and therapeutic foster care services for children. Some interview item skip patterns are tailored to specific age and disability groups, for example, items intended only for adults with substance use disorders or items designed for women with substance use disorders who are pregnant. Depending on the topic and underlying items for a given analysis, different total numbers (N) may occur among the various graphs and tables throughout the report.

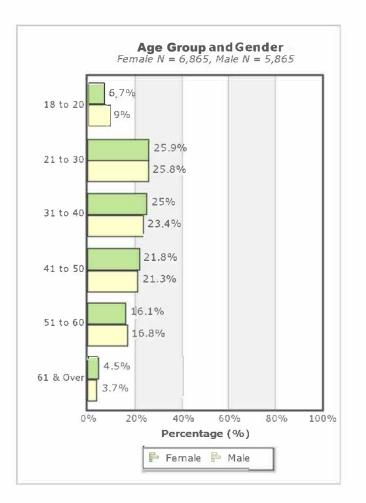
NC-TOPPS Simple Query Report

Alliance Behavioral Healthcare Cardinal Innovations CenterPoint CoastalCare Eastpointe Partners Behavioral Health Management Sandhills Smoky Mountain Trillium Health Resources Adult Mental Health Consumers Episode Completion Interviews started *Tuesday, July 01, 2014* through *Tuesday, June 30, 2015* Number of Episode Completion Interviews: 12,730

Demographics



In North Carolina, people who receive publicly-funded behavioral health services participate in NC-TOPPS interviews about their health and well-being at different stages of treatment. An Initial Interview is conducted at the beginning of an episode of care during the first or second treatment visit. As explained on page nine of the NC-TOPPS Guidelines Version 13.0 (https://nctopps.ncdmh.net/Nctopps2/docs/july2017/NC-TOPPSGuidelinesVersion13.0Jul2017.pdf), "an episode is defined as the period that begins with the initiation of services and ends with the termination of services or with a lapse in services of 60 days or more. A consumer who returns to services after a lapse begins a new episode of care." Information in this report is from initial interviews and those conducted at the end of treatment, referred to as episode of care completion interviews.

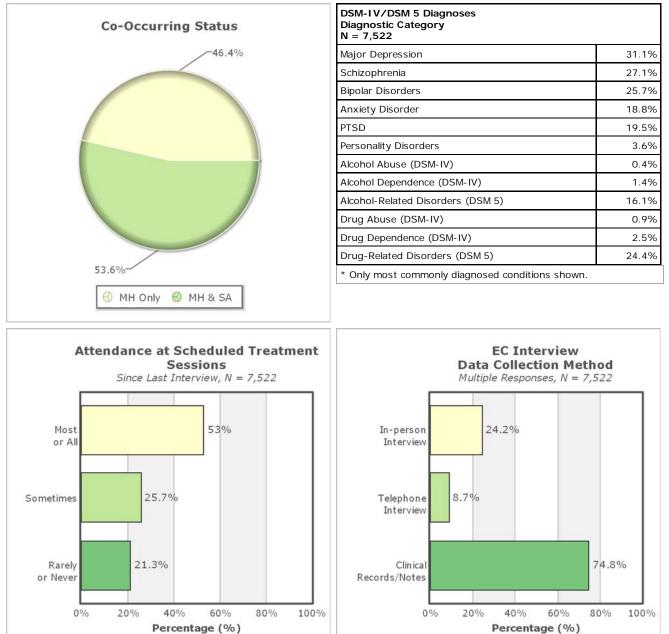


The charts above and on the previous page provide demographic information about adults with mental health conditions who received publicly-funded behavioral health services. From 7/1/2014-6/30/2015, there were 12,730 interviews conducted at the end of an episode of care with adults with mental health conditions. Because people may have had more than one episode of care during a year, they might be counted more than once.

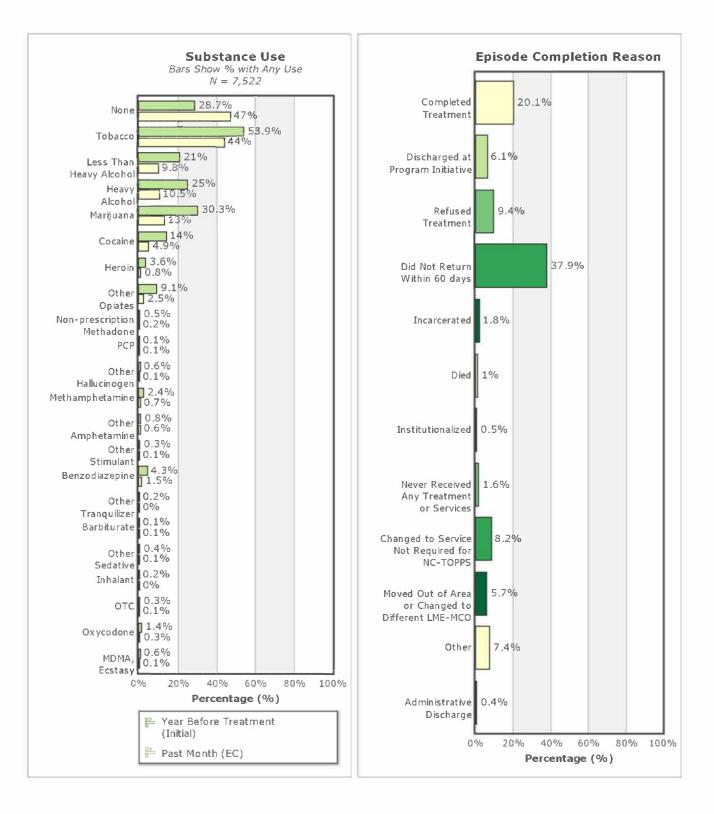
An adult with a mental health condition receiving one or more of the following publicly-funded behavioral health services will be interviewed for NC-TOPPS:

- * Assertive Community Treatment Team
- * Community Support Team
- * Ongoing Supported Employment
- * Partial Hospitalization
- * SA Medically Monitored Community Residential Treatment
- * Behavioral Health Level III Long Term Residential
- * Residential Treatment Program Type (Therapeutic Behavioral Services)
- * Group Living High

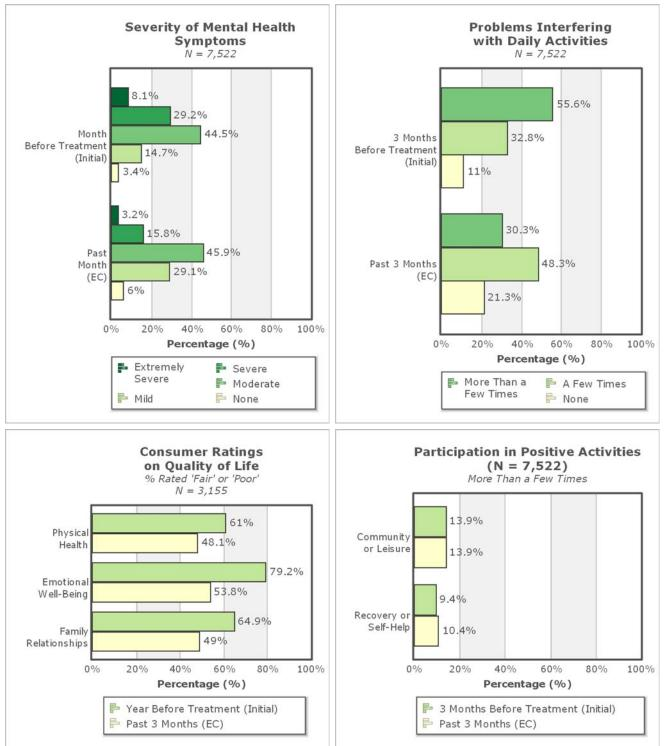
Treatment Demographics



Information on this page through page nine continues to be about adult mental health consumers with episode completion interviews conducted from 7/1/2014-6/30/2015. A person completing the item in the chart above about how data was collected (data collection method) can choose one or more of the three responses shown. The percentages within the chart are the percents of interviews in each response category for the total number of people "N", which sometimes results in a total percent greater than 100 percent.

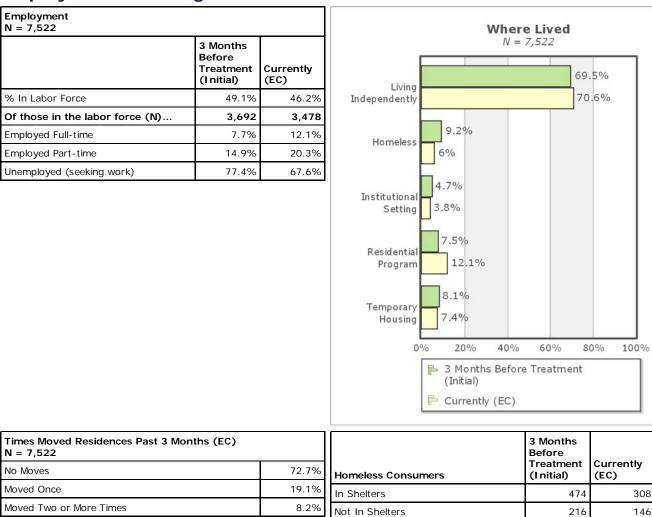


Behaviors



Family/Friends Somewhat N = 3,155	t or Very Supportive		Experienced Abuse N = 3,155		
	Expect Support (I nitial)	Received Support (EC)		3 Months Before Treatment (Initial)	Past 3 Months (EC)
Family Support	86.7%	89.3%	Physical Violence	11.5%	
			Hit/Physically Hurt Another Person	12.9%	
Justice System I nvolveme N = 7,522 1,292 (17.2%) of consumer of their EC interview.		at the time	Suicide I deation and Hurting Self N = 3,155		Since Last
Arrests				Ever (I nitial)	Interview (EC)
N = 7,522			Suicidal Attempts	42.6%	3.2%
	Month Before Treatment (Initial)	Past Month (EC)		3 Months Before Treatment (Initial)	Since Last Interview (EC)
Arrests	4.0%	3.7%	Suicidal Thoughts	43.1%	21.6%
			Tried to Hurt or Cause Self Pain	12.9%	4.4%

Psychotropic Medications at EC 5,984 (79.6%) consumer(s) have had a prescription for psychotropic medications in the past month. Of those, 4,351 (72.7%) take their medication as prescribed all or most of the time.



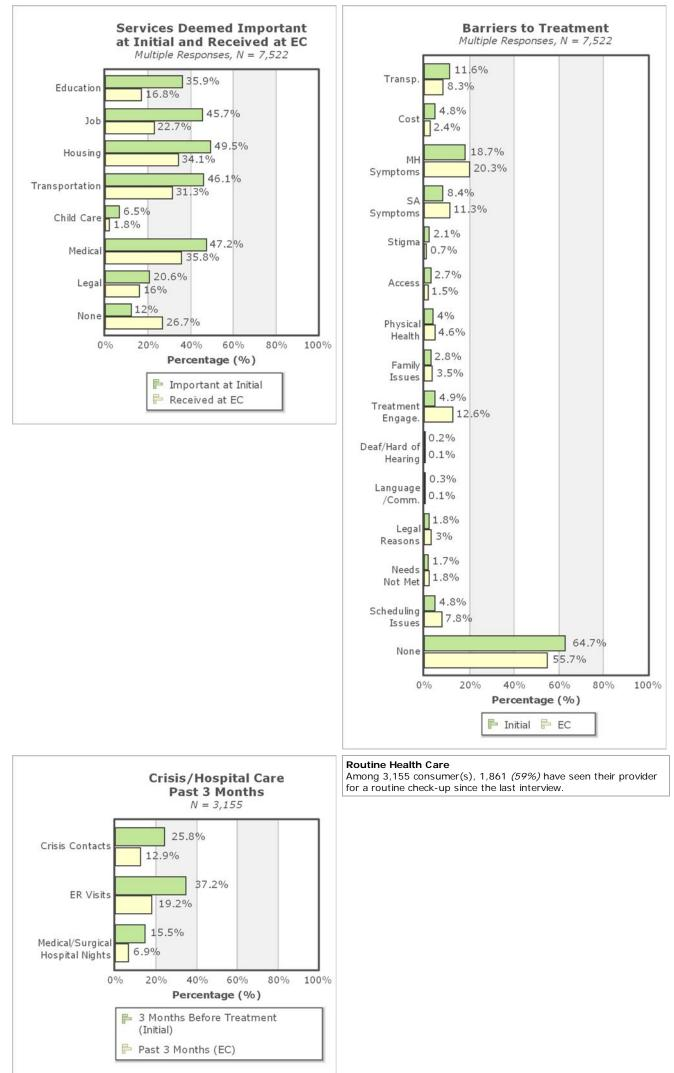
Total Homeless (N)

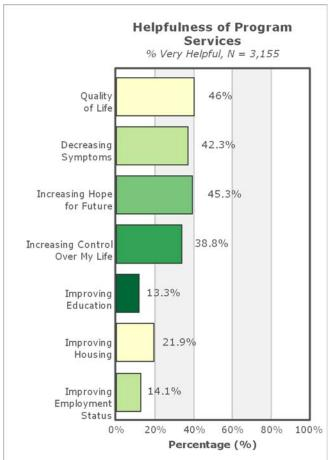
690

454

Employment/Housing

Service Needs



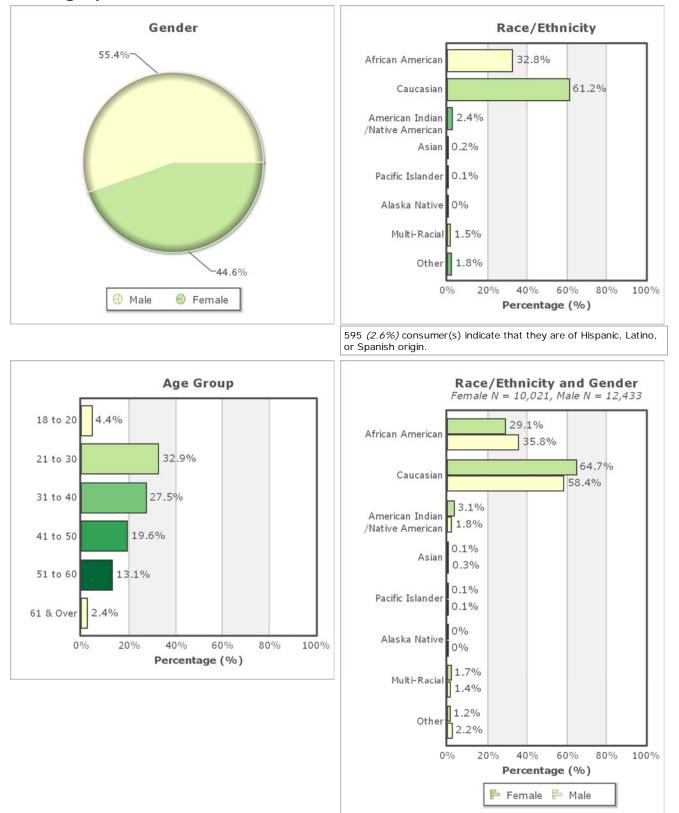


Pregnancy <i>Female N = 1,781</i>	Number
Gave Birth in Past Year	60
Currently Pregnant	33
Uncertain about Pregnancy Status	23
In First Trimester*	7
In Second Trimester*	13
In Third Trimester*	13
Referred to Prenatal Care*	30
Receiving Prenatal Care*	29
* of those who are pregnant.	

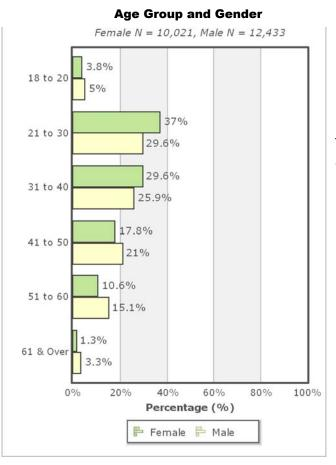
NC-TOPPS Simple Query Report

Alliance Behavioral Healthcare Cardinal Innovations CenterPoint CoastalCare Eastpointe Partners Behavioral Health Management Sandhills Smoky Mountain Trillium Health Resources Adult Substance Abuse Consumers Episode Completion Interviews started *Tuesday, July 01, 2014* through *Tuesday, June 30, 2015* Number of Episode Completion Interviews: 22,454

Demographics

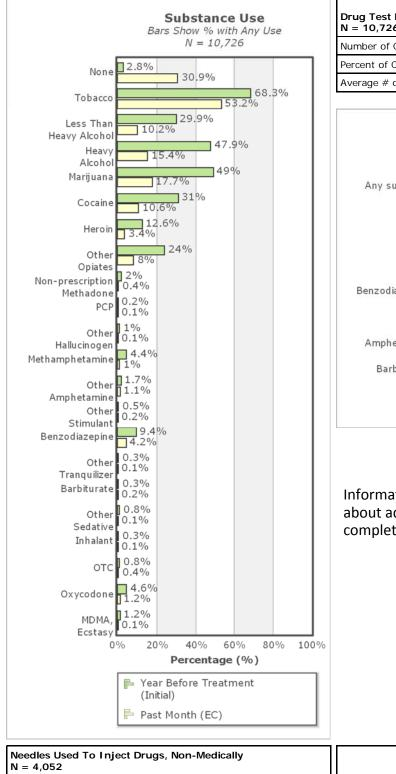


The charts above and on the next page provide demographic information about adults with substance use disorders who received publicly-funded behavioral health services. From 7/1/2014-6/30/2015, there were 22,454 interviews conducted with adults with substance use disorders at the end of an episode of care. Because people may have had more than one episode of care during a year, they might be counted more than once.

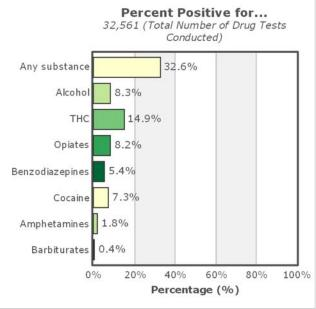


Total number of episode completion interviews with adults with a substance use disorder is 22,454.

Substance Use



Drug Test Results N = 10,726	Past 3 Months (EC)	
Number of Consumer(s) Tested	6518	
Percent of Consumer(s) Tested	60.8%	
Average # of Tests for Each Consumer Tested	5.0	

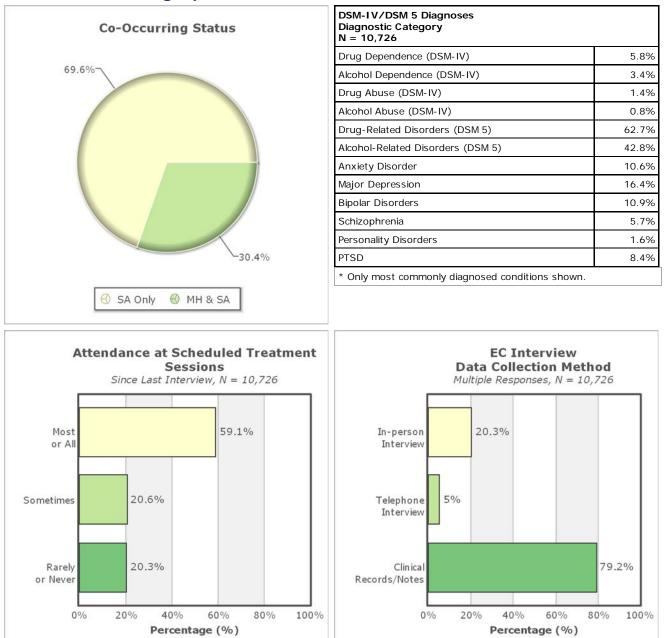


Information on this page through page 19 continues to be about adults with substance use disorders with episode completion interviews conducted from 7/1/2014-6/30/2015.

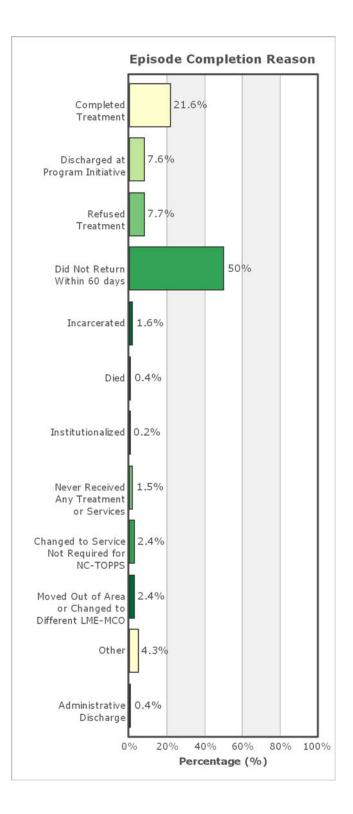
Needles Used To Inject Drugs, Non-Medically N = 4,052		
Needle Use Past 3 Months	5.6%	Special Programs
		Enrolled in Maternal
		TASC program cons

Special Programs	Number N = 10,726
Enrolled in Maternal/Pregnant Program	343
TASC program consumer	1,121
CASAWORKS consumer	130
Work First Consumer	251
Methadone Consumer	634

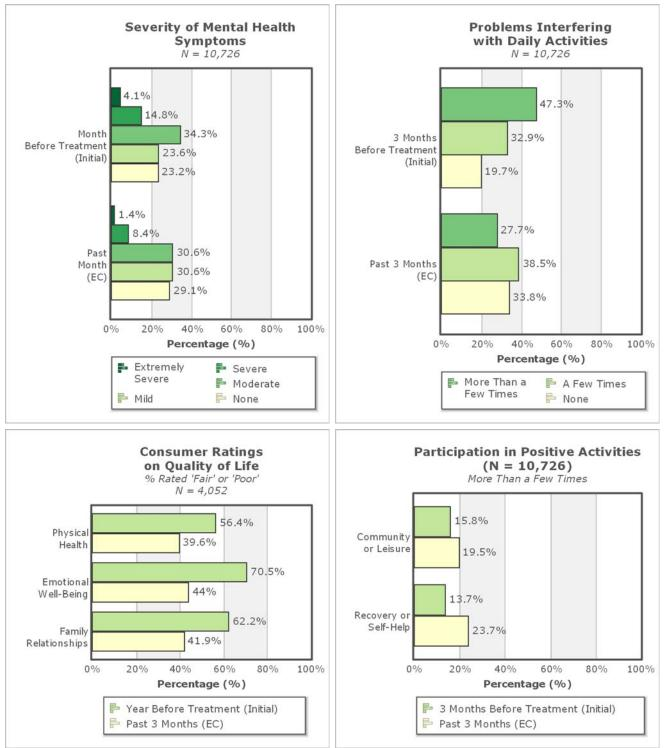
Treatment Demographics



A person completing the item in the chart above about how data was collected (data collection method) can choose one or more of the three responses shown. The percentages within the chart are the percents of interviews in each response category for the total number of people "N", which sometimes results in a total percent greater than 100 percent.

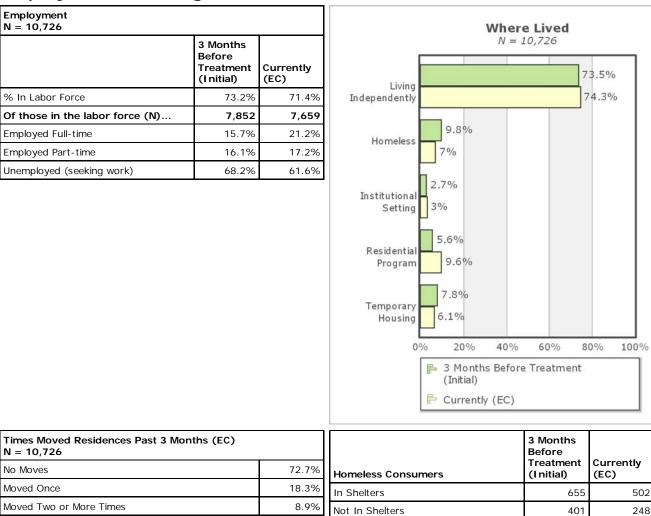


Behaviors



Family/Friends Somewhan N = 4,052	t or Very Supportive		Experienced Abuse N = 4,052		
	Expect Support (Initial)	Received Support (EC)		3 Months Before Treatment	Past 3 Months
Family Support	92.8%	93.8%		(Initial)	(EC)
			Physical Violence	12.0%	5.5%
			Hit/Physically Hurt Someone	10.1%	4.4%
Justice System I nvolveme N = 10,726 3,370 (31.4%) of consumer of their EC interview.		n at the time	Suicide I deation and Hurting Se N = 4,052	Ever	Since Last
Arrests			d	(I nitial)	(EC)
N = 10,726			Suicidal Attempts	25.6%	1.8%
	Month Before Treatment (Initial)	Past Month (EC)		3 Months Before Treatment (I nitial)	Since Last Interview (EC)
Arrests	6.6%	4.0%	Suicidal Thoughts	25.7%	6.8%
			Tried to Hurt or Cause Self Pain	7.0%	1.8%

Psychotropic Medications at EC 4,565 (42.6%) consumer(s) have had a prescription for psychotropic medications in the past month. Of those, 3,451 (75.6%) take their medication as prescribed all or most of the time.



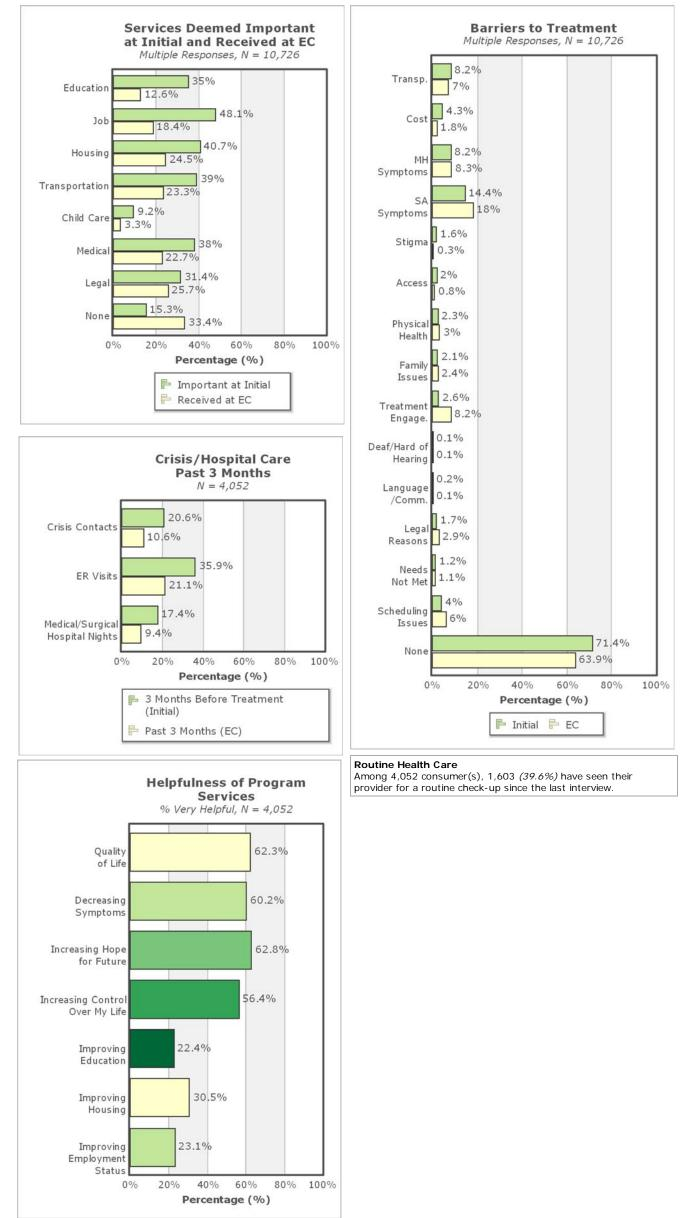
Total Homeless (N)

1056

750

Employment/Housing

Service Needs



Maternal/Perinatal **Female Substance Abuse Consumers** Several questions on the NC-TOPPS interview are asked only to female consumers. The tables and charts on this page show the results for those questions. In addition, several other charts are shown for females only. The number of female consumer(s) is 10,021 (44.6%). Pregnancy Female N = 1,785 Gave Birth in Past Y Currently Pregnant Uncertain about Pre

10,021 (44.6%).		2.8%
		None 29.4%
Pregnancy <i>Female N = 1,785</i>	Number	67.3%
Gave Birth in Past Year	97	Tobacco 53.1%
Currently Pregnant	40	
Uncertain about Pregnancy Status	29	Less Than
In First Trimester*	6	Heavy Alcohol 9.8%
In Second Trimester*	20	41.1%
In Third Trimester*	14	Heavy Alcohol 14.6%
Referred to Prenatal Care*	38	47.9%
Receiving Prenatal Care*	37	Marijuana 18.3%
* of those who are pregnant.		18.5%
		Cocaine 10.9%
		0% 20% 40% 60% 80% Percentage (%)
		Past 12 Months (Initial)

Female Substance Use N = 4,738 Bars Show % with Any Use

100%

6.2%

5.5%

			_
Of the 4,738 female consumer(s), 2,538 (53.6%) have children		DSS Involvement Since Last Interview Among Females with Children Under 18 N = 2,538	
		Investigated by DSS for Child Abuse/Neglect	8.4%
Sexual Risk Activity Among Females Participation in any one or more of these activities: (a) had sex with		Females Forced or Pressured to Do Sexual Acts N = 1,785	
someone who was not your spouse or primary partner, knowingly had sex with someone who injected drugs, or gave, or received sex for drugs.		In Past 3 Months	2.8%
N = 1,785		Females Experienced Abuse	
In Past 3 Months	5.7%	Past 3 Months N = 1,785	

Physical Violence

Hit/Physically Hurt Another Person

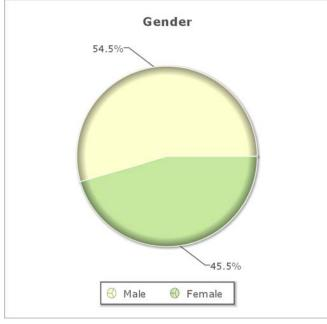
Suicide I deation and Hurting Self, Since Last I nterview Among Females (N = 1,785)	
Suicidal Attempts	1.7%
Suicidal Thoughts	7.2%
Tried to Hurt or Cause Self Pain	2.2%

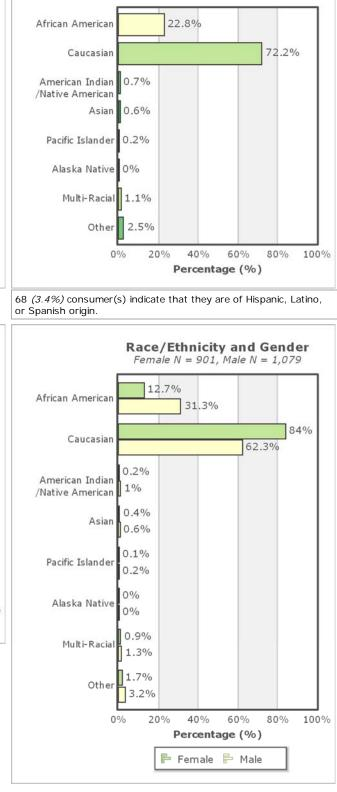
NC-TOPPS Simple Query Report

BAART Community Health Care - 705 South Mangum Street, Durham (Alliance Behavioral Healthcare) Johnston Recovery Services - 1699 Old US Highway 70 West, Clayton (Alliance Behavioral Healthcare) McLeod Center - 2208 West Roosevelt Blvd, Monroe (Alliance Behavioral Healthcare) Alcohol and Drug Services - Greensboro - 301 East Washington Street, Suite 101, Greensboro (Cardinal Innovations) Alcohol and Drug Services - High Point - 119 Chestnut Drive, High Point (Cardinal Innovations) BAART Community Health Care - 705 South Mangum Street, Durham (Cardinal Innovations) Charlotte Metro Treatment Center - 3315 WIIkinson Blvd, Charlotte (Cardinal Innovations) Chatham Recovery - 1758 East 11th Street, Suite E, Siler City (Cardinal Innovations) Crossroads Treatment Center - 703A West Third Avenue, Red Springs (Cardinal Innovations) McLeod Center - 1170 Fairgrove Church Road, Hickory (Cardinal Innovations) McLeod Center - 2208 West Roosevelt Blvd, Monroe (Cardinal Innovations) McLeod Center - 300 Copperfield Blvd, Suite 105, Concord (Cardinal Innovations) McLeod Center - 515 Clanton Road, Charlotte (Cardinal Innovations) McLeod Center - 636 Signal Hill Drive Extension, Statesville (Cardinal Innovations) Vance Recovery - 510 Dabney Drive, Suite B, Henderson (Cardinal Innovations) Addiction Recovery Care Association - 1931 Union Cross Road, Winston-Salem (CenterPoint) Alcohol and Drug Services - Greensboro - 301 East Washington Street, Suite 101, Greensboro (CenterPoint) McLeod Center - 1170 Fairgrove Church Road, Hickory (CenterPoint) McLeod Center - 2208 West Roosevelt Blvd, Monroe (CenterPoint) McLeod Center - 300 Copperfield Blvd, Suite 105, Concord (CenterPoint) McLeod Center - 515 Clanton Road, Charlotte (CenterPoint) McLeod Center - 636 Signal Hill Drive Extension, Statesville (CenterPoint) Johnston Recovery Services - 1699 Old US Highway 70 West, Clayton (Eastpointe) Addiction Recovery Medical Services (ARMS) - 536 Signal Hill Drive Ext., Statesville (Partners Behavioral Health Management) McLeod Center - 117 West Medical Court, Marion (Partners Behavioral Health Management) McLeod Center - 1170 Fairgrove Church Road, Hickory (Partners Behavioral Health Management) McLeod Center - 150 Den Mac Drive, Boone (Partners Behavioral Health Management) McLeod Center - 515 Clanton Road, Charlotte (Partners Behavioral Health Management) McLeod Center - 549 Cox Road, Gastonia (Partners Behavioral Health Management) McLeod Center - 636 Signal Hill Drive Extension, Statesville (Partners Behavioral Health Management) McLeod Center-Lenoir - 222 Morganton Blvd SW, Lenoir (Partners Behavioral Health Management) Alcohol and Drug Services - Asheboro - 842 East Pritchard Street, Asheboro (Sandhills) Alcohol and Drug Services - Greensboro - 301 East Washington Street, Suite 101, Greensboro (Sandhills) McLeod Center - 1170 Fairgrove Church Road, Hickory (Sandhills) McLeod Center - 150 Den Mac Drive, Boone (Sandhills) McLeod Center - 2208 West Roosevelt Blvd, Monroe (Sandhills) McLeod Center - 300 Copperfield Blvd, Suite 105, Concord (Sandhills) McLeod Center - 515 Clanton Road, Charlotte (Sandhills) McLeod Center - 549 Cox Road, Gastonia (Sandhills) McLeod Center - 636 Signal Hill Drive Extension, Statesville (Sandhills) McLeod Center-Lenoir - 222 Morganton Blvd SW, Lenoir (Sandhills) Addiction Recovery Medical Services (ARMS) - 536 Signal Hill Drive Ext., Statesville (Smoky Mountain) McLeod Center - 117 West Medical Court, Marion (Smoky Mountain) McLeod Center - 1170 Fairgrove Church Road, Hickory (Smoky Mountain) McLeod Center - 150 Den Mac Drive, Boone (Smoky Mountain) McLeod Center - 515 Clanton Road, Charlotte (Smoky Mountain) McLeod Center - 636 Signal Hill Drive Extension, Statesville (Smoky Mountain) McLeod Center-Lenoir - 222 Morganton Blvd SW, Lenoir (Smoky Mountain) Crossroads Treatment Center - 703A West Third Avenue, Red Springs (Trillium Health Resources) McLeod Center - 1170 Fairgrove Church Road, Hickory (Trillium Health Resources) McLeod Center - 150 Den Mac Drive, Boone (Trillium Health Resources) McLeod Center - 300 Copperfield Blvd, Suite 105, Concord (Trillium Health Resources) McLeod Center - 515 Clanton Road, Charlotte (Trillium Health Resources) Adult Substance Abuse Consumers Episode Completion Interviews started Tuesday, July 01, 2014 through Tuesday, June 30, 2015 Number of Episode Completion Interviews: 1,980

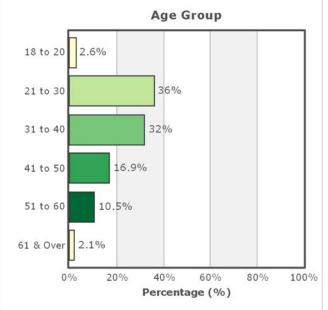
Demographics

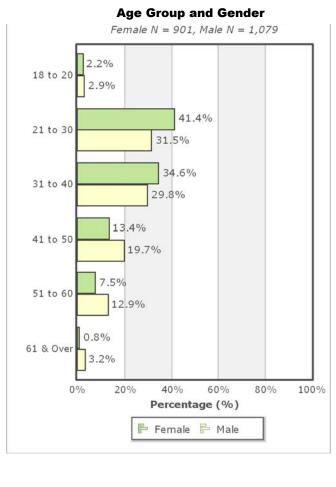
The next charts provide information about adults with substance use disorders who received services from one of the opioid treatment programs shown above.





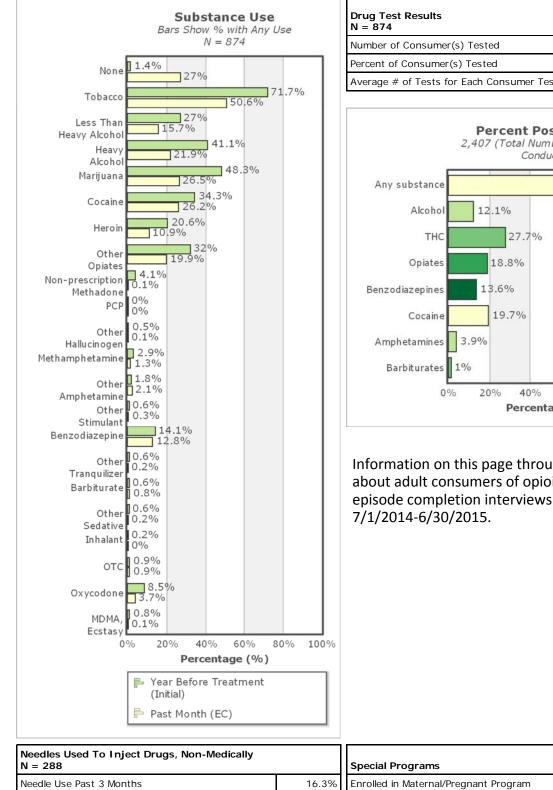
Race/Ethnicity



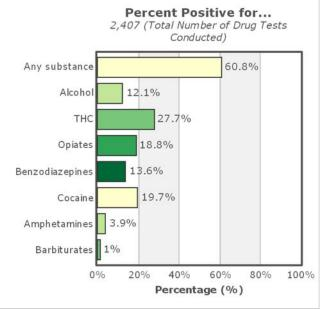


The charts above and on the next page provide demographic information about adults with substance use disorders who received services from opioid treatment programs in North Carolina. From 7/1/2014-6/30/2015, there were 1,980 interviews conducted at the end of an episode of care with adult consumers of services from opioid treatment programs. Because people may have had more than one episode of care during a year, they might be counted more than once.

Substance Use



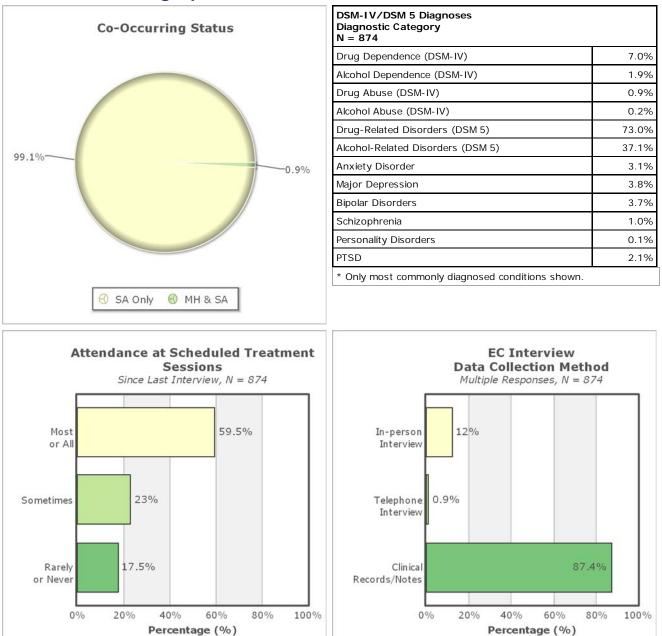
Drug Test Results N = 874	Past 3 Months (EC)	
Number of Consumer(s) Tested	636	
Percent of Consumer(s) Tested	72.8%	
Average # of Tests for Each Consumer Tested	3.8	



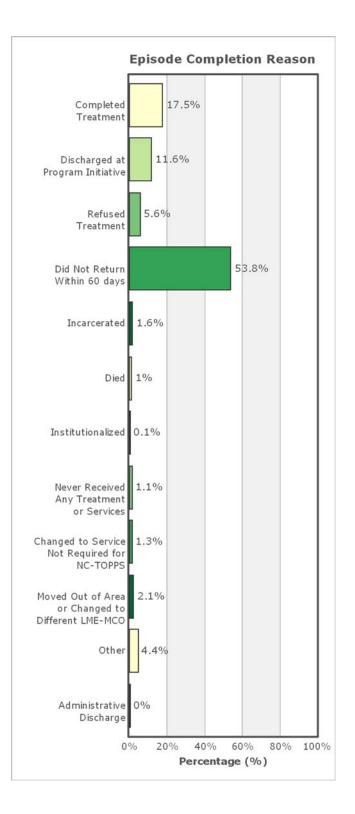
Information on this page through page 29 continues to be about adult consumers of opioid treatment programs with episode completion interviews conducted from

Special Programs	Number N = 874
Enrolled in Maternal/Pregnant Program	6
TASC program consumer	201
CASAWORKS consumer	3
Work First Consumer	8
Methadone Consumer	226

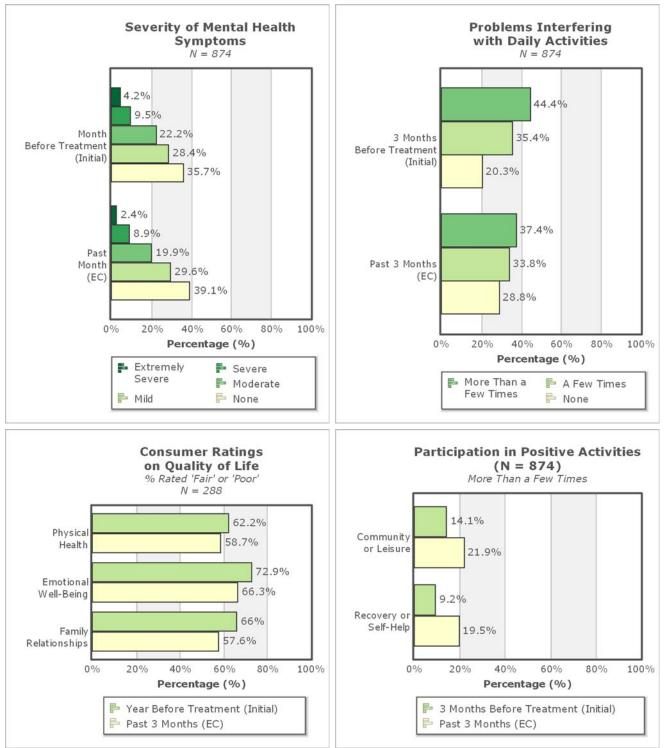
Treatment Demographics



A person completing the item in the chart above about how data was collected (data collection method) can choose one or more of the three responses shown. The percentages within the chart are the percents of interviews in each response category for the total number of people "N", which sometimes results in a total percent greater than 100 percent.

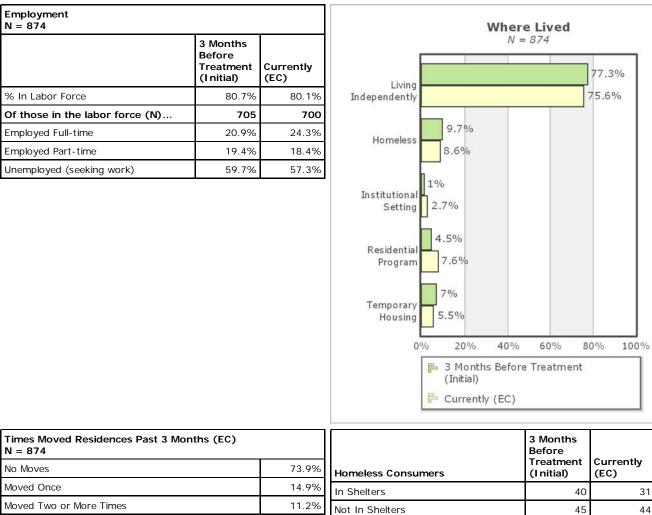


Behaviors



Family/Friends Somewhat N = 288	or Very Supportive		Experienced Abuse N = 288		
	Expect Support (I nitial)	Received Support (EC)			Past 3 Months
Family Support	91.3%	89.6%		(Initial)	(EC)
			Physical Violence	12.2%	11.1%
			Hit/Physically Hurt Someone	8.3%	6.3%
Justice System I nvolvemen N = 874 321 (<i>36.7%</i>) of consumer(s) their EC interview.		at the time of	Suicide I deation and Hurting Se N = 288	Ever	Since Last
Arrests				(I nitial)	Interview (EC)
N = 874			Suicidal Attempts	20.1%	2.1%
	Month Before Treatment (Initial)	Past Month (EC)		3 Months Before Treatment (I nitial)	Since Last Interview (EC)
Arrests	5.9%	5.0%	Suicidal Thoughts	22.2%	4.5%

Psychotropic Medications at EC 161 (18.4%) consumer(s) have had a prescription for psychotropic medications in the past month. Of those, 112 (69.6%) take their medication as prescribed all or most of the time.



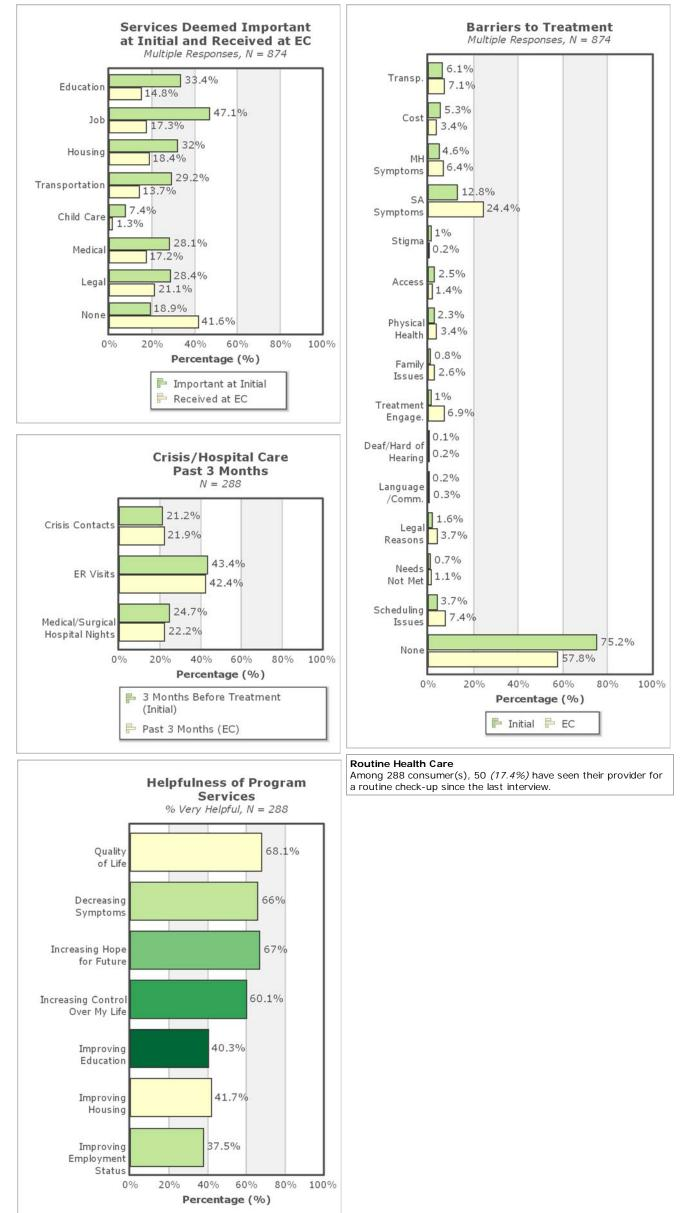
Total Homeless (N)

85

75

Employment/Housing

Service Needs



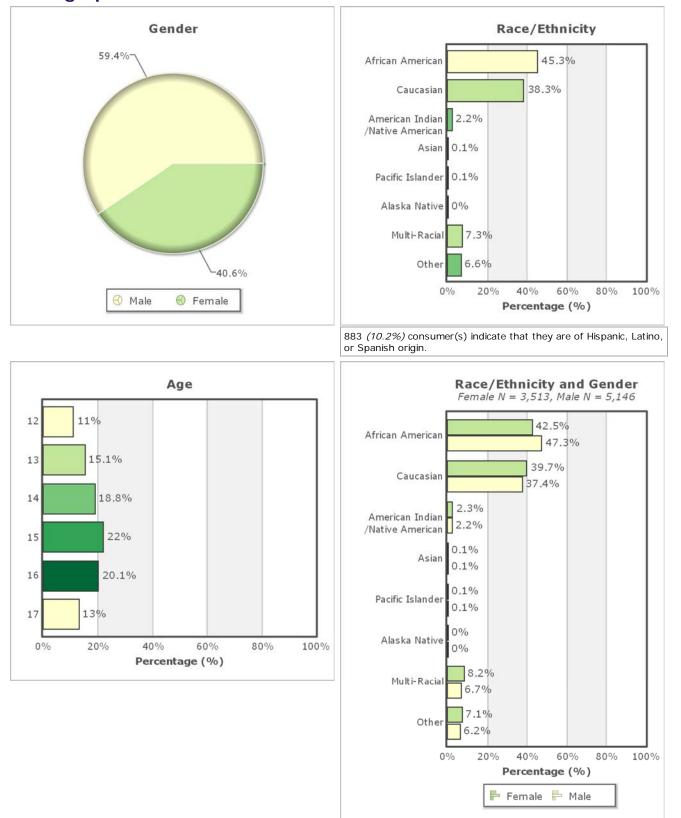
Maternal/Perinatal Female Substance Abuse Consumers Several guestions on the NC-TOPPS interview are asked only to **Female Substance Use** female consumers. The tables and charts on this page show the N = 317 Bars Show % with Any Use results for those questions. In addition, several other charts are shown for females only. The number of female consumer(s) is 901 (45.5%). 1.9% None 27.4% Pregnancy Female N = 101 Number 71% Gave Birth in Past Year Tobacco 3 48.9% 2 Currently Pregnant 22.7% 3 Uncertain about Pregnancy Status Less Than 11.4% Heavy Alcohol 1 In First Trimester* 1 In Second Trimester* 30.3% Heavy 0 In Third Trimester* 14.5% Alcoho 2 Referred to Prenatal Care* 40.1% 2 Receiving Prenatal Care* Marijuana 23.3% * of those who are pregnant. 34.7% Cocaine 24.6% 0% 20% 40% 60% 80% 100% Percentage (%) 🖹 Past 12 Months (Initial) Past Month (EC) Females with Children Under 18 Of the 317 female consumer(s), 168 *(53%)* have children under the DSS Involvement Since Last Interview Among Females with Children Under 18 N = 168age of 18. Investigated by DSS for Child Abuse/Neglect 12.5% Sexual Risk Activity Among Females Females Forced or Pressured to Do Sexual Acts Participation in any one or more of these activities: (a) had sex with N = 101 someone who was not your spouse or primary partner, (b) knowingly had sex with someone who injected drugs, or (c) traded, In Past 3 Months 5.0% gave, or received sex for drugs. N = 101 Females Experienced Abuse Past 3 Months 13.9% In Past 3 Months N = 101 Physical Violence 15.8% Hit/Physically Hurt Another Person 5.9%

Suicide I deation and Hurting Self, Since Last Interview Among Females (N = 101)	
Suicidal Attempts	2.0%
Suicidal Thoughts	3.0%
Tried to Hurt or Cause Self Pain	0.0%

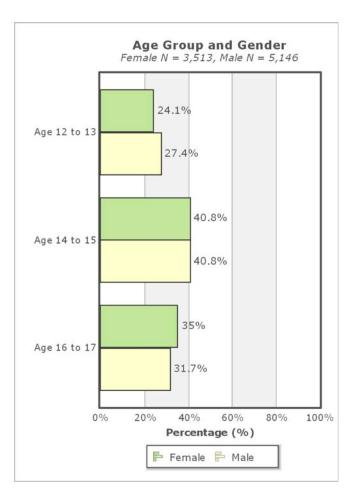
NC-TOPPS Simple Query Report

Alliance Behavioral Healthcare Cardinal Innovations CenterPoint CoastalCare Eastpointe Partners Behavioral Health Management Sandhills Smoky Mountain Trillium Health Resources Adolescent Mental Health Consumers Episode Completion Interviews started *Tuesday, July 01, 2014* through *Tuesday, June 30, 2015* Number of Episode Completion Interviews: 8,659

Demographics

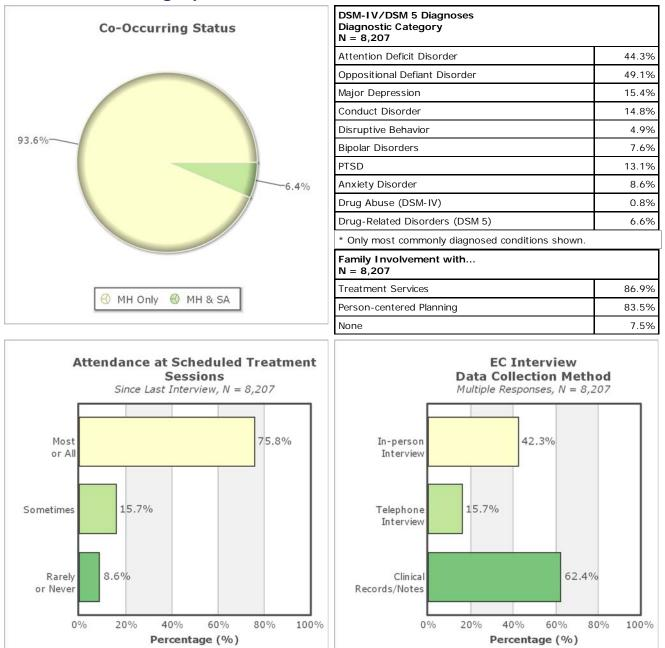


The charts above and on the next page provide demographic information about adolescents ages 12-17 with mental health conditions who received publicly-funded behavioral health services. From 7/1/2014-6/30/2015, there were 8,659 interviews conducted at the end of an episode of care with adolescents with mental health conditions. Because some may have had more than one episode of care during a year, they might be counted more than once.

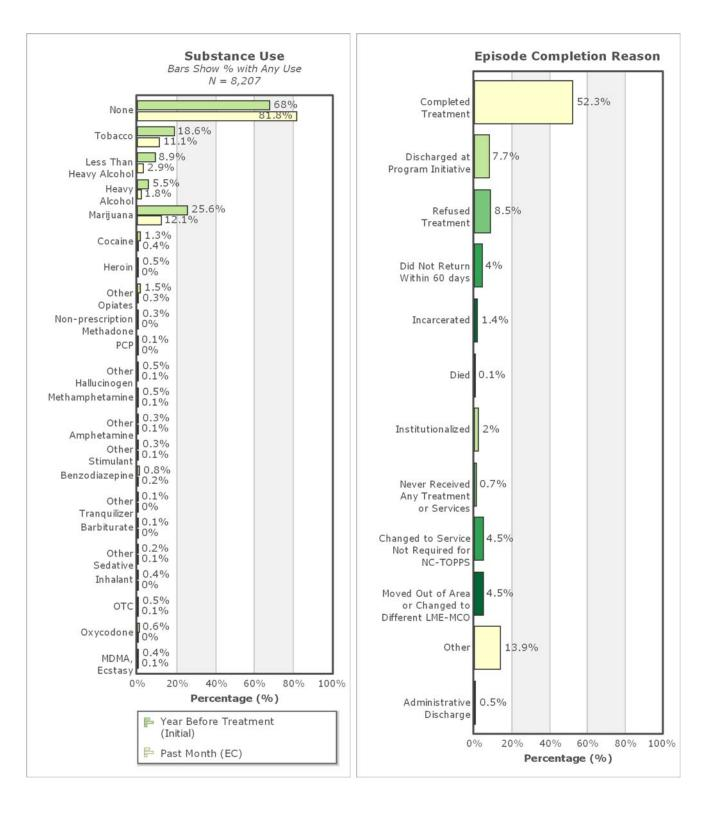


Total number of episode completion interviews with adolescents with mental health conditions who received publicly-funded behavioral health services is 8,659.

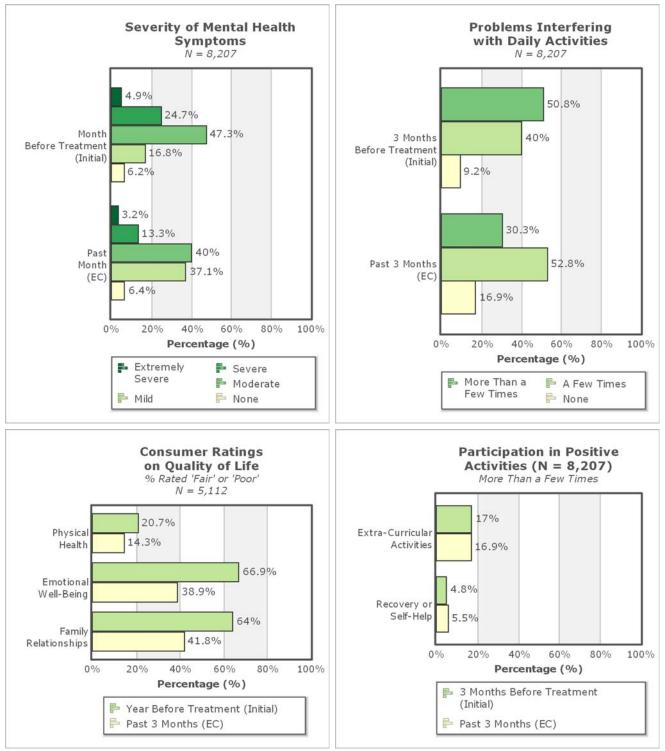
Treatment Demographics



Information on this page through page 39 continues to be about adolescent mental health consumers with episode completion interviews conducted from 7/1/2016-6/30/2017. A person completing the item in the chart above about how data was collected (data collection method) can choose one or more of the three responses shown. The percentages within the chart are the percents of interviews in each response category for the total number of people "N", which sometimes results in a total percent greater than 100 percent.



Behaviors

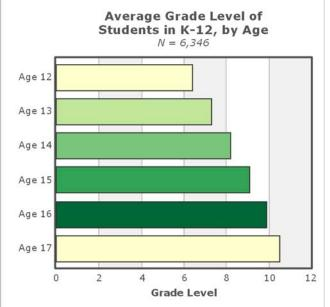


Support for Recovery N = 5,112			Experienced Abuse N = 5,112		
Have Positive Adult Role Model(s) 97.2%			3 Months Before Treatment	Past 3 Months	
Have Supportive Family or Friends 96.5%			(Initial)	(EC)	
			Physical Violence Experienced	29.9%	19.0%
			Hit/Physically Hurt Another Person	48.1%	29.3%
Justice System I nvolvement N = 8,207			Family/Friends Somewhat or Very Son N = 5,112	upportive	
2,369 (28.9%) of consumer(s) were und of their EC interview.	ler supervisior	n at the time		Expect Support (Initial)	Received Support (EC)
N = 8,207			Family Support	91.1%	96.5%
	Month Before Treatment (I nitial)	Past Month (EC)		1	I
Arrests	6.2%	5.4%			
Suicide I deation and Hurting Self $N = 5,112$			Psychotropic Medications at EC 5,222 (63.6%) consumer(s) have had a prescription for		
	Ever (I nitial)	Since Last Interview (EC)	psychotropic medications in the past mo (77.2%) take their medication as prescri		
Suicidal Attempts	19.1%	3.6%			
	3 Months Before Treatment (I nitial)	Since Last Interview (EC)			
Suicidal Thoughts	25.1%	10.6%			
Tried to Hurt or Cause Self Pain	19.2%	8.0%			

Education

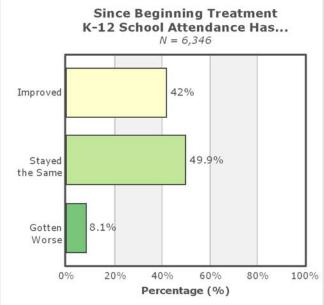
Enrollment in Academic Programs N = 8,207		
	Initial Interview	EC Interview
Enrolled in Any Academic Program	93.3%	92.3%
Not Enrolled in Any Academic Program	6.7%	7.7%

Of Those Enrolled in Academic Programs Note: Multiple Responses				
Enrolled in	l nitial I nterview	EC Interview		
N	7,659	7,579		
Academic Schools (K-12)	83.1%	83.8%		
Alternative Learning Program (ALP)	15.1%	13.7%		
Technical or Vocational School	0.1%	0.2%		
GED or Adult Literacy	0.5%	0.7%		
College	0.3%	0.1%		
Other Academic Program	2.4%	2.9%		

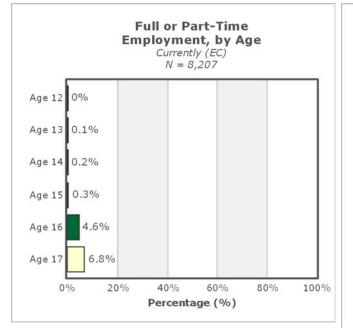


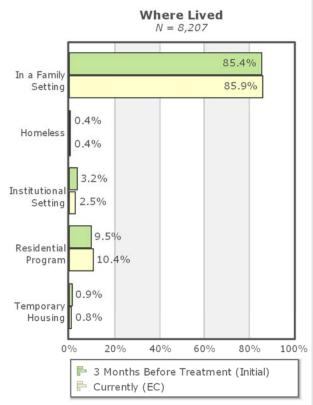
Students in K-12 Who Received Mostly A's, B's, and C's at Most Recent Grading Period			K-12 School Suspensio	on and Expulsion 3 M Bef
Of Those in K-12	I nitial I nterview	EC Interview		Tre (In
N	6,363	6,349	N	
Received Mostly A's, B's, and C's	66.2%	75.0%	Suspension	
	-		Expulsion	

/iew		3 Months Before Treatment (I nitial)	Currently (EC)
6,349	Ν	6,363	6,349
/5.0%	Suspension	35.8%	24.5%
	Expulsion	3.0%	1.6%



Employment/Housing



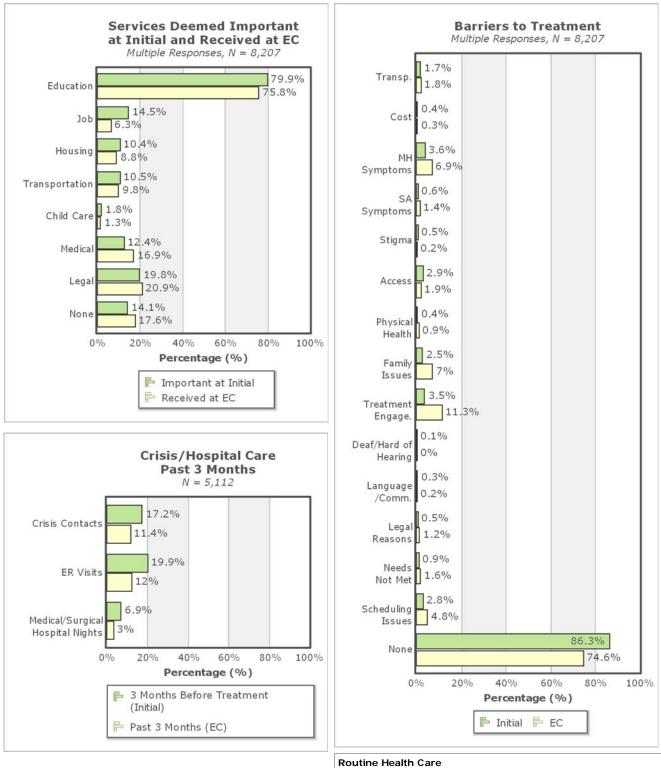


Times Moved Residences Past 3 Months (EC) N = 8,207			
No Moves	76.8%		
Moved Once	18.1%		
Moved Two or More Times	5.1%		

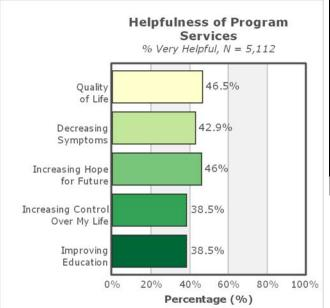
Number Living in Special Circumstances				
Where Lived Most of Time	3 Months Before Treatment (I nitial)	Currently (EC)		
Homeless Sheltered	32	20		
Homeless Unsheltered	4	16		
Therapeutic Foster Home	145	135		
Level III Group Home	262	285		
Level IV Group Home	90	62		
State Residential Treatment Center	106	128		
SA Residential Treatment Center	16	25		
Other	163	222		
Total Living in Special Circumstances	818	893		
Of the Total, Number in Home Community	245	250		
Homeless Nights, Currently (EC)	•			

Among 5,112 consumer(s), 93 (1.8%) consumer(s) reported night(s) homeless.

Service Needs



Among 5,112 consumer(s), 2,705 (52.9%) have seen their provider for a routine check-up since the last interview.



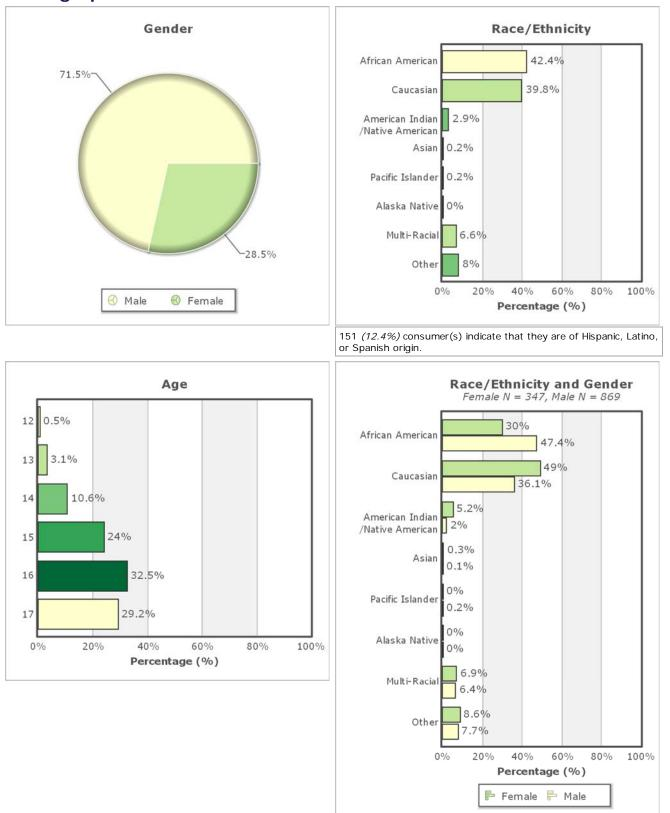
Pregnancy <i>Female N = 2,121</i>	Number
Gave Birth in Past Year	22
Currently Pregnant	34
Uncertain about Pregnancy Status	29
In First Trimester*	14
In Second Trimester*	15
In Third Trimester*	5
Referred to Prenatal Care*	34
Receiving Prenatal Care*	34
* of those who are pregnant.	

NC-TOPPS Simple Query Report

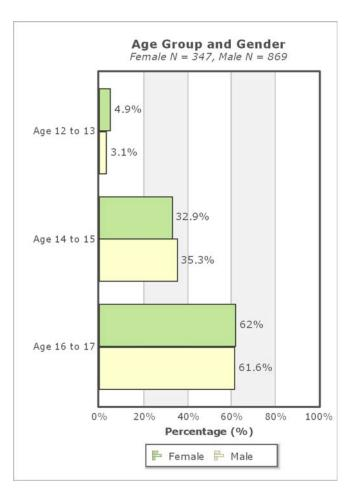
Number of Episode Completion Interviews: 1,216

Alliance Behavioral Healthcare Cardinal Innovations CenterPoint CoastalCare Eastpointe Partners Behavioral Health Management Sandhills Smoky Mountain Trillium Health Resources Adolescent Substance Abuse Consumers Episode Completion Interviews started *Tuesday, July 01, 2014* through *Tuesday, June 30, 2015*



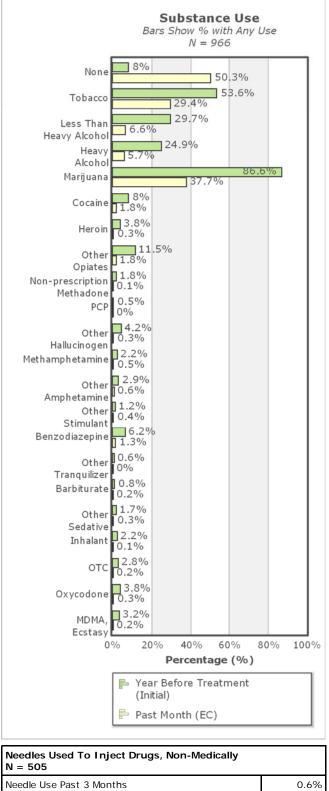


The charts above and on the next page provide demographic information about adolescents ages 12-17 with substance use disorders who received publicly-funded behavioral health services. From 7/1/2014-6/30/2015, there were 1,216 interviews conducted at the end of an episode of care with adolescents with substance use disorders. Because some may have had more than one episode of care during a year, they might be counted more than once.

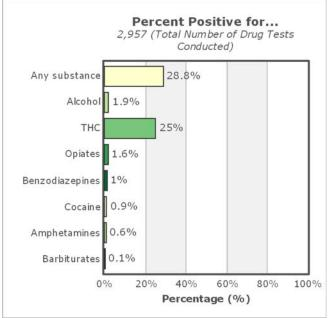


Total number of episode completion interviews with adolescents with substance use disorders who received publicly-funded behavioral health services is 1,216.

Substance Use

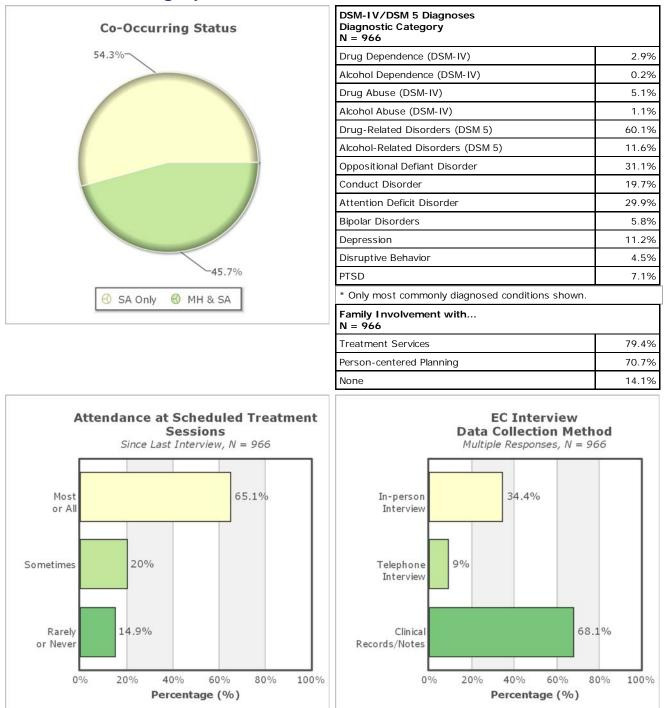


Drug Test Results N = 966	Past 3 Months (EC)
Number of Consumer(s) Tested	553
Percent of Consumer(s) Tested	57.2%
Average # of Tests for Each Consumer Tested	5.3

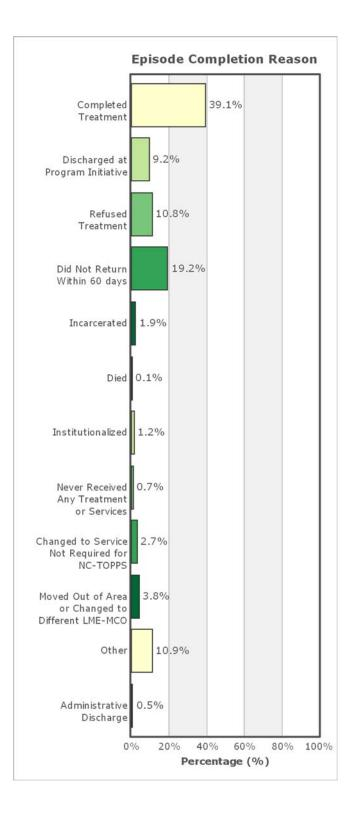


Information on this page through page 50 continues to be about adolescents with substance use disorders whose episode completion interviews were conducted from 7/1/2014-6/30/2015. A person completing items in some charts on this page can choose one or more of the responses shown. The percentages within charts are the percents of interviews in each response category for the total number of people "N", which sometimes results in a total percent greater than 100 percent.

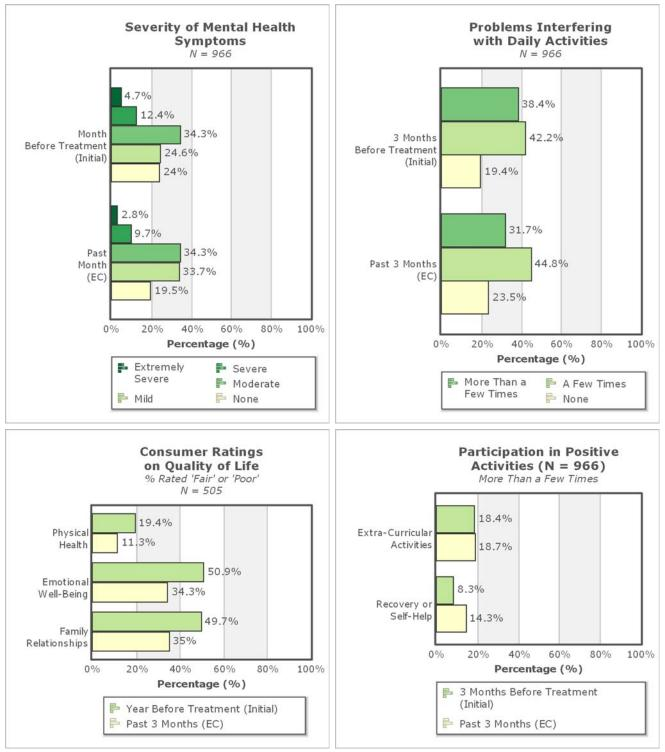
Treatment Demographics



A person completing the item in the chart above about how data was collected (data collection method) can choose one or more of the three responses shown. The percentages within the chart are the percents of interviews in each response category for the total number of people "N", which sometimes results in a total percent greater than 100 percent.



Behaviors



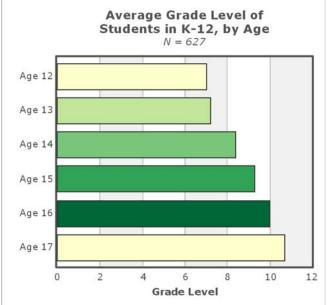
Support for Recovery N = 505			Experienced Abuse N = 505		
Have Positive Adult Role Model(s)		96.8%		3 Months Before Treatment	Past 3 Months
Have Supportive Family or Friends		97.4%		(I nitial)	(EC)
		77.470	Physical Violence Experienced	25.7%	14.7%
			Hit/Physically Hurt Another Person	33.9%	19.4%
Justice System I nvolvement N = 966 585 (60.6%) of consumer(s) were unit their EC interview.	der supervision a	at the time of	Suicide I deation and Hurting Self N = 505	Ever	Since Last
Arrests			1	(I nitial)	Interview (EC)
N = 966			Suicidal Attempts	19.0%	2.8%
	Month Before Treatment (I nitial)	Past Month (EC)		3 Months Before Treatment (Initial)	Since Last Interview (EC)
Arrests	14.3%	8.9%	Suicidal Thoughts	16.2%	7.3%
			Tried to Hurt or Cause Self Pain	10.3%	6.7%

Psychotropic Medications at EC 392 (40.6%) consumer(s) have had a prescription for psychotropic medications in the past month. Of those, 281 (71.7%) take their medication as prescribed all or most of the time.

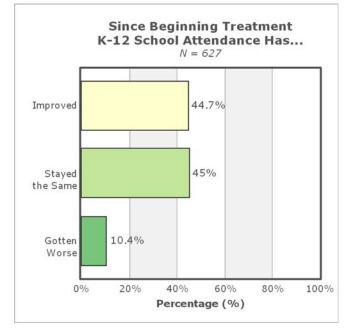
Education

Enrollment in Academic Programs N = 966		
	Initial Interview	EC Interview
Enrolled in Any Academic Program	91.2%	88.3%
Not Enrolled in Any Academic Program	8.8%	11.7%

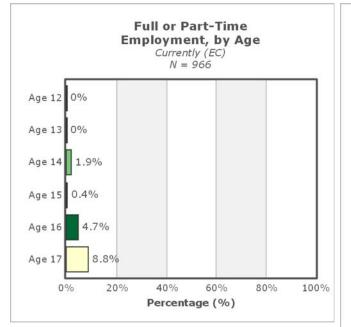
Of Those Enrolled in Academic Programs Note: Multiple Responses				
Enrolled in	I nitial I nterview	EC Interview		
N	881	853		
Academic Schools (K-12)	74.5%	73.5%		
Alternative Learning Program (ALP)	18.8%	18.3%		
Technical or Vocational School	0.2%	0.0%		
GED or Adult Literacy	2.4%	3.5%		
College	0.7%	0.4%		
Other Academic Program	4.4%	5.2%		

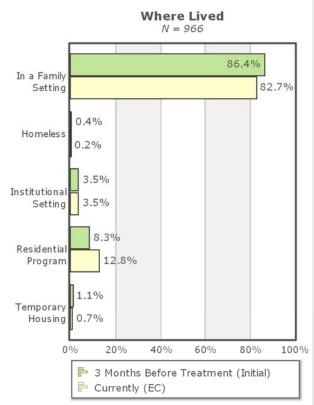


Students in K-12 Who Received		K-12 School Suspension and Expulsion			
Mostly A's, B's, and C's at Most Recent Grading Period				3 Months Before	
Of Those in K-12	l nitial I nterview	EC Interview		Treatment (Initial)	Currently (EC)
N	656	627	Ν	656	627
Received Mostly A's, B's, and C's	65.2%	73.0%	Suspension	48.2%	25.5%
			Expulsion	3.8%	2.7%



Employment/Housing



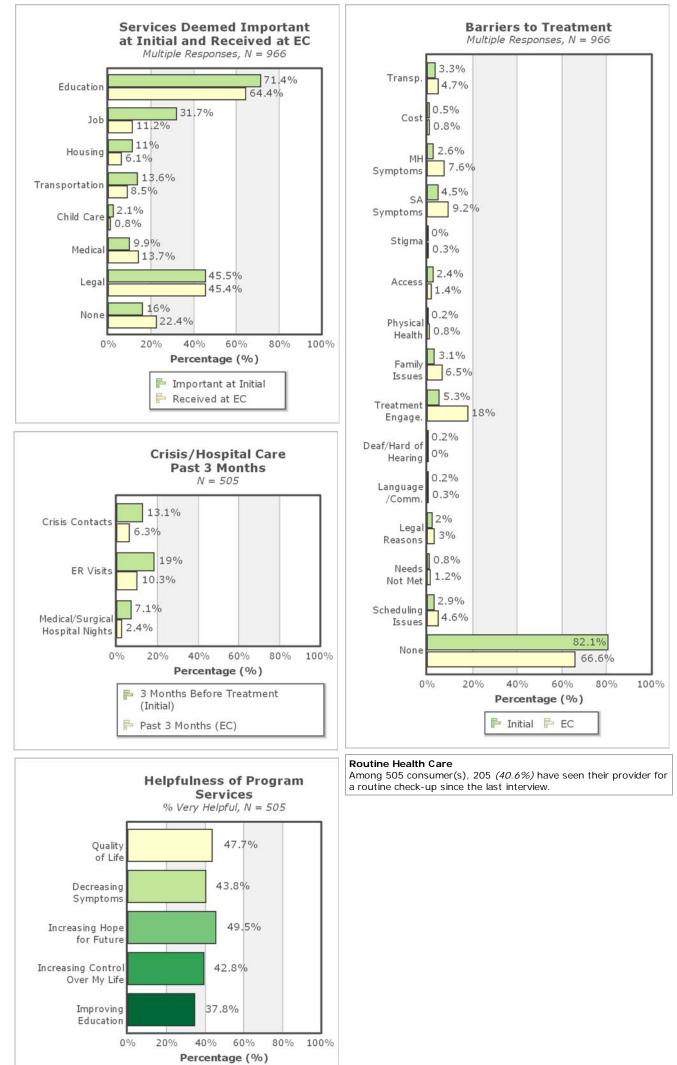


Times Moved Residences Past 3 Months (EC) N = 966		
No Moves	81.2%	
Moved Once	15.2%	
Moved Two or More Times	3.6%	

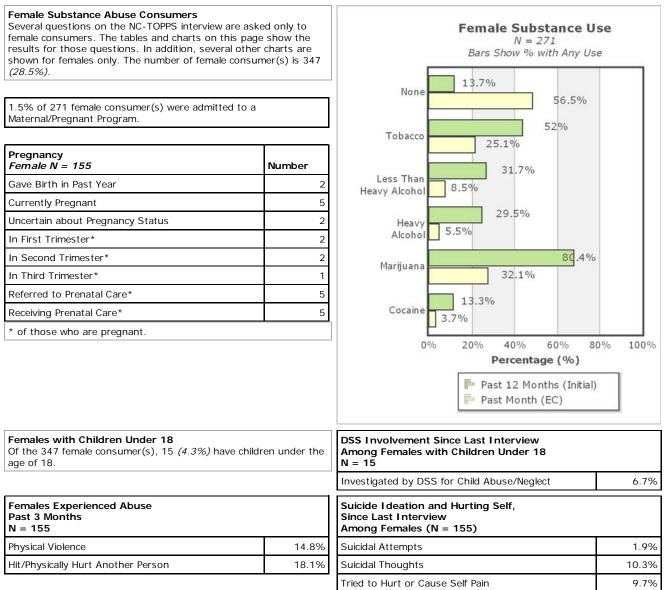
Number Living in Special Circumstances				
Where Lived Most of Time	3 Months Before Treatment (I nitial)	Currently (EC)		
Homeless Sheltered	3	0		
Homeless Unsheltered	1	2		
Therapeutic Foster Home	9	8		
Level III Group Home	26	21		
Level IV Group Home	5	4		
State Residential Treatment Center	7	18		
SA Residential Treatment Center	14	47		
Halfway House	0	0		
Other	19	26		
Total Living in Special Circumstances	84	126		
Of the Total, Number in Home Community	26	17		
Homeless Nights, Currently (EC)				

Homeless Nights, Currently (EC) Among 1,216 consumer(s), 11 (0.9%) consumer(s) reported night(s) homeless.

Service Needs



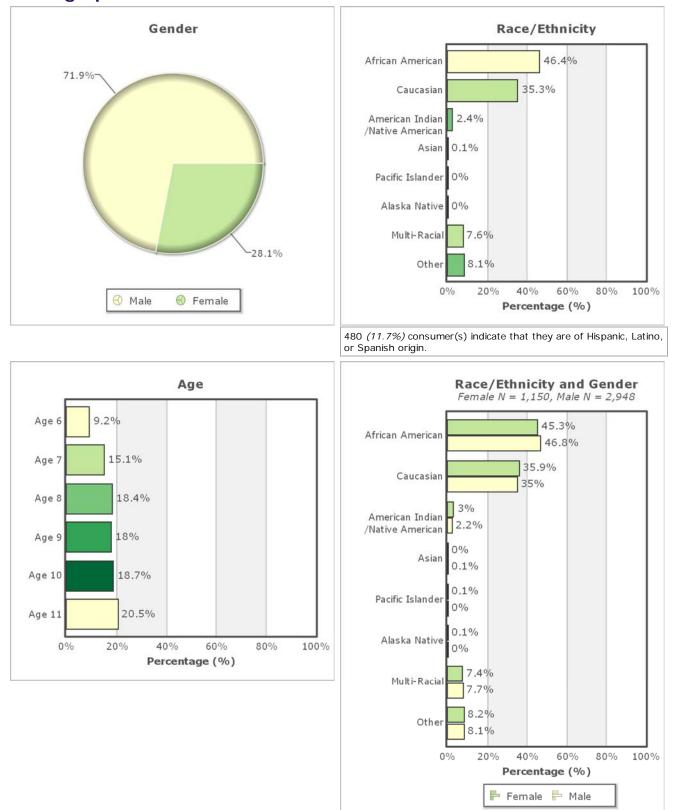
Maternal/Perinatal



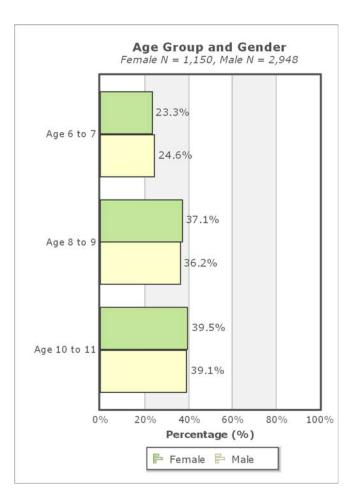
NC-TOPPS Simple Query Report

Alliance Behavioral Healthcare Cardinal Innovations CenterPoint CoastalCare Eastpointe Partners Behavioral Health Management Sandhills Smoky Mountain Trillium Health Resources Child Mental Health Consumers Episode Completion Interviews started *Tuesday, July 01, 2014* through *Tuesday, June 30, 2015* Number of Episode Completion Interviews: 4,098

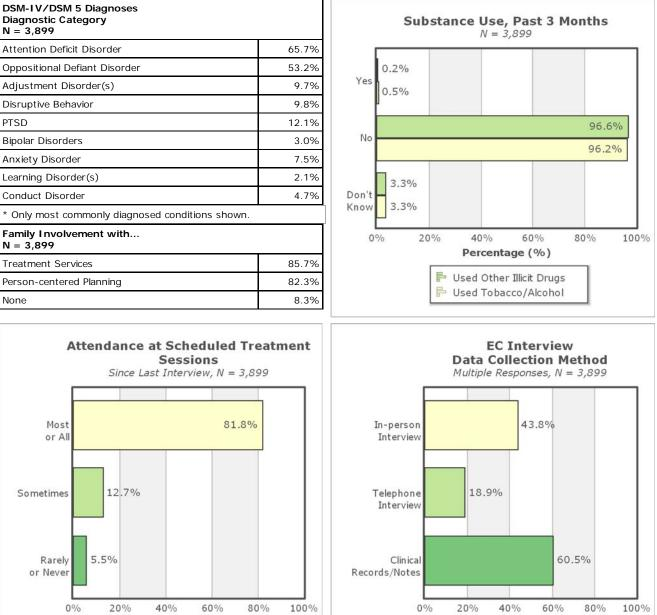
Demographics



The charts above and on the next page provide demographic information about children ages 6-11 with mental health conditions who received publicly-funded behavioral health services. From 7/1/2014-6/30/2015, there were 4,098 interviews conducted at the end of an episode of care with children with mental health conditions. Because some may have had more than one episode of care during a year, they might be counted more than once.



Total number of episode completion interviews with children with mental health conditions who received publicly-funded behavioral health services is 4,098.



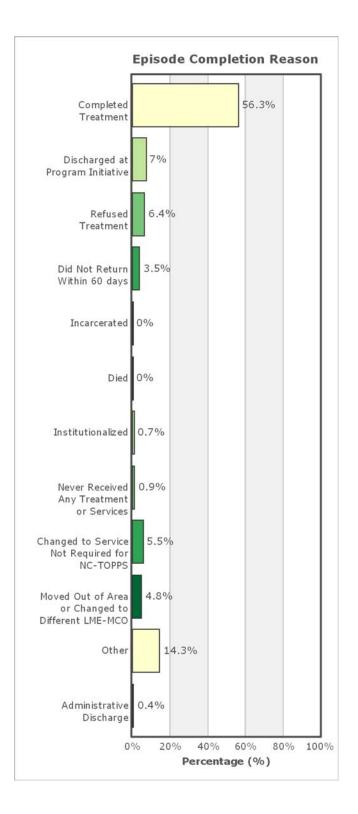
Percentage (%)

Treatment Demographics

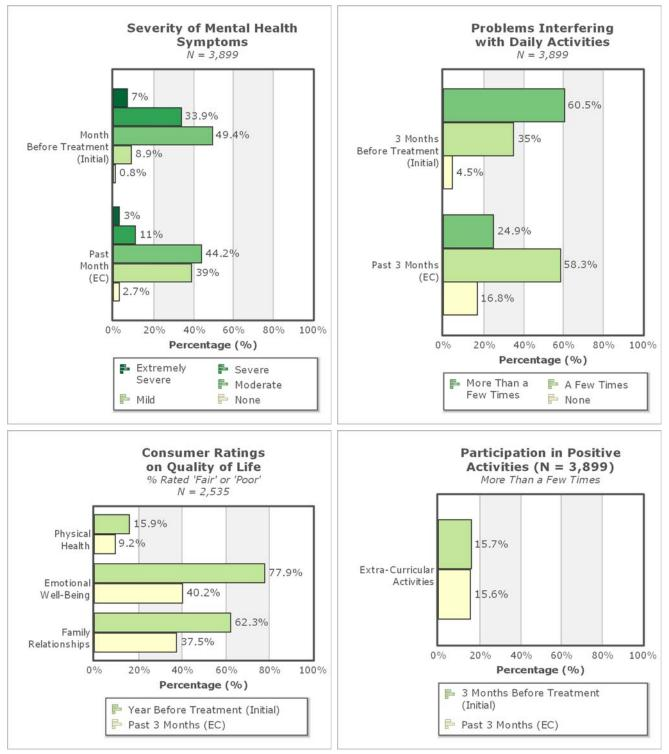
A person completing the item in the chart above about how data was collected (data collection method) can choose one or more of the three responses shown. The percentages within the chart are the percents of interviews in each response category for the total number of people "N", which sometimes results in a total percent greater than 100 percent.

Percentage (%)

Page 53 of 59



Behaviors



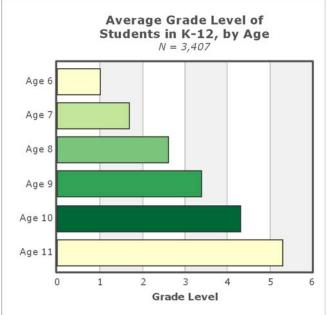
Adult Role Model Among 4,098 consumers, 2,482 <i>(60.6%)</i> have relationship(s) with adults, other than their parents or guardians, who serve as positive role models.		Experienced Abuse N = 2,535			
			3 Months Before Treatment (I nitial)	Past 3 Months (EC)	
			Physical Violence Experienced	39.4%	28.9%
			Hit/Physically Hurt Another Person	72.5%	50.5%
Juvenile Justice System I nvolvement N = 3,899 117 (3%) of consumer(s) has a court counselor assigned or is		Suicide I deation and Hurting Self N = 2,535			
under the supervision of the juvenile jus their EC interview.				Ever (Initial)	Since Last Interview (EC)
Petition(s) Filed N = 3,899			Suicidal Attempts	5.8%	
	Month Before Treatment (I nitial)	Past Month (EC)		3 Months Before Treatment (Initial)	Since Last Interview (EC)
Petition Filed	0.6%	1.0%	Suicidal Thoughts	13.7%	4.8%
		11	Tried to Hurt or Cause Self Pain	16.8%	6.2%

Psychotropic Medications at EC 2,681 *(68.8%)* consumer(s) have had a prescription for psychotropic medications in the past month. Of those, 2,335 *(87.1%)* take their medication as prescribed all or most of the time.

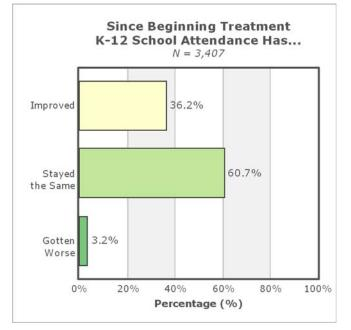
Education

Enrollment in Academic Programs N = 3,899		
	I nitial I nterview	EC Interview
Enrolled in Any Academic Program	93.5%	94.7%
Not Enrolled in Any Academic Program	6.5%	5.3%

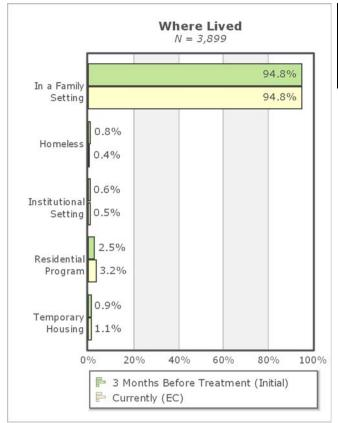
Of Those Enrolled in Academic Programs Note: Multiple Responses					
l nitial I nterview	EC Interview				
3,647	3,693				
91.5%	92.3%				
8.9%	7.0%				
1.0%	1.3%				
	Initial Interview 3,647 91.5% 8.9%				



Students in K-12 Who Received Mostly A's, B's, and C's at Most Recent Grading Period		K-12 School Suspension and Expulsion 3 Months			
Of Those in K-12	Initial Interview	EC Interview		Before Treatment (Initial)	Currently (EC)
N	3,338	3,410	N	3,338	3,410
Received Mostly A's, B's, and C's	61.2%	74.3%	Suspension	26.8%	14.9%
	-		Expulsion	0.9%	0.5%



Housing



Number Living in Special Circumstances				
Where Lived Most of Time	3 Months Before Treatment (I nitial)	Currently (EC)		
Homeless Sheltered	28	15		
Homeless Unsheltered	4	1		
Therapeutic Foster Home	37	38		
Level III Group Home	18	17		
Level IV Group Home	8	11		
State Residential Treatment Center	18	22		
Other	15	38		
Total Living in Special Circumstances	128	142		
Of the Total, Number in Home Community	45	46		
Homeless Nights, Currently (EC)				

Homeless Nights, Currently (EC) Among 2,535 consumer(s), 28 (1.1%) consumer(s) reported night(s) homeless.

Times Moved Residences Past 3 Months (EC) N = 3,899		
No Moves	80.8%	
Moved Once	14.7%	
Moved Two or More Times	4.5%	

Service Needs

