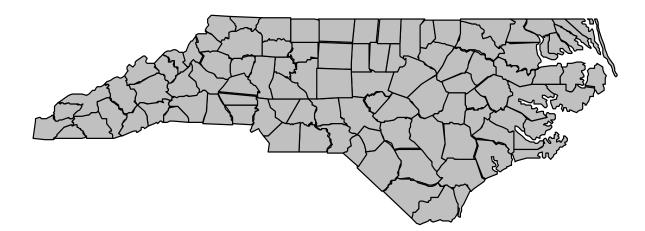
North Carolina Department of Health and Human Services Division of Mental Health, Developmental Disabilities, and Substance Abuse Services

SFY 2018 Performance Contract With Local Management Entities - Managed Care Organizations Report/Data Submission Requirements

First Quarter Report July 1, 2017 - September 30, 2017



Prepared by

Quality Management Section Division of Mental Health, Developmental Disabilities, and Substance Abuse Services North Carolina Department of Health and Human Services 3004 Mail Service Center, Raleigh, NC 27699-3004 (919) 733-0696 <u>ContactDMHQuality@dhhs.nc.gov</u>

November 2017





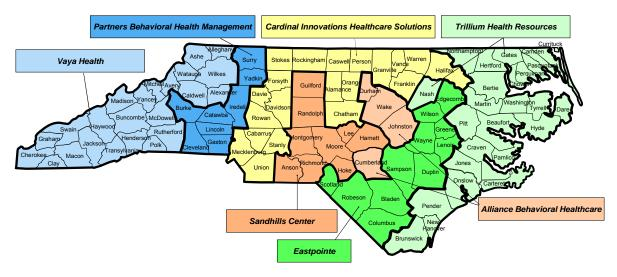
Introduction

This is the **First Quarter Report** for SFY 2017-2018 under the Performance Contract between the LME-MCOs and NC DHHS.

This report tracks LME-MCO performance (timeliness, completeness, accuracy) in submitting required data/reports to the Division of MH/DD/SAS. Some requirements are quarterly while others are semi-annual or annual requirements. For reasons of economy, only those requirements with a report due in the current quarter are included in this report.

The tables on the following pages list the report schedule, provide the performance requirements, and show LME-MCO performance for the current quarter. Data submission/report requirements that have been met are depicted with a star (\star) in the standard met column for each report. If the requirement was not met, this column will be blank, and the element that caused the standard not to be met will be shaded red. Graphs at the end show each LME-MCO's overall performance compared with the state average over the past three state fiscal years on meeting reports and data submission requirements.

Overall, the LME-MCOs met 97 percent of the five report submission requirements and 96 percent of the ten data submission requirements measured this quarter. Four LME-MCOs met all 15 report and data submission requirements. Two LME-MCOs met 14 of the 15 report and data submission requirements, and one LME-MCO met 13 of the 15 report and data submission requirements.



Map of LME-MCOs and the Counties they Serve

Questions or Concerns

If staff of an LME-MCO have questions about any of the individual requirements or believe that information contained in this report is in error, they should contact their LME-MCO liaison within 30 days of the report date. The LME-MCO liaison will assist in getting answers to questions and/or having errors corrected. The Division will publish a revised report at the time of the next quarterly report if corrections are necessary due to Division errors.

SFY 2018 Performance Contract Report/Data Submission Requirements First Quarter Report

Table of Contents

	Page
Introduction	2
Table of Contents	3
Report Schedule	4
Summary of LME-MCO Performance	5

Report/Data Submission Requirements

Quarterly Reports

1. Monthly Financial Reports	6
2. Substance Abuse/Juvenile Justice Initiative Quarterly Report	7
3. Work First Initiative Quarterly Reports	8
4. Traumatic Brain Injury (TBI) Services Quarterly Report	9
5. Quarterly Complaints Report	10
6. Client Data Warehouse (CDW) - Admissions	11
7. Client Data Warehouse (CDW) - ICD-9 Diagnosis	12
8. Client Data Warehouse (CDW) - Unknown Data (Admissions)	13
9. Client Data Warehouse (CDW) - Unknown Data (Discharges)	14
10. Client Data Warehouse (CDW) - Identifying and Demographic Records	15
11. Client Data Warehouse (CDW) - Drug of Choice	16
12. Client Data Warehouse (CDW) - Episode Completion Records (SA Clients)	17
14. NC Treatment Outcomes and Program Performance System (3-Month Update)	18
15. NC Treatment Outcomes and Program Performance System (6-Month Update)	19
16. NC Treatment Outcomes and Program Performance System (12-Month Update)	20
17. NC Support Needs Assessment Profile (NC-SNAP)	21
LME-MCO Trend Graphs	
Percent of Report and Data Submission Requirements Met Each Quarter From SFY2015 To Current Quarter	26
SFY 2017 - 2018 Performance Contract Reports/Data Requirements	33

SFY 2018 Performance Contract Report Schedule

The table below shows which requirements will be reported by quarter*

Requirement	1st Qtr Nov 30	2nd Qtr Feb 28	3rd Qtr May 30	4th Qt Aug 30
1. Monthly Financial Reports	X	X X	X X	X X
2. Substance Abuse/Juvenile Justice Initiative Quarterly Report	X	Х	Х	Х
3. Work First Initiative Quarterly Reports	Х	х	Х	Х
4. Traumatic Brain Injury (TBI) Services Quarterly Report	Х	Х	Х	Х
5. Quarterly Complaints Report	Х	Х	Х	Х
6. Client Data Warehouse (CDW) - Admissions	Х	Х	Х	Х
7. Client Data Warehouse (CDW) - Diagnosis Record	Х	Х	Х	Х
8. Client Data Warehouse (CDW) - Unknown Data (Admissions)	Х	Х	Х	Х
9. Client Data Warehouse (CDW) - Unknown Data (Discharges)	Х	Х	Х	Х
10. Client Data Warehouse (CDW) - Identifying and Demographic Records	Х	Х	Х	Х
11. Client Data Warehouse (CDW) - Drug of Choice	Х	Х	Х	Х
12. Client Data Warehouse (CDW) - Episode Completion Record (SA Clients)	Х	Х	Х	Х
13. NC Treatment Outcomes and Program Performance System (Initial)	R	eport un	der revisi	on
14. NC Treatment Outcomes and Program Performance System (3-Month Update)	Х	Х	Х	Х
15. NC Treatment Outcomes and Program Performance System (6-Month Update)	Х	Х	Х	Х
16. NC Treatment Outcomes and Program Performance System (12-Month Update)	Х	Х	Х	Х
17. NC Support Needs Assessment Profile (NC-SNAP)	Х	Х	Х	Х
18. System of Care Report		Х		Х
19. SAPTBG Compliance Report		Х		Х
20. National Core Indicators (NCI) Consents, Pre-Surveys, and Mail Surveys				Х
21. Traumatic Brain Injury (TBI) Services Annual Report				Х

*The dates listed for the quarterly reports are the scheduled dates for the Division to publish the Performance Contract Report. For this to happen, LME-MCO required reports are due to the Division's Report Contact/Requirement Sponsor by the due date indicated on the report (typically the end of the month prior to publishing), and the Report Contact/Requirement Sponsor's reports are due to the Division's Quality Management Section by the 15th of the month indicated above.

SFY 2018 Performance Contract Report/Data Submission Requirements Summary Of Performance First Quarter Report July 1, 2017 - September 30, 2017

					Repor	t Submiss	ion Meas	ures								Data	a Submiss	ion Meas	ures			
LINE-INCO	Mumbos	mer of Report Submission Measures Mer	Total Number of Report	Percent of Report Suhres	deures Met 1. Monthly Financial -	2. SA/JJ Initiative Quarteri. Reno.	-port 3. Work First Initiative Quartery R. Initiative	4. TBI Services Quarterly. Renovations		Number	of Data Submission Measures Met Total M.	Submission Measures Percent of Data		8. CDW - Unknown Data (Admissi:	8. CDW- Unknown Dar-	10. CDW - Identifying and	11. CDW - Drug of C.	Completion Records	Cilents) as (SA 14. NC TOPPS - 3 Monu.		16. NC TOPPS - 12 Month	/
Alliance Behavioral Healthcare	5	;	5	100%	*	*	*	*	*	10) 10	100%	*	*	*	*	*	*	*	*	*	*
Cardinal Innovations Healthcare Solutions	4		5	80%	*	*	*		*	9	10	90%	*	*	*	*	*	*	*	*	*	
Eastpointe	5	;	5	1 00 %	*	*	*	*	*	9	10	90%	*	*		*	*	*	*	*	*	*
Partners Behavioral Health Management	5	;	5	1 00 %	*	*	*	*	*	10) 10	100%	*	*	*	*	*	*	*	*	*	*
Sandhills Center	5	;	5	1 00 %	*	*	*	*	*	10) 10	100%	*	*	*	*	*	*	*	*	*	*
Trillium Health Resources	5	;	5	1 00 %	*	*	*	*	*	10) 10	100%	*	*	*	*	*	*	*	*	*	*
Vaya Health	5	;	5	100%	*	*	*	*	*	9	10	90%	*	*	*	*	*		*	*	*	*
STATEWIDE - Number				97%	7	7	7	6	7			96%	7	7	6	7	7	6	7	7	7	6
STATEWIDE - Percent					100.0%	100.0%	100.0%	85.7%	100.0%				100.0%	100.0%	85.7%	100.0%	100.0%	85.7%	100.0%	100.0%	100.0%	85.7%

This column shows the total number of report submission measures that apply this quarter. Some requirements are quarterly while others are semi-annual or annual requirements.

★ Indicates the LME-MCO met the performance standard for the measure.

% Percents that are highlighted green indicate the LME-MCO met the performance standards for at least 65% of the measures in the respective category (e.g. report submission and/or data submission).
Meeting the performance standards for at least 65% of the measures is one of the factors considered in LME-MCO monitoring decisions.

N/A Indicates measures that were not applicable this quarter.

*

1. Monthly Financial Reports

<u>Performance Requirement</u>: LME-MCO submits all required monthly financial reports in acceptable format, completeness, and accuracy by the 20th of the month (or next business day if the due date is a weekend or holiday) following the month covered by the report. For example, the financial report covering the month of Jan is due by Feb 20.

SFY 2018 Standard:

Reports are accurate, complete, and received by the due date.

	JUN Report	Due 7/29/17	JUL Report	Due 9/30/17	AUG Report	Due 9/30/17	
LME-MCO	Date Received ²	Accurate, Complete	Date Received ²	Accurate, Complete	Date Received ²	Accurate, Complete	Standard Met ¹
Alliance Behavioral Healthcare	7/29/17	Yes	9/27/17	Yes	9/27/17	Yes	*
Cardinal Innovations Healthcare Solutions	7/29/17	Yes	9/26/17	Yes	9/26/17	Yes	*
Eastpointe	7/29/17	Yes	9/25/17	Yes	9/25/17	Yes	*
Partners Behavioral Health Management	7/29/17	Yes	9/18/17	Yes	9/18/17	Yes	*
Sandhills Center	7/29/17	Yes	9/20/17	Yes	9/20/17	Yes	*
Trillium Health Resources	7/29/17	Yes	9/19/17	Yes	9/19/17	Yes	*
Vaya Health	7/29/17	Yes	9/26/17	Yes	9/26/17	Yes	*

Number and Percent of LME-MCOs that met the Performance Standard:

7 (100%)

Notes:

1. \bigstar = Met the Performance Contract Standard.

2. Red shading indicates reports that are not received by the due date or are not accurate and complete.

2. Substance Abuse/Juvenile Justice Initiative Quarterly Reports

<u>Performance Requirement</u>: LME-MCO submits a quarterly SA/Juvenile Justice Initiative Report by the 20th of the month following the end of the quarter (or next business day if the due date is a weekend or holiday).

SFY 2018 Standard:

All reports are accurate and complete and are received no later than 10 days after the due date.

	1st Qtr Report Due 10/20/17							
LME-MCO	Juvenile	Detention	JJSAMH P					
	Date Received ²	Accurate And Complete	Date Received ²	Accurate And Complete	Standard Met ¹			
Alliance Behavioral Healthcare	10/10/17	Yes	10/10/17	Yes	*			
Cardinal Innovations Healthcare Solutions			10/11/17	Yes	*			
Eastpointe			10/4/17	Yes	*			
Partners Behavioral Health Management			10/9/17	Yes	*			
Sandhills Center	10/3/17	Yes	10/9/17	Yes	*			
Trillium Health Resources	10/10/17	Yes	10/11/17	Yes	*			
Vaya Health	10/9/17	Yes	10/9/17	Yes	*			

Number of Percent of LME-MCOs that Met the SFY2018 Standard:

7 (100%)

Notes:

- 1. \bigstar = Met the Performance Contract Standard. N/A = Not Applicable this quarter.
- 2. Reports that are not complete or that were received >10 days after the due date are shaded red.
- 3. Reports with *Italicized* dates and yellow shading were received within 10 days after the due date.
- 4. Reports that are shaded gray do not have a program and do not have a reporting requirement.

3. Work First Initiative Quarterly Reports

<u>Performance Requirement</u>: LME-MCO submits a quarterly Work First Initiative Report by the 20th of the month following the end of the quarter (or next business day if the due date is a weekend or holiday).

SFY 2018 Standard:

All reports are accurate and complete and are received no later than 10 days after the due date.

	1st Qtr Repo		
LME-MCO	Date Received ²	Accurate And Complete	Standard Met ¹
Alliance Behavioral Healthcare	10/20/2017	Yes	*
Cardinal Innovations Healthcare Solutions	10/16/2017	Yes	*
Eastpointe	10/17/2017	Yes	*
Partners Behavioral Health Management	10/20/2017	Yes	*
Sandhills Center	10/13/2017	Yes	*
Trillium Health Resources	10/12/2017	Yes	*
Vaya Health	10/20/2017	Yes	*

Number and Percent of LME-MCOs that met the SFY 2018 Standard:

7 (100%)

Notes:

- 1. \star = Met the Performance Contract Standard.
- 2. Dates that are shaded red indicate reports received >10 days after the due date.

Dates with yellow shading are within 10 days after the due date.

4. Quarterly Traumatic Brain Injury (TBI) Services Report

<u>Performance Requirement</u>: LME-MCO submits all required Traumatic Brain Injury (TBI) Services reports in acceptable format by the following due dates (or next business day if the due date is a weekend or holiday):

- First quarter report = Dec 31.
- Second quarter report = Mar 31.
- Third quarter report = Jun 30.
- Fourth quarter report = Aug 31.
- Annual report = Jul 31.

SFY 2018 Standard:

Reports are accurate, complete, and received by the due date.

LME-MCO	4th Qtr Report Due 8/31/17						
	Date Received ²	Accurate, Complete	Standard Met ¹				
Alliance Behavioral Healthcare	8/31/17	Yes	*				
Cardinal Innovations Healthcare Solutions	9/5/17	Yes					
Eastpointe	8/14/17	Yes	*				
Partners Behavioral Health Management	7/24/17	Yes	*				
Sandhills Center	8/28/17	Yes	*				
Trillium Health Resources	8/30/17	Yes	*				
Vaya Health	8/31/17	Yes	*				

Number and Percent of LME-MCOs that met the Performance Standard:

6 (85.7%)

Notes:

1. \bigstar = Met the Performance Contract Standard.

2. Red shading indicates reports that are not received by the due date or are not accurate and complete.

5. Quarterly Complaints Report

<u>Performance Requirement</u>: LME-MCO submits all required Complaints reports in acceptable format by the following due dates (or next business day if the due date is a weekend or holiday):

- First quarter report = Nov 15. S
 - Second quarter report = Feb 15.
- Third quarter report = May 15.
- Fourth quarter report = Aug 15.

SFY 2018 Standard:

Reports are accurate, complete, and received by the due date.

LME-MCO	1st Qtr Report Due 11/15/17						
	Date Received ²	Accurate, Complete	Standard Met ¹				
Alliance Behavioral Healthcare	11/10/17	Yes	*				
Cardinal Innovations Healthcare Solutions	11/15/17	Yes	*				
Eastpointe	11/15/17	Yes	*				
Partners Behavioral Health Management	11/1/17	Yes	*				
Sandhills Center	11/7/17	Yes	*				
Trillium Health Resources	11/15/17	Yes	*				
Vaya Health	11/15/17	Yes	*				

Number and Percent of LME-MCOs that met the Performance Standard:

7 (100%)

Notes:

1. \bigstar = Met the Performance Contract Standard.

2. Red shading indicates reports that are received before the quarter has ended, not received by the due date, or are not accurate and complete.

6. Client Data Warehouse (CDW) Admissions

<u>Performance Requirement</u>: LME-MCO submits required CDW record types by the 15th of each month. Submitted admission records (record type 11) are complete and accurate.

The table below shows the number of admissions for which data was submitted to the CDW as of October 31, 2017.

LME-MCO	Facility Code	JUL	AUG	SEP	First Quarter Adm SFY2018	First Quarter Adm SFY2017	Monthly Average SFY2018	Monthly Average SFY2017
Alliance Behavioral Healthcare	23141	737	760	704	2,201	2,689	734	896
Cardinal Innovations Healthcare Solutions	13121	2,156	2,135	1,793	6,084	8,317	2,028	2,772
Eastpointe	43081	460	483	407	1,350	1,582	450	527
Partners Behavioral Health Management	13114	630	727	611	1,968	1,857	656	619
Sandhills Center	33031	944	983	938	2,865	4,047	955	1,349
Trillium Health Resources	43071	1,589	1,461	1,312	4,362	3,812	1,454	1,271
Vaya Health	13010	1,159	1,183	1,093	3,435	3,104	1,145	1,035
TOTAL ADMISSIONS		7,675	7,732	6,858	22,265	25,408	7,422	8,469

Data that are shaded are incomplete or appear to be inaccurate (e.g.<100 or <40% of the prior year's quarter total).

7. Client Data Warehouse (CDW) Diagnosis Records

<u>Performance Requirement</u>: LME-MCO submits required CDW record types by the 15th of each month. Open clients who are enrolled in a benefit plan and receive a billable service will have a completed diagnosis in CDW within 30 days of the beginning date of service (1 quarter lag time is allowed for submission). A missing diagnosis is defined as DHHS not being able to secure a diagnosis from a service claim (NCTRACKS or Medicaid) or a Record Type 13.

The table below shows the percentage of clients admitted during the prior quarter (April 1, 2017 - June 30, 2017) with a diagnosis completed within 30 days of beginning date of service.

SFY 2018 Standard:

90% of open clients who are enrolled in a target population and receive a billable service have a diagnosis in CDW within 30 days of beginning service.

LME-MCO	Number of Admissions	Number Missing Diagnosis	Number Completed within 30 days	Percent With Records Completed Within 30 Days ²	Standard Met ¹
Alliance Behavioral Healthcare	2,448	125	2,323	95%	*
Cardinal Innovations Healthcare Solution	5,099	3	5,096	100%	*
Eastpointe	1,448	98	1,350	93%	*
Partners Behavioral Health Management	1,747	0	1,747	100%	*
Sandhills Center	3,116	0	3,116	100%	*
Trillium Health Resources	3,719	3	3,716	100%	*
Vaya Health	2,971	0	2,971	100%	*
TOTAL	20,548	229	20,319	99%	*

Number and Percent of LME-MCOs that met the SFY 2018 Standard:

7 (100%)

Notes:

1. \star = Met the Performance Contract Standard.

8. Client Data Warehouse (CDW) 'Unknown' Value In Mandatory Fields (Admissions)

Performance Requirement: LME-MCO submits required CDW record types by the 15th of each month. Mandatory fields contain a value other than 'unknown'.

The table below shows the percentage of clients admitted during the prior quarter (April 1, 2017 - June 30, 2017) where all mandatory data fields contain a value other than 'unknown'.

SFY 2018 Standard:	90% of all mandator	y data fields for the	prior quarter contain a	a value other than 'unknown'.

LME-MCO	Admission Records	County	Race	Ethnicity	Gender	Marital Status	Education	Employment	Veteran Status	Family Income	Family Size	Arrests 30 Days	Health Med Ins	Primary Language	Attention Self Help	Standard Met ¹
Alliance Behavioral Healthcare	2,448	99%	98%	98%	100%	99%	98%	100%	100%	100%	100%	100%	100%	98%	100%	*
Cardinal Innovations Healthcare Solutions	5,099	99%	100%	100%	100%	100%	100%	100%	100%	100%	100%	100%	100%	100%	100%	*
Eastpointe	1,448	100%	100%	100%	100%	100%	100%	100%	100%	100%	100%	100%	100%	100%	100%	*
Partners Behavioral Health Management	1,747	100%	100%	100%	100%	100%	100%	100%	100%	100%	100%	100%	100%	100%	100%	*
Sandhills Center	3,116	100%	100%	100%	100%	100%	100%	100%	100%	100%	100%	100%	100%	100%	100%	*
Trillium Health Resources	3,719	100%	100%	100%	100%	100%	100%	100%	100%	100%	100%	100%	100%	100%	100%	*
Vaya Health	2,971	100%	100%	100%	100%	100%	99%	100%	100%	100%	100%	100%	100%	100%	100%	*
TOTAL	20,548	100%	100%	100%	100%	100%	100%	100%	100%	100%	100%	100%	100%	100%	100%	*

Number and Percent of LME-MCOs that met the SFY 2018 Standard:

7 (100%)

Notes:

1. ★ = Met the Performance Contract Standard.

9. Client Data Warehouse (CDW) 'Unknown' Value In Mandatory Fields (Discharges)

Performance Requirement: LME-MCO submits required CDW record types by the 15th of each month. Mandatory fields contain a value other than 'unknown'.

90% of all mandatory data fields for the prior quarter contain a value other than 'unknown'

The table below shows the percentage of clients discharged during the prior quarter (April 1, 2017 - June 30, 2017) where all mandatory data fields contain a value other than 'unknown'.

LME-MCO	Discharge Records	Discharge Reason	Employment Status	Arrests Prior 30 Days	Referral To	Living Arrangement	Attention Self Help	Standard Met
Alliance Behavioral Healthcare	296	100%	99%	100%	100%	100%	100%	*
Cardinal Innovations Healthcare Solutions	2,250	100%	100%	100%	100%	100%	100%	*
Eastpointe	3,704	100%	89%	100%	100%	100%	100%	
Partners Behavioral Health Management	825	100%	100%	100%	100%	100%	100%	*
Sandhills Center	2,538	100%	100%	100%	100%	100%	100%	*
Trillium Health Resources	2,088	100%	100%	100%	100%	100%	100%	*
Vaya Health	2,385	100%	90%	100%	100%	100%	100%	*
TOTAL	14,086	100%	95%	100%	100%	100%	100%	*

Number and Pct of LME-MCOs that met the SFY 2018 Standard:

6 (85.7%)

Notes:

SFY 2018 Standard:

1. \bigstar = Met the Performance Contract Standard.

10. Client Data Warehouse (CDW) Identifying and Demographic Records

<u>Performance Requirement</u>: LME-MCO submits required CDW record types by the 15th of each month. Open clients who are enrolled in a benefit plan and receive a billable service will have a completed identifying record (record type 10) and a completed demographic record (record type 11) in CDW within 30 days of the beginning date of service on the paid claims record.

The table below shows the percentage of clients admitted during the prior quarter (April 1, 2017 - June 30, 2017) with an identifying record and demographic record completed within 30 days of the beginning date of service.

SFY 2018 Standard:

90% of open clients who are enrolled in a benefit plan and receive a billable service have completed identifying and demographic records within 30 days of the beginning date of service.

LME-MCO	Number of Claims ³	Number Missing Records	Number Completed within 30 days	Percent With Records Completed Within 30 Days ²	Standard Met ¹
Alliance Behavioral Healthcare	9,684	74	9,610	99%	*
Cardinal Innovations Healthcare Solutions	11,091	248	10,843	98%	*
Eastpointe	7,153	2	7,151	100%	*
Partners Behavioral Health Management	7,574	4	7,570	100%	*
Sandhills Center	8,031	1	8,030	100%	*
Trillium Health Resources	6,968	34	6,934	100%	*
Vaya Health	10,123	2	10,121	100%	*
TOTAL	60,624	365	60,259	99%	*

Number and Percent of LME-MCOs that met the SFY 2018 Standard:

7 (100%)

Notes:

1. ★ = Met the Performance Contract Standard.

2. Percentages less than 90% are shaded red.

3. Only includes NCTRACKS claims.

11. Client Data Warehouse (CDW) Drug Of Choice Data

<u>Performance Requirement</u>: LME-MCO submits required CDW record types by the 15th of each month. A drug of choice record (record type 17) is completed within 60 days of the beginning date of service for clients enrolled in any of the benefit plans: ASCDR, ASTER, ASWOM, and CSSAD.

The table below shows the percentage of open clients in the designated benefit plans (April 1, 2017 - June 30, 2017) with a drug of choice record completed within 60 days of the beginning date of service.

SFY 2018 Standard: 90% of open clients in the designated benefit plans have a drug of choice record completed within 60

LME-MCO	Number of Claims ³	Number Missing Records	Number Completed within 60 days	Percent With Records Completed Within 60 Days ²	Standard Met ¹
Alliance Behavioral Healthcare	1,685	51	1,634	97%	*
Cardinal Innovations Healthcare Solutions	903	83	820	91%	*
Eastpointe	899	37	862	96%	*
Partners Behavioral Health Management	1,311	4	1,307	100%	*
Sandhills Center	1,206	0	1,206	100%	*
Trillium Health Resources	962	32	930	97%	*
Vaya Health	1,359	11	1,348	99%	*
TOTAL	8,325	218	8,107	97%	*

Number and Pct of LME-MCOs that met the SFY 2018 Standard:

Notes:

1. ★ = Met the Performance Contract Standard.

2. Percentages less than 90% are shaded red.

3. Only includes NCTRACKS claims.

Key To Benefit Plan Abbreviations

7 (100%)

ASCDR – Adult Substance Abuse IV Drug Communicable Disease Risk ASTER – Adult Substance Abuse Treatment Engagement and Recovery ASWOM – Adult Substance Abuse Women CSSAD – Child with SA Disorder

12. Client Data Warehouse (CDW) Episode Completion (Discharge) Record - Substance Abuse Clients

<u>Performance Requirement</u>: LME-MCO submits required CDW record types by the 15th of each month. An episode completion (discharge) record (Record Type 12) is completed for all Substance Abuse consumers who have had no billable service for at least 60 days. This report separately focuses on **Substance Abuse clients** who are identified for reporting to TEDS (Treatment Episodes Data System).

The table below shows the percentage of Substance Abuse clients admitted since October 1, 2006, when this measure began, who during the prior quarter (April 1, 2017 - June 30, 2017) have had a billable service, administrative activity, or if neither occurred for at least 60 days, have submitted an episode completion record.

SFY 2018 Standard:

90% of Substance Abuse clients admitted since October 1, 2006, who have had a billable service, administrative activity, or if neither occurred for at least 60 days, have submitted an episode completion record.

LME-MCO	Number of Clients Admitted Since October 1, 2006	Number <u>without</u> Appropriate Activity or an Episode Completion Record ³	Number <u>with</u> Appropriate Activity or an Episode Completion Record ⁴	Percent <u>with</u> Appropriate Activity or an Episode Completion Record ²	Standard Met ¹
Alliance Behavioral Healthcare	412	30	382	93%	*
Cardinal Innovations Healthcare Solutions	1,456	145	1,311	90%	*
Eastpointe	281	1	280	100%	*
Partners Behavioral Health Management	475	8	467	98%	*
Sandhills Center	541	0	541	100%	*
Trillium Health Resources	1,118	38	1,080	97%	*
Vaya Health	579	62	517	89%	
TOTAL	4,862	284	4,578	94%	*

Number and Pct of LME-MCOs that met the SFY 2018 Standard:

Notes:

1. \bigstar = Met the Performance Contract Standard.

2. Percentages less than 90% are shaded red.

3. Number without a billable service or administrative activity for at least 60 days, and an Episode Completion Record was not submitted.

4. Number with a billable service, administrative activity, or if neither occurred for at least 60 Days, an Episode Completion Record was submitted.

6 (85.7%)

14. NC Treatment Outcomes and Program Performance System (NC-TOPPS) 3 Month Update Assessments

<u>Performance Requirement</u>: The LME-MCO, through providers, will collect outcomes information on its consumers following sampling methods and reporting schedules for the instrument being used. The instrument used will depend on the type of consumer. The NC-TOPPS is required for all MH/SA consumers ages six and older and shall be entered in the web-based system within 30 days of completion of the assessment as specified in the NC-TOPPS Implementation Guidelines. An update assessment must be completed within two weeks before or after the required update month (e.g. 3-months, 6-months, 12-months, 18-months, etc). All update assessments shall be complete and accurate. The DMH/DD/SAS shall annually sample consumers with initial assessments to determine the timeliness and accuracy of 3-month update assessments. The 3-month update assessments shall be administered between 76 and 104 days after the initial assessment. To ensure accuracy and completeness, the updates reported below were for initial assessments that occurred 6 months ago¹.

90% of the expected update forms are received and are timely.

	Eveneted # of	Rec	ceipt	Time	iness	
LME-MCO	Expected # of Update Instruments	# of Update Assessments Received	% of Expected Assessments Received ³	# of Update Assessments Received On-Time	% of Expected Assessments Received On-Time ³	Standard Met ²
Alliance Behavioral Healthcare	1,507	1,503	99.7%	1,474	97.8%	*
Cardinal Innovations Healthcare Solutions	2,417	2,361	97.7%	2,292	94.8%	*
Eastpointe	1,192	1,192	100.0%	1,180	99.0%	*
Partners Behavioral Health Management	1,207	1,196	99.1%	1,154	95.6%	*
Sandhills Center	1,273	1,264	99.3%	1,231	96.7%	*
Trillium Health Resources	1,786	1,781	99.7%	1,771	99.2%	*
Vaya Health	1,759	1,753	99.7%	1,729	98.3%	*
Totals	11,141	11,050	99.2%	10,831	97.2%	*

Number and Percent of LME-MCOs that met the SFY 2018 Standard:

Notes:

SFY 2018 Standard:

1. Based on initial assessments that occurred Jan - Mar 2017.

2. \star = Met the Performance Contract Standard.

3. Percentages less than 90% are shaded red.

7 (100%)

15. NC Treatment Outcomes and Program Performance System (NC-TOPPS) 6 Month Update Assessments

<u>Performance Requirement</u>: The LME-MCO, through providers, will collect outcomes information on its consumers following sampling methods and reporting schedules for the instrument being used. The instrument used will depend on the type of consumer. The NC-TOPPS is required for all MH/SA consumers ages six and older and shall be entered in the web-based system within 30 days of completion of the assessment as specified in the NC-TOPPS Implementation Guidelines. An update assessment must be completed within two weeks before or after the required update month (e.g. 3-months, 6-months, 12-months, 18-months, etc). All update assessments shall be complete and accurate. The DMH/DD/SAS shall annually sample consumers with initial assessments to determine the timeliness and accuracy of 6-month update assessments. The 6-month update assessments shall be administered between 166 and 194 days after the initial assessment. To ensure accuracy and completeness, the updates reported below are for initial assessments that occurred 9 months ago¹.

SFY 2018 Standard:

90% of the expected update forms are received and are timely.

LME-MCO	Expected # of	Rec	eipt	Timel	iness		
	Expected # of Update Instruments	# of Update Assessments Received	% of Expected Assessments Received ³	# of Update Assessments Received On-Time	% of Expected Assessments Received On-Time ³	Standard Met ²	
Alliance Behavioral Healthcare	1,496	1,494	99.9%	1,476	98.7%	*	
Cardinal Innovations Healthcare Solutions	2,235	2,190	98.0%	2,154	96.4%	*	
Eastpointe	986	985	99.9%	981	99.5%	*	
Partners Behavioral Health Management	1,050	1,035	98.6%	1,021	97.2%	*	
Sandhills Center	1,270	1,268	99.8%	1,248	98.3%	*	
Trillium Health Resources	1,883	1,877	99.7%	1,868	99.2%	*	
Vaya Health	1,564	1,556	99.5%	1,532	98.0%	*	
Totals	10,484	10,405	99.2%	10,280	98.1%	*	

Number and Percent of LME-MCOs that met the SFY 2018 Standard:

7 (100%)

Notes:

- 1. Based on initial assessments that occurred Oct Dec 2016.
- 2. ★ = Met the Performance Contract Standard.
- 3. Percentages less than 90% are shaded red.

16. NC Treatment Outcomes and Program Performance System (NC-TOPPS) **12 Month Update Assessments**

Performance Requirement: The LME-MCO, through providers, will collect outcomes information on its consumers following sampling methods and reporting schedules for the instrument being used. The instrument used will depend on the type of consumer. The NC-TOPPS is required for all MH/SA consumers ages six and older and shall be entered in the web-based system within 30 days of completion of the assessment as specified in the NC-TOPPS Implementation Guidelines. An update assessment must be completed within two weeks before or after the required update month (e.g. 3months, 6-months, 12-months, 18-months, etc). All update assessments shall be complete and accurate. The DMH/DD/SAS shall annually sample consumers with initial assessments to determine the timeliness and accuracy of 12-month update assessments. The 12-month update assessments shall be administered between 351 and 379 days after the initial assessment. To ensure accuracy and completeness, the updates reported below were for initial assessments that occurred 15 months ago¹.

SFY 2018 Standard:	90% of the expected update forms are received and are timely.								
	Europeted # of	Red	ceipt	Timeliness					
LME-MCO	Expected # of Update Instruments	# of Update Assessments Received	% of Expected Assessments Received ³	# of Update Assessments Received On-Time	% of Expected Assessments Received On-Time ³				
Alliance Behavioral Healthcare	1,727	1,712	99.1%	1,701	98.5%				
Cardinal Innovations Healthcare Solutions	2,192	2,142	97.7%	2,100	95.8%				
Eastpointe	1,131	1,129	99.8%	1,125	99.5%				
Partners Behavioral Health Management	1,137	1,128	99.2%	1,122	98.7%				
Sandhills Center	1,237	1,225	99.0%	1,218	98.5%				
Trillium Health Resources	1,920	1,908	99.4%	1,901	99.0%				
Vaya Health	1,431	1,414	98.8%	1,401	97.9%				
Totals	10,775	10,658	98.9%	10,568	98.1%				

Number and Percent of LME-MCOs that met the SFY 2018 Standard:

Notes:

1. Based on initial assessments that occurred Apr - Jun 2016.

2. \star = Met the Performance Contract Standard.

3. Percentages less than 90% are shaded red.

7 (100%)

Standard Met²

★

*

×

*

×

 \star

×

*

17. NC Support Needs Assessment Profile (NC-SNAP)

<u>Performance Requirement</u>: The LME-MCO, through providers, will submit to DMH/DD/SAS, by the 15th of each month (or next business day if the due date is a weekend or holiday), an electronically transmitted file (SQL or FTP) containing current assessment forms for all consumers receiving or requesting services for Intellectual/Developmental Disabilities.

SFY 2018 Standard:

90% of current assessments are no more than 15 months old.

		Currency Of Assessments	i	
LME-MCO	# Received	# No More Than 15 Months Old	% No More Than 15 Months Old ²	Standard Met ¹
Alliance Behavioral Healthcare	1,342	1,333	99.3%	*
Cardinal Innovations Healthcare Solutions	4,535	262	5.8%	
Eastpointe	2,035	2,034	100.0%	*
Partners Behavioral Health Management	775	751	96.9%	*
Sandhills Center	1,141	1,102	96.6%	*
Trillium Health Resources	1,601	1,600	99.9%	*
Vaya Health	603	598	99.2%	*
Totals	12,032	7,680	63.8%	

Number and Percent of LME-MCOs that met the SFY 2018 Standard:

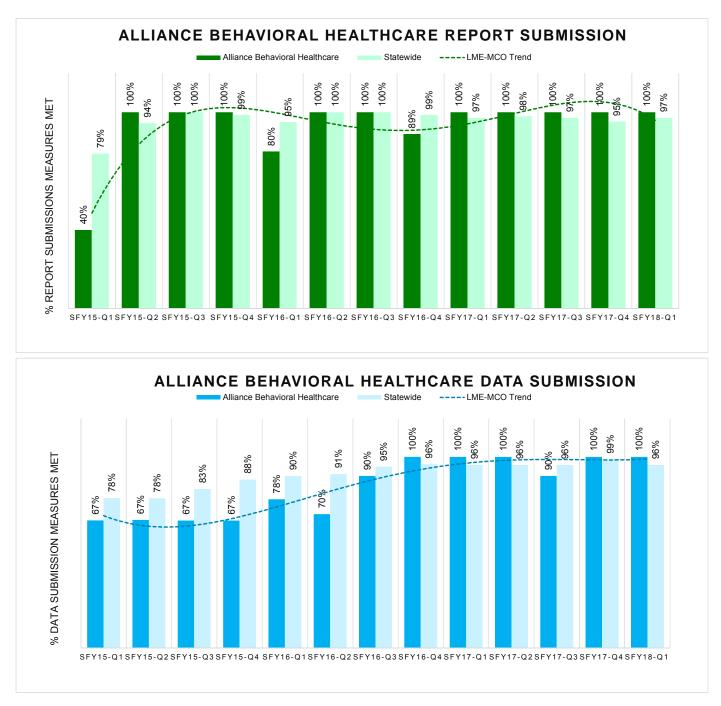
6 (85.7%)

Notes:

1. \bigstar = Met the Performance Contract Standard. N/A = Not Applicable this quarter.



Percent of Report and Data Submission Requirements Met SFY2015 - SFY2018 Q1

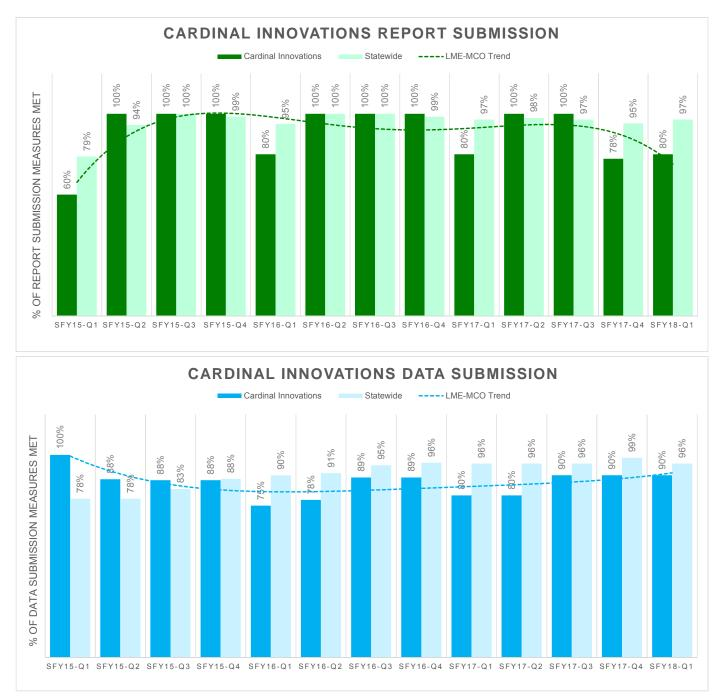


These graphs show Alliance Behavioral Healthcare's overall performance compared with the state average (timeliness, completeness, accuracy) on submitting reports and data to the Division of MH/DD/SAS each quarter for the time period indicated as required by the DHHS - LME-MCO Performance Contract. Reporting requirements are attached to this report. The first set of graphs shows the percentage of report submission measures that were met, and the second set of graphs shows the percentage of data submission measures that were met.





Percent of Report and Data Submission Requirements Met SFY2015 - SFY2018 Q1



These graphs show Cardinal Innovations' overall performance compared with the state average (timeliness, completeness, accuracy) on submitting reports and data to the Division of MH/DD/SAS each quarter for the time period indicated as required by the DHHS - LME-MCO Performance Contract. Reporting requirements are attached to this report. The first set of graphs shows the percentage of report submission measures that were met, and the second set of graphs shows the percentage of data submission measures that were met.





Percent of Report and Data Submission Requirements Met SFY2015 - SFY2018 Q1



These graphs show Eastpointe's overall performance compared with the state average (timeliness, completeness, accuracy) on submitting reports and data to the Division of MH/DD/SAS each quarter for the time period indicated as required by the DHHS - LME-MCO Performance Contract. Reporting requirements are attached to this report. The first set of graphs shows the percentage of report submission measures that were met, and the second set of graphs shows the percentage of data submission measures that were met.





Percent of Report and Data Submission Requirements Met SFY2015 - SFY2018 Q1

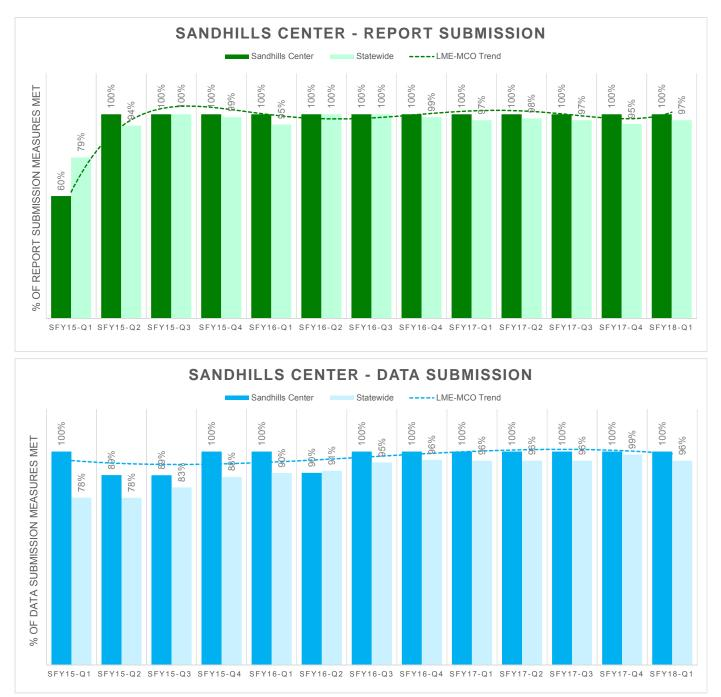


These graphs show Partners Behavioral Health Management's overall performance compared with the state average (timeliness, completeness, accuracy) on submitting reports and data to the Division of MH/DD/SAS each quarter for the time period indicated as required by the DHHS - LME-MCO Performance Contract. Reporting requirements are attached to this report. The first set of graphs shows the percentage of report submission measures that were met, and the second set of graphs shows the percentage of data submission measures that were met.





Percent of Report and Data Submission Requirements Met SFY2015 - SFY2018 Q1



These graphs show Sandhill Center's overall performance compared with the state average (timeliness, completeness, accuracy) on submitting reports and data to the Division of MH/DD/SAS each quarter for the time period indicated as required by the DHHS - LME-MCO Performance Contract. Reporting requirements are attached to this report. The first set of graphs shows the percentage of report submission measures that were met, and the second set of graphs shows the percentage of data submission measures that were met.





Percent of Report and Data Submission Requirements Met SFY2015 - SFY2018 Q1



These graphs show Trillium Health Resources's overall performance compared with the state average (timeliness, completeness, accuracy) on submitting reports and data to the Division of MH/DD/SAS each quarter for the time period indicated as required by the DHHS - LME-MCO Performance Contract. Reporting requirements are attached to this report. The first set of graphs shows the percentage of report submission measures that were met, and the second set of graphs shows the percentage of data submission measures that were met. Data for SFY2015 represents the average of ECBH and CoastalCare the year prior to their merger to form Trillium Health Resources.





Percent of Report and Data Submission Requirements Met SFY2015 - SFY2018 Q1



These graphs show Vaya Health's overall performance compared with the state average (timeliness, completeness, accuracy) on submitting reports and data to the Division of MH/DD/SAS each quarter for the time period indicated as required by the DHHS - LME-MCO Performance Contract. Reporting requirements are attached to this report. The first set of graphs shows the percentage of report submission measures that were met, and the second set of graphs shows the percentage of data submission measures that were met.



			SF	Y 2017 - 2018 Performance Contract Reports/Data Rec	quirements		
Requirement	DMH/DD/SAS Report Contact	LME Actions	Reporting Schedule	Guidelines & Reports	Legislative citation for the requirement to collect the information or Allocation letter.	Description of how DMH staff uses the information.	Who uses the summary information/report.
Monthly Financial Report	Jay Dixon (919) 733-7013 Jay.Dixon@dhhs.nc.gov	LME submits a Monthly Financial Report on a monthly basis by the 20th of the following month or next day of business on a weekend or holiday.	Monthly	Audits for all LME's are required to go to the Local Government Commission for Review and Approval.	Financial Status Report required by APSM 75 1, T10:14C.1102, report requested by the DHHS Controller's Office.	The data is monitored to determine County funding provided to the LME/MCO. The data is monitored to determine if revenues are exceeding expenditures. It also assists the budget office in determining whether an LME needs some level of financial monitoring.	Budget Office
Substance Abuse/Juvenile Justice Initiative Quarterly Report	Rachel Johnson (919) 715-2771 Rachel.Johnson@dhhs.nc.gov	LME submits a monthly Substance Abuse/ Juvenile Justice Initiative Report. Reports are accurate and complete and are received monthly by the 20th of the following month or next day of business on a weekend or holiday.	Quarterly	Monthly Reports are submitted electronically at: https://uncg.qualtrics.com/SE/?SID=SV_eE7EAp3eCOVqeBD&RID=MLRP_e9B5sBU39wc cUKN&Q_CHL=email Reports available on DMH/DD/SAS website: http://www.jjsamhp.org/publications/	NC General Statute 122C-115.4	Report is submitted to federal office as part of block grant reporting	DMH Office; Secretary's Office
Work First Initiative Quarterly Reports	Starleen Scott Robbins (919) 715-2774 Starleen.Scott-Robbins@dhhs.nc.gov	LME submits a quarterly Work First Initiative Report by the 20th of the month following the end of the quarter. The reports are due to DMH/DD/SAS on October 15th (for July - September), January 15th (for October - December), April 15th (for January - March), and July 15th (for April - June). Reports are accurate and complete and are received by the due date.	Quarterly	Website under re-construction.	NC General Statute 108A-25.2; G.S. 108A- 29.1; NC DSSFNS 290	Report is submitted to federal office as part of block grant reporting and to State DSS for legislative reporting.	DMH Office; Secretary's Office; NC Legislature; NC Division of Social Services
System of Care Report	Eric Harbour (919) 715-2774 Eric.Harbour@dhhs.nc.gov	LME/MCO's submit semi-annual System of Care Reports. The first reporting period (July-December)/ reports are due by January 15th. The second reporting period (January-June) reports are due by July 15th	Semi-annually	SOC information: http://www.ncdhhs.gov/mhddsas/services/serviceschildfamily/index.htm	NC General Statute 122C-115.4.	Data is used in the System of Care Year end Activity report. In addition the data is reported as a part of the MH Block Grant	DMH Leadership; Internal staff.
Client Data Warehouse (CDW) Admissions Client Data Warehouse (CDW) ICD-9 Diagnosis Client Data Warehouse (CDW) Unknown Data	-	LME collects and submits required CDW record types by the 15th of each month. LME collects and submits required CDW record types by the 15th of each month. Data has been entered in all required fields. LME collects and submits required CDW record types by the 15th of each month. Required fields contain a value other than "unknown." LME collects and submits required CDW record types by the 15th of each month. Required fields contain a value other than "unknown." LME collects and submits required CDW record types by the 15th of each month. Required fields contain a value other than "unknown." LME collects and submits required CDW record types by the 15th of each month. Open clients who are enrolled in a benefit plan and receive a billable service will have a completed identifying record (record type 10) and a completed demographic record (record type 11) in CDW within 30 days of the beginning date of service on the paid claims record.	Quarterly df			Report is submitted to federal office as part of block grant reporting	
(admissions) Client Data Warehouse (CDW) Unknown Data (discharges) Client Data Warehouse (CDW) Identifying & Demographic Records	Matthew McMorran (919) 733-4460 Matthew.McMorran@dhhs.nc.gov			CDW Reporting Requirements Manual website: http://www.nodhhs.gov/mhddsas/statspublications/Publications/CDW/cdwtechspecsv1.12.p dfReports available on DMH/DD/SAS website: http://www.nodhhs.gov/mhddsas/providers/CDW/index.htm			DMH Office; Secretary's Office; NC Legislature; Federal Reporting
Client Data Warehouse (CDW) Drug of Choice Client Data Warehouse (CDW) - Episode Completion Record	-	LME collects and submits required CDW record types by the 15th of each month. A drug of choice record (record type 17) is completed within 60 days of the beginning date of services for clients enrolled in any of the following benefit plans: ASCDR, ASTER, ASWOM, and CSSAD. LME collects and submits required Client Data Warehouse (CDW) record types by the 15th of each month (1 quarter lag time). LME must submit discharge record (12) for clients that does not show any activity in 60 days or must follow CDW flow chart.					
NC-TOPPS Update Interviews	Jennifer Bowman, (919) 733-0696 Jennifer.Bowman@dhhs.nc.gov	LMEs are responsible for assuring that service providers conduct Initial and Update Interviews at appropriate intervals with consumers who qualify for NC-TOPPS.	Quarterly	NC-TOPPS Guidelines and Dashboard is available on DMH/DD/SAS website: http://www.ncdhhs.gov/mhddsas/providers/NCTOPPS/index.htm	NC General Statute 122C-115.4.	Report is submitted to federal office as part of block grant reporting	DMH Office; DMA Office; Secretary's Office; NC Legislature; Federal Reporting
NC Support Needs Assessment Profile (NC- SNAP)	Rachel Noel (919) 715-1294 Rachel.Noel@dhhs.nc.gov	LME, through providers, collects and enters annual NC-SNAP assessments into the NC-SNAP web base application for all consumers receiving DD services and initial contact NC-SNAP assessments for all consumers waiting for DD service.	Quarterly	NC-SNAP information is available of the DMH/DD/SAS website: http://www.ncdhhs.gov/mhddsas/providers/NCSNAP/index.htm	NC General Statute 122C-115.4.	The NC-SNAP measures an individual's level of intensity of need for developmental disabilities (DD) supports and services.	DMH Office; Secretary's Office; NC Legislature; Federal Reporting
SAPTBG Compliance Report	DeDe Severino (919) 733-0696 Dede.Severino@dhhs.nc.gov	Each LME submits a semi-annual SAPTBG Compliance Report by the 20th of the month following the end of the semi-annual (6 month) period (usual due dates are January 20th and July 20th). Reports are accurate and complete, show at least 48 hours of Synar activity for the reporting period, and are received by the due date.	Semi-annually	The SAPTBG Compliance Report template available on DMH/DD/SAS website: http://www.ncdhhs.gov/mhddsas/statspublications/Forms/index.htm#formsIme SAMHSA Synar report includes NC data:SAMHSA Synar report includes NC data: http://www.samhsa.gov/prevention/2011-Annual-Synar-Report.pdf	NC General Statute 122C-115.4	Aggregate data from the report is submitted to federal office as part of block grant reporting	DMH Office; Secretary's Office
National Core Indicators (NCI) Consents and Pre- Surveys	Karen Feasel, (919) 733-0696 Karen. Feasel@dhhs.nc.gov	LME annually submits within the specified timeframes the required numbers of completed consent, background, and pre-survey forms for selected individuals who consent to participate in the adult consumer survey, and family/guardian addresses for individuals selected for the mailed family surveys. All submissions are complete and submitted by the due date.	Annually - Fourth Quarter	DM/DD/SAS-Community Policy Management Section annually sends correspondence to LMEs explaining the NCI process and what is required (e.g. database, consent forms, pre- surveys, refusal forms, and names and addresses of legal guardians/family members). For reports go to the National Core Indicator website: http://www.nationalcoreindicators.org/	NC General Statute 122C-115.4.	Data is sent to HSRI as a part of the NCI national project. Measures are generated as a part of the CAP-MR/DD Waiver project from data.	DMH Office; DMA Office; Secretary's Office; Office of Disability and Health; NC Council of Community Programs; NC Legislature; Federal Reporting.
Geriatric Adult Mental Health Specialty Team Quarterly Report	Debbie Webster (919) 715-2774 Debbie.Webster@dhhs.nc.gov	All funded LMEs submit quarterly reports from GAST programs. The reports are due to DMH/DD/SAS on October 15th, January 15th, April 15th and July 15th.	Quarterly	Recent reports are not available on the web but are available upon request.	Senate Bill 1148.	Tracking program expenditures per LME, number of facilities served, and the number of trainings and consultations provider per facility	DMH Leadership & Internal staff.
PATH Quarterly Report	Debbie Webster (919) 715-2774 Debbie.Webster@dhhs.nc.gov	All funded LME's submit the PATH Quarterly Reports from the PATH Provider. The reports are due to DMH/DD/SAS on October 15th, January 15th, April 15th and July 15th.	Quarterly	Recent reports are not available on the web but are available upon request. SAMHSA PATH Reports: http://pathprogram.samhsa.gov/Path/ProgramInformation.aspx	NC General Statute 122C-115.4. PATH Grant reporting requirements. SAMHSA requirement.	Tracking program expenditures, number of persons served, housed and transitioned to community mental health services for each team	DMH Leadership & Internal staff.
LME Complaint Report	Stacie Forrest (919) 715-3197 Stacie.Forrest@dhhs.nc.gov	The LME submits the complaint reports45 days after the Quarter in which data is collected. The reports are due to DMH/DD/SAS on February 15 (for October - December), May 15 (for Januar) - March) , August 15 (for April - June) and November 15 (for July - September).	Quarterly	Reports can be found at: http://www.nodhhs.gov/mhddsas/statspublications/Forms/index.htm#formsIme	NC General Statute 122C-115.4. 10A NCAC 27G .0609	Looks at LME performance trends. Summary of LME activities reported concerning complaints and consumer rights.	DMH Office and DMA
TBI Quarterly & Annual Reports	Scott Pokorny (919) 715-2255 Scott.Pokorny@dhhs.nc.gov	Quarterly - LMEs report on TBI dollars spent and categories of how it was spent. Annually - LME's report demographic information about the TBI state funds programming.	Quarterly & Annually	Recent reports are not available on the web but are available upon request.	NC Senate Bill 704 and TBI specific allocation	Information is used to report data to the Brain Injury Advisory Council and to monitor performance of the use of services.	DMH Leadership. Brain Injury Advisory Council

			SFY	2017 - 2018 Performance Contract Reports/Data Requ	irements				
Requirement	DMH/DD/SAS Report Contact	LME Actions	Reporting Schedule	Guidelines & Reports	Legislative citation for the requirement to collect the information or Allocation letter.	Description of how DMH staff uses the information	n. Who uses the summary information/report.		
Consumer Perception of	Judy Boone, (919) 733-4460	The LME shall ensure that its providers collect and submit complete information of consumers as required by the DHHS policy, on a timely manner. The LME shall provide information and support to its providers to encourage use of data collected by LME and DHHS for improvement of service quality.	Annually - Third Quarter	DMH/DD/SAS-Community Policy Management Section annually sends correspondence to LMEs providing instructions for submitting the surveys. Reports available on DMH/DD/SAS website: http://www.nodhhs.gov/mhddsas/providers/CDW/consumerperceptionrpts/index.htm	NC General Statute 122C-115.4.	Report is submitted to federal office as part of block grant reporting	DMH Office; Secretary's Office; NC Legislature; Federal Reporting		
LME/MCO Monitoring Report	Patsy.Coleman@dhhs.nc.gov	LME/MCOs report monthly on measures including call center activities, persons served, community psychiatric hospitalizations, authorization requests, claims, and complaints for both the uninsured and persons receiving Medicaid.	Monthly	Reports are sent out via the NC-Council	NC General Statute 122C-115.4.	Data provides performance information on LME/MCO behavioral health system.	DMHDDSAS, DMA and Secretary's Office.		
LME/MCO Performance Measurement & Reporting	Michael Schwartz (919) 733-0696 Michael.Schwartz@dhhs.nc.gov	LME/MCOs report on measures including prevention and early intervention, timely access to care, penetration rates, initiation and engagement in services, crisis and inpatient services, and continuity of care.	Quarterly	Reports can be found at: http://www.ncdhhs.gov/mhddsas/statspublications/Reports/DivisionInitiativeReports/comm unitysystems/index.htm	NC General Statute 122C-115.4.	The data submitted will be used by DMA and DMH/DD/SAS to monitor the quality, access, timeliness and care management operations. Once encounter and shadow claim information is successfully transmitting through NC-TRACKS, DHHS will re- evaluate performance measure reporting requirements.	DMHDDSAS and DMA		
Call Center Access to Care Report	(919) 733-0696	LME maintains a log for each request for service and submits a quarterly report by the 30th of the month following the end of the quarter on access to care provided within the target time standard.	Quarterly	Reports can be found at: http://www.ncdhbs.gov/mhddsas/statspublications/Reports/DivisionInitiativeReports/comm unitysystems/index.htm	NC General Statute 122C-115.4.	Data provides performance information on LME/MCO behavioral health system.	DMHDDSAS		
& Crisis	(919) 715-1294	NC-START Teams collect data and submit to the regional host MCO and Rachel Noell at DMH/DD/SAS; data entered into the NC START database which provides a quarterly and annual summary.	Quarterly		Allocation letters are sent out on an annual basis from the Budget Office. NC START data is submitted to LME through Provider agencies.	Captures number of service events, level of intensity, where referrals come from, etc.	DMH Staff. State Operated Healthcare Facility Staff. Trend analysis is sent to the LME/Host Program.		
Mobile Crisis Services	Art Eccleston art.eccleston@dhhs.nc.gov			Report is no longer required as of 02/15/2015, data	a collected in Monthly Monitoring Report.				
LME Crisis and Inpatient Quarterly Report	Art Eccleston art.eccleston@dhhs.nc.gov			Report is no longer required as of 1/1/14, data c	ollected in Monthly Monitoring Report.				
DD Wait List	Sandy Ellsworth sandy.ellsworth@dhhs.nc.gov			Report is no longer required as of 10/16/13, data	collected in Monthly Monitoring Report.				
Incident Response Improvement System (IRIS)	Glenda Stokes Glenda.Stokes@dhhs.nc.gov		LME is respo	Report is no longer required, DMH/DD/S nsible for monitoring the provider's response to the incident to ensure that necessary steps I		nd to minimize the occurrence of future incidents.			
	Patsy Coleman, Patsy.Coleman@dhhs.nc.gov	Report is currently not required							
Report	Kent Woodson Kent.Woodson@dhhs.nc.gov			Report sent by Hospital to	DMH/DD/SAS				
Housing Activities & Annual Report	Ken.Edminster@dhhs.nc.gov	Report is currently not required							
	Art Eccleston art.eccleston@dhhs.nc.gov			Report is currently no	bt required				

Performance Contract Reporting Requirement

Reports No Longer Required

Reported & Not A Performance Contract Requirement