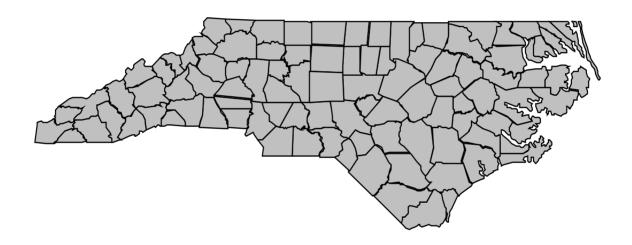
# North Carolina Department of Health and Human Services Division of Mental Health, Developmental Disabilities, and Substance Abuse Services

# SFY 2022 Performance Contract With Local Management Entities - Managed Care Organizations Report/Data Submission Requirements

First Quarter Report July 1, 2021 - September 30, 2021



#### Prepared by

North Carolina Department of Health and Human Services

Division of Mental Health, Developmental Disabilities, and Substance Abuse Services

Quality Management Section

3004 Mail Service Center, Raleigh, NC 27699-3004

(919) 733-0696

ContactDMHQuality@dhhs.nc.gov

November 2021





### Introduction

This is the **First Quarter Report** for SFY 2021-2022 under the Performance Contract between the LME-MCOs and NC DHHS.

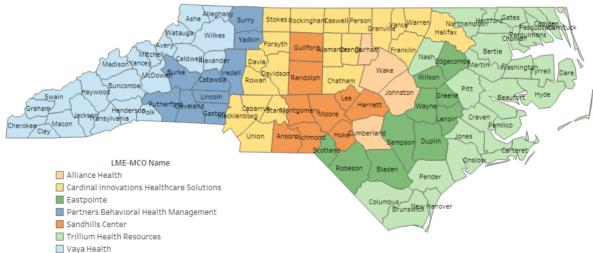
This report tracks LME-MCO performance (timeliness, completeness, accuracy) in submitting required data/reports to the Division of MH/DD/SAS. Some requirements are quarterly while others are semi-annual or annual requirements. For reasons of economy, only those requirements with a report due in the current quarter are included in this report.

The tables on the following pages list the report schedule, provide the performance requirements, and show LME-MCO performance for the current quarter. Data submission/report requirements that have been met are depicted with a star ( $\star$ ) in the standard met column for each report. If the requirement was not met, this column will be blank, and the element that caused the standard not to be met will be shaded red. Graphs at the end show each LME-MCO's overall performance compared with the state average over the past three state fiscal years on meeting reports and data submission requirements.

Overall, the LME-MCOs met **100 percent** of the five report submission requirements and **94 percent** of the nine data submission requirements measured this quarter. **Four** LME-MCOs met the 14 report and data submission requirements this quarter. **Two** LME-MCOs met 13 of the 14 report and data submission requirements this quarter. **One** LME-MCOs met 12 of the 14 report and data submission requirements this quarter.

Items that are marked "N/A" on the Summary of Performance matrix indicate reports or data submission requirements that do not apply to a specific LME-MCO.

## Map of LME-MCOs and the Counties they Serve



### **Questions or Concerns**

If staff of an LME-MCO have questions about any of the individual requirements or believe that information contained in this report is in error, they should contact their LME-MCO liaison within 30 days of the report date. The LME-MCO liaison will assist in getting answers to questions and/or having errors corrected. The Division will publish a revised report at the time of the next quarterly report if corrections are necessary due to Division errors.

## SFY 2022 Performance Contract Report/Data Submission Requirements First Quarter Report

## **Table of Contents**

	rage
Introduction	2
Table of Contents	3
Report Schedule	4
Summary of LME-MCO Performance	5
Report/Data Submission Requirements	
Quarterly Reports	
1. Monthly Financial Reports	6
2. Substance Abuse/Juvenile Justice Initiative Quarterly Report	7
3. Work First Initiative Quarterly Reports	8
Traumatic Brain Injury (TBI) Services Quarterly Report	9
5. Quarterly Complaints Report	10
6. Client Data Warehouse (CDW) - Admissions	11
7. Client Data Warehouse (CDW) - ICD-9 Diagnosis	12
8. Client Data Warehouse (CDW) - Unknown Data (Admissions)	13
9. Client Data Warehouse (CDW) - Unknown Data (Discharges)	14
10. Client Data Warehouse (CDW) - Identifying and Demographic Records	15
11. Client Data Warehouse (CDW) - Drug of Choice	16
12. Client Data Warehouse (CDW) - Episode Completion Records (SA Clients)	17
14. NC Treatment Outcomes and Program Performance System (3-Month Update)	18
15. NC Treatment Outcomes and Program Performance System (6-Month Update)	19
16. NC Treatment Outcomes and Program Performance System (12-Month Update)	20
LME-MCO Trend Graphs	
Percent of Report and Data Submission Requirements Met Each Quarter From SFY2014 To Current Quarter	21
Performance Contract Reports/Data Requirements	28

## **SFY 2022 Performance Contract Report Schedule**

The table below shows which requirements will be reported by quarter\*

Requirement	1st Qtr Nov 30	2nd Qtr Feb 28	3rd Qtr May 30	4th Qtr Aug 30
1. Monthly Financial Reports	Х	Х	Х	X
2. Substance Abuse/Juvenile Justice Initiative Quarterly Report	Х	Х	Х	X
3. Work First Initiative Quarterly Reports	Х	Х	Х	Х
4. Traumatic Brain Injury (TBI) Services Quarterly Report	Х	Х	Х	Х
5. Quarterly Complaints Report	Х	Х	Х	Х
6. Client Data Warehouse (CDW) - Admissions	Х	Х	Х	Х
7. Client Data Warehouse (CDW) - Diagnosis Record	Х	Х	Х	Х
8. Client Data Warehouse (CDW) - Unknown Data (Admissions)	Х	Х	Х	Х
9. Client Data Warehouse (CDW) - Unknown Data (Discharges)	Х	Х	Х	Х
10. Client Data Warehouse (CDW) - Identifying and Demographic Records	Х	Х	Х	Х
11. Client Data Warehouse (CDW) - Drug of Choice	Х	Х	Х	Х
12. Client Data Warehouse (CDW) - Episode Completion Record (SA Clients)	Х	Х	Х	Х
13. NC Treatment Outcomes and Program Performance System (Initial)	R	eport un	der revisi	on
14. NC Treatment Outcomes and Program Performance System (3-Month Update)	Х	Х	Х	Х
15. NC Treatment Outcomes and Program Performance System (6-Month Update)	Х	Х	Х	Х
16. NC Treatment Outcomes and Program Performance System (12-Month Update)	Х	Х	Х	Х
17. System of Care Report		Х		Х
18. SAPTBG Compliance Report		Х		Х
19. National Core Indicators (NCI) Consents, Pre-Surveys, and Mail Surveys				Х
20. Traumatic Brain Injury (TBI) Services Annual Report				Х

<sup>\*</sup>The dates listed for the quarterly reports are the scheduled dates for the Division to publish the Performance Contract Report. For this to happen, LME-MCO required reports are due to the Division's Report Contact/Requirement Sponsor by the due date indicated on the report (typically the end of the month prior to publishing), and the Report Contact/Requirement Sponsor's reports are due to the Division's Quality Management Section by the 15th of the month indicated above.

## SFY 2022 Performance Contract Report/Data Submission Requirements Summary Of Performance First Quarter Report July 1, 2021 - September 30, 2021

**Data Submission Measures Report Submission Measures** 11. CDW - Drug of Choit · SA/JJ Initiative 10. CDW - Ider 9 \*  $\bigstar$ 5 5 \* \* \* 8 9 \* \* \* \* \* \* 100% 89% Alliance Health 5 \* \* \* \*  $\bigstar$  $\bigstar$ \* \* \* \* \* \* \*  $\bigstar$ 5 100% 9 9 100% Cardinal Innovations Healthcare 5  $\bigstar$ \*  $\bigstar$ \*  $\bigstar$ \* \* \* \* \* \* \*  $\bigstar$ Eastpointe 5 100% 8 9 89% 5 5 100% \*  $\star$  $\star$  $\star$ \* 9 100% \*  $\bigstar$ \* \* \*  $\bigstar$ \* \*  $\star$ Partners Health Management 9 \* \* \* \* \* \* \* \* Sandhills Center 5 5 100% \* 9 100% \* \* \* 9 5 \* \* \* \*  $\bigstar$ 7 \* \* \* \* \* \*  $\bigstar$ 5 100% 78% Trillium Health Resources 9  $\bigstar$  $\bigstar$ \*  $\bigstar$ \* \* \*  $\bigstar$ \* Vaya Health 5 5 100% \* 9 9 100% \* \* \* \* 100% 7 7 7 7 7 94% 7 7 7 7 5 7 STATEWIDE - Number 6 6 STATEWIDE - Percent 100.0% 100.0% 100.0% 100.0% 100.0% 100.0% 100.0% 100.0% 100.0% 100.0% 71.4% 85.7% 85.7% 100.0%

- \* This column shows the total number of **report submission** measures that apply this quarter. Some requirements are quarterly while others are semi-annual or annual requirements.
- ★ Indicates the LME-MCO met the performance standard for the measure.
  - Percents that are highlighted green indicate the LME-MCO met the performance standards for at least 65% of the measures in the respective category (e.g. report submission and/or data submission).

    Meeting the performance standards for at least 65% of the measures is one of the factors considered in LME-MCO monitoring decisions.
- N/A Indicates measures that were not applicable this quarter.

%

### 1. Monthly Financial Reports

<u>Performance Requirement</u>: LME-MCO submits all required monthly financial reports in acceptable format, completeness, and accuracy by the 20th of the month (or next business day if the due date is a weekend or holiday) following the month covered by the report. For example, the financial report covering the month of Jan is due by Feb 20.

SFY 2022 Standard:

Reports are accurate, complete, and received by the due date.

	JUN Report	Due 7/20/21	JUL Report	Due 8/20/21	AUG Report	Due 9/20/21	
LME-MCO	Date Received <sup>2</sup>	Accurate, Complete	Date Received <sup>2</sup>	Accurate, Complete	Date Received <sup>2</sup>	Accurate, Complete	Standard Met <sup>1</sup>
Alliance Health	7/1/21	Yes	8/1/21	Yes	9/1/21	Yes	*
Cardinal Innovations Healthcare	7/1/21	Yes	8/1/21	Yes	9/1/21	Yes	*
Eastpointe	7/1/21	Yes	8/1/21	Yes	9/1/21	Yes	*
Partners Health Management	7/1/21	Yes	8/1/21	Yes	9/1/21	Yes	*
Sandhills Center	7/1/21	Yes	8/1/21	Yes	9/1/21	Yes	*
Trillium Health Resources	7/1/21	Yes	8/1/21	Yes	9/1/21	Yes	*
Vaya Health	7/1/21	Yes	8/1/21	Yes	9/1/21	Yes	*

Number and Percent of LME-MCOs that met the Performance Standard:

7 (100%)

- 1. ★ = Met the Performance Contract Standard.
- 2. Red shading indicates reports that are not received by the due date or are not accurate and complete.

## SFY 2022 Performance Contract Data/Report Submission Requirements First Quarter Report

July 1, 2021 - September 30, 2021

### 2. Substance Abuse/Juvenile Justice Initiative Quarterly Reports

Performance Requirement: LME-MCO submits a quarterly SA/Juvenile Justice Initiative Report by the 20th of the month following the end of the quarter (or next business day if the due date is a weekend or holiday).

SFY 2022 Standard:

All reports are accurate and complete and are received no later than 10 days after the due date.

	1st Qtr Report Due 10/20/21									
LME-MCO	Juvenile	Detention	JJSAMH P							
	Date Received <sup>2</sup>	Accurate And Complete	Date Received <sup>2</sup>	Accurate And Complete	Standard Met <sup>1</sup>					
Alliance Health	10/8/21	Yes	10/8/21	Yes	*					
Cardinal Innovations Healthcare	10/15/21	Yes	10/15/21	Yes	*					
Eastpointe			10/4/21	Yes	*					
Partners Health Management			10/10/21	Yes	*					
Sandhills Center	10/2/21	Yes	10/15/21	Yes	*					
Trillium Health Resources	10/10/21	Yes	10/11/21	Yes	*					
Vaya Health	10/15/21	Yes	10/15/21	Yes	*					

Number of Percent of LME-MCOs that Met the SFY2022 Standard:

7 (100%)

- 1. ★ = Met the Performance Contract Standard. **N/A** = Not Applicable this quarter.
- 2. Reports that are not complete or that were received >10 days after the due date are shaded red.
- 3. Reports with Italicized dates and yellow shading were received within 10 days after the due date.
- 4. Reports that are shaded gray do not have a program and do not have a reporting requirement.
- 5. Vaya Health did not submit a JD Report. They have not had a provider since 10/21/19. In the hiring process.

### 3. Work First Initiative Quarterly Reports

<u>Performance Requirement</u>: LME-MCO submits a quarterly Work First Initiative Report by the 20th of the month following the end of the quarter (or next business day if the due date is a weekend or holiday).

SFY 2022 Standard:

All reports are accurate and complete and are received no later than 10 days after the due date.

	1st Qtr Rep	1st Qtr Report Due 10/20/21							
LME-MCO	Date Received <sup>2</sup>	Date Received <sup>2</sup> 3		Standard Met <sup>1</sup>					
Alliance Health	10/19/2021		Yes	*					
Cardinal Innovations Healthcare	10/14/2021		Yes	*					
Eastpointe	10/18/2021		Yes	*					
Partners Health Management	10/15/2021		Yes	*					
Sandhills Center	10/14/2021		Yes	*					
Trillium Health Resources	10/18/2021		Yes	*					
Vaya Health	10/19/2021		Yes	*					

Number and Percent of LME-MCOs that met the SFY 2022 Standard:

7 (100%)

#### Notes:

- 1. ★ = Met the Performance Contract Standard.
- 2. Dates that are shaded red indicate reports received >10 days after the due date.

Dates with yellow shading are within 10 days after the due date.

3. ✓ = An extension was granted.

## 4. Quarterly Traumatic Brain Injury (TBI) Services Report

<u>Performance Requirement</u>: LME-MCO submits all required Traumatic Brain Injury (TBI) Services reports in acceptable format by the following due dates (or next business day if the due date is a weekend or holiday):

- First quarter report = Dec 31.
- Second quarter report = Mar 31.
- Third quarter report = Jun 30.
- Fourth quarter report = Aug 31.
- Annual report = Jul 31.

### SFY 2022 Standard:

Reports are accurate, complete, and received by the due date.

LME-MCO	4th Qtr Report Due 8/31/21								
LIVIE-IVICO	Date Received <sup>2</sup>	3	Accurate, Complete	Standard Met <sup>1</sup>					
Alliance Health	8/31/21		Yes	*					
Cardinal Innovations Healthcare	8/31/21		Yes	*					
Eastpointe	8/16/21		Yes	*					
Partners Health Management	7/31/21		Yes	*					
Sandhills Center	8/16/21		Yes	*					
Trillium Health Resources	8/16/21		Yes	*					
Vaya Health	8/31/21		Yes	*					

Number and Percent of LME-MCOs that met the Performance Standard:

7 (100%)

- 1. ★ = Met the Performance Contract Standard.
- 2. Red shading indicates reports that are not received by the due date or are not accurate and complete.
- 3. ✓ = An extension was granted.

### 5. Quarterly Complaints Report

<u>Performance Requirement</u>: LME-MCO submits all required Complaints reports in acceptable format by the following due dates (or next business day if the due date is a weekend or holiday):

- First quarter report = Nov 15.
- Second quarter report = Feb 15.
- Third quarter report = May 15.
- Fourth quarter report = Aug 15.

### SFY 2022 Standard:

Reports are accurate, complete, and received by the due date.

LME-MCO	1st Qtr Report Due 11/15/21								
LIVIE-IVICO	Date Received <sup>2</sup>	Accurate, Complete	Standard Met <sup>1</sup>						
Alliance Health	11/4/21	Yes	*						
Cardinal Innovations Healthcare	11/11/21	Yes	*						
Eastpointe	11/15/21	Yes	*						
Partners Health Management	11/5/21	Yes	*						
Sandhills Center	11/12/21	Yes	*						
Trillium Health Resources	11/15/21	Yes	*						
Vaya Health	11/10/21	Yes	*						

Number and Percent of LME-MCOs that met the Performance Standard:

7 (100%)

- 1. ★ = Met the Performance Contract Standard.
- 2. Red shading indicates reports that are received before the quarter has ended, not received by the due date, or are not accurate and complete.

## 6. Client Data Warehouse (CDW) Admissions

<u>Performance Requirement</u>: LME-MCO submits required CDW record types by the 15th of each month. Submitted admission records (record type 11) are complete and accurate.

The table below shows the number of admissions for which data was submitted to the CDW as of October 31, 2021.

LME-MCO	Facility Code	JUL	AUG	SEP	First Quarter Adm SFY2022	First Quarter Adm SFY2021	Monthly Average SFY2022	Monthly Average SFY2021
Alliance Health	23141	501	510	392	1,403	1,772	468	591
Cardinal Innovations Healthcare	13121	1,760	1,540	430	3,730	5,942	1,243	1,981
Eastpointe	43081	269	262	184	715	901	238	300
Partners Health Management	13141	539	541	1,989	3,069	1,674	1,023	558
Sandhills Center	33031	716	690	638	2,044	2,703	681	901
Trillium Health Resources	43071	1,161	1,047	575	2,783	3,925	928	1,308
Vaya Health	13010	726	677	582	1,985	2,443	662	814
TOTAL ADMISSIONS	5,672	5,267	4,790	15,729	19,360	5,243	6,453	

Data that are shaded are incomplete or appear to be inaccurate (e.g.<100 or <40% of the prior year's quarter total).

## 7. Client Data Warehouse (CDW) Diagnosis Records

<u>Performance Requirement</u>: LME-MCO submits required CDW record types by the 15th of each month. Open clients who are enrolled in a benefit plan and receive a billable service will have a completed diagnosis in CDW within 30 days of the beginning date of service (1 quarter lag time is allowed for submission). A missing diagnosis is defined as DHHS not being able to secure a diagnosis from a service claim (NCTRACKS or Medicaid) or a Record Type 13.

The table below shows the percentage of clients admitted during the prior quarter (April 1, 2021 - June 30, 2021) with a diagnosis completed within 30 days of beginning date of service.

SFY 2022 Standard:

90% of open clients who are enrolled in a target population and receive a billable service have a diagnosis in CDW within 30 days of beginning service.

LME-MCO	Number of Admissions	Number Missing Diagnosis	Number Completed within 30 days	Percent With Records Completed Within 30 Days <sup>2</sup>	Standard Met <sup>1</sup>
Alliance Health	1,572	11	1,561	99%	*
Cardinal Innovations Healthcare	5,348	0	5,348	100%	*
Eastpointe	853	31	822	96%	*
Partners Health Management	1,826	1	1,825	100%	*
Sandhills Center	2,874	0	2,874	100%	*
Trillium Health Resources	4,004	0	4,004	100%	*
Vaya Health	2,026	0	2,026	100%	*
TOTAL	18,503	43	18,460	100%	*

Number and Percent of LME-MCOs that met the SFY 2022 Standard:

7 (100%)

- 1. ★ = Met the Performance Contract Standard.
- 2. Percentages less than 90% are shaded red.

## 8. Client Data Warehouse (CDW) 'Unknown' Value In Mandatory Fields (Admissions)

Performance Requirement: LME-MCO submits required CDW record types by the 15th of each month. Mandatory fields contain a value other than 'unknown' and Living Arrangement contains a value other than 'unknown' or 'other'.

The table below shows the percentage of clients admitted during the prior quarter (April 1, 2021 - June 30, 2021) where all mandatory data fields contain a value other than 'unknown' and Living Arrangement contains a value other than 'unknown' or 'other'.

SFY 2022 Standard: 90% of all mandatory data fields for the prior quarter contain a value other than 'unknown' and Living Arrangement contains a value other than 'unknown' or 'other'.

LME-MCO	Admission Records	County	Race	Ethnicity	Gender	Marital Status	Education	Employment	Veteran Status	Family Income	Family Size	Arrests 30 Days	Health Med Ins	Primary Language	Attendance Self Help	Standard Met <sup>1</sup>
Alliance Health	1,572	100%	100%	100%	100%	100%	100%	100%	100%	100%	100%	100%	100%	100%	100%	*
Cardinal Innovations Healthcare	5,348	100%	100%	100%	100%	100%	100%	100%	100%	100%	100%	100%	100%	100%	100%	*
Eastpointe	853	100%	100%	100%	100%	100%	100%	100%	100%	100%	100%	100%	100%	100%	100%	*
Partners Health Management	1,826	100%	100%	100%	100%	100%	100%	100%	100%	100%	100%	100%	100%	100%	100%	*
Sandhills Center	2,874	100%	100%	100%	100%	100%	100%	100%	100%	100%	100%	100%	100%	100%	100%	*
Trillium Health Resources	4,004	100%	100%	100%	100%	100%	100%	100%	100%	100%	100%	100%	100%	100%	99%	*
Vaya Health	2,026	100%	100%	100%	100%	100%	99%	100%	100%	100%	100%	100%	100%	100%	100%	*
TOTAL	18,503	100%	100%	100%	100%	100%	100%	100%	100%	100%	100%	100%	100%	100%	100%	*

Number and Percent of LME-MCOs that met the SFY 2022 Standard:

7 (100%)

- 1. ★ = Met the Performance Contract Standard.
- 2. Percentages less than 90% are shaded red.

## 9. Client Data Warehouse (CDW) 'Unknown' Value In Mandatory Fields (Discharges)

<u>Performance Requirement</u>: LME-MCO submits required CDW record types by the 15th of each month. Mandatory fields contain a value other than 'unknown' and Living Arrangement contains a value other than 'unknown' or 'other'.

The table below shows the percentage of clients discharged during the prior quarter (April 1, 2021 - June 30, 2021) where all mandatory data fields contain a value other than 'unknown' and Living Arrangement contains a value other than 'unknown' or 'other'.

SFY 2022 Standard:

90% of all mandatory data fields for the prior quarter contain a value other than 'unknown' and Living Arrangement contains a value other than 'unknown' or 'other'.

LME-MCO	Discharge Records	Discharge Reason	Employment Status	Arrests Prior 30 Days	Referral To	Living Arrangement	Attendance Self Help	Standard Met <sup>1</sup>
Alliance Health	2,158	100%	99%	100%	100%	100%	98%	*
Cardinal Innovations Healthcare	2,934	100%	98%	100%	100%	100%	100%	*
Eastpointe	239	100%	100%	100%	100%	100%	100%	*
Partners Health Management	865	100%	99%	100%	100%	100%	100%	*
Sandhills Center	7,215	100%	100%	100%	100%	100%	100%	*
Trillium Health Resources	1,795	100%	100%	100%	100%	100%	99%	*
Vaya Health	1,006	100%	100%	100%	100%	100%	100%	*
TOTAL	16,212	100%	99%	100%	100%	100%	100%	*

Number and Pct of LME-MCOs that met the SFY 2022 Standard:

7 (100%)

- 1. ★ = Met the Performance Contract Standard.
- 2. Percentages less than 90% are shaded red.

## 10. Client Data Warehouse (CDW) Identifying and Demographic Records

<u>Performance Requirement</u>: LME-MCO submits required CDW record types by the 15th of each month. Open clients who are enrolled in a benefit plan and receive a billable service will have a completed identifying record (record type 10) and a completed demographic record (record type 11) in CDW within 30 days of the beginning date of service on the paid claims record.

The table below shows the percentage of clients admitted during the prior quarter (April 1, 2021 - June 30, 2021) with an identifying record and demographic record completed within 30 days of the beginning date of service.

SFY 2022 Standard:

90% of open clients who are enrolled in a benefit plan and receive a billable service have completed identifying and demographic records within 30 days of the beginning date of service.

LME-MCO	Number of Claims <sup>3</sup>	Number Missing Records	Number Completed within 30 days	Percent With Records Completed Within 30 Days <sup>2</sup>	Standard Met <sup>1</sup>
Alliance Health	14,476	37	14,439	100%	*
Cardinal Innovations Healthcare	25,504	101	25,403	100%	*
Eastpointe	9,399	2	9,397	100%	*
Partners Health Management	10,391	14	10,377	100%	*
Sandhills Center	13,856	9	13,847	100%	*
Trillium Health Resources	19,402	68	19,334	100%	*
Vaya Health	16,101	0	16,101	100%	*
TOTAL	109,129	231	108,898	100%	*

Number and Percent of LME-MCOs that met the SFY 2022 Standard:

7 (100%)

- 1. ★ = Met the Performance Contract Standard.
- 2. Percentages less than 90% are shaded red.
- 3. Only includes NCTRACKS claims.

## 11. Client Data Warehouse (CDW) Drug Of Choice Data

<u>Performance Requirement</u>: LME-MCO submits required CDW record types by the 15th of each month. A drug of choice record (record type 17) is completed within 90 days of the beginning date of service for clients enrolled in any of the benefit plans: ASCDR, ASTER, ASWOM, CSSAD and ASOUD.

The table below shows the percentage of open clients in the designated benefit plans (April 1, 2021 - June 30, 2021) with a drug of choice record completed within 90 days of the beginning date of service.

SFY 2022 Standard: 90% of open clients in the designated benefit plans have a drug of choice record completed within 90 days.

LME-MCO	Number of Claims <sup>3</sup>	Number Missing Records	Number Completed within 90 days	Percent With Records Completed Within 90 Days <sup>2</sup>	Standard Met <sup>1</sup>	
Alliance Health	2,603	1	2,602	100%	*	
Cardinal Innovations Healthcare	4,155	55	4,100	99%	*	
Eastpointe	1,619	74	1,545	95%	*	
Partners Health Management	1,838	16	1,822	99%	*	
Sandhills Center	1,201	0	1,201	100%	*	
Trillium Health Resources	3,943	144	3,799	96%	*	
Vaya Health	2,926	8	2,918	100%	*	
TOTAL	18,285	298	17,987	98%	*	

Number and Pct of LME-MCOs that met the SFY 2022 Standard:

7 (100%)

#### Notes:

- 1. ★ = Met the Performance Contract Standard.
- 2. Percentages less than 90% are shaded red.
- 3. Only includes NCTRACKS claims.
- 4. Effective 12/20/18, the completion period changed from 60 to 90 days.

#### **Key To Benefit Plan Abbreviations**

**ASCDR** – Adult Substance Abuse IV Drug Communicable Disease Risk

ASTER – Adult Substance Abuse Treatment Engagement and Recovery

ASWOM - Adult Substance Abuse Women

CSSAD - Child with SA Disorder

ASOUD - Adult Substance Opioid Use Disorder

## 12. Client Data Warehouse (CDW) Episode Completion (Discharge) Record - Substance Abuse Clients

<u>Performance Requirement</u>: LME-MCO submits required CDW record types by the 15th of each month. An episode completion (discharge) record (Record Type 12) is completed for all Substance Abuse consumers who have had no billable service for at least 90 days. This report separately focuses on **Substance Abuse clients** who are identified for reporting to TEDS (Treatment Episodes Data System).

The table below shows the percentage of Substance Abuse clients admitted since October 1, 2006, when this measure began, who during the prior quarter (April 1, 2021 - June 30, 2021) have had a billable service, administrative activity, or if neither occurred for at least 90 days, have submitted an episode completion record.

SFY 2022 Standard:

90% of Substance Abuse clients admitted since October 1, 2006, who have had no billable service, administrative activity, or if neither occurred for at least 90 days, have an episode completion record.

LME-MCO	Number of Clients Admitted Since October 1, 2006	Number <u>without</u> Appropriate Activity or an Episode Completion Record <sup>3</sup>	Number <u>with</u> Appropriate Activity or an Episode Completion Record⁴	Percent <u>with</u> Appropriate Activity or an Episode Completion Record <sup>2</sup>	Standard Met <sup>1</sup>
Alliance Health	411	119	292	71%	
Cardinal Innovations Healthcare	1,756	21	1,735	99%	*
Eastpointe	308	40	268	87%	
Partners Health Management	434	1	433	100%	*
Sandhills Center	358	1	357	100%	*
Trillium Health Resources	1,225	40	1,185	97%	*
Vaya Health	666	2	664	100%	*
TOTAL	5,158	224	4,934	96%	*

Number and Pct of LME-MCOs that met the SFY 2022 Standard:

5 (71.4%)

- 1. ★ = Met the Performance Contract Standard.
- 2. Percentages less than 90% are shaded red.
- 3. Number without a billable service or administrative activity for at least 90 days, and an Episode Completion Record was not submitted.
- 4. Number with a billable service, administrative activity, or if neither occurred for at least 90 Days, an Episode Completion Record was submitted.
- 5. Effective 12/20/18, the completion period changed from 60 to 90 days.

## 14. NC Treatment Outcomes and Program Performance System (NC-TOPPS) 3 Month Update Assessments

<u>Performance Requirement</u>: The LME-MCO, through providers, will collect outcomes information on its consumers following sampling methods and reporting schedules for the instrument being used. The instrument used will depend on the type of consumer. The NC-TOPPS is required for all MH/SA consumers ages six and older and shall be entered in the web-based system within 30 days of completion of the assessment as specified in the NC-TOPPS Implementation Guidelines. An update assessment must be completed within two weeks before or after the required update month (e.g. 3-months, 6-months, 12-months, 18-months, etc). All update assessments shall be complete and accurate. The DMH/DD/SAS shall annually sample consumers with initial assessments to determine the timeliness and accuracy of 3-month update assessments. The 3-month update assessments shall be administered between 76 and 104 days after the initial assessment. To ensure accuracy and completeness, the updates reported below were for initial assessments that occurred 6 months ago<sup>1</sup>.

#### SFY 2022 Standard:

90% of the expected update forms are received and are timely.

	5	Red	ceipt	Time			
LME-MCO	Expected # of Update Instruments	# of Update Assessments Received	% of Expected Assessments Received <sup>3</sup>	# of Update Assessments Received On-Time  # of Update % of Expected Assessments Received On-Time³		Standard Met <sup>2</sup>	
Alliance Health	907	898	99.0%	872	96.1%	*	
Cardinal Innovations Healthcare	1,601	1,548	96.7%	1,480	92.4%	*	
Eastpointe	1,027	1,027	100.0%	1,027	100.0%	*	
Partners Health Management	971	935	96.3%	875	90.1%	*	
Sandhills Center	857	856	99.9%	810	94.5%	*	
Trillium Health Resources	1,642	1,537	93.6%	1,430	87.1%		
Vaya Health	1,233	1,189	96.4%	1,141	92.5%	*	
Totals	8,238	7,990	97.0%	7,635	92.7%	*	

Number and Percent of LME-MCOs that met the SFY 2022 Standard:

6 (85.7%)

- 1. Based on initial assessments that occurred Jan Mar 2021.
- ★ = Met the Performance Contract Standard.
- 3. Percentages less than 90% are shaded red.

## 15. NC Treatment Outcomes and Program Performance System (NC-TOPPS) 6 Month Update Assessments

<u>Performance Requirement</u>: The LME-MCO, through providers, will collect outcomes information on its consumers following sampling methods and reporting schedules for the instrument being used. The instrument used will depend on the type of consumer. The NC-TOPPS is required for all MH/SA consumers ages six and older and shall be entered in the web-based system within 30 days of completion of the assessment as specified in the NC-TOPPS Implementation Guidelines. An update assessment must be completed within two weeks before or after the required update month (e.g. 3-months, 6-months, 12-months, 18-months, etc). All update assessments shall be complete and accurate. The DMH/DD/SAS shall annually sample consumers with initial assessments to determine the timeliness and accuracy of 6-month update assessments. The 6-month update assessments shall be administered between 166 and 194 days after the initial assessment. To ensure accuracy and completeness, the updates reported below are for initial assessments that occurred 9 months ago<sup>1</sup>.

#### SFY 2022 Standard:

90% of the expected update forms are received and are timely.

	France at a difficult	Red	ceipt	Time			
LME-MCO	Expected # of Update Instruments	# of Update % of Expected Assessments Received Received <sup>3</sup>		# of Update % of Expected Assessments Assessments Received Received On-Time On-Time <sup>3</sup>		Standard Met <sup>2</sup>	
Alliance Health	958	952	99.4%	932	97.3%	*	
Cardinal Innovations Healthcare	1,702	1,672	98.2%	1,649	96.9%	*	
Eastpointe	932	932	100.0%	931	99.9%	*	
Partners Health Management	897	870	97.0%	848	94.5%	*	
Sandhills Center	874	873	99.9%	835	95.5%	*	
Trillium Health Resources	1,779	1,669	93.8%	1,567	88.1%		
Vaya Health	1,208	1,191	98.6%	1,162	96.2%	*	
Totals	8,350	8,159	97.7%	7,924	94.9%	*	

Number and Percent of LME-MCOs that met the SFY 2022 Standard:

6 (85.7%)

- 1. Based on initial assessments that occurred Oct Dec 2020.
- 2. ★ = Met the Performance Contract Standard.
- 3. Percentages less than 90% are shaded red.

## 16. NC Treatment Outcomes and Program Performance System (NC-TOPPS) 12 Month Update Assessments

<u>Performance Requirement</u>: The LME-MCO, through providers, will collect outcomes information on its consumers following sampling methods and reporting schedules for the instrument being used. The instrument used will depend on the type of consumer. The NC-TOPPS is required for all MH/SA consumers ages six and older and shall be entered in the web-based system within 30 days of completion of the assessment as specified in the NC-TOPPS Implementation Guidelines. An update assessment must be completed within two weeks before or after the required update month (e.g. 3-months, 6-months, 12-months, 18-months, etc). All update assessments shall be complete and accurate. The DMH/DD/SAS shall annually sample consumers with initial assessments to determine the timeliness and accuracy of 12-month update assessments. The 12-month update assessments shall be administered between 351 and 379 days after the initial assessment. To ensure accuracy and completeness, the updates reported below were for initial assessments that occurred 15 months ago<sup>1</sup>.

#### SFY 2022 Standard:

90% of the expected update forms are received and are timely.

	E	Red	ceipt	Time			
LME-MCO	Expected # of Update Instruments	# of Update Assessments Received  # of Expected Assessments Received  # of Expected Assessments Received		# of Update % of Expected Assessments Assessments Received Received On-Time On-Time <sup>3</sup>		Standard Met <sup>2</sup>	
Alliance Health	877	865	98.6%	848	96.7%	*	
Cardinal Innovations Healthcare	1,772	1,741	98.3%	1,712	96.6%	*	
Eastpointe	861	847	98.4%	847	98.4%	*	
Partners Health Management	870	828	95.2%	817	93.9%	*	
Sandhills Center	985	980	99.5%	955	97.0%	*	
Trillium Health Resources	1,766	1,708	96.7%	1,646	93.2%	*	
Vaya Health	1,039	1,023	98.5%	1,014	97.6%	*	
Totals	8,170	7,992	97.8%	7,839	95.9%	*	

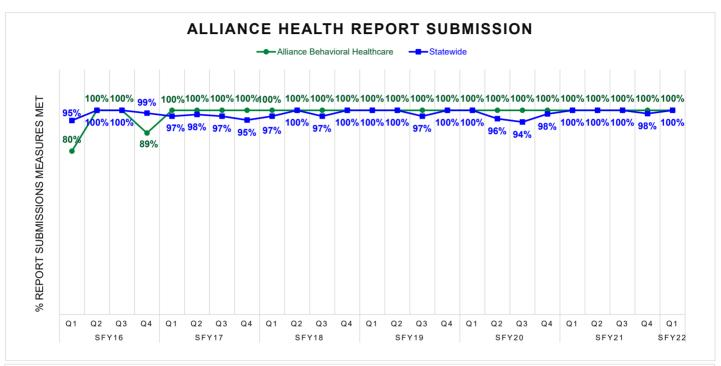
Number and Percent of LME-MCOs that met the SFY 2022 Standard:

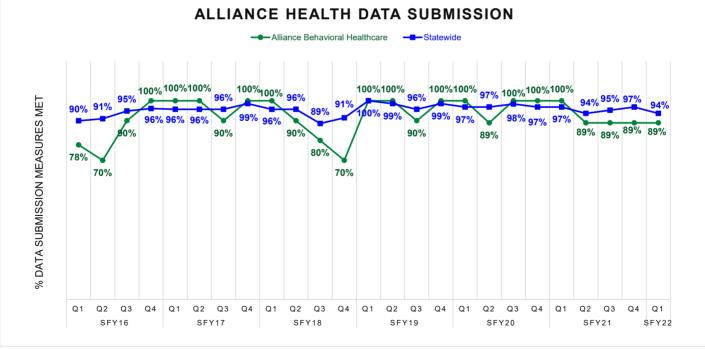
7 (100%)

- 1. Based on initial assessments that occurred Apr Jun 2020.
- 2. ★ = Met the Performance Contract Standard.
- 3. Percentages less than 90% are shaded red.



### Percent of Report and Data Submission Requirements Met SFY2014 - SFY2022 Q1



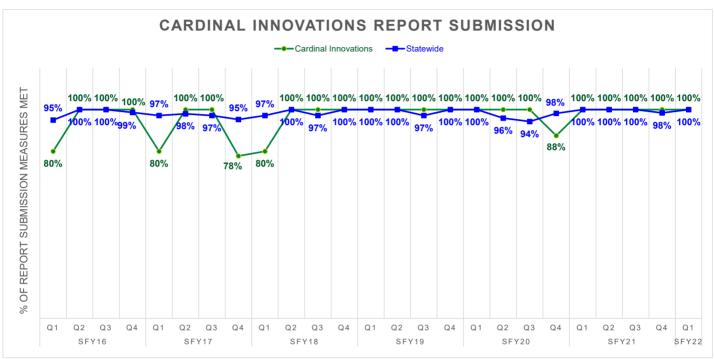


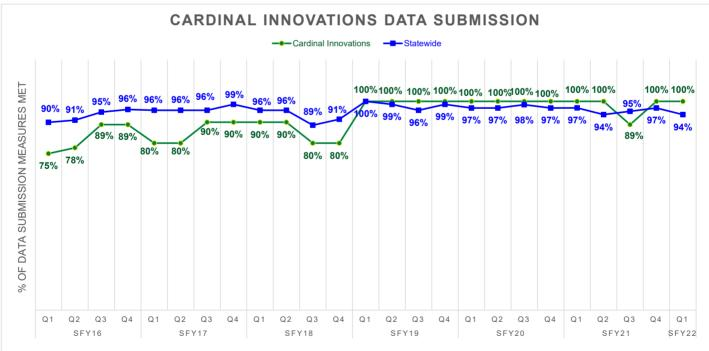
These graphs show Alliance Behavioral Healthcare's overall performance compared with the state average (timeliness, completeness, accuracy) on submitting reports and data to the Division of MH/DD/SAS each quarter for the time period indicated as required by the DHHS - LME-MCO Performance Contract. Reporting requirements are attached to this report. The first set of graphs shows the percentage of report submission measures that were met, and the second set of graphs shows the percentage of data submission measures that were met.





### Percent of Report and Data Submission Requirements Met SFY2014 - SFY2022 Q1



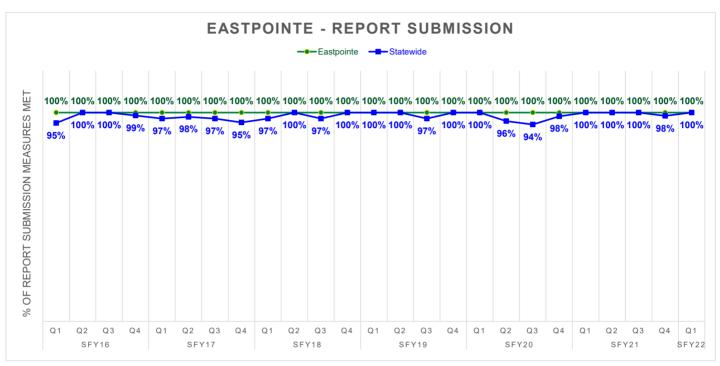


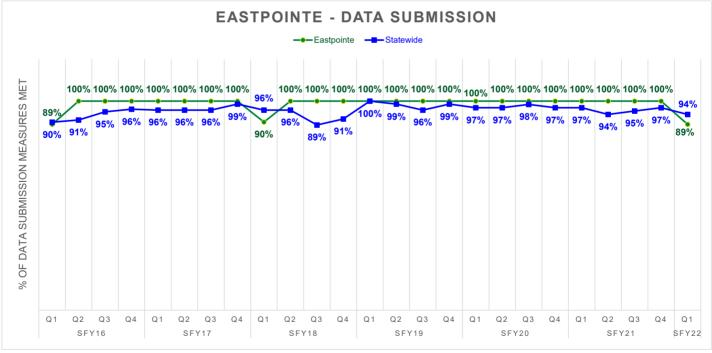
These graphs show Cardinal Innovations' overall performance compared with the state average (timeliness, completeness, accuracy) on submitting reports and data to the Division of MH/DD/SAS each quarter for the time period indicated as required by the DHHS - LME-MCO Performance Contract. Reporting requirements are attached to this report. The first set of graphs shows the percentage of report submission measures that were met, and the second set of graphs shows the percentage of data submission measures that were met.





### Percent of Report and Data Submission Requirements Met SFY2014 - SFY2022 Q1



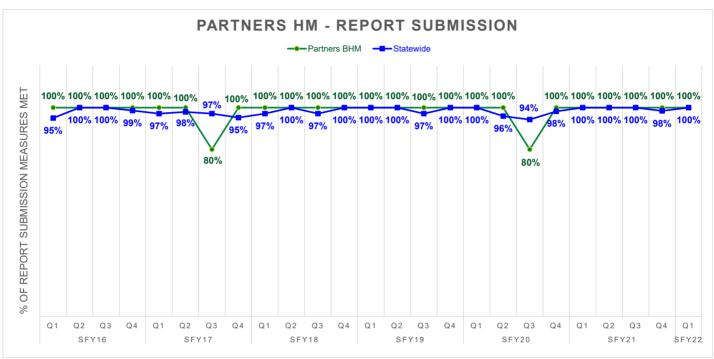


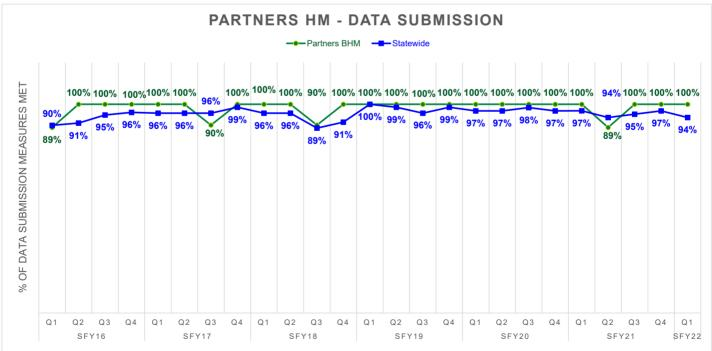
These graphs show Eastpointe's overall performance compared with the state average (timeliness, completeness, accuracy) on submitting reports and data to the Division of MH/DD/SAS each quarter for the time period indicated as required by the DHHS - LME-MCO Performance Contract. Reporting requirements are attached to this report. The first set of graphs shows the percentage of report submission measures that were met, and the second set of graphs shows the percentage of data submission measures that were met.





### Percent of Report and Data Submission Requirements Met SFY2014 - SFY2022 Q1



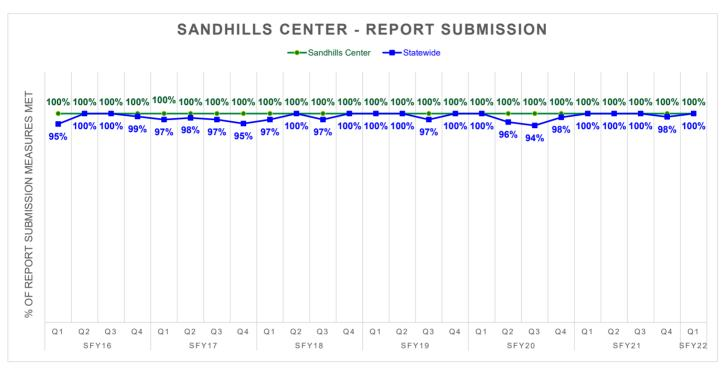


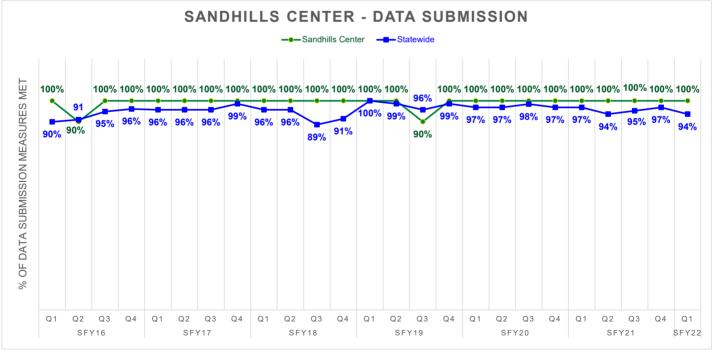
These graphs show Partners Health Management's overall performance compared with the state average (timeliness, completeness, accuracy) on submitting reports and data to the Division of MH/DD/SAS each quarter for the time period indicated as required by the DHHS - LME-MCO Performance Contract. Reporting requirements are attached to this report. The first set of graphs shows the percentage of report submission measures that were met, and the second set of graphs shows the percentage of data submission measures that were met.





### Percent of Report and Data Submission Requirements Met SFY2014 - SFY2022 Q1



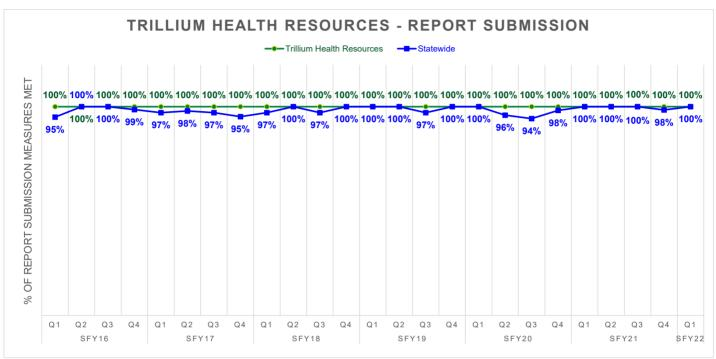


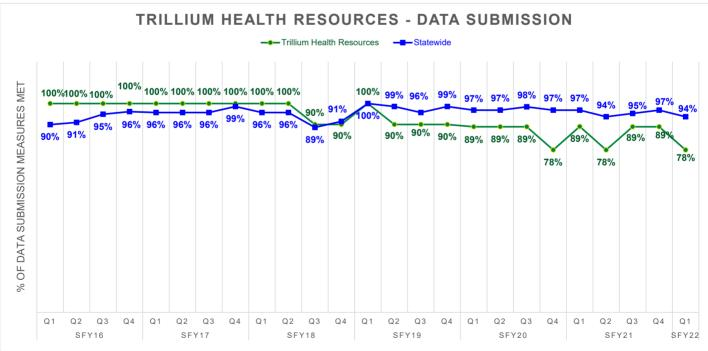
These graphs show Sandhill Center's overall performance compared with the state average (timeliness, completeness, accuracy) on submitting reports and data to the Division of MH/DD/SAS each quarter for the time period indicated as required by the DHHS - LME-MCO Performance Contract. Reporting requirements are attached to this report. The first set of graphs shows the percentage of report submission measures that were met, and the second set of graphs shows the percentage of data submission measures that were met.





### Percent of Report and Data Submission Requirements Met SFY2014 - SFY2022 Q1

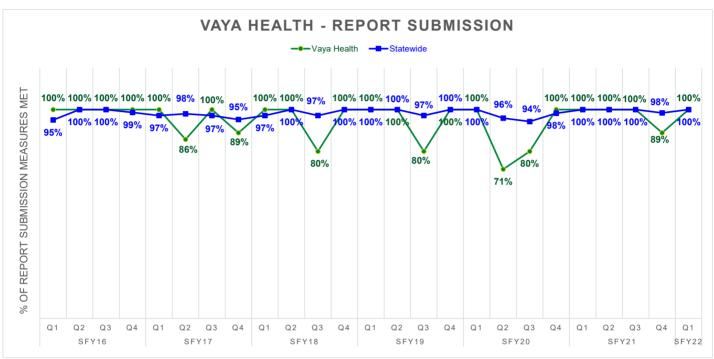


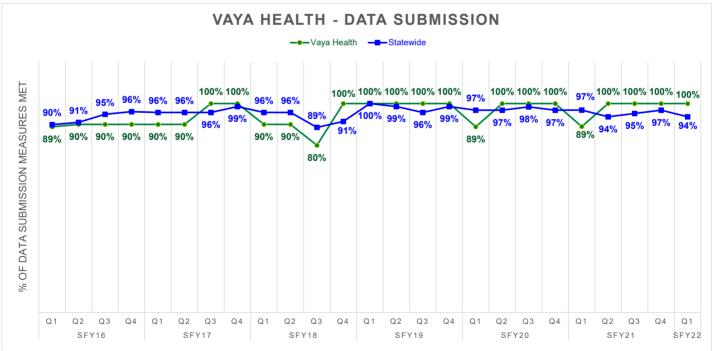


These graphs show Trillium Health Resources's overall performance compared with the state average (timeliness, completeness, accuracy) on submitting reports and data to the Division of MH/DD/SAS each quarter for the time period indicated as required by the DHHS - LME-MCO Performance Contract. Reporting requirements are attached to this report. The first set of graphs shows the percentage of report submission measures that were met, and the second set of graphs shows the percentage of data submission measures that were met. Data for SFY2015 represents the average of ECBH and CoastalCare the year prior to their merger to form Trillium Health Resources.



### Percent of Report and Data Submission Requirements Met SFY2014 - SFY2022 Q1





These graphs show Vaya Health's overall performance compared with the state average (timeliness, completeness, accuracy) on submitting reports and data to the Division of MH/DD/SAS each quarter for the time period indicated as required by the DHHS - LME-MCO Performance Contract. Reporting requirements are attached to this report. The first set of graphs shows the percentage of report submission measures that were met, and the second set of graphs shows the percentage of data submission measures that were met.



### Reports and Data Monitored in the Quarterly Performance Contract Data/Report Submission Requirements Report

Requirement	DMH/DD/SAS Report Contact	LME Actions	Reporting Schedule	Guidelines & Reports	Legislative citation for the requirement to collect the information or Allocation letter.	Description of how DMH staff uses the information.	Who uses the summary information/report.
Monthly Financial Reports	Jay Dixon (919) 715-2051 Jay.Dixon@dhhs.nc.gov	LME submits all required monthly financial reports in acceptable format, completeness, and accuracy by the 20th of the month (or next business day if the due date is a weekend or holday) following the month covered by the report.	Monthly	Audits for all LME's are required to go to the Local Government Commission for Review and Approval.	Financial Status Report required by APSM 75 1, T10:14C.1102, report requested by the DHHS Controller's Office.	The data is monitored to determine County funding provided to the LME/MCO. The data is monitored to determine if revenues are exceeding expenditures. It also assists the budget office in determining whether an LME needs some level of financial monitoring.	Budget Office
Substance Abuse/Juvenile Justice Initiative Quarterly Report	Raquelle Hawkins 984-236-5261 raquelle.hawkins@dhhs.nc.gov	LME-MCO submits a quarterly SA/Juvenile Justice Initiative Report by the 20th of the month following the end of the quarter (or next business day if the due date is a weekend or holiday). All reports are accurate and complete and are received no later than 10 days after the due date.	Quarterly	Monthly Reports are submitted electronically at: https://uncg.qualtrics.com/SE/?SID=SV_eE7EAp3eCOVqeBD&RID=MLRP_e9B5sBU39wc cUKN&Q_CHL=email Reports available on DMH/DD/SAS website: http://www.jjsamhp.org/publications/	NC General Statute 122C-115.4	Report is submitted to federal office as part of block grant reporting	DMHDDSAS Office; NCDHHS Secretary's Office
Work First Initiative Quarterly Reports	Starleen Scott-Robbins (919) 715-2415 Starleen.Scott-Robbins@dhhs.nc.gov	LME-MCO submits a quarterly Work First Initiative Report by the 20th of the month following the end of the quarter (or next business day if the due date is a weekend or holiday). All reports are accurate and complete and are received no later than 10 days after the due date.	Quarterly	Website under re-construction.	NC General Statute 108A-25.2; G.S. 108A- 29.1; NC DSSFNS 290	Report is submitted to federal office as part of block grant reporting and to State DSS for legislative reporting.	DMHDDSAS Office; NCDHHS Secretary's Office; NC Legislature; NC Division of Social Services
TBI Services Quarterly & Annual Reports	Scott Pokorny (919) 715-2255 Scott.Pokorny@dhhs.nc.gov	LME-MCO submits all required Traumatic Brain Injury (TBI) Services reports in acceptable format by the following due dates (or next business day if the due date is a weekend or holiday):  • 1st quarter report = Dec 31.  • 3rd quarter report = Jun 30.  • 4th quarter report = Aug 31.	Quarterly & Annually	Recent reports are not available on the web but are available upon request.	NC Senate Bill 704 and TBI specific allocation	Information is used to report data to the Brain Injury Advisory Council and to monitor performance of the use of services.	DMHDDSAS Leadership. Brain Injury Advisory Council
LME-MCO Quarterly Complaints Report	Glenda Stokes (919) 715-3197 Glenda Stokes@dhhs.nc.gov	LME-MCO submits all required Complaints reports in acceptable format by the following due dates (or next business day if the due date is a weekend or holiday):  • 1st quarter report = Nov 15.  • 2nd quarter report = Feb 15.  • 3rd quarter report = May 15.  • 4th quarter report = Aug 15.	Quarterly	Reports can be found at: http://www.ncdhhs.gov/mhddsas/statspublications/Forms/index.htm#formsIme	NC General Statute 122C-115.4. 10A NCAC 27G .0609	Looks at LME performance trends. Summary of LME-MCO activities reported concerning complaints and consumer rights.	DMHDDSAS Central Office and NC Medicaid
Client Data Warehouse (CDW) Admissions  Client Data Warehouse (CDW) Diagnosis Record  Client Data Warehouse (CDW) Unknown Data (Admissions)  Client Data Warehouse (CDW) Unknown Data (Discharges)  Client Data Warehouse (CDW) Identifying & Demographic Records  Client Data Warehouse (CDW) Drug of Choice  Client Data Warehouse (CDW) Drug of Choice  Client Data Warehouse (CDW) Drug of Choice  Client Data Warehouse (CDW) Episode Completion Record (SUD Clients)	Madhavi Gannem (919) 715-2468 madhavi.gannem@dhhs.nc.gov	LME-MCO submits required CDW record types by the 15th of each month. Submitted admission records (record type 11) are complete and accurate.  LME-MCO submits required CDW record types by the 15th of each month. 90% of open clients who are enrolled in a benefit plan and receive a billable service will have a completed diagnosis in CDW within 30 days of the beginning date of service (1 quarter lag time is allowed for submission). A missing diagnosis in defined as DHHS not being able to secure a diagnosis from a service claim (NCTRACKS or Medicaid) or a Record Type 13.  LME-MCO submits required CDW record types by the 15th of each month. 90% of all mandatory fields contain a value other than "unknown" or 'other'.  LME-MCO submits required CDW record types by the 15th of each month. 90% of all mandatory data fields for the prior quarter contain a value other than 'unknown' or 'other'.  LME-MCO submits required CDW record types by the 15th of each month. 90% of open clients who are enrolled in a benefit plan and receive a billable service will have a completed identifying record (record type 10) and a completed demographic record (record type 11) in CDW within 30 days of the beginning date of service.  LME-MCO submits required CDW record types by the 15th of each month. 90% of open clients enrolled in any of the benefit plans: ASCDR, ASTER, ASWOM, CSSAD and ASOUD have a drug of choice record (record type 17) completed within 60 days of the beginning date of service.  LME-MCO submits required CDW record types by the 15th of each month. An episode completion (discharge) record (Record Type 12) is completed for all Substance Abuse consumers who have had no billable service for at least 60 days. 90% of Substance Abuse clients admitted since October 1, 2006, who have had no billable service for at least 60 days, have an episode completion record.	Monthly	CDW Reporting Requirements Manual website: http://www.ncdhhs.gov/mhddsas/statspublications/Publications/CDW/cdwtechspecsv1.12.p df Reports available on DMH/DD/SAS website: http://www.ncdhhs.gov/mhddsas/providers/CDW/index.htm	NC General Statute 122C-115.4, APSM 70-1, CDW Reporting Requirements Manual		DMHDDSAS Central Office; NCDHHS Secretary's Office; NC Legislature; Federal Reporting
NC-TOPPS Update Interviews	Jennifer Bowman, (919) 715-2358 Jennifer.Bowman@dhhs.nc.gov	LME-MCOs are responsible for assuring that service providers conduct Initial and Update Interviews at appropriate intervals with consumers who qualify for NC-TOPPS. 90% of expected 3-month, 6-month, and 12-month update forms are received within $\pm 2$ weeks of the required update month.	Quarterly	NC-TOPPS Guidelines and Dashboard is available on DMH/DD/SAS website: http://www.ncdhhs.gov/mhddsas/providers/NCTOPPS/index.htm	NC General Statute 122C-115.4.	Report is submitted to federal office as part of block grant reporting	DMHDDSAS Office; NC Medicaid; NCDHHS Secretary's Office; NC Legislature; Federal Reporting
System of Care Report	Terri Grant (919) 715-2447 Terri.Grant@dhhs.nc.gov	LME-MCO submits a semi-annual System of Care Report by the 31st of the month following the end of the 2nd and 4th quarters (or next business day if the due date is a weekend or holiday). All reports are accurate and complete and received no later than 7 days after the due date.	Semi-annually	SOC information: http://www.ncdhhs.gov/mhddsas/services/serviceschildfamily/index.htm	NC General Statute 122C-115.4.	Data is used in the System of Care Year end Activity report. In addition the data is reported as a part of the MH Block Grant	DMHDDSAS Leadership; Internal staff.
SAPTBG Compliance Report	DeDe Severino (919) 715-2281 Dede.Severino@dhhs.nc.gov	The LME-MCO shall submit a semi-annual SAPTBG Compliance Report by the 20th of the month (or next business day if on a holiday or weekend) following the end of the semi-annual period. Reports are accurate and complete and show at least 48 hours of Synar activity for the period and are received no later than 10 days after the due date.	Semi-annually	The SAPTBG Compliance Report template available on DMH/DD/SAS website: http://www.ncdhhs.gov/mhddsas/statspublications/Forms/index.htm#forms/me SAMHSA Synar report includes NC data: SAMHSA Synar report includes NC data: http://www.samhsa.gov/prevention/2011-Annual-Synar-Report.pdf	NC General Statute 122C-115.4	Aggregate data from the report is submitted to federal office as part of block grant reporting	DMHDDSAS Office; NCDHHS Secretary's Office

12/2/21

Reports and Data Monitored in the Quarterly Performance Contract Data/Report Submission Requirements Report

		•						
Requirement	DMH/DD/SAS Report Contact	LME Actions	Reporting Schedule	Guidelines & Reports	Legislative citation for the requirement to collect the information or Allocation letter.	Description of how DMH staff uses the information.	Who uses the summary information/report.	
(NCI) Consents, Pre-	LaToya Chancey, (919) 715-2256 LaToya Chancey@dhhs.nc.gov	The LME-MCO, through providers, submit a consent form and a pre- survey for each person selected to participate in the NCI project within the specified timeframes. The LME-MCO will also submit information needed for the mailed survey. All submissions are complete. 75% of the pre-surveys, consents, and mail survey information are received by the due date and are complete.		DM/DD/SAS-Community Policy Management Section annually sends correspondence to LMEs explaining the NCI process and what is required (e.g. database, consent forms, pre- surveys, refusal forms, and names and addresses of legal guardians/family members). For reports go to the National Core Indicator website: http://www.nationalcoreindicators.org/	NC Ceneral Statute 122C 115.4		DMHDDSAS Office; NC Medicaid; NCDHHS Secretary's Office; Office of Disability and Health; NC Legislature; Federal Reporting.	