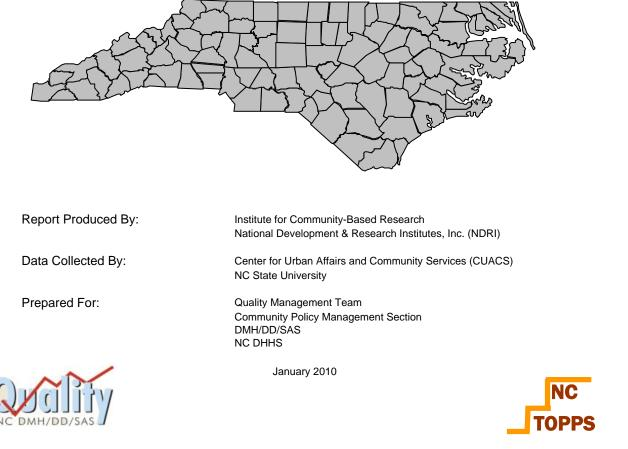
North Carolina Department of Health and Human Services Division of Mental Health, Developmental Disabilities and Substance Abuse Services

North Carolina Treatment Outcomes and Program Performance System
Adult Mental Health Consumers
Initial Interviews Matched to 3-Month Update Interviews
Statewide
Note: Initial Interviews were conducted July 1, 2008 through June 30, 2009 and matched to Update Interviews conducted through
December 31, 2009.



#### Matched Initial/Update Report

This report provides Initial and Update Interview information gathered through the online North Carolina Treatment Outcomes and Program Performance System (NC-TOPPS). The report is divided into three parts and provides information on the consumer and treatment received.

| Ι                          | II                    | III                  |
|----------------------------|-----------------------|----------------------|
| Age                        | Employment            | Suicidal thoughts    |
| Gender                     | Substance misuse      | Aggressive behavior  |
| Race/Ethnicity             | Legal involvement     | Self-destructive     |
| DSM-IV diagnoses           | Housing arrangement   | Physical violence    |
| Treatment participation    | Academic performance  | Sexual behaviors     |
| Services needed & received | Barriers to treatment | Health care services |

Information for Part I can be obtained by the clinician from the consumer record. The preferred method for completing Part II is a personal interview; however, a telephone interview, clinical records or notes can also be used to gather this information. Information contained in Part III can only be obtained during a personal interview. If a personal interview is not conducted questions in this section are not asked. Also, a minimum of 20 consumers must complete part III for these data to be reported.

Every data element or response category on the NC-TOPPS interview is not displayed in this report. In production of this report data are cleaned and apparent duplicates removed prior to preparing the tables and charts. Due to this and potential timeframe differences, charts and tables contained in this report may not match those obtained from online queries.

This feedback report is available to the NC Division of Mental Health, Developmental Disabilities and Substance Abuse Services (NC DMH/DD/SAS), Local Management Entities (LMEs), and providers. Additional information about NC-TOPPS and pdf copies of the online NC-TOPPS interviews are located at: <u>http://nctopps.ncdmh.net/</u>.

#### **General Information on**

| Types of Statistics                | A <u>percentage</u> is the number of clients with a characteristic or behavior divided by all the clients in the group of interest multiplied by 100. Percentages will be designated with a % sign next to the number.   |
|------------------------------------|--|
| Missing Data                       | Some of the NC-TOPPS forms entered in the system have a particular item or question left blank. In calculating the means, medians, and percentages in cells of questionnaire items, this missing data is excluded from the calculation. For example, program X may have submitted 50 interviews but in 2 of the interviews, gender was left blank. When the percent of males is calculated, the 25 males are shown as 52% (25/48*100). |
| Denominator                        | The denominator for nearly all percentages is the number of cases shown on the bottom left of the page minus item missing data. All exceptions to this general rule are <b>specifically noted</b> with appropriate text in the graphic or table. This text will state which group is included or excluded from the denominator, such as "of those in the labor force" or "of those with children."                                     |
| Multiple Response                  | "Multiple response" indicates a "mark all that apply" type question in which more than one response to a question is allowed<br>Total responses may add to greater than 100%. Examples are health insurance or target population. This is in contrast to<br>items such as gender where only a single response is allowed.  |
| Time periods of behaviors measured | Behaviors are measured at several time periods including the past year, the past 6-months, the past 3-months, the past month, or since last interview. For Initial Interviews, the time periods can generally be construed to mean the time period before treatment begins. For Update Interviews the time is measured from the time at which the interview occurs back one month, 3-months, or since the last interview.              |
| Definitions of terms               | The Appendix at the end of the report gives definitions of acronymns, abbreviations, and other terms used in this report.  |
| Notes:                             | Mental Health consumers who are also being treated for substance abuse (co-occuring) are included in this report.  |



Statewide Adult Mental Health Consumers Initial Interviews Matched to 3-Month Update Interviews Initial Interviews Conducted July 1, 2008 through June 30, 2009

Initial Interviews column

Shows the unduplicated number of Initial Interviews conducted July 1, 2008 through June 30, 2009.

**Updates Matched column** 

Shows the number of consumers who had an Initial Interview and who also had a 3-Month Update Interview done through December 31, 2009. The percent of Initial Interviews that also had a 3-Month Interview.

|                        | Initial    | Updates | Percent |
|------------------------|------------|---------|---------|
| LME                    | Interviews | Matched | Matched |
| Alamance-Caswell       | 613        | 263     | 42.9%   |
| Albemarle              | 725        | 465     | 64.1%   |
| Beacon Center          | 615        | 337     | 54.8%   |
| CenterPoint            | 1,072      | 625     | 58.3%   |
| Crossroads             | 772        | 317     | 41.1%   |
| Cumberland             | 656        | 372     | 56.7%   |
| Durham                 | 1,382      | 614     | 44.4%   |
| East Carolina          | 1,353      | 865     | 63.9%   |
| Eastpointe             | 994        | 615     | 61.9%   |
| Five County            | 1,032      | 626     | 60.7%   |
| Guilford               | 876        | 417     | 47.6%   |
| Johnston               | 280        | 54      | 19.3%   |
| Mecklenburg            | 1,563      | 861     | 55.1%   |
| Mental Health Partners | 382        | 233     | 61.0%   |
| Onslow-Carteret        | 595        | 347     | 58.3%   |
| Orange-Person-Chatham  | 390        | 217     | 55.6%   |
| Pathways               | 1,571      | 1,022   | 65.1%   |
| РВН                    | 1,205      | 500     | 41.5%   |
| Sandhills              | 1,082      | 475     | 43.9%   |
| Smoky Mountain         | 1,273      | 386     | 30.3%   |
| Southeastern Center    | 1,219      | 839     | 68.8%   |
| Southeastern Regional  | 2,341      | 1,520   | 64.9%   |
| Wake                   | 1,179      | 555     | 47.1%   |
| Western Highlands      | 1,991      | 650     | 32.6%   |
| Total                  | 25,161     | 13,175  | 52.4%   |

#### Notes:

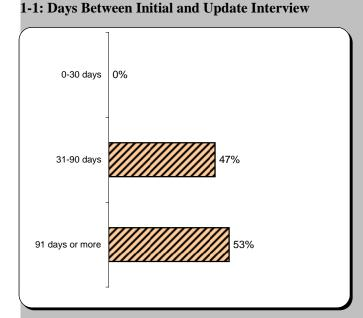
\* Only one Initial Interview per consumer is included in this report. Different totals of Initial Interviews may be shown in other reports.



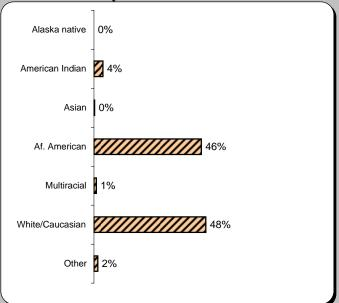
# Part I

1-2: Gender

This report is based on the 13,175 consumers who had both an Initial interview and a 3-month Update Interview. The following section describes characteristics of these consumers and their treatment.

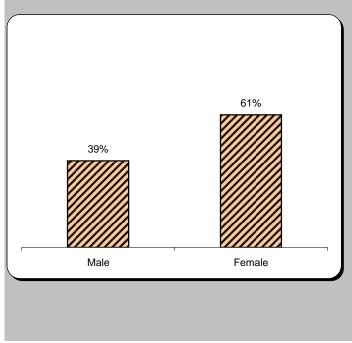


# 1-3: Race/Ethnicity

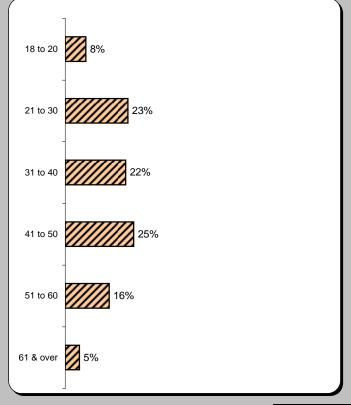


# 1-4: Hispanic

2% of Statewide consumers are Hispanic.



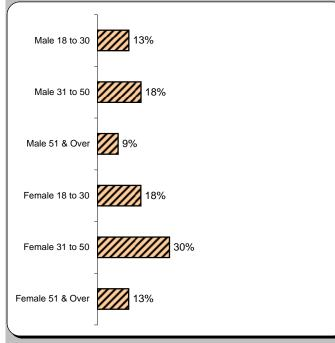




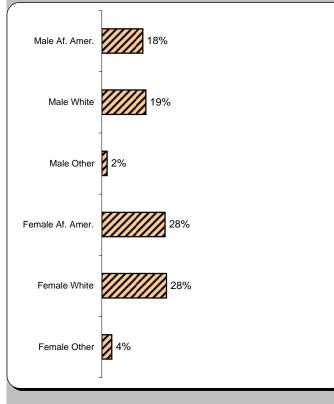


# Statewide Adult Mental Health Consumers Initial Interviews Matched to 3-Month Update Interviews Initial Interviews Conducted July 1, 2008 through June 30, 2009

#### 2-1: Gender and Age



# 2-2: Gender and Ethnicity



#### 2-3: Co-Occurring Status at Update

| Services/Supports Area                 | %   |
|--|-----|
| Mental health only                     | 74% |
| Mental health and substance abuse (co- |     |
| occurring)                             | 26% |

## 2-4: Co-Occurring Consumers, Type of Treatment Professionals Providing Services/Supports

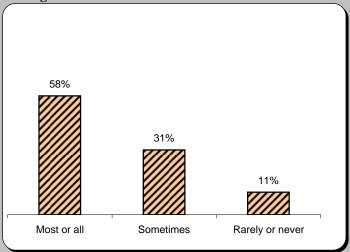
| Type of Qualified Professional (QP) | Number |
|-------------------------------------|--------|
| QP in mental health                 | 1015   |
| QP in substance abuse               | 212    |
| QP in both                          | 2209   |
| Total Co-Occurring Consumers        | 3436   |

#### 2-5: DSM-IV Diagnoses at Update

| Diagnostic Category                      | %   |
|--|-----|
| Major depression                         | 44% |
| Bipolar disorder                         | 25% |
| Schizophrenia                            | 25% |
| Anxiety disorder                         | 17% |
| PTSD                                     | 14% |
| Personality disorder                     | 7%  |
| Alcohol abuse                            | 7%  |
| Alcohol dependence                       | 11% |
| Drug abuse                               | 10% |
| Drug dependence                          | 17% |
| Only most common diagnoses shown Multipl |     |

Only most common diagnoses shown. Multiple response

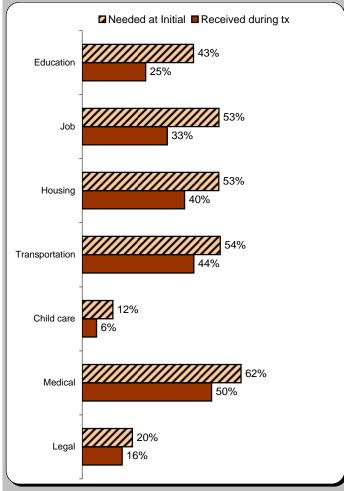
#### 2-6: Attendance at Scheduled Treatment Sessions, During Treatment Since Last Interview



Number of matched Initial to Update Interviews: Statewide = 13,175

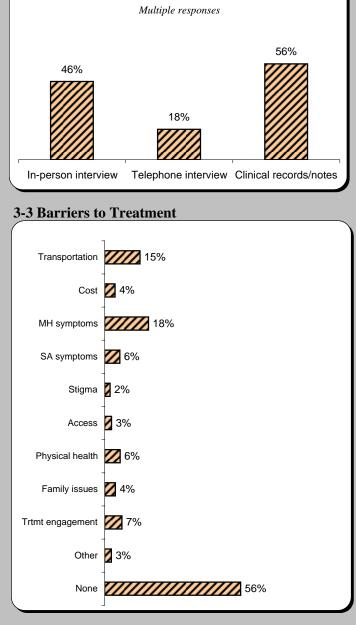


# **3-1: Services Deemed ''Very Important'' at Intake and Received During Treatment**



# Part II

Some graphs and tables compare information collected at the Initial Interview with information collected in the Update Interview. Initial Interview information is designed to be collected by means of a personal interview with the consumer. The preferred method for completing the Update items in this section is a personal interview; however, a telephone interview, or clinical records or notes are also used.



**3-2 Update Interview Data Collection Method** 

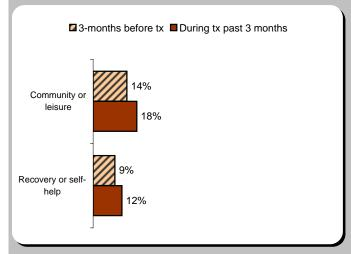
#### 3-4: Employment

|                             | 3-Months<br>before tx | Month during<br>tx |
|-----------------------------|-----------------------|--------------------|
| % In labor force            | 49%                   | 49%                |
| Of those in the labor force |                       |                    |
| Employed full-time          | 8%                    | 9%                 |
| Employed part-time          | 16%                   | 20%                |
| Unemployed (seeking work)   | 76%                   | 71%                |

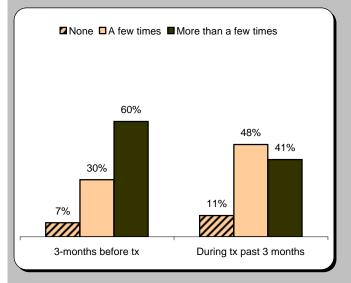
Number of matched Initial to Update Interviews: Statewide = 13,175



# 4-1: Consumer Participation in Positive Activities (more than a few times)



# **4-2: How Often Problems Interfere with Work, School, or Other Daily Activities**

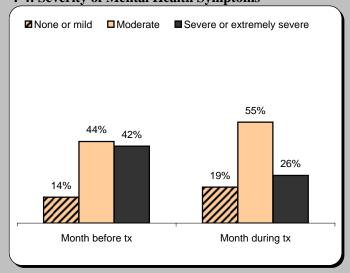


### **4-3 Homeless Consumers**

|                 | 3-Months<br>before tx | During tx<br>past 3<br>months |
|-----------------|-----------------------|-------------------------------|
| In Shelters     | 490                   | 298                           |
| Not in Shelters | 223                   | 118                           |
| Total Homeless  | 713                   | 416                           |

Number of matched Initial to Update Interviews: Statewide = 13,175

#### 4-4: Severity of Mental Health Symptoms



# **4-5: Psychotropic Medications at Update**

81% of Statewide consumers have a current prescription for psychotropic medications. Of those, 82% take their medication as prescribed all or most of the time.

## 4-6: Justice System Involvement

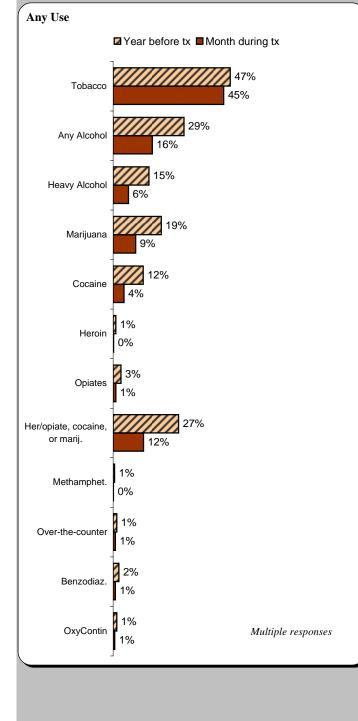
10% of Statewide consumers were under correctional supervision at the time of their Update Interview.

#### 4-7: Arrests

|            | Month<br>before tx | Month during tx |
|------------|--------------------|-----------------|
| Any arrest | 5%                 | 3%              |



# 5-1: Substance Use



# Part III

Questions contained in Part III must be answered by the consumer. If the consumer is not available, these items are skipped and left blank. Therefore, these items often represent the responses of fewer consumers. Also, a minimum of 20 consumers must complete this section for these data to be analyzed.

\* 7756 of the 13,175 (59%) of Statewide Update Interviews included a personal interview with the consumer.

# 5-2: Recent Births or Pregnancy Status

There were 4806 females responding to Part III of the Update Interview. Birth and pregnancy among these women is shown below.

|                                  | Number |
|----------------------------------|--------|
| Given birth in past year         | 275    |
| Currently pregnant               | 130    |
| Uncertain about pregnancy status | 41     |
| In first trimester               | 35     |
| In second trimester              | 45     |
| In third trimester               | 47     |

# **5-3: Behavior Problems and Symptoms**

|                                  | 3 Months<br>before tx | During tx,<br>since last<br>interview |
|----------------------------------|-----------------------|---------------------------------------|
| Suicidal thoughts                | 36%                   | 22%                                   |
| Tried to hurt or cause self pain | 11%                   | 5%                                    |

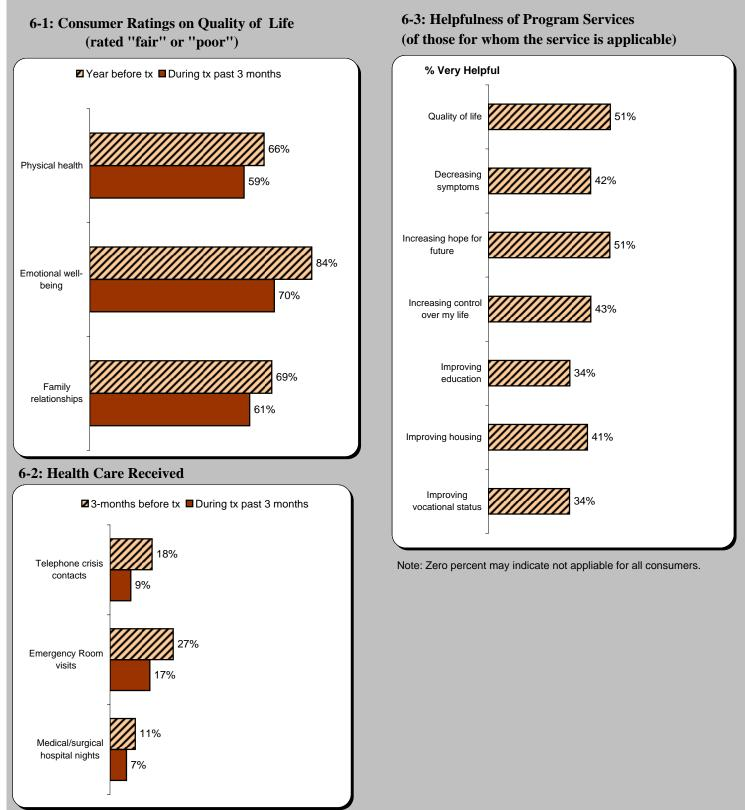
# 5-5: Violence Against Others

|                                    | 3 Months<br>before tx | During tx<br>past 3<br>months |
|------------------------------------|-----------------------|-------------------------------|
| Hit/physically hurt another person | 13%                   | 10%                           |

# **5-6: Experienced Violence**

|                   | 3 Months<br>before tx | During tx<br>past 3<br>months |
|-------------------|-----------------------|-------------------------------|
| Physical violence | 11%                   | 8%                            |
| Sexual violence   | 4%                    | 7%                            |





Number of matched Initial to Update Section III Interviews: Statewide = 7,756



Appendix Statewide Adult Mental Health Consumers Acronyms and Abbreviations used in this Report

| Acronym or Term | Definition                                     |
|-----------------|--|
| Af. Amer.       | African American                               |
| Benzodiaz.      | Benzopdiazepine(s)                             |
| DSM             | Diagnostic and Statistical Manual (Edition IV) |
| Her             | Heroin   |
| Inpt.           | Inpatient                                      |
| Marij.          | Marijuana                                      |
| Methamphet.     | Methamphetamine(s)                             |
| MH              | Mental Health                                  |
| PTSD            | Post-traumatic Stress disorder                 |
| QP              | Qualified Professional                         |
| SA              | Substance Abuse or Substance Abuser            |
| Trtmt           | Treatment                                      |
| Tx              | Treatment                                      |