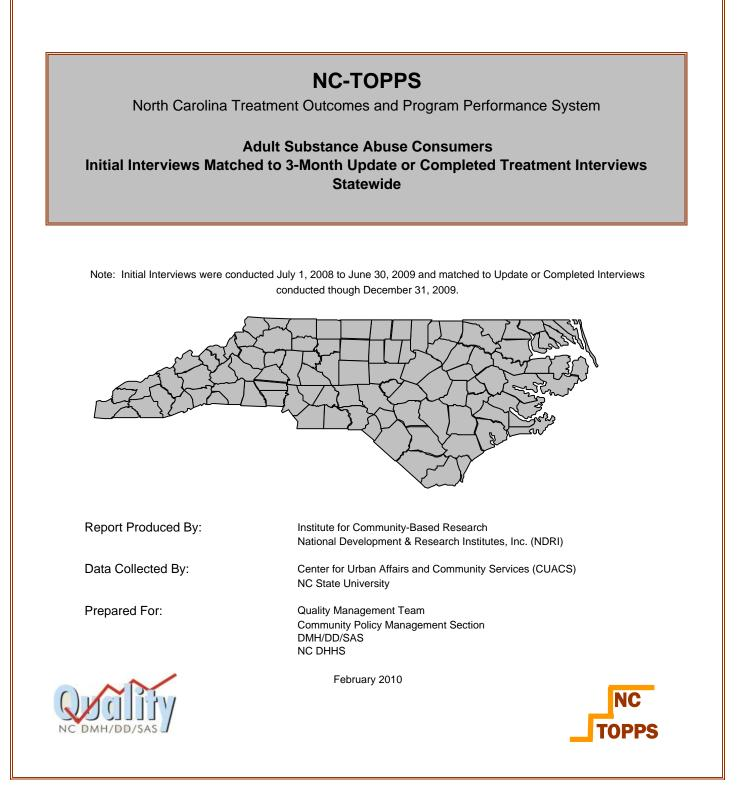
North Carolina Department of Health and Human Services Division of Mental Health, Developmental Disabilities and Substance Abuse Services





Matched Initial/Update Report

This report provides Initial and Update Interview information gathered through the online North Carolina Treatment Outcomes and Program Performance System (NC-TOPPS). The report is divided into three parts and provides information on the consumer and treatment received.

Ι	II	III
Age	Employment	Suicidal thoughts
Gender	Substance misuse	Aggressive behavior
Race/Ethnicity	Legal involvement	Self-destructive
DSM-IV Diagnoses	Housing arrangement	Physical violence
Treatment participation	Academic performance	Sexual behaviors
Services needed & received	Barriers to treatment	Health care services

Information for Part I can be obtained by the clinician from the consumer record. The preferred method for completing Part II is a personal interview; however, a telephone interview, clinical records or notes can also be used to gather this information. Information contained in Part III can only be obtained during a personal interview. If a personal interview is not conducted questions in this section are not asked. Also, a minimum of 20 consumers must complete part III for these data to be reported.

Every data element or response category on the NC-TOPPS interview is not displayed in this report. In production of this report data are cleaned and apparent duplicates removed prior to preparing the tables and charts. Due to this and potential timeframe differences, charts and tables contained in this report may not match those obtained from online queries.

This feedback report is available to the NC Division of Mental Health, Developmental Disabilities and Substance Abuse Services (NC DMH/DD/SAS), Local Management Entities (LMEs), and providers. Additional information about NC-TOPPS and pdf copies of the online NC-TOPPS interviews are located at: http://nctopps.ncdmh.net/.

General Information on Interpreting Tables

Types of Statistics	A <u>percentage</u> is the number of clients with a characteristic or behavior divided by all the clients in the group of interest multiplied by 100. Percentages will be designated with a % sign next to the number.
Missing Data	Some of the NC-TOPPS forms entered have a particular item or question left blank. In calculating the means, medians, and percentages in cells of questionnaire items, this missing data is excluded from the calculation. For example, program X may have submitted 50 interviews but in 2 of the interviews, gender was left blank. When the percent of males is calculated, the 25 males are shown as 52% (25/48*100).
Denominator	The denominator for nearly all percentages is the number of cases shown on the bottom left of the page minus item missing data. All exceptions to this general rule are specifically noted with appropriate text in the graphic or table. This text will state which group is included or excluded from the denominator, such as "of those in the labor force" or "of those with children."
Multiple Response	"Multiple response" indicates a "mark all that apply" type question in which more than one response to a question is allowed. Total responses may add to greater than 100%. Examples are health insurance or target population. This is in contrast to items such as gender where only a single response is allowed.
Time periods of behaviors measured	Behaviors are measured at several time periods including the past year, the past 6-months, the past 3-months, the past month, or since the last interview. For Initial Interviews, the time periods can generally be construed to mean the time period before treatment begins. For Update Interviews the time is measured from the time at which the interview occurs back one month, 3-months, or since the last interview.
Definitions of terms	The Appendix at the end of the report gives definitions of acronymns, abbreviations, and other terms used in this report.
Notes:	Substance abuse consumers who are also being treated for mental health (co-occuring) are included in this report.



Initial Interview column

Shows the unduplicated number of Initial Interviews conducted July 1, 2008 to June 30, 2009. Shows the number of consumers who had an Initial Interview and either a 3-Month

Updates matched column

Percent matched column

Update or Completed Treatment Interview done through December 31, 2009. The percent of Initial Interviews that had an Update (either 3-month or completed treatment) Interview.

	Initial	Updates	Percent
LME	Interveiw	Matched	Matched
Alamance-Caswell	351	137	39.0%
Albemarle	252	2 144	57.1%
Beacon Center	459	217	47.3%
CenterPoint	1,191	740	62.1%
Crossroads	627	222	35.4%
Cumberland	628	3 228	36.3%
Durham	992	2 258	26.0%
East Carolina	780) 424	54.4%
Eastpointe	862	2 438	50.8%
Five County	694	431	62.1%
Guilford	945	i 499	52.8%
Johnston	267		25.8%
Mecklenburg	3,086	5 1,417	45.9%
Mental Health Partners	828	462	55.8%
Onslow-Carteret	472	2 253	53.6%
Orange-Person-Chatham	439	266	60.6%
Pathways	672	398	59.2%
PBH	1,708	8 717	42.0%
Sandhills	858	3 372	43.4%
Smoky Mountain	798	8 291	36.5%
Southeastern Center	886	585	66.0%
Southeastern Regional	708	3 332	46.9%
Wake	1,091		43.4%
Western Highlands	1,091	442	40.5%
Total	20,685	9,816	47.5%

Notes:

* Only one Initial interview per consumer is included in this report. Different numbers of Initial Interviews may be shown in other reports.

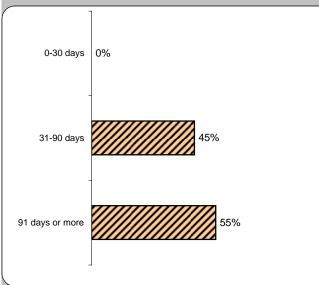


Statewide Adult Substance Abuse Consumers Initial Interviews Matched to 3-Month Update or Completed Treatment Interview Initial Interviews Conducted July 1, 2008 to June 30, 2009

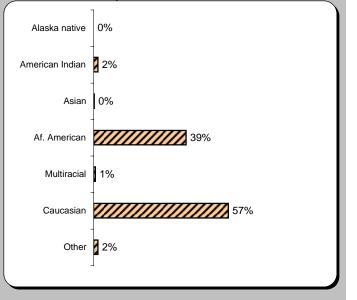
1-3: Race/Ethnicity

Part I

Among Statewide consumers, 9,816 had an Initial Interview and 3-Month Update or Completed Treatment Interview. The following section describes characteristics of these consumers and their treatment.



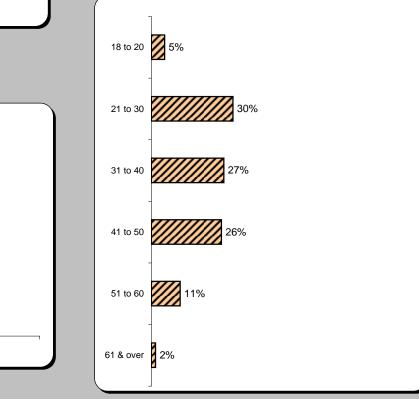
1-1: Days Between Initial and Update Interview

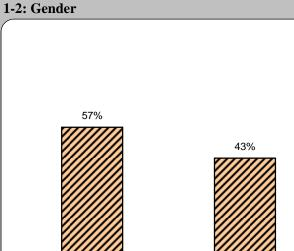


1-4: Hispanic

2% of Statewide consumers are Hispanic.

1-5: Age Group





Male


Female

Number of matched Initial to Update Interviews: Statewide = 9,816

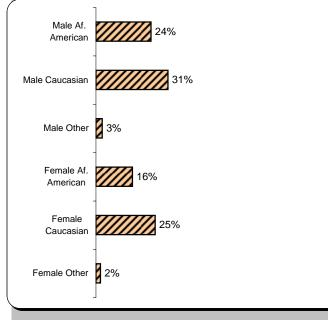


Statewide Adult Substance Abuse Consumers Initial Interviews Matched to 3-Month Update or Completed Treatment Interview Initial Interviews Conducted July 1, 2008 to June 30, 2009

2-1: Gender and Age



2-2: Gender and Ethnicity



2-3: Special Programs

Туре	Number
Enrolled in Maternal/pregnant program	370
TASC program consumer	1268
CASAWORKS consumer	51
Work First Consumer	248
Methadone consumer	815

Number of matched Initial to Update Interviews: Statewide = 9,816

2-4: Co-Occurring Status at Update

Services/Supports Area	%
Substance abuse only	62%
Substance abuse and mental health (co-	
occurring)	38%

2-5: Co-Occurring Consumers: Type of Treatment Professionals Providing Services/Supports

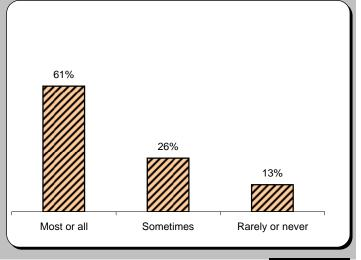
Type of Qualified Professional (QP)	Number
QP in substance abuse	319
QP in mental health	975
QP in both	2419
Total co-occurring consumers	3713

2-6: DSM-IV Diagnoses at Update

Diagnostic Category	%
Drug dependence	65%
Alcohol dependence	40%
Drug abuse	22%
Alcohol abuse	13%
Major depression	20%
Bipolar disorder	13%
Schizophrenia	6%
Anxiety disorder	8%
PTSD	6%
Personality disorder	4%
Only most common diagnoses shown Multiple	r000000

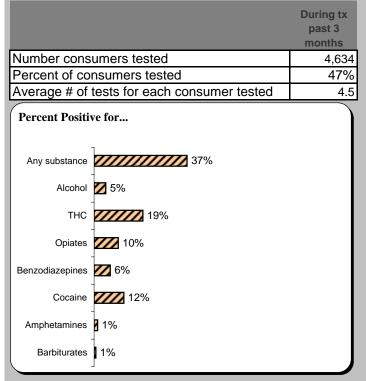
Only most common diagnoses shown. Multiple response

2-7: Attendance at Scheduled Treatment Sessions, During Treatment Since Last Interview

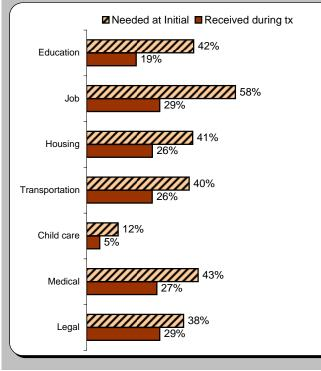




3-1 Drug Test Results



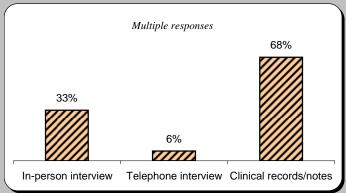
3-2: Services Deemed ''Very Important'' at Initial and Received During Treatment



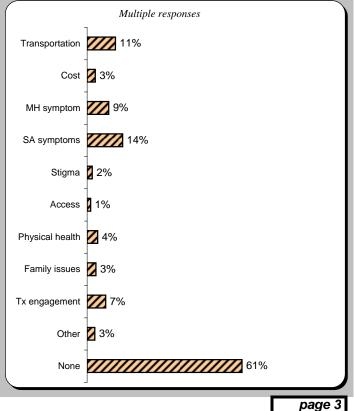
Part II

Some graphs and tables compare information collected at the Initial Interview with information collected in the Update Interview. Initial Interview information is designed to be collected by means of a personal interview with the consumer. The preferred method for completing the Update items in this section is a personal interview; however, a telephone interview, or clinical records or notes are also used.

3-3: Update Interview Data Collection Method



3-4 Barriers to Treatment



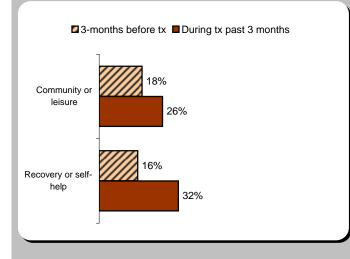
Number of matched Initial to Update Interviews: Statewide = 9,816



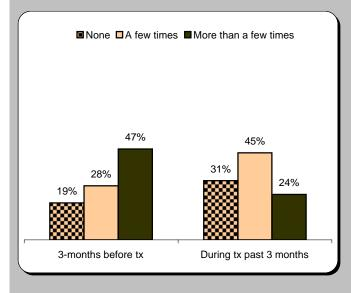
4-1: Employment

	3-Months before tx	Month during tx
% In labor force	73%	73%
Of those in the labor force		
Employed full-time	20%	23%
Employed part-time	16%	20%
Unemployed (seeking work)	65%	57%

4-2: Consumer Participation in Positive Activities (% participating "more than a few times")

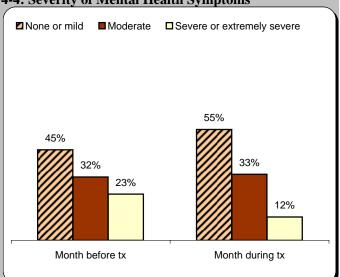


4-3: How Often Problems Interfere with Work, School, or Other Daily Activities



Number of matched Initial to Update Interviews: Statewide = 9,816

4-4: Severity of Mental Health Symptoms



4-5 Homeless Consumers

	3-Months before tx	During tx past 3 months
In Shelters	462	298
Not in Shelters	258	80
Total Homeless	720	378

4-6: Psychotropic Medications at Update

45% of Statewide consumers have a current prescription for psychotropic medications. Of those, 79% take their medication as prescribed all or most of the time.

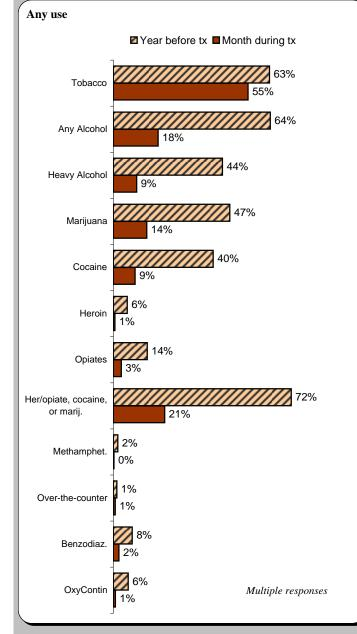
4-7: Arrests or Criminal Justice Supervision

	Before Tx	During Tx
Correctional supervison	34%	35%
Arrests in month prior	10%	4%



Statewide Adult Substance Abuse Consumers Initial Interviews Matched to 3-Month Update or Completed Treatment Interview Initial Interviews Conducted July 1, 2008 to June 30, 2009

5-1: Substance Use



Part III

Questions contained in Part III must be answered by the consumer. If the consumer is not available, these items are skipped and left blank. Therefore, these items often represent the responses of fewer consumers. Also, a minimum of 20 consumers must complete this section for these data to be reported.

* 3883 of the 9,816 (40%) of Statewide Update Interviews included a personal interview with the consumer.

5-2: Used Needle to Inject Drugs

	3 months	3 months
	before tx	during tx
Needle use	5%	1%

5-3: Recent Births or Pregnancy Status

There were 1784 females responding to Part III of the Update Interview. Birth and pregnancy among these women is shown below.

	Number
Gave birth in past year	184
Currently pregnant	86
Uncertain about pregnancy status	12
In first trimester	10
In second trimester	30
In third trimester	46

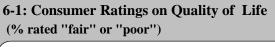
5-4: Behavior Problems and Symptoms

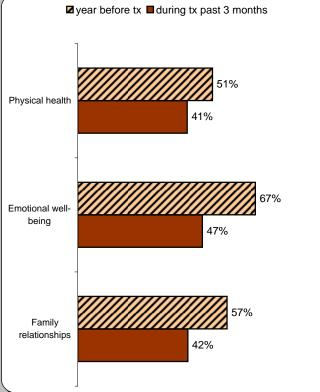
	3 Months before tx	During tx, since last interview
Suicidal thoughts	25%	13%
Tried to hurt or cause self pain	8%	3%

5-5: Experienced Violence or Expressed Violence Against Others

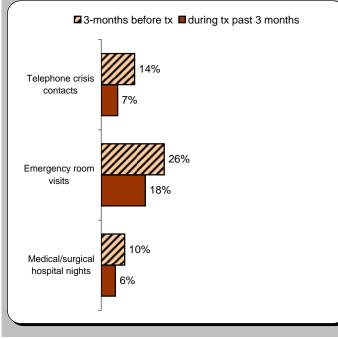
		During tx
	3 Months	past 3
	before tx	months
Physical violence experienced	12%	6%
Sexual violence experienced	3%	5%
Hit/physically hurt another person	11%	6%



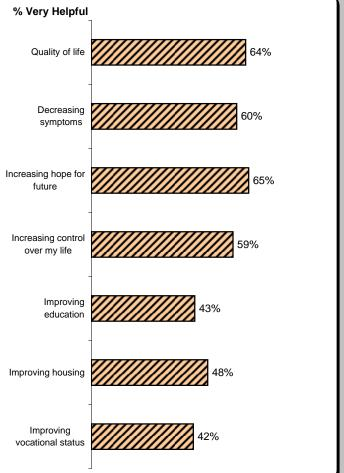




6-2: Health Care Received



6-3: Helpfulness of Program Services (of those for whom the service is applicable)



Note: Zero percent may indicate not appliable for all consumers.

Number of matched Initial to Update Section III Interviews: Statewide = 3,883



Appendix Statewide Adult Substance Abuse Consumers Acronyms and Abbreviations used in this Report

Acronym or Term	Definition
Af. American	African American
Benzodiaz.	Benzopdiazepine(s)
Her	Heroin
Marij.	Marijuana
Methamphet.	Methamphetamine
MH	Mental Health
PTSD	Post-traumatic Stress disorder
QP	Qualified Professional
SA	Substance Abuse or Substance Abuser
THC	Marijuana
Tx	Treatment