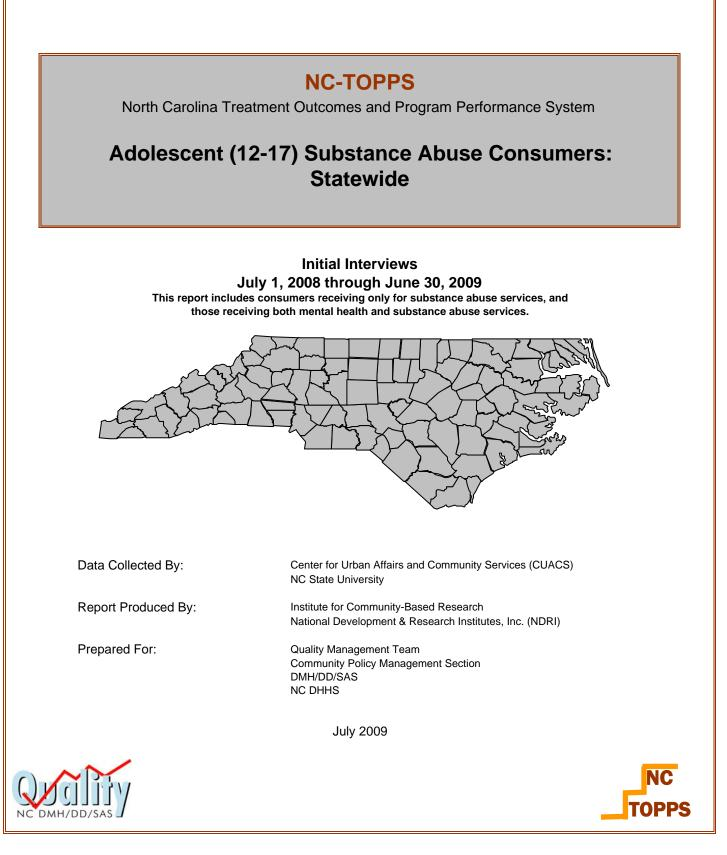
North Carolina Department of Health and Human Services Division of Mental Health, Developmental Disabilities and Substance Abuse Services





Introduction

This report is available to Local Management Entities, providers and the NC Division of Mental Health, Developmental Disabilities and Substance Abuse Services on data gathered for mental health consumers through the North Carolina Treatment Outcomes and Program Performance System (NC-TOPPS). It provides information gathered through the online NC-TOPPS Initial Interview and includes charts, tables and text information on substance abuse consumers' demographic characteristics, symptoms, behaviors and activities, service needs, supports and barriers, family and housing issues and outcome measures collected through an interview with consumers at the beginning of treatment. It should be noted that not every data element or response category on the NC-TOPPS Initial Interview is displayed in this report.

Please note that the charts and tables may not always match online queries that you may conduct. The data used in these reports will not necessarily reflect the same points in time. In addition, NDRI who produces these reports cleans the data and removes apparent duplicates prior to preparing the tables and charts.

Additional information about NC-TOPPS and printable version of the interviews are available at <u>http://www.ncdhhs.gov/mhddsas/nc-topps/</u>

General Information on Interpreting Tables

Types of Statistics	► A <u>count</u> shows the actual number of consumers or responses to an item.
	► A <u>percentage</u> is the number of clients with a characteristic or behavior divided by all the clients in the group of interest multiplied by 100. Percentages will be designated with a % sign next to the number.
	► An <u>average</u> is the sum of a set of values divided by the number of values in the set. When a number in a cell is an average, the word average will appear in the row descriptor.
	▶ A <u>median</u> is the middle number in a set of numbers, arranged from lowest to highest. For example, the median for the following numbers: 9, 12, 12, 15, 17, 20, 22 , 23, 25, 28, 31, 35, 62 is the bolded number, 22. Medians are important measures of central tendency, especially when a mean may be skewed by a very high or very low value. When a number in a cell is a median, the word median will appear in the row descriptor.
Missing Data	For many of the NC-TOPPS forms received, a particular item or question may have been left blank. In calculating the means, medians, and percentages in cells of questionnaire items, this missing data is excluded from the calculation. For example, program X may have submitted 50 assessments but in 2 of the assessments, gender was left blank. When the percent of males is calculated, the 25 males are shown as 52% (25/48*100).
Denominator	The denominator for nearly all percentages is the number of cases shown on the bottom left of the page minus item missing data. All exceptions to this general rule are specifically noted with appropriate text in the graphic or table. This text will state which group is included or excluded from the denominator, such as "of those in the labor force" or "of those with children."
Multiple Response	"Multiple response" indicates a "mark all that apply" type question in which more than one response to a question is allowed. The total of responses may add to greater than 100%. Examples are health insurance or diagnoses. This is in contrast to items such as gender where only a single response is allowed.
Definitions of terms	The appendix at the end of the report gives definitions of acronymns, abbreviations, and other terms used in this report.
Special notes:	

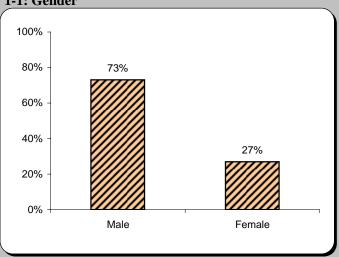


This table shows the number of consumers in this report by LME.

LME	Number
Alamance-Caswell	38
Albemarle	28
Beacon Center	49
CenterPoint	185
Crossroads	79
Cumberland	86
Durham Center	73
East Carolina Behavioral Health	120
Eastpointe	52
Five County	74
Guilford	132
Johnston	28
Mecklenburg	213
Mental Health Partners	61
Onslow-Carteret	30
Orange-Person-Chatham	21
Pathways	93
PBH	172
Sandhills	146
Smoky Mountain Center	47
Southeastern Center	78
Southeastern Regional	53
Wake	102
Western Highlands	86
Total	2,046



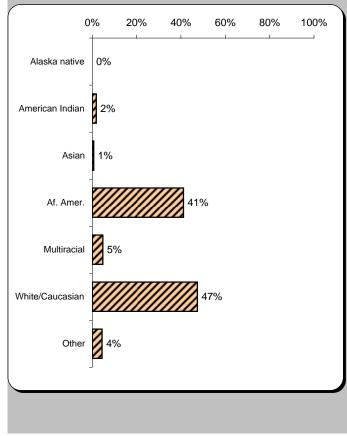
1-1: Gender



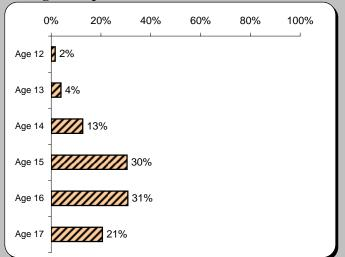
1-2: Hispanic Origin

Of the Statewide consumers, 6% indicate that they are of Hispanic, Latino, or Spanish origin.

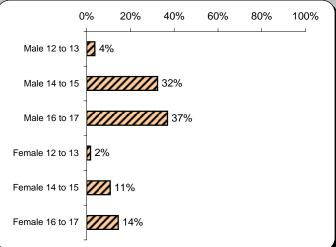
1-3: Race/Ethnicity



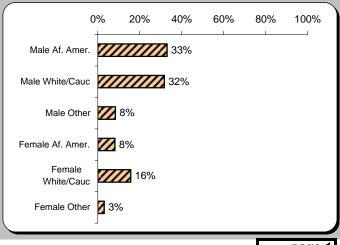
1-4: Age Group



1-5: Gender and Age

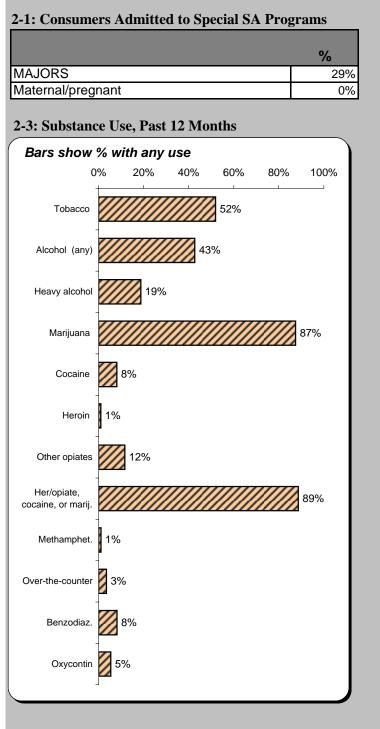


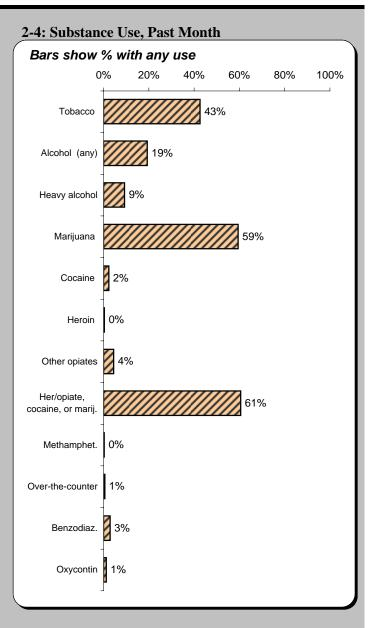
1-6: Gender and Race/Ethnicity



Number of Initial Interviews: Statewide = 2,046







2-5: Needle Used To Inject Drugs, Non-Medically

Needle use ever	2%
Needle use past 3 months	1%



3-1: Co-Occurring Status

Services/Supports areas	%
Substance Abuse Only	48%
Substance Abuse and Mental Health	52%

3-2: Among Co-Occurring Consumers, Type of Treatment Professional Providing Services/Supports

Type of Qualified Professional (QP)	Number
QP in Substance Abuse	54
QP in Mental Health	397
QP in both	599
Total Co-Occurring Consumers	1,050

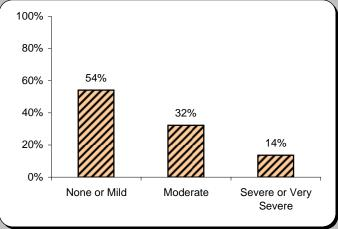
3-3: DSM-IV Diagnoses

Diagnostic Category	%
Drug Dependence	28%
Alcohol Dependence	4%
Drug Abuse	58%
Alcohol Abuse	19%
Oppositional defiant disorder	23%
Conduct disorder	17%
Attention deficit disorder (ADD)	15%
Bipolar disorder	5%
Depression	10%
Disruptive behavior	7%

* Multiple response possible. Only most commonly diagnosed conditions shown.

3-4: Severity of Mental Health Symptoms,

Past Month

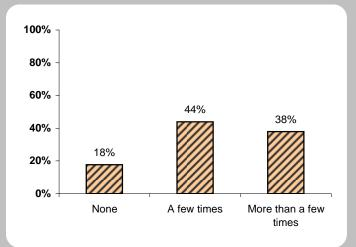


Number of Initial Interviews: Statewide = 2,046

3-5: General Assessment of Functioning (GAF)

Among Statewide consumers, the average GAF score was 48.5 and the median score was 49.

3-6: How Often Problems Interfere with Work, School, or Other Daily Activities, Past 3 Months



3-7: Behavior Problems and Symptoms

	%
Suicidal attempts, ever	12%
Suicidal thoughts, past 3 months	15%
Tried to hurt or cause self pain, past 3 months	8%
Hit/physically hurt another person, past 3 months	32%

3-8: Experienced Violence

Physical violence, past 3 months	22%

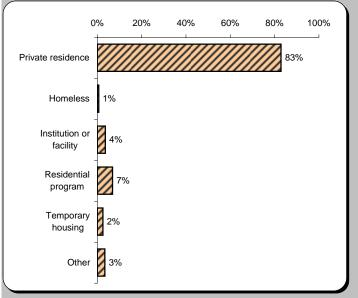
3-9: Arrests, Jail, and Criminal Justice Status

Any Arrests, past month	18%
Current Criminal Justice System supervision	63%
Nights in jail or detention past 3 months	21%

page 3



4-1: Where Lived Past 3 Months



Note: Of Statewide homeless consumers, 7 were in shelters and 6 were not in shelters.

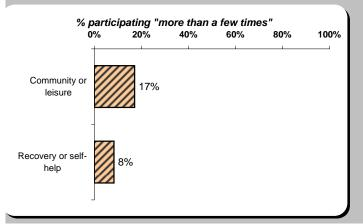
4-2: Homeless Nights, Past 3 Months

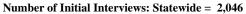
Among Statewide consumers, 4% reported night(s) homeless during the past 3 months.

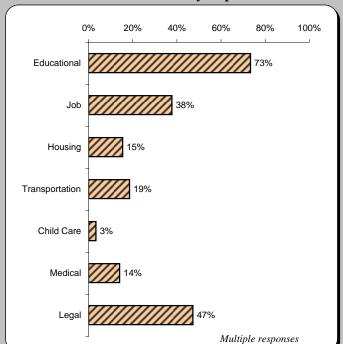
4-3: Times Moved Residences in the Past Year

No moves	60%
Moved once	22%
Moved two or more times	18%

4-4: Consumer Participation in Positive Activities, Past 3 Months

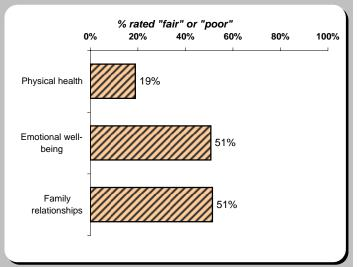






4-5: Service Needs Rated "Very Important"

4-6: Consumer Ratings on Quality of Life



4-7: Support for Recovery

Among those consumers with family or friends, 96% indicate that their family and/or friends will be supportive of their treatment and recovery efforts.

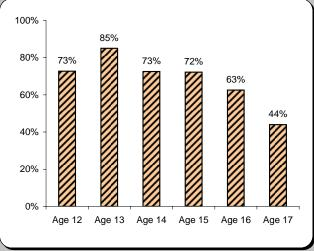


5-1: Enrollment in Academic Programs

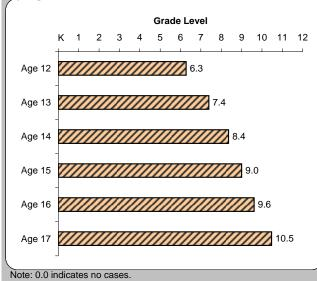
Enrolled in	
Any Academic program	82%
Academic Schools (K-12)	64%
Alternative Learning Program (ALP)	14%
Technical or Vocational School	1%
GED or Adult Literacy	4%
Note: Multiple response	

Note: Multiple response.

5-2: K-12 School Attendance, by Age

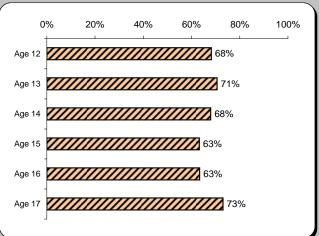


5-3: Average Grade Level of Students in K-12, by Age





5-4: Students in K-12 who Received Mostly A's, B's or C's at Most Recent Grading Period, by Age

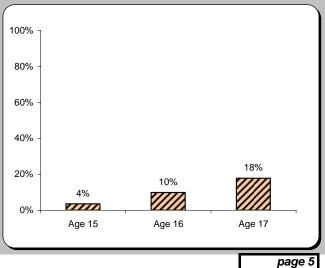


5-5: School Explusion, and Truancy, Past 3 Months

Of those enrolled in K-12, percent who missed school due to	
Expulsion	8%
Out-of-school suspension	44%
Truancy	21%

5-6: Employment, Past 3 Months, by Age

The following chart shows the percent of 15 to 17 year olds, by age, who are working full or part-time. While any work, full or part-time, is shown, nearly all work in this age group is part-time. The denominator for these percentages does not exclude those not in the labor force.

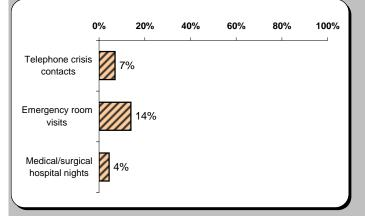




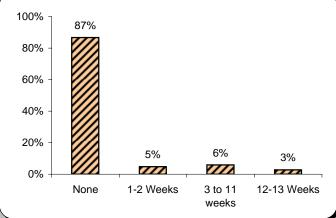
6-1: Routine Health Care

Among Statewide consumers, 78% have seen their provider within the past year for a routine check-up.

6-2: Health Services Utilized Past 3 Months







6-4: Provider Choice

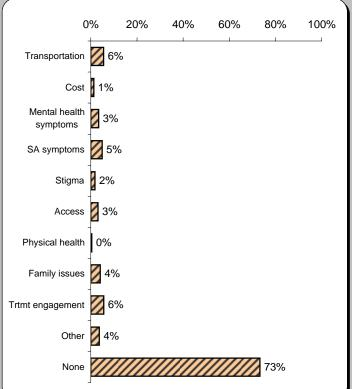
Received list of options of places to get	
services	65%
Came here (to this provider) on my own	11%
Did not receive list or options for services	22%

6-5: Timeliness of Services

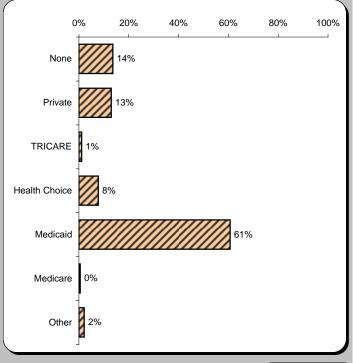
The first service was in a time frame that met	
my needs	93%

Number of Initial Interviews: Statewide = 2,046

6-6: Barriers to Treatment



6-7: Health Insurance



page 6



7-1: Female Substance Abuse Consumers

Several questions on the 2008-2009 NC-TOPPS interview are asked only to females consumers. The tables and charts on this page show the results for those questions. In addition, several other charts are shown for females only. The number of Statewide females is 551.

7-2: Females with Children Under 18

Of Statewide female consumers, 7% have children under the age of 18.

Of females with children	%
Have custody of all children	61%
Have custody of some children	5%
Have custody of none of children	34%

7-3: Pregnancy

	Number
Currently pregnant	18
Uncertain about pregnancy status	18
In first trimester	7
In second trimester	8
In third trimester	3

Note: Numbers may not add, due to missing data.

7-4: Lifetime Suicide Attempts Among Females

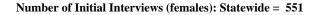
25% of Statewide female consumers have attempted suicide at least once during their lifetime.

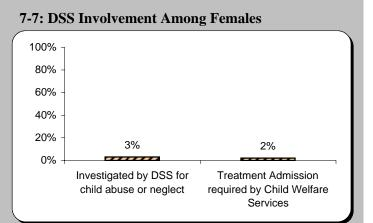
7-5: Behavior Problems and Symptoms Expressed, Past 3 Months Among Females

	%
Suicidal thoughts	25%
Tried to hurt or cause self pain	19%
Hit/physically hurt another person	33%

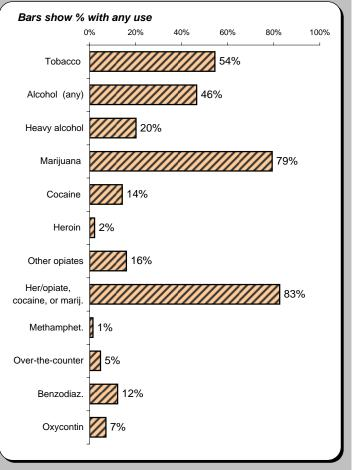
7-6: Females Experienced Violence

	%
Physical violence, past 3 months	22%





7-8: Substance Use, Past 12 Months Among Females



page 7



Appendix Adolescent Substance Abuse Acronyms and Abbreviations

Acronym or Term	Definition
Af Amer.	African American
Benzodiaz.	Benzopdiazepine(s)
Cauc.	Caucasian
Crim. Justice or CJ	Criminal Justice
DSM	Diagnostic and Statistical Manual (Edition IV)
DSS	Division of Social Services
Her	Heroin
Marij.	Marijuana
Methamphet.	Methamphetamines
MH	Mental Health
QP	Qualified Professional
SA	Substance Abuse